

(Please scan the above QR code to view the Draft Prospectus)



KLM AXIVA FINVEST LIMITED

Our Company was incorporated on April 28, 1997, as 'Needs Finvest Limited', a public limited company under the Companies Act, 1956 with a certificate of incorporation issued by the Registrar of Companies, Andhra Pradesh at Hyderabad. Our Company also obtained the certificate of commencement of business dated May 6, 1997 from the Registrar of Companies, Andhra Pradesh at Hyderabad. The name of our Company was changed to 'KLM Axiva Finvest Limited' pursuant to a resolution passed by the shareholders of our Company at the EGM held on January 25, 2016 and a fresh certificate of incorporation dated February 29, 2016 was issued by the Registrar of Companies, Telangana at Hyderabad ("RoC"). Our Company has obtained a certificate of registration dated March 15, 2016 bearing registration no. 09.00006 issued by the Reserve Bank of India ("RBI") to carry on the activities of a non-banking financial company without accepting public deposits under Section 45 IA of the RBI Act, 1934. For details of changes in our name and registered office, see "History and Certain Other Corporate Matters" on page 111.

Registered Office: Door No. 8-13, Plot No. 39, First Floor, Ashoka Complex, Above Indian Bank, Mythripuram Colony, Gayathrinagar X Road,

Vaishalinagar P.O., Hyderabad, Telangana-500 079; Telephone: +91-40-3516 2071; E-mail: secretarial@klmaxiva.com Corporate Office: KLM Grand Estate, Bypass Road, Edappally, Ernakulam, Kerala -682024 Telephone: +91 -484-4281 111;

Company Secretary and Compliance Officer/ Contact Person: Naveena P. Thampi; E-mail: cs@klmaxiva.com; Telephone: +91-484-4281182;

Chief Financial Officer: Thanish Dalee; E-mail: cfo@klmaxiva.com; Telephone: +91-484-281118;

Corporate Identity Number: U65910TG1997PLC026983; Permanent Account Number: AAACN7976P; Website: www.klmaxiva.com;

PUBLIC ISSUE BY KLM AXIVA FINVEST LIMITED, ("COMPANY" OR "ISSUER") OF SECURED, REDEEMABLE, NON-CONVERTIBLE DEBENTURES OF FACE VALUE OF ₹1,000 EACH ("NCDS"), AT PAR, AGGREGATING UP TO ₹7,500 LAKHS, HEREINAFTER REFERRED TO AS THE "BASE ISSUE" WITH AN OPTION TO RETAIN OVER-SUBSCRIPTION UP TO ₹7,500 LAKHS, AGGREGATING UP TO ₹15,000 LAKHS, HEREINAFTER REFERRED TO AS THE "OVERALL ISSUE SIZE" (THE "ISSUE"). THIS ISSUE IS BEING MADE PURSUANT TO THE PROVISIONS OF THE SECURITIES AND EXCHANGE BOARD OF INDIA (ISSUE AND LISTING OF NON-CONVERTIBLE SECURITIES) REGULATIONS, 2021, AS AMENDED, (THE "SEBI NCS REGULATIONS"), THE COMPANIES ACT, 2013 AND RULES MADE THEREUNDER, EACH AS AMENDED (THE "COMPANIES ACT, 2013") AND THE SEBI MASTER CIRCULAR.

PROMOTER

Our Promoter is Biji Shibu; Email: bshibu@yahoo.co.in; Telephone: +91 94462 19666. For further details, see "Our Promoter" on page 130.

GENERAL RISK

Investment in non-convertible securities is risky and investors should not invest any funds in such securities unless they can afford to take the risk attached to such investments. Investors are advised to take an informed decision and to read the risk factors carefully before investing in this offering. For taking an investment decision, the investors must rely on their own examination of our Company and the Issue, including the risks involved. Specific attention of the investors is invited to "Risk Factors" on page 17 and "Material Developments" on page 134, before making an investment in the Issue. These risks are not, and are not intended to be, a complete list of all risks and considerations relevant to the non-convertible securities or investor's decision to purchase such securities. This document has not been and will not be approved by any regulatory authority in India, including the RBI, the Securities and Exchange Board of India ("SEBI"), the RoC or any stock exchange in India.

COUPON RATE, COUPON PAYMENT FREQUENCY, MATURITY DATE, MATURITY AMOUNT & ELIGIBLE INVESTOR:

For details relating to Coupon Rate, Coupon Payment Frequency, Maturity Date and Maturity Amount of the NCDs, see "Issue Structure" on page 158. For details relating to eligible investors, see "Issue Structure" on page 158.

CREDIT RATING

The NCDs proposed to be issued under this Issue have been rated "ACUITE BBB", by Acuité Ratings & Research Limited ("Acuité Ratings") for an amount up to ₹15,000 lakhs, vide its letter dated June 11, 2024 and press release for rating rationale dated June 11, 2024. The rating of NCDs by Acuité Ratings indicates that the instruments with this rating are considered to have moderate degree of safety regarding timely servicing of financial obligations and carry moderate credit risk. Further, the NCDs have been rated "IND BBB-/Stable", by India Ratings & Research Private Limited ("India Ratings") for an amount up to ₹15,000 lakhs, vide its letter dated July 21, 2023 (and revalidation letter dated April 8, 2024), read with rationale dated July 21, 2023. The rating of NCDs by India Ratings indicates that instruments with this rating are considered to have moderate degree of safety regarding timely servicing of financial obligations and carry moderate credit risk. These ratings are not a recommendation or suggestion, directly or indirectly, to buy, sell, make or hold securities and investors should take their own decisions. The ratings given by Acuité Ratings and India Ratings are valid as on the date of this Draft Prospectus. The rating provided by rating agency may be suspended, withdrawn or revised at any time by the assigning rating agency on the basis of new information etc., and should be evaluated accordingly. Please refer to page 299 for the rating rationale and press release for the above rating.

The NCDs offered through this Draft Prospectus are proposed to be listed on the BSE Limited ("BSE"). Our Company has obtained 'in-principle' approval for this Issue from BSE vide their letter dated [•]. BSE shall be the Designated Stock Exchange for this Issue

PUBLIC COMMENTS

This Draft Prospectus has been filed with BSE pursuant to Regulation 27 of the SEBI NCS Regulations and is open for public comments for a period of 7 (seven) Working Days i.e. until 5 p.m. from the date of filing of this Draft Prospectus with the Designated Stock Exchange. All comments on this Draft Prospectus are to be forwarded to the attention of the Compliance Officer of our Company may be sent through post or e-mail. However please note that all comments by post must be received by the Issuer by 5:00 pm on the 7th Working Day from the date on which this Draft Prospectus is hosted on the website of the Designated Stock Exchange. All comments received on this Draft Prospectus will be suitably addressed prior to filing of the Prospectus with the ROC

LEAD MANAGER TO THE ISSUE

DEBENTURE TRUSTEE* **VRO**

VIVRO FINANCIAL SERVICES PRIVATE LIMITED

607/608 Marathon Icon, Opp. Peninsula Corporate Park, Off. Ganpatrao Kadam Marg, Veer Santaji Lane, Lower Parel, Mumbai - 400 013, Maharashtra, India

Telephone: +91 22 6666 8040/41/42 Email: investors@vivro.net

Website: www.vivro.net Contact Person: Sakshi Porwal/Jay Dodiya

VISTRA ITCL (INDIA) LIMITED

The IL&FS Financial Centre, Plot No. C – 22, G Block, Bandra Kurla Complex, Bandra (East),

Mumbai - 400 051, Maharashtra, India **Telephone:** +91 22 2659 3333

Email: itclcomplianceofficer@vistra.com Website: www.vistraitcl.com Contact Person: Jatin Chonani

CREDIT RATING AGENCIES

India Ratings & Research

INDIA RATINGS & RESEARCH PRIVATE

Wockhardt Towers, 4th floor, West Wing, Bandra Kurla Complex,

Bandra (E), Mumbai - 400 051, Telephone: 022-4000 1700 E-mail: infogrp@indiaratings.co.in Contact Person: Ismail Ahmed

ACUITÉ RATINGS & RESEARCH LIMITED

708, Lodha Supremus, Lodha iThink Techno Campus, Kanjurmarg (East), Mumbai – 400042 **Telephone:** +91 99698 98000

Email: chitra.mohan@acuite.in Contact Person: Chitra Mohan

REGISTRAR TO THE ISSUE

KFIN TECHNOLOGIES LIMITED (formerly known as

KFin Technologies Private Limited)

Selenium, Tower-B, Plot No – 31 & 32

Financial District, Nanakramguda, Serilingampally, Hyderabad, Rangareddi -500 032, Telangana, India

Telephone: +91 40 6716 2222 Facsimile: +91 40 6716 1563 Email: klmaxiva.ncd@kfintech.com Website: www.kfintech.com Contact Person: M Murali Krishna

STATUTORY AUDITOR

RB JAIN AND ASSOCIATES, CHARTERED ACCOUNTANTS

Kosseril House, Civil Lane Road,

Palarivattom, Kochi – 682 025 **Telephone**: +91 9349254789 Email: kjtassociates@gmail.com Website: www.rbjain.com Contact Person: K. J. Thomas

ISSUE OPENS ON AS SPECIFIED IN THE PROSPECTUS

ISSUE CLOSES ON AS SPECIFIED IN THE PROSPECTUS

** This Issue shall remain open for subscription on Working Days from 10:00 a.m. to 5:00 p.m. (Indian Standard Time) during the period indicated above, except that the Issue may close on such earlier date or extended date (subject to a minimum period of three Working Days and a maximum period of ten Working Days from the date of opening of the Issue and subject to not exceeding thirty days from filing the Prospectus with ROC) as may be decided by the Board of Directors of our Company ("Board") or Debenture Committee of the Board subject to compliance with Regulation 33A of the SEBI NCS Regulation. In the event of such early closure or extension to this Issue, our Company shall ensure that notice of the same is provided to the prospective investors through advertisement in all the newspapers in which pre-issue advertisement for opening of this Issue has been given on or before such earlier or initial date of Issue Closure. Application Forms for the Issue will be accepted only from 10:00 a.m. to 5:00 p.m. (Indian Standard Time) or such extended time as may be permitted by the Stock Exchange, on Working Days during the Issue Period. On the Issue Closing Date, the Application Forms will be accepted only between 10:00 a.m. and 3:00 p.m. (Indian Standard Time) and uploaded until 5:00 p.m. or such extended time as may be permitted by the Stock Exchange. Further, pending mandate requests for bids placed on the last day of bidding will be validated by 5:00 p.m. (Indian Standard Time) on one Working Day after the Issue Closing Date. For further details, see "General Information" on page 38. A copy of this Draft Prospectus shall be delivered to the RoC, in terms of sub-section (4) of Section 26 of the Companies Act, 2013 along with the requisite endorsed/certified copies of all requisite documents. For further details, see "Material Contracts and Documents for Inspection" beginning on page 288.

CONTENTS

SECTION I - GENERAL	1
DEFINITIONS AND ABBREVIATIONS	1
PRESENTATION OF FINANCIAL, INDUSTRY AND OTHER INFORMATION	
FORWARD LOOKING STATEMENTS	
SECTION II - RISK FACTORS	17
SECTION III – INTRODUCTION	38
GENERAL INFORMATION	38
CAPITAL STRUCTURE	47
OBJECTS OF THE ISSUE	
STATEMENT OF POSSIBLE TAX BENEFITS	94
SECTION IV – ABOUT OUR COMPANY	104
INDUSTRY OVERVIEW	104
OUR BUSINESS	
HISTORY AND CERTAIN OTHER CORPORATE MATTERS	
OUR MANAGEMENT	
OUR PROMOTER	
RELATED PARTY TRANSACTION	132
SECTION V - FINANCIAL INFORMATION	133
FINANCIAL STATEMENTS	
MATERIAL DEVELOPMENTS	
FINANCIAL INDEBTEDNESS	135
SECTION VI - ISSUE RELATED INFORMATION	158
ISSUE STRUCTURE	
TERMS OF THE ISSUE	165
ISSUE PROCEDURE	183
SECTION VII - LEGAL AND OTHER INFORMATION	215
OUTSTANDING LITIGATION	
OTHER REGULATORY AND STATUTORY DISCLOSURES	
KEY REGULATIONS AND POLICIES	255
SECTION VIII – SUMMARY OF MAIN PROVISIONS OF THE ARTICLES OF ASSOCIATION	275
SECTION IX -OTHER INFORMATION	288
MATERIAL CONTRACTS AND DOCUMENTS FOR INSPECTION	
DECLARATION	290
ANNEXURE I - DAY COUNT CONVENTION	290
ANNEXURE II – CREDIT RATING LETTER, RATING RATIONALE AND PRESS RELEASE	299
ANNEXURE III – CONSENT OF THE DEBENTURE TRUSTEE	300

SECTION I - GENERAL

DEFINITIONS AND ABBREVIATIONS

Unless the context otherwise indicates, all references in this Draft Prospectus to "*Issuer*", "*Our Company*", "*the Company*" are to KLM Axiva Finvest Limited, a public limited company incorporated under the provisions of the Companies Act, 1956 having its Registered Office at Door No. 8-13, Plot No. 39, First Floor, Ashoka Complex, Above Indian Bank, Mythripuram Colony, Gayathrinagar X Road, Vaishalinagar P.O., Hyderabad, Telangana-500 079 and its Corporate Office at KLM Grand Estate, Bypass Road, Edappally, Kochi-682024.

Unless specified elsewhere or the context otherwise indicates, all references in this Draft Prospectus to "we" or "us" or "our" are to our Company.

Unless the context otherwise indicates or implies, the following terms have the following meanings in this Draft Prospectus and references to any legislation, act, regulation, rules, guidelines or policies shall be to such legislation, act, regulation, rules, guidelines or policies as amended from time to time.

The words and expressions used in this Draft Prospectus but not defined herein shall have, to the extent applicable, the same meaning ascribed to such words and expressions under the SEBI NCS Regulations, the Companies Act, 2013, the SCRA, the Depositories Act and the rules and regulations notified thereunder.

General Terms

Term	Description
Company / Issuer/ KLM	KLM Axiva Finvest Limited, a public limited company incorporated under the provisions of the Companies Act, 1956 having its Registered Office at Door No. 8-13, Plot No. 39, First Floor, Ashoka Complex, Above Indian Bank, Mythripuram Colony, Gayathrinagar X Road, Vaishalinagar P.O., Hyderabad, Telangana-500 079 and its Corporate Office at KLM Grand Estate, Bypass Road Edappally, Ernakulam, Kerala-682024
We / us / our	Unless the context otherwise requires, KLM Axiva Finvest Limited for the relevant financial year/period as applicable.

Company Related Terms

Term	Description
AoA / Articles / Articles of	Articles of Association of our Company, as amended.
Association	
Audited Financial	Audited Ind AS Financial Statements for Fiscals 2022, 2023 and 2024.
Statements	
Asset Under Management / AUM	For the year ended March 31, 2024, March 31, 2023, and March 31, 2022, AUM represents gross loans including interest receivables without considering the impact of impairment loss allowance and impact of effective interest rate in accordance with IND AS.
Board / Board of Directors / BoD	The Board of Directors of our Company and includes any Committee thereof.
Company Secretary and	The company secretary and compliance officer of our Company appointed in
Compliance Officer	relation to this Issue i.e. Naveena P. Thampi
Corporate Office	KLM Grand Estate, Bypass Road Edappally, Ernakulam, Kerala-682024
Debenture Committee	The committee re-constituted by the Board of Directors of our Company by a
	board resolution dated April 9, 2021. For further details, see "Our Management"
	on page 114.
Equity Shares	Equity shares of face value of ₹ 10 each of our Company.
Financial Information	The financial information stated in the Financial Statements (defined herein
	below).
Group Companies	Group Companies as defined in terms of Regulation 2(1)(r) of SEBI NCS
	Regulations, KLM Tiana Gold & Diamonds Private Limited, Ente Naadu Nidhi
	Limited, Carbomix Polymers (India) Private Limited and Payyoli Granites
	Private Limited.

Term	Description
Key Managerial Personnel	The key managerial personnel of the Company as defined under Regulation
	2(1)(sa) of the SEBI NCS Regulations.
Loan Assets	Assets under financing activities.
Memorandum / MoA /	Memorandum of Association of our Company, as amended.
Memorandum of	
Association	
Net Loan Assets	Assets under financing activities net of provision for non-performing assets.
Networth	As defined in Section 2(57) of the Companies Act, 2013, as follows:
	"Networth means the aggregate value of the paid-up share capital and all reserves created out of the profits, securities premium account and debit or credit balance of profit and loss account, after deducting the aggregate value of the accumulated losses, deferred expenditure and miscellaneous expenditure not written off, as per the audited balance sheet but does not include reserves created out of revaluation of assets, write back of depreciation and amalgamation."
Promoter	Biji Shibu
Promoter Group	Includes the individuals and entities covered by the definition under Regulation 2(1) (ff) of the SEBI NCS Regulations
RoC / Registrar of Companies	The Registrar of Companies, Telangana at Hyderabad.
Registered Office	Door No. 8-13, Plot No. 39, First Floor, Ashoka Complex, Above Indian Bank, Mythripuram Colony, Gayathrinagar X Road, Vaishalinagar P.O., Hyderabad, Telangana-500 079
"Senior Management Personnel" or "SMP"	Senior management personnel of our Company in accordance with definition of Senior Management in Regulation 2 (iia) of the SEBI NCS Regulations, as described in "Our Management" on page 114.
Statutory Auditor(s) / Auditor(s)	The statutory auditor of our Company, being M/s. RB Jain & Associates, Chartered Accountants.
Shareholders	Equity Shareholders of our Company from time to time.

Issue Related Terms

Term	Description
Abridged Prospectus	A memorandum accompanying the Application Form for Public Issue containing
	the salient features of this Draft Prospectus as specified by SEBI.
Acknowledgement Slip	The slip or document issued by the Designated Intermediary to an Applicant as
	proof of registration of the Application Form.
Allot/Allotment/Allotted	The issue and allotment of the NCDs to successful Applicants pursuant to the
	Issue.
Allotment Advice	The communication sent to the Allottees conveying the details of NCDs allotted
	to the Allottees in accordance with the Basis of Allotment.
Allottee(s)	The successful Applicant to whom the NCDs are being/have been Allotted
	pursuant to the Issue.
Applicant / Investor	A person who applies for the issuance and Allotment of NCDs pursuant to the
	terms of this Draft Prospectus and the Application Form for the Issue.
Application / ASBA	An application (whether physical or electronic) to subscribe to the NCDs offered
Application	pursuant to the Issue by submission of a valid Application Form and authorising
	an SCSB to block the Application Amount in the relevant ASBA Account and
	will include application made by UPI Investors using UPI where the Application
	amount will be blocked upon acceptance of UPI Mandate Request by UPI
	Investors, which will be considered as the application for Allotment in terms of
	this Draft Prospectus.
Application Amount	The aggregate value of NCDs applied for, as indicated in the Application Form
	for the Issue.
Application Form / ASBA	Form in terms of which an Applicant shall make an offer to subscribe to NCDs
Form	through the ASBA process or through the UPI Mechanism and which will be
	considered as the Application for Allotment of NCDs and in terms of this Draft
	Prospectus.

Term	Description
Application Supported by	The Application (whether physical or electronic) used by an ASBA Applicant to
Blocked Amount / ASBA	make an Application by authorising the SCSB to block the bid amount in the
	specified bank account maintained with such SCSB.
ASBA Account	A bank account maintained with a SCSB as specified in the ASBA Form
	submitted by ASBA Applicants for blocking the Application Amount mentioned
	in the ASBA Form, and will include a bank account of a retail individual investor
	linked with UPI, for retail individual investors submitting application value up
	to ₹ 5,00,000
ASBA Applicant	Any Applicant who applies for NCDs through the ASBA process.
Base Issue	₹ 7,500 lakhs.
Basis of Allotment	The basis on which NCDs will be allotted to successful applicants under the Issue
24010 01 1 1110 11110 1111	and which is described in "Issue Procedure" on page 183.
Broker Centres	Broker centres notified by the Stock Exchange, where Applicants can submit the
Broker centres	Application Forms (including ASBA Forms under UPI in case of UPI Investors)
	to a Trading Member. The details of such Broker Centres, along with the names
	and contact details of the Trading Members are available on the respective
	websites of the Stock Exchange.
Pusings Davis	
Business Days	All days excluding Saturdays, Sundays or a public holiday in India or at any other
Cli and ID	payment centre notified in terms of the Negotiable Instruments Act, 1881.
Client ID	Client identification number maintained with one of the Depositories in relation
Calle d'an Carl	to the demat account.
Collection Centres	Centres at which the Designated Intermediaries shall accept the Application
	Forms, being the Designated Branch for SCSBs, Specified Locations for the
	Syndicate, Broker Centres for Registered Brokers, Designated RTA Locations
	for CRTAs and Designated CDP Locations for CDPs.
Collecting Depository	A depository participant, as defined under the Depositories Act, 1996 and
Participants / CDPs	registered with the SEBI Act and who is eligible to procure Applications at the
	Designated CDP Locations in terms of the SEBI Master Circular.
Collecting Registrar and	Registrar and share transfer agents registered with SEBI and eligible to procure
Share Transfer Agents /	Applications at the Designated RTA Locations in terms of the SEBI Master
CRTAs	Circular.
Credit Rating Agencies /	For the present Issue, the credit rating agencies being Acuité Ratings and India
Acuité Ratings / India	Ratings.
Ratings	
CRISIL	CRISIL Limited.
Coupon Rate / Interest Rate	The aggregate rate of interest payable in connection with the NCDs in
	accordance with this Draft Prospectus. For further details, see "Issue Structure"
	on page 158.
Debenture Trust Deed	The trust deed to be executed by our Company and the Debenture Trustee for
	creating the security over the NCDs issued under the Issue.
Debenture Trusteeship	Debenture Trusteeship Agreement dated June 14, 2024 entered into between our
Agreement	Company and the Debenture Trustee.
Debentures /NCDs	Secured, redeemable, non-convertible debentures issued pursuant to the Issue.
Deemed Date of Allotment	The date on which the Board or the Debenture Committee of the Board approves
	the Allotment of the NCDs or such date as may be determined by the Board or
	the Debenture Committee and notified to the Designated Stock Exchange. All
	benefits relating to the NCDs including interest on NCDs shall be available to
	the Debenture holders from the Deemed Date of Allotment. The actual Allotment
	of NCDs may take place on a date other than the Deemed Date of Allotment
Demographic Details	The demographic details of an Applicant such as his address, bank account
Demographic Details	details, category, PAN, UPI ID etc. for printing on refund/interest orders or used
	for refunding through electronic mode as applicable.
Denositories Act	The Depositories Act, 1996.
Depositories Act	
Depository(ies)	National Securities Depository Limited (NSDL) and/or Central Depository
Designated Design	Services (India) Limited (CDSL).
Designated Branches	Such branches of the SCSBs which shall collect the Application Forms used by
Designated Branches	41. ACD A A = 11
Designated Branches	the ASBA Applicants and a list of which is available at https://www.sebi.gov.in or at such other web-link as may be prescribed by SEBI from time to time.

Term	Description
Designated CDP Locations	Such centres of the Collecting Depository Participants where Applicants can
Designated CDT Locations	submit the Application Forms. The details of such Designated CDP Locations, along with the names and contact details of the CDPs are available on the website
	of the Stock Exchange and updated from time to time.
Designated Date	The date on which the Registrar to the Issue issues the instruction to SCSBs for
Designated Date	unblocking of funds from the ASBA Accounts to the Public Issue Account in
	terms of this Draft Prospectus and the Public Issue Account and Sponsor Bank
	Agreement and following which the Board, shall Allot the NCDs to the
	successful Applicants.
Designated Intermediaries	Collectively, the Lead Managers, the Syndicate Members/Lead Brokers, Trading
Designated intermediaries	Members, agents, SCSBs, Registered Brokers, CDPs and RTAs, who are
	authorised to collect Application Forms from the Applicants in the Issue
	audiorised to concert Application Forms from the Applicants in the issue
	In relation to ASBA applicants authorising an SCSB to block the amount in the
	ASBA Account, Designated Intermediaries shall mean SCSBs.
	Tibbit recount, besignated intermediates shall mean besign.
	In relation to ASBA applicants submitted by Retail Individual Investors where
	the amount was blocked upon acceptance of UPI Mandate Request using the UPI
	Mechanism, Designated Intermediaries shall mean the CDPs, RTAs, Lead
	Manager, Members of the Syndicate, Trading Members and Stock Exchange
	where applications have been submitted through the app/web interface as
	provided in the SEBI Master Circular
Designated Stock	BSE Limited.
Exchange/ DSE	
Designated RTA Locations	Such centres of the CRTAs where Applicants can submit the Application Forms
	(including Application Forms by UPI Investors under the UPI Mechanism). The
	details of such Designated RTA Locations, along with the names and contact
	details of the CRTAs are available on the website of the Stock Exchange
	(www.bseindia.com) and updated from time to time.
DP/ Depository Participant	A depository participant as defined under the Depositories Act.
Direct Online Application	An online interface enabling direct applications through UPI by an app
	based/web interface, by investors to a public issue of debt securities with an
	online payment facility
Draft Prospectus / Draft	This draft prospectus dated June 28, 2024 filed by our Company with the
Offer Document	Designated Stock Exchange and with SEBI for receiving public comments, in
	accordance with the provisions of the Companies Act, 2013 and the SEBI NCS
	Regulations.
Existing Secured Creditors	The South Indian Bank Limited, ICICI Bank Limited, Kotak Mahindra Bank,
	State Bank of India, Dhanlaxmi Bank Limited, Indian Overseas Bank, HDFC
	Bank Limited, debenture holders of the privately placed secured redeemable
	non-convertible debentures and debenture holders of secured redeemable non-
	convertible debentures issued by way of public issue.
Fugitive Economic	An individual who is declared a fugitive economic offender under Section 12 of
Offender Interest Perment Data /	the Fugitive Economic Offenders Act, 2018.
Interest Payment Date /	The dates on which interest/coupon on the NCDs shall fall due for payment
Coupon Payment Date	which will be specified in this Draft Prospectus. Please see the section titled
In atituation of Doubles	"Issue Structure – Interest and Payment of Interest" on page 158.
Institutional Portion	Portion of Applications received from Category I of persons eligible to apply for
	the issue which includes Resident Public Financial Institutions as defined in
	Section 2(72) of the Companies Act 2013; Statutory Corporations including State
	Industrial Development Corporations; Scheduled Commercial Banks, Co-
	operative Banks and Regional Rural Banks, which are authorised to invest in the
	NCDs, Provident Funds of minimum corpus of ₹ 2,500 lakhs, Pension Funds of
	minimum corpus of ₹ 2,500 lakhs; Superannuation Funds and Gratuity Fund,
	which are authorised to invest in the NCDs; Venture Capital funds and/or
	Alternative Investment Funds registered with SEBI, Insurance Companies
	registered with the IRDA; National Investment Fund set up by resolution no. F.
	No. 2/3/2005-DDII dated November 23, 2005 of the Government of India and
	published in the Gazette of India: Insurance funds set up and managed by the

Term	Description
	Indian army, navy or the air force of the Union of India or by the Department of
	Posts, India; Mutual Funds, registered with SEBI; and Systemically Important
	NBFC registered with RBI and having a net-worth of more than ₹50,000 lakh as
	per the last audited financial statements
Issue/ Issue Size	Public issue by our Company of NCDs aggregating up to ₹7,500 lakhs ("Base
	Issue Size"), with an option to retain over-subscription up to ₹7,500 lakhs,
	cumulatively aggregating up to ₹15,000 lakhs on the terms and in the manner set
	forth therein.
	The Issue is being made pursuant to the provisions of SEBI NCS Regulations,
	the Companies Act, 2013 and rules made thereunder as amended to the extent
	notified and the SEBI Master Circular.
Issue Closing Date	As specified in the Prospectus
Issue Opening Date	As specified in the Prospectus
Lead Manager	Vivro Financial Services Private Limited.
Market Lot	1 (one) NCD.
Maturity Amount	In respect of NCDs Allotted to NCD Holders, the repayment of the face value of
	the NCD along with interest that may have accrued as on the redemption date.
Mobile App(s)	The mobile applications listed on the website of Stock Exchange as may be
	updated from time to time, which may be used by Applicants to submit Bids
	using the UPI Mechanism
NCD Holder/Debenture	Any debenture holder who holds the NCDs issued in this Issue and whose name
Holder	appears on the beneficial owners list provided by the Depositories.
Non-Institutional Portion	Category II of persons eligible to apply for the Issue which includes Companies
	falling within the meaning of Section 2(20) of the Companies Act 2013; bodies
	corporate and societies registered under the applicable laws in India and
	authorised to invest in the NCDs; Educational institutions and Associations Of
	Persons and/or bodies established pursuant to or registered under any central or
	state statutory enactment, which are authorised to invest in the NCDs; Trust
	Including Public/private charitable/religious trusts which are authorised to invest
	in the NCDs; Scientific and/or industrial research organisations, which are
	authorised to invest in the NCDs; Partnership firms in the name of the partners;
	Limited liability partnerships formed and registered under the provisions of the
	Limited Liability Partnership Act, 2008 (No. 6 of 2009); Resident Indian
	individuals and Hindu undivided families through the Karta aggregating to a
	value exceeding ₹ 5 lakhs.
Offer Document	This Draft Prospectus, the Prospectus, Application Form and abridged
	Prospectus.
Prospectus	The Prospectus to be filed with the RoC in accordance with the SEBI NCS
	Regulations, containing inter alia the coupon rate for the NCDs and certain other
	information.
Public Issue Account	Account(s) opened with the Public Issue Account Bank to receive monies from
	the ASBA Accounts maintained with the SCSBs (including under the UPI
	Mechanism) on the Designated Date.
Public Issue Account Bank	The Banker to the Issue being HDFC Bank Limited with whom Public Issue
	Account will be opened.
Public Issue Account and	The agreement dated [●] entered into amongst our Company, the Registrar to the
Sponsor Bank Agreement	Issue, the Lead Manager, the Public Issue Account Bank and the Sponsor Bank
	for the appointment of the Sponsor Bank in accordance with the SEBI Master
	Circular for collection of the Application Amounts from ASBA Accounts under
	the UPI Mechanism and the Refund Bank for remitting the and where applicable,
	refunds of the amounts collected from the Applicants on the terms and conditions
	thereof.
Retail Individual Investors	Resident Indian individuals or HUFs applying through the Karta, for NCDs for
	an amount aggregating up to and including ₹5 Lakh, across all Series of NCDs
	in Issue including bids received from UPI mechanism.
Record Date	The record date for payment of interest in connection with the NCDs or
400	repayment of principal in connection therewith shall be 7 Days prior to the date
	on which interest is due and payable, and/or the date of redemption. Provided
	payable, and of the date of redemption. However

Term	Description
	that trading in the NCDs shall remain suspended between the aforementioned
	Record Date in connection with redemption of NCDs and the date of redemption
	or as prescribed by the Stock Exchange, as the case may be.
Refund Account	Account opened with the Refund Bank from which refunds, if any, of the whole
	or any part of the Application Amount shall be made and as specified in this
	Draft Prospectus.
Refund Bank	The Banker to the Issue being [●] with whom the Refund Account(s) will be opened.
Registrar to the Issue / Registrar	Kfin Technologies Limited
Register of NCD Holders	The statutory register in connection with any NCDs which are held in physical
	form on account of rematerialisation, containing name and prescribed details of the relevant NCD Holders, which will be prepared and maintained by our Company/Registrar in terms of the applicable provisions of the Act.
RIIs	Retail Individual Investors
RTAs/ Registrar and Share	The registrar and share transfer agents registered with SEBI and eligible to
Transfer Agent	procure Application in the Issue at the Designated RTA Locations.
SCSBs or Self Certified Syndicate Banks	The banks registered with SEBI, offering services in relation to ASBA and UPI, a list of which is available on the website of SEBI at
Sylluicate Daliks	https://www.sebi.gov.in/sebiweb/other/OtherAction.do?doRecognised=yes for
	ASBA and
	https://sebi.gov.in/sebiweb/other/OtherAction.do?doRecognisedFpi=yes&intmI
	d=40 for UPI, updated from time to time and at such other websites as may be
	prescribed by SEBI from time to time.
SEBI Delisting	Securities and Exchange Board of India (Delisting of Equity Shares)
Regulations	Regulations, 2021, as amended from time to time.
SEBI Master Circular	Master Circular no. SEBI/HO/DDHS/PoD1/P/CIR/2023/119 dated August 10,
	2021 issued by SEBI and as updated on May 22, 2024, as amended
SEBI Master Circular for	Circular no. SEBI/HO/DDHS-PoD1/P/CIR/2023/109 dated March 31, 2023
Debenture Trustees	issued by SEBI and updated as on May 16, 2024, as amended
SEBI Listing Regulations/	Securities and Exchange Board of India (Listing Obligations and Disclosure
Listing Regulations	Requirements) Regulations, 2015, as amended from time to time.
Security	The principal amount of the secured NCDs to be issued in terms of this Draft Prospectus together with all interest due on the secured NCDs, as well as all
	costs, charges, all fees, remuneration of Debenture Trustee and expenses payable
	in respect thereof shall be secured by way of first ranking <i>pari passu</i> charge with
	Existing Secured Creditors, on all movable assets, including book debts and
	receivables, cash and bank balances, other movable assets, loans and advances,
	both present and future of the Company equal to the value of one time of the
	NCDs outstanding plus interest accrued thereon.
Specified Locations	Collection centres where the Members of the Syndicate shall accept Application Forms, a list of which is included in the Application Form.
Sponsor Bank	The Banker to the Issue registered with SEBI, which has been appointed by our
Sponsor Bank	Company to act as a conduit between the Stock Exchanges and the National
	Payments Corporation of India in order to push the mandate collect requests and
	or payment instructions of the retail individual investors into the UPI for retail
	individual investors applying through the app/web interface of the Stock
	Exchange(s) with a facility to block funds through UPI Mechanism for
	application value up to ₹ 5,00,000 and carry out any other responsibilities in
	terms of the SEBI Master Circular. (In this Issue, [●])
Stock Exchange	BSE Limited.
Syndicate ASBA	Applications through the Designated Intermediaries.
Syndicate ASBA	Collection centers where the Designated Intermediaries shall accept Application
Application Locations	Forms from Applicants, a list of which is available on the website of the SEBI at
	https://www.sebi.gov.in and at such other websites as may be prescribed by SEBI from time to time.
Syndicate SCSB Branches	In relation to ASBA Applications submitted to a member of the Syndicate, such
	branches of the SCSBs at the Syndicate ASBA Application Locations named by

Term	Description
	the SCSBs to receive deposits of the Application Forms from the members of the
	Syndicate, and a list of which is available on https://www.sebi.gov.in or at such
	other website as may be prescribed by SEBI from time to time.
Tenor	Tenor shall mean the tenor of the NCDs.
Trading Member(s)	Individuals or companies registered with SEBI as "trading member(s)" under the
	SEBI (Stock Brokers and Sub-Brokers) Regulations, 1992, and who hold the
	right to trade in stocks listed on stock exchanges, through which investors can
	buy or sell securities listed on stock exchanges whose list is available on stock exchanges.
Transaction Registration	The acknowledgement slip or document issued by any of the Members of the
Slip / TRS	Syndicate, the SCSBs, or the Trading Members as the case may be, to an
7-F / 1-12	Applicant upon demand as proof of upload of the Application on the application
	platform of the Stock Exchange.
Tripartite Agreement(s)	Agreements as entered into between our Company, Registrar and each of the
	Depositories under the terms of which the Depositories shall act as depositories
	for the securities issued by our Company.
Trustees / Debenture	Trustees for the holders of the NCDs allotted pursuant to Public Issue I, II, III,
Trustee	IV, V, VI, VII, VIII, IX and in this issue being Vistra ITCL (India) Limited.
UPI	Unified Payments Interface, is an instant payment system developed by the
	NPCI. It enables merging several banking features, seamless fund routing and
	merchant payments into one hood. UPI allows instant transfer of money between
	any two persons' bank accounts using a payment address which uniquely
UPI Investor	identifies a person's bank account. An Applicant who applies with a UPI number whose Application Amount for
OF I lilvestoi	NCDs in the Issue is up to ₹ 5,00,000.
UPI ID	ID created on Unified Payment Interface (UPI) for single-window mobile
CITIE	payment system developed by the NPCI.
UPI Application Limit	Maximum limit to utilize the UPI mechanism to block the funds for application
	value up to ₹5,00,000 for issues of debt securities pursuant to SEBI Master
	Circular or any other investment limit, as applicable and prescribed by SEBI
	from time to time.
UPI Mandate Request	A request (intimating the UPI Investors, by way of a notification on the UPI
	application and by way of an SMS directing the UPI Investors to such UPI
	application) to the UPI Investors using the UPI Mechanism initiated by the
	Sponsor Bank to authorise blocking of funds equivalent to the Application
	Amount in the relevant ASBA Account through the UPI, and the subsequent
UPI Mechanism	debit of funds in case of Allotment.
OFI Mechanishi	Unified Payments Interface mechanism in accordance with SEBI Master Circular as amended from time to time, to block funds for application value up
	to UPI Application Limit submitted through intermediaries.
UPI PIN	Password to authenticate UPI transaction.
Web Interface	Web interface developed by Designated Stock Exchange wherein the bid is
30 111011110	automatically uploaded onto the Stock Exchange bidding platform and the
	amount is blocked using the UPI mechanism
Wilful Defaulter	Includes wilful defaulters as defined under Regulation 2(1)(Ill) of the Securities
	and Exchange Board of India (Issue of Capital and Disclosure Requirements)
	Regulations, 2018 which includes a Person or a company categorized as a wilful
	defaulter by any bank or financial institution (as defined under the Companies
	Act, 2013) or consortium thereof, in accordance with the guidelines on wilful
	defaulters issued by the RBI and includes a company whose director or promoter
West's D	is categorised a Wilful defaulter.
Working Days	All days excluding Sundays or a holiday of commercial banks in Mumbai and/or
	Kochi, except with reference to Issue Period, where Working Days shall mean
	all days, excluding Saturdays, Sundays and public holiday in Mumbai. Furthermore, for the purpose of post issue period, i.e. period beginning from
	Issue Closure to listing of the NCDs on the Stock Exchange, Working Days shall
	mean all trading days of the Stock Exchange, excluding Sundays and bank
	holidays in Mumbai, as per the SEBI NCS Regulations, however, with reference
	22 22 22 22 22 22 22 22 22 22 22 22 22

Term	Description
to payment of interest/redemption of NCDs, Working Days shall mean	
days wherein the money market is functioning in Mumbai.	

Business / Industry Related Terms

AFC Asset Finance Companies ALM Asset Liability Management ALCO Asset Liability Management ALCO Asset Liability Committee ANW Adjusted Net Worth AUM Assets Under Management Average Cost of Borrowing Amount that is calculated by dividing the interest paid during the period by average of the monthly outstanding Basis Points bps Capex Capital Expenditure CAD Current Account Deficit CAGR Compound Annual Growth Rate CIBIL Credit Information Bureau (India) Limited CIC-ND-SI Systemically Important Core Investment Company CPI Consumer Price Index CRAR Capital to Risk Weighted Assets Ratio DSA Direct Sales Agent DPD Days Past Due ECLGS Emergency Credit Line Guarantee Scheme EMI Equated Monthly Instalment ETB Existing to Bank GDP Gross Domestic Savings GDP Gross Domestic Savings GDPAS Gross Non-Performing Assets GILP Gross Loan Portfolio Gross Spread Yield on the average minus the cost of funds HFIC Household Net Savings ICS Investment Company IND AS Indian Accounting Standards IMF International Monetary Fund IFF International Monetary Fund International Monetary	Term	Description
ALCO ASSET Liability Committee ANW Adjusted Net Worth ALUM ASSET Under Management Average Cost of Borrowing Basis Points Depend by average of the monthly outstanding Basis Points Depex Capital Expenditure CAD Current Account Deficit CAGR Compound Annual Growth Rate CIBIL Credit Information Bureau (India) Limited CIC-ND-SI Systemically Important Core Investment Company CPI COnsumer Price Index CRAR Capital to Risk Weighted Assets Ratio DSA Direct Sales Agent DPD Days Past Due ECLGS Emergency Credit Line Guarantee Scheme EMI Equated Monthly Instalment ETB Existing to Bank GDP Gross Domestic Product GDS GNPAs Gross Domestic Product GDS GNPAs Gross Domestic Product GDS GNPAs Gross Spread Yield on the average minus the cost of funds HFC Housing Finance Company HNPS HOSS Infrastructure Debt Fund IFC Infrastructure Debt Fund IFC Infrastructure Debt Fund Infrastructure Debt Fund Infrastructure Debt Fund Infrastructure Debt Fund International Monetary Fund INFR International Monetary Fund International Monetary Fund International Monetary Fund International Monetary Fund INFR International Monetary Fund International Monetary Fund INFR International Monetary Fund INFR International Monetary Fund INFR International Monetary Fund INFR International Monetary Fund International Monetary Fund International Monetary Fund International Monetary Fund International Fundarional Fundarional Fundarional Fundarional Fundarional Fu	AFC	
ANW Adjusted Net Worth AUM Assets Under Management Average Cost of Borrowing Amount that is calculated by dividing the interest paid during the period by average of the monthly outstanding bps Capex Capital Expenditure CAD Current Account Deficit CAGR Compound Annual Growth Rate CIBIL Credit Information Bureau (India) Limited CIBIL Credit Information Bureau (India) Limited CIGND-SI Systemically Important Core Investment Company CPI Consumer Price Index CRAR Capital to Risk Weighted Assets Ratio DSA Direct Sales Agent DPD Days Past Due ECLGS Emergency Credit Line Guarantee Scheme EMI Equated Monthly Instalment ETB Existing to Bank GDP Gross Domestic Product GDS Gross Obmestic Product GDS Gross Obmestic Product GDS Gross Obmestic Profuct GOS Gross Spread FFC Housing Finance Company HNFS Household Net Savings ICS Investment Companies Infrastructure Finance Company IND AS Indian Accounting Standards IMF International Monetary Fund IPO Infrastructure Finance Company IRD AS Indian Accounting Standards IMF International Monetary Fund IPO Infrastructure Finance Company IRD AS Indian Accounting Standards IMF International Monetary Fund IPO Initial Public Offering IRDA Insurance Regulatory and Development Authority IRR Interest Rate Risk KYC/KYC Norms Customer Gomes Companies Outstanding Ioans net of provisions made for NPAs LAP Loan Against Property LCS Loan Companies MSE Management Information Systems MFC Monetary Policy Committee MSME Management Information Systems MFC Monetary Policy Committee MSME Monetary Policy Committee MSME Monetary Policy Committee MSME Monetary Policy Committee NSME Nabard under Section 45-IA of the RBI Act, 1934	ALM	Asset Liability Management
AUM Assets Under Management Areage Cost of Borrowing Amount that is calculated by dividing the interest paid during the period by average of the monthly outstanding Basis Points bps Capex Capital Expenditure CAD Current Account Deficit CAGR Compound Annual Growth Rate CIBIL Credit Information Bureau (India) Limited CIC-ND-SI Systemically Important Core Investment Company CPI Consumer Price Index CRAR Capital to Risk Weighted Assets Ratio DSA Direct Sales Agent DPD Days Past Due ECLGS Emergency Credit Line Guarantee Scheme EMI Equated Monthly Instalment ETB Existing to Bank GDP Gross Domestic Product GDS Gross On-Performing Assets GLP Gross Non-Performing Assets GLP Gross Non-Performing Assets GLP Gross Non-Performing Assets GLP Gross Non-Performing Assets GLP Gross Onestic Product HNFS Housing Finance Company HNFS Household Net Savings ICs Infrastructure Debt Fund IFC Infrastructure Finance Company IND AS Indian Accounting Standards IMF International Monetary Fund IPO Initial Public Offering IRRA International Monetary Fund INF International Monetary Fund International Monetary Fund International Monetary Fund International Monetary	ALCO	Asset Liability Committee
Average Cost of Borrowing Basis Points Capex Capital Expenditure CAD CAD Current Account Deficit CAGR Compound Annual Growth Rate CIBIL Credit Information Bureau (India) Limited CIGND-SI Systemically Important Core Investment Company CPI Consumer Price Index CRAR Capital to Risk Weighted Assets Ratio DSA Direct Sales Agent DPD Days Past Due ECLGS Emergency Credit Line Guarantee Scheme EMI Equated Monthly Instalment ETB Existing to Bank GDP Gross Domestic Product GDS Gross Domestic Savings GNPAs Gross Domestic Savings GNPAs Gross Operation Gross Operation FIC Household Net Savings ICS Infrastructure Debt Fund Infrastructure Finance Company IND AS Indian Accounting Standards IMF International Monetary Fund IPO Initial Public Orfering IRDA Insurance Regulatory and Development Authority IRR Interest Rate Risk KYC/KYC Norms Misc Mores Mo	ANW	Adjusted Net Worth
Basis Points bps Capex Capital Expenditure CAD Current Account Deficit CAGR Compound Annual Growth Rate CIBIL Credit Information Bureau (India) Limited CIC-ND-SI Systemically Important Core Investment Company CPI Consumer Price Index CRAR Capital to Risk Weighted Assets Ratio DSA Direct Sales Agent DPD Days Past Due ECLGS Emergency Credit Line Guarantee Scheme EMI Equated Monthly Instalment ETB Existing to Bank GDP Gross Domestic Product GDS Gross Domestic Savings GNPAs Gross Non-Performing Assets GLP Gross Domestic Savings GNPAs Gross Price Index Gross Spread Yield on the average minus the cost of funds HFC Housing Finance Company HNFS Household Net Savings ICS Infrastructure Debt Fund IFC Infrastructure Debt Fund IPC Infrastructure Finance Company IND AS Indian Accounting Standards IMF International Monetary Fund IPD Initial Public Offering IRR Interest Rate Risk KYC/KYC Norms MIS Management Information Systems MFC Loan Book Outstanding loans net of provisions made for NPAs LTV Loan to value MGC Monetary Policy Committee MSME MakarD National Management Information Systems NABARD National Bank for Agriculture and Rural Development NAV Net Asset Value NBFC Norn Banking Financial Company as defined under Section 45-IA of the RBI Act, 1934 National Bank for Agriculture and Rural Development NAV Net Asset Value NBFC Norn Banking Financial Company as defined under Section 45-IA of the RBI Act, 1934	AUM	Assets Under Management
Basis Points Capex Capital Expenditure CAD CAGR Compound Annual Growth Rate CIBIL CTedit Information Bureau (India) Limited CIC-ND-SI Systemically Important Core Investment Company CPI Consumer Price Index CRAR Capital to Risk Weighted Assets Ratio DSA Direct Sales Agent DPD Days Past Due ECLGS Emergency Credit Line Guarantee Scheme EMI Equated Monthly Instalment ETB Existing to Bank GDP Gross Domestic Product GDS Gross Domestic Savings GNPAs Gross Domestic Savings GNPAs Gross Domestic Savings GNPAs Gross Domestic Savings GNPAs Gross Spread Yield on the average minus the cost of funds HFC Household Net Savings ICs Infrastructure Debt Fund IFC Infrastructure Debt Fund IFC Infrastructure Debt Fund IND AS Indian Accounting Standards IMF International Monetary Fund IND AS Indian Accounting Standards IMF International Monetary Fund IND AS Internati	Average Cost of Borrowing	Amount that is calculated by dividing the interest paid during the
Capex CAD Current Account Deficit CAGR Compound Annual Growth Rate CIBIL Credit Information Bureau (India) Limited CIC-ND-SI Systemically Important Core Investment Company CPI Consumer Price Index CRAR Capital to Risk Weighted Assets Ratio DSA Direct Sales Agent DPD Days Past Due ECLGS Emergency Credit Line Guarantee Scheme EMI Equated Monthly Instalment ETB Existing to Bank GDP Gross Domestic Product GDS Gross Domestic Product GDS Gross Domestic Product GDS Gross Domestic Product GDS Gross Non-Performing Assets GLP Gross Agent GLP Gross Loan Portfolio Gross Spread Yield on the average minus the cost of funds HFC Housing Finance Company HNFS Household Net Savings ICS Investment Companies IDF-NBFC Infrastructure Debt Fund IFC Infrastructure Debt Fund IFC Infrastructure Debt Fund IFC Infrastructure Debt Fund IFC Infrastructure Finance Company IND AS Indian Accounting Standards IMF International Monetary Fund IPO Initial Public Offering IRDA Insurance Regulatory and Development Authority IRR Interest Rate Risk KYC/KYC Norms Customer identification procedure for opening of accounts and monitoring transactions of suspicious nature followed by NBFCs for the purpose of reporting it to appropriate authority LAP Loan Against Property LCS Loan Companies Loan Book Outstanding Ioans net of provisions made for NPAs LTV Loan to value MGC Mortgage Guarantee Companies MIS Management Information Systems MPC Monetary Policy Committee MSME Monetary Policy Committee NAV Net Asset Value NBFC Non-Banking Financial Company as defined under Section 45-IA of the RBI Act, 1934		period by average of the monthly outstanding
CAD Current Account Deficit CAGR Compound Annual Growth Rate CIBIL. Credit Information Bureau (India) Limited CIC-ND-SI Systemically Important Core Investment Company CPI Consumer Price Index CRAR Capital to Risk Weighted Assets Ratio DSA Direct Sales Agent DPD Days Past Due ECLGS Emergency Credit Line Guarantee Scheme EMI Equated Monthly Instalment ETB Existing to Bank GDP Gross Domestic Product GDS Gross Spread Filed on the average minus the cost of funds HFC Housing Finance Company HNFS Household Net Savings ICs Investment Companies IDF-NBFC Infrastructure Debt Fund IFC Infrastructure Debt Fund IFC Infrastructure Finance Company IND AS Indian Accounting Standards INMF International Monetary Fund IPO Initial Public Offering IRDA Insurance Regulatory and Development Authority IRR Interest Rate Risk KYC/KYC Norms Customer identification procedure for opening of accounts and monitoring transactions of suspicious nature followed by NBFCs for the purpose of reporting it to appropriate authority LAP Loan Against Property LCS Loan Companies MIS Management Information Systems MPC Mortagage Guarantee Companies MIS Management Information Systems MPC Mortagage Guarantee Companies NAV Net Asset Value NBFC Non-Banking Financial Company as defined under Section 45-IA of the RBI Act, 1934	Basis Points	bps
CAD Current Account Deficit CAGR Compound Annual Growth Rate CIBIL. Credit Information Bureau (India) Limited CIC-ND-SI Systemically Important Core Investment Company CPI Consumer Price Index CRAR Capital to Risk Weighted Assets Ratio DSA Direct Sales Agent DPD Days Past Due ECLGS Emergency Credit Line Guarantee Scheme EMI Equated Monthly Instalment ETB Existing to Bank GDP Gross Domestic Product GDS Gross Spread Filed on the average minus the cost of funds HFC Housing Finance Company HNFS Household Net Savings ICs Investment Companies IDF-NBFC Infrastructure Debt Fund IFC Infrastructure Debt Fund IFC Infrastructure Finance Company IND AS Indian Accounting Standards INMF International Monetary Fund IPO Initial Public Offering IRDA Insurance Regulatory and Development Authority IRR Interest Rate Risk KYC/KYC Norms Customer identification procedure for opening of accounts and monitoring transactions of suspicious nature followed by NBFCs for the purpose of reporting it to appropriate authority LAP Loan Against Property LCS Loan Companies MIS Management Information Systems MPC Mortagage Guarantee Companies MIS Management Information Systems MPC Mortagage Guarantee Companies NAV Net Asset Value NBFC Non-Banking Financial Company as defined under Section 45-IA of the RBI Act, 1934	Capex	Capital Expenditure
CIBIL Credit Information Bureau (India) Limited CIC-ND-SI Systemically Important Core Investment Company CPI Consumer Price Index CRAR Capital to Risk Weighted Assets Ratio DSA Direct Sales Agent DPD Days Past Due ECLGS Emergency Credit Line Guarantee Scheme EMI Equated Monthly Instalment ETB Existing to Bank GDP Gross Domestic Product GDS Gross Domestic Savings GNPAS Gross Domestic Savings GNPAS Gross Domestic Savings GLP Gross Non-Performing Assets GLP Gross Loan Portfolio Gross Spread Yield on the average minus the cost of funds HFC Housing Finance Company HNFS Household Net Savings ICs Investment Companies IDF-NBFC Infrastructure Debt Fund IFC Infrastructure Debt Fund IFC Infrastructure Finance Company IND AS Indian Accounting Standards IMF International Monetary Fund IPO Initial Public Offering IRDA Insurance Regulatory and Development Authority IRR Interest Rate Risk KYC/KYC Norms Customer identification procedure for opening of accounts and monitoring transactions of suspicious nature followed by NBFCs for the purpose of reporting it to appropriate authority LCS Loan Companies LOan Book Outstanding loans net of provisions made for NPAs LTV Loan to value MGC Mortgage Guarantee Companies MIS Management Information Systems MPC Monetary Policy Committee MSME Micro, Small and Medium Enterprises NABARD National Bank for Agriculture and Rural Development NAV Net Asset Value NBFC Non-Banking Financial Company as defined under Section 45-IA of the RBI Act, 1934	CAD	
CIBIL Credit Information Bureau (India) Limited CIC-ND-SI Systemically Important Core Investment Company CPI Consumer Price Index CRAR Capital to Risk Weighted Assets Ratio DSA Direct Sales Agent DPD Days Past Due ECLGS Emergency Credit Line Guarantee Scheme EMI Equated Monthly Instalment ETB Existing to Bank GDP Gross Domestic Product GDS Gross Domestic Savings GNPAS Gross Domestic Savings GNPAS Gross Domestic Savings GLP Gross Non-Performing Assets GLP Gross Loan Portfolio Gross Spread Yield on the average minus the cost of funds HFC Housing Finance Company HNFS Household Net Savings ICS Investment Companies IDF-NBFC Infrastructure Debt Fund IFC Infrastructure Debt Fund IFC Infrastructure Finance Company IND AS Indian Accounting Standards IMF International Monetary Fund IPO Initial Public Offering IRDA Insurance Regulatory and Development Authority IRR Interest Rate Risk KYC/KYC Norms Customer identification procedure for opening of accounts and monitoring transactions of suspicious nature followed by NBFCs for the purpose of reporting it to appropriate authority LCS Loan Companies LOan Book Outstanding Joans net of provisions made for NPAs LTV Loan Against Property LOAD Monetary Policy Committee MGC Mortgage Guarantee Companies MIS Management Information Systems MPC Monetary Policy Committee MSME Management Information Systems NABARD National Bank for Agriculture and Rural Development NAV Net Asset Value NBFC Non-Banking Financial Company as defined under Section 45-IA of the RBI Act, 1934	CAGR	Compound Annual Growth Rate
CIC-ND-SI Systemically Important Core Investment Company CPI Consumer Price Index CRAR Capital to Risk Weighted Assets Ratio DSA Direct Sales Agent DPD Days Past Due ECLOS Emergency Credit Line Guarantee Scheme EMI Equated Monthly Instalment ETB Existing to Bank GDP Gross Domestic Product GDS Gross Domestic Savings GNPAs Gross Domestic Savings GNPAs Gross Non-Performing Assets GLP Gross Domestic Savings GNPAs Gross Non-Performing Assets GLP Gross Loan Portfolio Gross Spread Yield on the average minus the cost of funds HFC Housing Finance Company HNFS Household Net Savings ICs Investment Companies IDF-NBFC Infrastructure Debt Fund IFC Infrastructure Debt Fund IFC Infrastructure Finance Company IND AS Indian Accounting Standards IMF International Monetary Fund IPO Initial Public Offering IRDA Insurance Regulatory and Development Authority IRR Interest Rate Risk KYC/KYC Norms Customer identification procedure for opening of accounts and monitoring transactions of suspicious nature followed by NBFCs for the purpose of reporting it to appropriate authority LAP Loan Against Property LCS Loan Companies MIS Management Information Systems MPC Monetary Policy Committee MGC Morrgage Guarantee Companies MIS Management Information Systems MPC Monetary Policy Committee NSME Mison Banking Financial Company as defined under Section 45-IA of the RBI Act, 1934	CIBIL	Credit Information Bureau (India) Limited
CPI CRAR Capital to Risk Weighted Assets Ratio DSA Direct Sales Agent DPD Days Past Due ECLGS Emergency Credit Line Guarantee Scheme EMI Equated Monthly Instalment ETB Existing to Bank GDP Gross Domestic Product GDS Gross Domestic Savings GNPAS GROSS Omestic Savings GNPAS GLP Gross Loan Portfolio Gross Spread Yield on the average minus the cost of funds HFC Housing Finance Company HNFS Household Net Savings ICs Investment Companies ILG Infrastructure Debt Fund IFC Infrastructure Debt Fund IFC Infrastructure Finance Company IND AS Indian Accounting Standards IMF International Monetary Fund IPO Initial Public Offering IRDA Insurance Regulatory and Development Authority IRR Interest Rate Risk KYC/KYC Norms Customer identification procedure for opening of accounts and monitoring transactions of suspicious nature followed by NBFCs for the purpose of reporting it to appropriate authority LCS Loan Companies LTV Loan to value MGC Mortage Guarantee Companies MIS Management Information Systems MPC Monetary Policy Committee MSME Miss Management Information Systems MPC Monetary Policy Committee MSME National Bank for Agriculture and Rural Development NAV Net Asset Value NBFC Non-Banking Financial Company as defined under Section 45-IA of the RBI Act, 1934	CIC-ND-SI	
DSA Direct Sales Agent DPD Days Past Due ECLGS Emergency Credit Line Guarantee Scheme EMI Equated Monthly Instalment ETB Existing to Bank GDP Gross Domestic Product GDS Gross Domestic Savings GNPAS Gross Non-Performing Assets GLP Gross Loan Portfolio Gross Spread Yield on the average minus the cost of funds HFC Household Net Savings ICS Investment Company HNFS Household Net Savings ICS Investment Companies IDF-NBFC Infrastructure Debt Fund IFC Infrastructure Pobt Fund IFC Infrastructure Finance Company IND AS Indian Accounting Standards IMF International Monetary Fund IPO Initial Public Offering IRDA Insurance Regulatory and Development Authority IRR Interest Rate Risk KYC/KYC Norms Customer identification procedure for opening of accounts and monitoring transactions of suspicious nature followed by NBFCs for the purpose of reporting it to appropriate authority LAP Loan Against Property LCS Loan Companies Loan Book Outstanding loans net of provisions made for NPAs LTV Loan to value MGC Mortgage Guarantee Companies MIS Management Information Systems MPC Monetary Policy Committee MSME Micro, Small and Medium Enterprises NABARD National Bank for Agriculture and Rural Development NAV Net Asset Value NBFC Non-Banking Financial Company as defined under Section 45-IA of the RBI Act, 1934	CPI	
DSA Direct Sales Agent DPD Days Past Due ECLGS Emergency Credit Line Guarantee Scheme EMI Equated Monthly Instalment ETB Existing to Bank GDP Gross Domestic Product GDS Gross Domestic Savings GNPAs Gross Non-Performing Assets GLP Gross Loan Portfolio Gross Spread Yield on the average minus the cost of funds HFC Housing Finance Company HNFS Household Net Savings ICs Investment Companies IDF-NBFC Infrastructure Debt Fund IFC Infrastructure Finance Company IND AS Indian Accounting Standards IMF International Monetary Fund IPO Initial Public Offering IRDA Insurance Regulatory and Development Authority IRR Interest Rate Risk KYC/KYC Norms Customer identification procedure for opening of accounts and monitoring transactions of suspicious nature followed by NBFCs for the purpose of reporting it to appropriate authority LCS Loan Book Outstanding Ioans net of provisions made for NPAs LTV Loan to value MGC Mortgage Guarantee Companies MIS Management Information Systems MPC Monetary Policy Committee MSME Micro, Small and Medium Enterprises NABARD National Bank for Agriculture and Rural Development NAV Net Asset Value NBFC To The Policy Commany as defined under Section 45-IA of the RBI Act, 1934	CRAR	Capital to Risk Weighted Assets Ratio
DPD Days Past Due ECLGS Emergency Credit Line Guarantee Scheme EMI Equated Monthly Instalment ETB Existing to Bank GDP Gross Domestic Product GDS Gross Domestic Savings GNPAs Gross Non-Performing Assets GLP Gross Loan Portfolio Gross Spread Yield on the average minus the cost of funds HFC Housing Finance Company HNFS Household Net Savings ICs Investment Companies IDF-NBFC Infrastructure Debt Fund IFC Infrastructure Finance Company IND AS Indian Accounting Standards IMF International Monetary Fund IPO Initial Public Offering IRDA Insurance Regulatory and Development Authority IRR Interest Rate Risk KYC/KYC Norms Customer identification procedure for opening of accounts and monitoring transactions of suspicious nature followed by NBFCs for the purpose of reporting it to appropriate authority LAP Loan Against Property LAP Loan Against Property LCs Loan Companies Loan Book Outstanding loans net of provisions made for NPAs LTV Loan to value MGC Mortgage Guarantee Companies MIS Management Information Systems MPC Monetary Policy Committee MSME Micro, Small and Medium Enterprises NABARD National Bank for Agriculture and Rural Development NAV Net Asset Value NBFC Non-Banking Financial Company as defined under Section 45-1A of the RBI Act, 1934	DSA	
ECLGS Emergency Credit Line Guarantee Scheme EMI Equated Monthly Instalment ETB Existing to Bank GDP Gross Domestic Product GDS Gross Domestic Product GDS Gross Domestic Savings GNPAs Gross Non-Performing Assets GLP Gross Loan Portfolio Gross Spread Yield on the average minus the cost of funds HFC Housing Finance Company HNFS Household Net Savings ICs Investment Companies IDF-NBFC Infrastructure Debt Fund IFC Infrastructure Finance Company IND AS Indian Accounting Standards IMF International Monetary Fund IPO Initial Public Offering IRDA Insurance Regulatory and Development Authority IRR Interest Rate Risk KYC/KYC Norms Customer identification procedure for opening of accounts and monitoring transactions of suspicious nature followed by NBFCs for the purpose of reporting it to appropriate authority LAP Loan Against Property LCs Loan Companies LTV Loan to value MGC Mortgage Guarantee Companies MIS Management Information Systems MPC Monetary Policy Committee MSME Micro, Small and Medium Enterprises NABARD Nationals But Act, 1934 NBFC Non-Banking Financial Company as defined under Section 45-IA of the RBI Act, 1934		
EMI Equated Monthly Instalment ETB Existing to Bank GDP Gross Domestic Product GDS Gross Domestic Savings GNPAs Gross Non-Performing Assets GLP Gross Loan Portfolio Gross Spread Yield on the average minus the cost of funds HFC Housing Finance Company HNFS Household Net Savings ICs Investment Companies IDF-NBFC Infrastructure Debt Fund IFC Infrastructure Debt Fund IFF International Monetary Fund IPO Initial Public Offering IRDA Insurance Regulatory and Development Authority IRR Interest Rate Risk KYC/KYC Norms Customer identification procedure for opening of accounts and monitoring transactions of suspicious nature followed by NBFCs for the purpose of reporting it to appropriate authority LAP Loan Against Property LCs Loan Companies LOAD Mortgage Guarantee Companies MIS Management Information Systems MPC Mortgage Guarantee Companies MIS Management Information Systems MPC Mortgage Guarantee Companies NABARD National Bank for Agriculture and Rural Development NAV Net Asset Value NBFC Toda Company as defined under Section 45-IA of the RBI Act, 1934	ECLGS	Emergency Credit Line Guarantee Scheme
ETB		
GDP Gross Domestic Product GDS Gross Domestic Savings GNPAS Gross Non-Performing Assets GLP Gross Loan Portfolio Gross Spread Yield on the average minus the cost of funds HFC Housing Finance Company HNFS Household Net Savings ICs Investment Companies IDF-NBFC Infrastructure Debt Fund IFC Infrastructure Finance Company IND AS Indian Accounting Standards IMF International Monetary Fund IPO Initial Public Offering IRDA Insurance Regulatory and Development Authority IRR Interest Rate Risk KYC/KYC Norms Customer identification procedure for opening of accounts and monitoring transactions of suspicious nature followed by NBFCs for the purpose of reporting it to appropriate authority LAP Loan Against Property LCs Loan Companies Loan Book Outstanding loans net of provisions made for NPAs LTV Loan to value MGC Mortgage Guarantee Companies MIS Management Information Systems MPC Monetary Policy Committee MSME Micro, Small and Medium Enterprises NABARD National Bank for Agriculture and Rural Development NAV Net Asset Value NBFC Non-Banking Financial Company as defined under Section 45-IA of the RBI Act, 1934	ETB	
GDS Gross Domestic Savings GNPAs Gross Non-Performing Assets GLP Gross Loan Portfolio Gross Spread Yield on the average minus the cost of funds HFC Housing Finance Company HNFS Household Net Savings ICs Investment Companies IDF-NBFC Infrastructure Debt Fund IFC Infrastructure Debt Fund IFC Infrastructure Finance Company IND AS Indian Accounting Standards IMF International Monetary Fund IPO Initial Public Offering IRDA Insurance Regulatory and Development Authority IRR Interest Rate Risk KYC/KYC Norms Customer identification procedure for opening of accounts and monitoring transactions of suspicious nature followed by NBFCs for the purpose of reporting it to appropriate authority LAP Loan Against Property LCs Loan Companies Loan Book Outstanding loans net of provisions made for NPAs LTV Loan to value MGC Mortgage Guarantee Companies MIS Management Information Systems MPC Monetary Policy Committee MSME Micro, Small and Medium Enterprises NABARD National Bank for Agriculture and Rural Development NAV Net Asset Value NBFC Non-Banking Financial Company as defined under Section 45-IA of the RBI Act, 1934	GDP	
GNPAs Gross Non-Performing Assets GLP Gross Loan Portfolio Gross Spread Yield on the average minus the cost of funds HFC Housing Finance Company HNFS Household Net Savings ICs Investment Companies IDF-NBFC Infrastructure Debt Fund IFC Infrastructure Finance Company IND AS Indian Accounting Standards IMF International Monetary Fund IPO Initial Public Offering IRDA Insurance Regulatory and Development Authority IRR Interest Rate Risk KYC/KYC Norms Customer identification procedure for opening of accounts and monitoring transactions of suspicious nature followed by NBFCs for the purpose of reporting it to appropriate authority LAP Loan Against Property LCs Loan Companies Loan Book Outstanding loans net of provisions made for NPAs LTV Loan to value MGC Mortgage Guarantee Companies MIS Management Information Systems MPC Monetary Policy Committee MSME Micro, Small and Medium Enterprises NABARD National Bank for Agriculture and Rural Development NAV Net Asset Value NBFC Non-Banking Financial Company as defined under Section 45-IA of the RBI Act, 1934		
GLP Gross Loan Portfolio Gross Spread Yield on the average minus the cost of funds HFC Housing Finance Company HNFS Household Net Savings ICs Investment Companies IDF-NBFC Infrastructure Debt Fund IFC Infrastructure Finance Company IND AS Indian Accounting Standards IMF International Monetary Fund IPO Initial Public Offering IRDA Insurance Regulatory and Development Authority IRR Interest Rate Risk KYC/KYC Norms Customer identification procedure for opening of accounts and monitoring transactions of suspicious nature followed by NBFCs for the purpose of reporting it to appropriate authority LAP Loan Against Property LCs Loan Companies Loan Book Outstanding loans net of provisions made for NPAs LTV Loan to value MGC Mortgage Guarantee Companies MIS Management Information Systems MPC Monetary Policy Committee MSME Micro, Small and Medium Enterprises NABARD National Bank for Agriculture and Rural Development NAV Net Asset Value NBFC Non-Banking Financial Company as defined under Section 45-IA of the RBI Act, 1934		
Gross Spread Yield on the average minus the cost of funds HFC Housing Finance Company HNFS Household Net Savings ICs Investment Companies IDF-NBFC Infrastructure Debt Fund IFC Infrastructure Finance Company IND AS Indian Accounting Standards IMF International Monetary Fund IPO Initial Public Offering IRDA Insurance Regulatory and Development Authority IRR Interest Rate Risk KYC/KYC Norms Customer identification procedure for opening of accounts and monitoring transactions of suspicious nature followed by NBFCs for the purpose of reporting it to appropriate authority LAP Loan Against Property LCs Loan Companies Loan Book Outstanding loans net of provisions made for NPAs LTV Loan to value MGC Mortgage Guarantee Companies MIS Management Information Systems MPC Monetary Policy Committee MSME Micro, Small and Medium Enterprises NABARD National Bank for Agriculture and Rural Development NAV Net Asset Value NBFC Non-Banking Financial Company as defined under Section 45-IA of the RBI Act, 1934		
HFC Housing Finance Company HNFS Household Net Savings ICs Investment Companies IDF-NBFC Infrastructure Debt Fund IFC Infrastructure Finance Company IND AS Indian Accounting Standards IMF International Monetary Fund IPO Initial Public Offering IRDA Insurance Regulatory and Development Authority IRR Interest Rate Risk KYC/KYC Norms Customer identification procedure for opening of accounts and monitoring transactions of suspicious nature followed by NBFCs for the purpose of reporting it to appropriate authority LAP Loan Against Property LCs Loan Companies Loan Book Outstanding loans net of provisions made for NPAs LTV Loan to value MGC Mortgage Guarantee Companies MIS Management Information Systems MPC Monetary Policy Committee MSME Micro, Small and Medium Enterprises NABARD National Bank for Agriculture and Rural Development NAV Net Asset Value NBFC Non-Banking Financial Company as defined under Section 45-IA of the RBI Act, 1934	Gross Spread	
HNFS ICs Investment Companies IDF-NBFC Infrastructure Debt Fund IFC Infrastructure Finance Company IND AS Indian Accounting Standards IMF International Monetary Fund IPO Initial Public Offering IRDA Insurance Regulatory and Development Authority IRR Interest Rate Risk KYC/KYC Norms Customer identification procedure for opening of accounts and monitoring transactions of suspicious nature followed by NBFCs for the purpose of reporting it to appropriate authority LAP Loan Against Property LCs Loan Companies Loan Book Outstanding loans net of provisions made for NPAs LTV Loan to value MGC Mortgage Guarantee Companies MIS Management Information Systems MPC Monetary Policy Committee MSME Micro, Small and Medium Enterprises NABARD National Bank for Agriculture and Rural Development NAV Net Asset Value NBFC Non-Banking Financial Company as defined under Section 45-IA of the RBI Act, 1934		
ICS Investment Companies IDF-NBFC Infrastructure Debt Fund IFC Infrastructure Finance Company IND AS Indian Accounting Standards IMF International Monetary Fund IPO Initial Public Offering IRDA Insurance Regulatory and Development Authority IRR Interest Rate Risk KYC/KYC Norms Customer identification procedure for opening of accounts and monitoring transactions of suspicious nature followed by NBFCs for the purpose of reporting it to appropriate authority LAP Loan Against Property LCs Loan Companies Loan Book Outstanding loans net of provisions made for NPAs LTV Loan to value MGC Mortgage Guarantee Companies MIS Management Information Systems MPC Monetary Policy Committee MSME Micro, Small and Medium Enterprises NABARD National Bank for Agriculture and Rural Development NAV Net Asset Value NBFC Non-Banking Financial Company as defined under Section 45-IA of the RBI Act, 1934	HNFS	
IDF-NBFC Infrastructure Debt Fund IFC Infrastructure Finance Company IND AS Indian Accounting Standards IMF International Monetary Fund IPO Initial Public Offering IRDA Insurance Regulatory and Development Authority IRR Interest Rate Risk KYC/KYC Norms Customer identification procedure for opening of accounts and monitoring transactions of suspicious nature followed by NBFCs for the purpose of reporting it to appropriate authority LAP Loan Against Property LCs Loan Companies Loan Book Outstanding loans net of provisions made for NPAs LTV Loan to value MGC Mortgage Guarantee Companies MIS Management Information Systems MPC Monetary Policy Committee MSME Micro, Small and Medium Enterprises NABARD National Bank for Agriculture and Rural Development NAV Net Asset Value NBFC Non-Banking Financial Company as defined under Section 45-IA of the RBI Act, 1934		<u> </u>
IFC Infrastructure Finance Company IND AS Indian Accounting Standards IMF International Monetary Fund IPO Initial Public Offering IRDA Insurance Regulatory and Development Authority IRR Interest Rate Risk KYC/KYC Norms Customer identification procedure for opening of accounts and monitoring transactions of suspicious nature followed by NBFCs for the purpose of reporting it to appropriate authority LAP Loan Against Property LCs Loan Companies Loan Book Outstanding loans net of provisions made for NPAs LTV Loan to value MGC Mortgage Guarantee Companies MIS Management Information Systems MPC Monetary Policy Committee MSME Micro, Small and Medium Enterprises NABARD National Bank for Agriculture and Rural Development NAV Net Asset Value NBFC Non-Banking Financial Company as defined under Section 45-IA of the RBI Act, 1934	IDF-NBFC	
IND AS Indian Accounting Standards IMF International Monetary Fund IPO Initial Public Offering IRDA Insurance Regulatory and Development Authority IRR Interest Rate Risk KYC/KYC Norms Customer identification procedure for opening of accounts and monitoring transactions of suspicious nature followed by NBFCs for the purpose of reporting it to appropriate authority LAP Loan Against Property LCs Loan Companies Loan Book Outstanding loans net of provisions made for NPAs LTV Loan to value MGC Mortgage Guarantee Companies MIS Management Information Systems MPC Monetary Policy Committee MSME Micro, Small and Medium Enterprises NABARD National Bank for Agriculture and Rural Development NAV Net Asset Value NBFC Non-Banking Financial Company as defined under Section 45-IA of the RBI Act, 1934		
IMF International Monetary Fund IPO Initial Public Offering IRDA Insurance Regulatory and Development Authority IRR Interest Rate Risk KYC/KYC Norms Customer identification procedure for opening of accounts and monitoring transactions of suspicious nature followed by NBFCs for the purpose of reporting it to appropriate authority LAP Loan Against Property LCs Loan Companies Loan Book Outstanding loans net of provisions made for NPAs LTV Loan to value MGC Mortgage Guarantee Companies MIS Management Information Systems MPC Monetary Policy Committee MSME Micro, Small and Medium Enterprises NABARD National Bank for Agriculture and Rural Development NAV Net Asset Value NBFC Non-Banking Financial Company as defined under Section 45-IA of the RBI Act, 1934		
IPO Initial Public Offering IRDA Insurance Regulatory and Development Authority IRR Interest Rate Risk KYC/KYC Norms Customer identification procedure for opening of accounts and monitoring transactions of suspicious nature followed by NBFCs for the purpose of reporting it to appropriate authority LAP Loan Against Property LCs Loan Companies Loan Book Outstanding loans net of provisions made for NPAs LTV Loan to value MGC Mortgage Guarantee Companies MIS Management Information Systems MPC Monetary Policy Committee MSME Micro, Small and Medium Enterprises NABARD National Bank for Agriculture and Rural Development NAV Net Asset Value NBFC Non-Banking Financial Company as defined under Section 45-IA of the RBI Act, 1934		
IRDA Insurance Regulatory and Development Authority IRR Interest Rate Risk KYC/KYC Norms Customer identification procedure for opening of accounts and monitoring transactions of suspicious nature followed by NBFCs for the purpose of reporting it to appropriate authority LAP Loan Against Property LCS Loan Companies Loan Book Outstanding loans net of provisions made for NPAs LTV Loan to value MGC Mortgage Guarantee Companies MIS Management Information Systems MPC Monetary Policy Committee MSME Micro, Small and Medium Enterprises NABARD National Bank for Agriculture and Rural Development NAV Net Asset Value NBFC Non-Banking Financial Company as defined under Section 45-IA of the RBI Act, 1934		•
IRR Interest Rate Risk KYC/KYC Norms Customer identification procedure for opening of accounts and monitoring transactions of suspicious nature followed by NBFCs for the purpose of reporting it to appropriate authority LAP Loan Against Property LCs Loan Companies Loan Book Outstanding loans net of provisions made for NPAs LTV Loan to value MGC Mortgage Guarantee Companies MIS Management Information Systems MPC Monetary Policy Committee MSME Micro, Small and Medium Enterprises NABARD National Bank for Agriculture and Rural Development NAV Net Asset Value NBFC Non-Banking Financial Company as defined under Section 45-IA of the RBI Act, 1934		
KYC/KYC Norms Customer identification procedure for opening of accounts and monitoring transactions of suspicious nature followed by NBFCs for the purpose of reporting it to appropriate authority LAP Loan Against Property LCS Loan Companies Loan Book Outstanding loans net of provisions made for NPAs LTV Loan to value MGC Mortgage Guarantee Companies MIS Management Information Systems MPC Monetary Policy Committee MSME Micro, Small and Medium Enterprises NABARD National Bank for Agriculture and Rural Development NAV Net Asset Value NBFC Non-Banking Financial Company as defined under Section 45-IA of the RBI Act, 1934		
monitoring transactions of suspicious nature followed by NBFCs for the purpose of reporting it to appropriate authority LAP Loan Against Property LCS Loan Companies Loan Book Outstanding loans net of provisions made for NPAs LTV Loan to value MGC Mortgage Guarantee Companies MIS Management Information Systems MPC Monetary Policy Committee MSME Micro, Small and Medium Enterprises NABARD National Bank for Agriculture and Rural Development NAV Net Asset Value NBFC Non-Banking Financial Company as defined under Section 45-IA of the RBI Act, 1934		
LAP Loan Against Property LCs Loan Companies Loan Book Outstanding loans net of provisions made for NPAs LTV Loan to value MGC Mortgage Guarantee Companies MIS Management Information Systems MPC Monetary Policy Committee MSME Micro, Small and Medium Enterprises NABARD National Bank for Agriculture and Rural Development NAV Net Asset Value NBFC Non-Banking Financial Company as defined under Section 45-IA of the RBI Act, 1934		
LAP Loan Against Property LCs Loan Companies Loan Book Outstanding loans net of provisions made for NPAs LTV Loan to value MGC Mortgage Guarantee Companies MIS Management Information Systems MPC Monetary Policy Committee MSME Micro, Small and Medium Enterprises NABARD National Bank for Agriculture and Rural Development NAV Net Asset Value NBFC Non-Banking Financial Company as defined under Section 45-IA of the RBI Act, 1934		•
Loan Companies Loan Book Loan Book Loan to value MGC Mortgage Guarantee Companies MIS Management Information Systems MPC Monetary Policy Committee MSME Micro, Small and Medium Enterprises NABARD National Bank for Agriculture and Rural Development NAV Net Asset Value NBFC Non-Banking Financial Company as defined under Section 45-IA of the RBI Act, 1934	LAP	Loan Against Property
LTV Loan to value MGC Mortgage Guarantee Companies MIS Management Information Systems MPC Monetary Policy Committee MSME Micro, Small and Medium Enterprises NABARD National Bank for Agriculture and Rural Development NAV Net Asset Value NBFC Non-Banking Financial Company as defined under Section 45-IA of the RBI Act, 1934	LCs	· · ·
LTV Loan to value MGC Mortgage Guarantee Companies MIS Management Information Systems MPC Monetary Policy Committee MSME Micro, Small and Medium Enterprises NABARD National Bank for Agriculture and Rural Development NAV Net Asset Value NBFC Non-Banking Financial Company as defined under Section 45-IA of the RBI Act, 1934	Loan Book	Outstanding loans net of provisions made for NPAs
MIS Management Information Systems MPC Monetary Policy Committee MSME Micro, Small and Medium Enterprises NABARD National Bank for Agriculture and Rural Development NAV Net Asset Value NBFC Non-Banking Financial Company as defined under Section 45-IA of the RBI Act, 1934		
MIS Management Information Systems MPC Monetary Policy Committee MSME Micro, Small and Medium Enterprises NABARD National Bank for Agriculture and Rural Development NAV Net Asset Value NBFC Non-Banking Financial Company as defined under Section 45-IA of the RBI Act, 1934	MGC	Mortgage Guarantee Companies
MPC Monetary Policy Committee MSME Micro, Small and Medium Enterprises NABARD National Bank for Agriculture and Rural Development NAV Net Asset Value NBFC Non-Banking Financial Company as defined under Section 45-IA of the RBI Act, 1934		
MSME Micro, Small and Medium Enterprises NABARD National Bank for Agriculture and Rural Development NAV Net Asset Value NBFC Non-Banking Financial Company as defined under Section 45-IA of the RBI Act, 1934		· ·
NABARD National Bank for Agriculture and Rural Development NAV Net Asset Value NBFC Non-Banking Financial Company as defined under Section 45-IA of the RBI Act, 1934		•
NAV Net Asset Value NBFC Non-Banking Financial Company as defined under Section 45-IA of the RBI Act, 1934	-	
NBFC Non-Banking Financial Company as defined under Section 45-IA of the RBI Act, 1934		
of the RBI Act, 1934		
NRFC - AA NRFC-Account Aggregator		- · · · · · · · · · · · · · · · · · · ·
Tibi C recoult Aggregator	NBFC – AA	NBFC-Account Aggregator

Term	Description
NBFC-ND-NSI (NBFC-BL/ NBFC –	Non-deposit taking NBFCs below the asset size of ₹ 1,00,000 lakh
Base Layer)	and (b) NBFCs undertaking the following activities- (i) NBFC-
Base Layer)	Peer to Peer Lending Platform (NBFCP2P), (ii) NBFC-Account
	Aggregator (NBFC-AA), (iii) Non-Operative Financial Holding
	Company (NOFHC) and (iv) NBFCs not availing public funds and
	not having any customer interface
NBFC-D	NBFC registered as a deposit accepting NBFC
NBFC-ML/ NBFC –	(a) all deposit taking NBFCs (NBFC-Ds), irrespective of asset size,
Middle Layer	(b) non-deposit taking NBFCs with asset size of ₹1,00,000 lakh
	and above and (c) NBFCs undertaking the following activities (i)
	Standalone Primary Dealers (SPDs), (ii) Infrastructure Debt Fund
	- Non-Banking Financial Companies (IDF-NBFCs), (iii) Core
	Investment Companies (CICs), (iv) Housing Finance Companies
	(HFCs) and (v) Infrastructure Finance Companies (NBFC-IFC)
NBFC-ICC	NBFC registered as an Investment and Credit Company
NBFC-MFI	NBFC – Microfinance Institutions
NBFC-ND	NBFC registered as a non-deposit accepting NBFC
NBFC-ND-NSI	Non-Systemically Important NBFC-ND, i.e. a non-banking
	financial company not accepting / holding public deposits and
	which is not systemically important i.e. having total assets of less
	than ₹ 50,000 lakhs as per the last audited balance sheet
NBFC-ND-SI	Systemically Important NBFC-ND, i.e. a non-banking financial
	company not accepting / holding public deposits and which is
	systemically important i.e. having total assets of ₹ 50,000 lakhs
	and above as per the last audited balance sheet
NBFIs	Non-banking Financial Institutions
NBFC-P2P	NBFC-Peer to Peer Lending Platform
NBFC - TL	NBFC-UL which in the opinion of RBI has substantial increase in
NDEC 111	the potential systemic risk
NBFC – UL	NBFCs which are specifically identified by the RBI as warranting
	enhanced regulatory requirement based on a set of parameters and scoring methodology as provided in SBR Framework
NHAI	National Highways Authority of India
NII	Net Interest Income
NNPA	Net Non-Performing Assets
NOF	Net Owned Fund
NOFHC	Non-Operative Financial Holding Company
NPA	Non-Performing Asset
NPCI	National Payments Corporation of India
NSO	National Statistical Office
PCA	Prompt Corrective Action
Public Issue I	Public issue of secured non-convertible debentures of face value
	₹1,000 each aggregating to ₹10,000.00 lakhs pursuant to the
	prospectus dated September 18, 2018
Public Issue II	Public issue of secured non-convertible debentures of face value
	₹1,000 each aggregating to ₹9,383.38 lakhs pursuant to the
	prospectus dated August 19, 2019
Public Issue III	Public issue of secured non-convertible debentures of face value
	₹1,000 each aggregating to ₹12,428.93 lakhs pursuant to the
	prospectus dated May 27, 2020
Public Issue IV	Public issue of secured non-convertible debentures of face value
	₹1,000 each aggregating to ₹15,000.00 lakhs pursuant to the
	prospectus dated June 30, 2021
Public Issue V	Public issue of secured non-convertible debentures of face value
	₹1,000 each aggregating to ₹16,210.77 lakhs pursuant to the
	prospectus dated September 28, 2021
Public Issue VI	Public issue of secured non-convertible debentures of face value
	₹1,000 each aggregating to ₹17,765.22 lakhs pursuant to the

Term	Description			
	prospectus dated February 11, 2022			
Public Issue VII	Public issue of secured non-convertible debentures of face value			
	₹1,000 each aggregating to ₹ 18,798.56 lakhs pursuant to the			
	prospectus dated September 13, 2022			
Public Issue VIII	Public issue of secured non-convertible debentures of face value of			
	₹ 1,000 each aggregating to ₹ 13,612.96 lakhs pursuant to the			
	prospectus dated February 7, 2023			
Public Issue IX	Public issue of secured non-convertible debenture of face value of			
	₹ 1,000 each aggregating to ₹ 8,678.38 lakhs pursuant to the			
	prospectus dated August 22, 2023			
PLI	Production Linked Incentive			
PMJDY	Pradhan Mantri Jan Dhan Yojana			
PMJJY	Pradhan Mantri Jeevan Jyoti Bima Yojana			
PMSJY	Pradhan Mantri Suraksha Bima Yojana			
OLC	Overdue Loan Cell			
RBI	Reserve Bank of India			
RBI Scale Based Master Directions	Master Direction – Reserve Bank of India (Non-Banking Financial			
Tebrisonic Bused Waster Birections	Company – Scale Based Regulation) Directions, 2023			
ROA	Return on Assets			
ROI	Return on Investment			
SBR Framework	Scale Based Regulation: A Revised Regulatory Framework for			
222220000000000000000000000000000000000	NBFCs (as			
	amended)			
SIDBI	Small Industries Development Bank of India			
SME	Small and Medium Enterprises			
STPLs	Small Ticket Size Loans			
TAT	Turnaround Time			
Tier I Capital	"Tier 1 capital" for NBFCs (except NBFCs-BL) is the sum of			
Tier I Supriur	(i) Owned fund as reduced by investment in shares of other NBFCs			
	and in shares, debentures, bonds, outstanding loans and advances			
	including hire purchase and lease finance made to and deposits			
	with subsidiaries and companies in the same group exceeding, in			
	aggregate, ten percent of the owned fund; and (ii) Perpetual debt			
	instruments issued by a non-deposit taking NBFCs in each year to			
	the extent it does not exceed 15 percent of the aggregate Tier 1			
	capital of such company as on March 31 of the previous accounting			
	vear.			
	Note – NBFCs-BL are not eligible to include perpetual debt			
	instruments in their Tier 1 capital			
Tier II Capital	Tier 2 capital" for NBFCs (except NBFCs-BL) is the sum of			
1	1 , 1			
	(i) Preference shares other than those which are compulsorily			
	convertible into equity;			
	(ii) Revaluation reserves at discounted rate of 55 percent;			
	(iii) General provisions (including that for Standard Assets) and			
	loss reserves to the extent these are not attributable to actual			
	diminution in value or identifiable potential loss in any specific			
	asset and are available to meet unexpected losses, to the extent of			
	one and one fourth percent of risk weighted assets;			
	(iv) Hybrid debt capital instruments;			
	(v) Subordinated debt; and			
	(vi) Perpetual debt instruments issued by a non-deposit taking			
	NBFC which is in excess of what qualifies for Tier 1 capital;			
	to the extent the aggregate does not exceed Tier 1 capital.			
	Note - NBFCs-BL are not eligible to include perpetual debt			
	instruments in their Tier 2			
TLTRO	Targeted Long-Term Repo Operations			

Term	Description
TNPL	Travel Now – Pay Later
WEO	World Economic Outlook

Conventional and General Terms or Abbreviations

Term	Description			
AGM	Annual General Meeting			
AML	Anti-Money Laundering			
BSE	BSE Limited			
CAGR	Compounded Annual Growth Rate			
CDSL	Central Depository Services (India) Limited			
CGST Act	Central Goods and Services Tax Act, 2017			
Companies Act/Companies	The Companies Act, 2013 read with rules framed by the Government of India			
Act 2013	from time to time			
DIN	Director Identification Number			
DRR	Debenture Redemption Reserve			
DT Circular	Circular no. SEBI/HO/MIRSD/CRADT/CIR/P/2020/218 issued by SEBI on			
	November 3, 2020, as amended from time to time			
EGM	Extraordinary General Meeting			
EPS	Earnings Per Share			
FDI	Foreign Direct Investment			
FDI Policy	FDI in an Indian company is governed by the provisions of the FEMA read			
•	with the FEMA Regulations and the Foreign Direct Investment Policy			
FEMA	Foreign Exchange Management Act, 1999			
FEMA Non-Debt	Foreign Exchange Management (Non-Debt Instruments) Rules, 2019			
Regulations				
FEMA Debt Regulations	Foreign Exchange Management (Debt Instruments) Rules, 2019			
FFMC	Full Fledged Money Changer			
Financial Year/FY	Financial Year ending March 31			
FII/FPI	Foreign Institutional Investors defined under the SEBI (Foreign Institutional			
	Investors) Regulations, 2014 registered with SEBI and as repealed by Foreign			
	Portfolio Investors defined under the SEBI (Foreign Portfolio Investors)			
	Regulations, 2019			
GDP	Gross Domestic Product			
GFCE	Government First Consumption Expenditure			
GFCF	Gross Fixed Capital Formation			
GoI	Government of India			
G-Sec	Government Securities			
GST	Goods and services tax			
ICAI	Institute of Chartered Accountants of India established by an Act of Parliament,			
	viz. The Chartered Accountants Act, 1949 (Act No. XXXVIII of 1949)			
HUF	Hindu Undivided Family			
IFRS	International Financial Reporting Standards			
IFSC	Indian Financial System Code			
IGST Act	Integrated Goods and Services Tax Act, 2017			
IND AS	The Indian Accounting Standards referred to in Section 133 of the Companies			
	Act, 2013 read with the Companies (Indian Accounting Standard) Rules, 2015,			
	as amended.			
Indian GAAP	Accounting Standards as per the Companies (Accounting standards) Rules,			
	2006 notified under Section 133 of the Act and other relevant provisions of the			
	Act.			
IRDAI	Insurance Regulatory and Development Authority of India			
IT	Information Technology			
IT Act	The Income Tax Act, 1961			
KYC	Know Your Customer			
MCA	Ministry of Corporate Affairs, Government of India			
MICR	Magnetic Ink Character Recognition			

Term	Description		
MIS	Management Information System		
MoU	Memorandum of Understanding		
NA	Not Applicable		
NACH	National Automated Clearing House		
NEFT	National Electronic Funds Transfer		
NII(s)	Non-Institutional Investor(s)		
NIM	Net Interest Margin		
NPCI	National Payments Corporation of India		
NRI	Non-Resident Indian		
NSDL	National Securities Depository Limited		
PAN	Permanent Account Number		
PDI	Perpetual Debt Instrument		
RBI	The Reserve Bank of India		
RBI Act	The Reserve Bank of India Act, 1934		
RM	Relationship Manager		
RTGS	Real Time Gross Settlement		
SCRA	Securities Contracts (Regulation) Act, 1956		
SCRR	The Securities Contracts (Regulation) Rules, 1957		
SEBI	The Securities and Exchange Board of India constituted under the Securitie		
SEBI Act	and Exchange Board of India Act, 1992 The Securities and Exchange Board of India Act, 1992		
SEBI Delisting Regulations	SEBI (Delisting of Equity Shares) Regulations, 2021		
SEBI Listing Regulations/			
Listing Regulations	 Securities and Exchange Board of India (Listing Obligations and Disclosure Requirements) Regulations, 2015 		
SEBI NCS Regulations/			
SEBI Regulations	Securities) Regulations, 2021		
SGST Act	State Goods and Services Tax Act, 2017, as enacted by various state		
	governments.		
TDS	Tax Deducted at Source		
WDM	Wholesale Debt Market		

Notwithstanding anything contained herein, capitalised terms that have been defined in the chapters titled "Capital Structure", "History and Certain Other Corporate Matters", "Our Management", "Financial Statements", "Financial Indebtedness", "Issue Procedure", "Outstanding Litigations", "Key Regulations and Policies", and "Summary of Main Provisions of the Articles of Association" and on pages 47, 111, 114, 133, 183, 215, 255, and 275 respectively will have the meanings ascribed to them in such chapters.

PRESENTATION OF FINANCIAL, INDUSTRY AND OTHER INFORMATION

Certain Conventions

All references to "India" are to the Republic of India and its territories and possessions and all references to the "Government" or the "State Government" are to the Government of India, central or state, as applicable.

Unless otherwise stated, references in this Draft Prospectus to a particular year are to the calendar year ended on December 31 and to a particular "fiscal" or "fiscal year" are to the fiscal year ended on March 31.

All references to "India" are to the Republic of India and its territories and possessions, and the "Government," the "Central Government" or the "State Government" are to the Government of India, central or state, as applicable.

Financial Data

Our Company publishes its financial statements in Rupees.

Our Company's financial statements for the year ended March 31, 2024, March 31, 2023, March 31, 2022, are prepared in accordance with Ind AS, as applicable standards and guidance notes specified by the ICAI including the applicable provisions of the Companies Act, 2013, and other applicable statutory and/or regulatory requirements. With effect from April 1, 2019, as per the roadmap issued by the Ministry of Corporate Affairs ("MCA") dated January 18, 2016, under the Companies (Indian Accounting Standards) Rules, 2015, for Non-Banking Finance Companies (other than the Non-Banking Finance Companies having total assets of ₹50,000 lakhs or more), for financial reporting purposes, the Company has followed the Indian Accounting Standards issued by the ICAI specified under Section 133 of the Companies Act, 2013, read with Rule 3 and/or Rule 7 of the Companies (Indian Accounting Standard) Rules, 2015 ("IND AS"), as applicable.

The Ministry of Corporate Affairs ("MCA"), in its press release dated January 18, 2016, issued a roadmap for implementation of Ind AS converged with IFRS for non-banking financial companies, scheduled commercial banks, insurers, and insurance companies, which was subsequently confirmed by the RBI through its circular dated February 11, 2016. The notification further explains that NBFCs whose equity and/or debt securities are listed or in the process of listing on any stock exchange in India or outside India and having a net worth of less than ₹50,000 lakh, shall comply with Ind AS for accounting periods beginning from April 1, 2019 onwards with comparatives for the periods ending on March 31,2019 or thereafter. Accordingly, Ind AS is applicable to our Company with effect from April 1,2019.

The Financial Statements and the audit report issued thereon, as issued by our Company's Statutory Auditors, M/s. RB Jain and Associates, Chartered Accountants, is included in this Draft Prospectus, in the chapter titled "Financial Statements" beginning on page 133.

Unless stated otherwise, the financial data used in this Draft Prospectus is derived from our Ind AS Financial Statements for the financial years ended March 31, 2022 March 31, 2023 and March 31, 2024, prepared in accordance with the recognition and measurement principles as laid down in IND AS, applicable standards and guidance notes prescribed by ICAI, Companies Act, 2013 and other applicable statutory and/or regulatory requirements.

In this Draft Prospectus, any discrepancies in any table, including "Capital Structure" and "Objects of the Issue" between the total and the sum of the amounts listed are due to rounding off. All the decimals have been rounded off to two decimal places.

Further, the financial data and numbers used in this Draft Prospectus are under Ind AS, as specifically mentioned in this Draft Prospectus and is not strictly comparable.

Unless stated otherwise or unless the context requires otherwise, the financial data used in this Draft Prospectus is on a standalone basis.

Currency and units of Presentation

In this Draft Prospectus, all references to 'Rupees', 'Rs.', 'INR', '₹' are to Indian Rupees, the official currency of the Republic of India. Except where stated otherwise in this Draft Prospectus, all figures have been expressed in 'lakhs'. All references to 'lakh/lakhs' means 'one hundred thousand' and 'crore' means 'ten million' and 'billion /billions' means 'one hundred crores'.

Industry and Market Data

Unless stated otherwise, industry and market data used throughout this Draft Prospectus has been obtained from industry publications. Industry publications generally state that the information contained in those publications has been obtained from sources believed to be reliable but that their accuracy and completeness are not guaranteed and their reliability cannot be assured. Accordingly, no investment decision should be made on the basis of such information. Although our Company believes that industry data used in this Draft Prospectus is reliable, it has not been independently verified. Also, data from these sources may not be comparable. Similarly, internal reports, while believed by us to be reliable, have not been verified by any independent sources.

The extent to which the market and industry data used in this Draft Prospectus is meaningful depends on the reader's familiarity with and understanding of the methodologies used in compiling such data. Certain information and statistics in relation to the industry in which we operate, which has been included in this Draft Prospectus has been extracted from an industry report titled "Industry report on gold loans, personal loans, MSME loans, and microfinance loans", dated January 2024 prepared and issued by CRISIL Limited ("CRISIL Report"). Please refer to "Industry Overview" on page 104 for further details. Following is the disclaimer of CRISIL Limited in relation to the CRISIL Report:

"CRISIL Market Intelligence & Analytics (CRISIL MI&A), a division of CRISIL Limited (CRISIL) has taken due care and caution in preparing this report (Report) based on the Information obtained by CRISIL from sources which it considers reliable (Data). This Report is not a recommendation to invest / disinvest in any entity covered in the Report and no part of this Report should be construed as an expert advice or investment advice or any form of investment banking within the meaning of any law or regulation. Without limiting the generality of the foregoing, nothing in the Report is to be construed as CRISIL providing or intending to provide any services in jurisdictions where CRISIL does not have the necessary permission and/or registration to carry out its business activities in this regard. KLM Axiva Finvest Limited will be responsible for ensuring compliances and consequences of non-compliances for use of the Report or part thereof outside India. CRISIL MI&A operates independently of, and does not have access to information obtained by CRISIL Ratings Limited, which may, in their regular operations, obtain information of a confidential nature. The views expressed in this Report are that of CRISIL MI&A and not of CRISIL Ratings Limited. No part of this Report may be published/reproduced in any form without CRISIL's prior written approval."

General Risk

Investment in NCDs involve a degree of risk and investors should not invest any funds in NCDs unless they can afford to take the risk attached to such investments. Investors are advised to take an informed decision and to read the risk factors carefully before investing in this offering. For taking an investment decision, investors must rely on their examination of the issue including the risks involved in it. Specific attention of investors is invited to statement of risk factors contained under section "Risk Factors" on page 17. These risks are not, and are not intended to be, a complete list of all risks and considerations relevant to the NCDs or Investor's decision to purchase such securities.

FORWARD LOOKING STATEMENTS

This Draft Prospectus contains certain statements that are not statements of historical fact and are in the nature of "forward-looking statements". These forward-looking statements generally can be identified by words or phrases such as "aim", "anticipate", "believe", "continue", "expect", "estimate", "intend", "objective", "plan", "potential", "project", "will", "will continue", "will pursue", "will likely result", "will seek to", "seek" or other words or phrases of similar import. All statements regarding our expected financial condition and results of operations and business plans and prospects are forward-looking statements. These forward-looking statements include statements as to our business strategy, revenue and profitability and other matters discussed in this Draft Prospectus that are not historical facts.

All forward-looking statements are subject to risks, uncertainties and assumptions about us that could cause actual results, performance or achievements to differ materially from those contemplated by the relevant statement.

Actual results may differ materially from those suggested by the forward looking statements due to risks or uncertainties associated with our expectations with respect to, but not limited to, regulatory changes pertaining to our businesses and our ability to respond to them, our ability to successfully implement our strategies, our growth and expansion, technological changes, our exposure to market risks, general economic and political conditions in India and which have an impact on our business activities or investments, the monetary and fiscal policies of India, inflation, deflation, unanticipated turbulence in interest rates, equity prices or other rates or prices, the performance of the financial markets in India and globally, changes in domestic laws, regulations and taxes and changes in competition in our industry.

Important factors that could cause actual results to differ materially from our expectations including, without limitation, the following:

- 1. Any increase in the levels of NPAs in our loan portfolio, for any reason whatsoever, would adversely affect our business and results of operations;
- 2. Demand for our current products and our ability to introduce new products and implement our growth strategies;
- 3. Any volatility in interest rates which could cause our gross spreads to decline and consequently affect our profitability;
- 4. Unanticipated turbulence in interest rates or other rates or prices;
- 5. The performance of the financial and capital markets in India and globally;
- 6. Our operations are concentrated in South India, and any adverse developments in the southern states of India may have an adverse effect on our business, results of operations, financial condition and cash flows;
- 7. The outcome of any legal or regulatory proceedings we are or may become a party to;
- 8. Changes in Indian and/or foreign laws and regulations, including tax, accounting, banking, securities, insurance and other regulations; changes in competition and the pricing environment in India; and regional or general changes in asset valuations;
- 9. Any changes in connection with policies, statutory provisions, regulations and/or RBI directions in connection with NBFCs, including laws that impact our lending rates and our ability to enforce our collateral;
- 10. Occurrence of natural calamities or natural disasters affecting the areas in which our Company has operations;
- 11. Availability of adequate debt and equity financing at commercially acceptable terms; and
- 12. Other factors discussed in this Draft Prospectus, including under the chapter titled "*Risk Factors*" beginning on page 17.

For further discussion of factors that could cause our actual results to differ from our expectations, please refer to the chapter titled "Risk Factors" and chapters titled "Industry Overview" and "Our Business" beginning on pages 17, 104 and 92, respectively.

By their nature, certain market risk disclosures are only estimates and could be materially different from what actually occurs in the future. As a result, actual future gains or losses could materially differ from those that have been estimated. Forward looking statements speak only as on the date of this Draft Prospectus. The forward-looking statements contained in this Draft Prospectus are based on the beliefs of management, as well as the assumptions made by and information currently available to management. Although we believe that the expectations reflected in such forward-looking statements are reasonable at this time, we cannot assure investors that such expectations will prove to be correct or will hold good at all times. Given these uncertainties, investors

are cautioned not to place undue reliance on such forward-looking statements. If any of these risks and uncertainties materialise, or if any of our underlying assumptions prove to be incorrect, our actual results of operations or financial condition could differ materially from that described herein as anticipated, believed, estimated or expected. All subsequent forward-looking statements attributable to us are expressly qualified in their entirety by reference to these cautionary statements.

Neither the Lead Manager, our Company, its Directors and its officers, nor any of their respective affiliates or associates have any obligation to update or otherwise revise any statements reflecting circumstances arising after the date hereof or to reflect the occurrence of underlying events, even if the underlying assumptions do not come to fruition. In accordance with the SEBI NCS Regulations, our Company, the Lead Manager will ensure that investors in India are informed of material developments between the date of filing this Draft Prospectus with the Stock Exchange and the date of the Allotment.

SECTION II - RISK FACTORS

An investment in NCDs involves a certain degree of risk. You should carefully consider all the information contained in this Draft Prospectus, including the risks and uncertainties described below, and the information provided in the sections titled "Our Business" on page 92 and "Financial Statements" on page 133, before making an investment decision. The risk factors set forth below do not purport to be complete or comprehensive in terms of all the risk factors that may arise in connection with our business or any decision to purchase, own or dispose of the NCDs. The following risk factors are determined on the basis of their materiality. In determining the materiality of risk factors, we have considered risks which may not be material individually but may be material when considered collectively, which may have a qualitative impact though not quantitative, which may not be material at present but may have a material impact in the future. Additional risks, which are currently unknown or now deemed immaterial, if materialise, may have a material adverse effect on our business, financial condition and results of operations in the future. The market prices of the NCDs could decline due to such risks and you may lose all or part of your investment including interest thereon.

Unless specified or quantified in the relevant risk factors below, we are not in a position to quantify the financial or other implication of any of the risks described in this section. This Draft Prospectus also contains forward-looking statements that involve risks and uncertainties. Our results could differ materially from those anticipated in these forward-looking statements as a result of certain factors, including events described below and elsewhere in this Draft Prospectus. Unless otherwise stated, the financial information used in this section is derived from and should be read in conjunction with the Audited Financial Statements.

Risks relating to our Business and our Company

1. We have received Show-Cause Notices from RBI and any adverse action taken could affect our business and operations.

On October 4, 2023, the Reserve Bank of India (RBI) issued a Show Cause Notice (SCN) to our Company under Section 45-IA(6) of the RBI Act, 1934. The notice alleged certain violations and non-compliance in our company's operations that could potentially be detrimental to public interest. The RBI claimed that our company failed to accurately report the Net Owned Funds as of March 31, 2022, and did not maintain the Tier I capital above the regulatory minimum Capital to Risk-weighted Assets Ratio (CRAR) of 12%. Additionally, the RBI alleged that our company incorrectly reported the outstanding subordinate debt, the gross loans and advances, and the gross and net Non-Performing Assets (NPA) as of March 31, 2022, contrary to the RBI's instructions. The RBI also claimed that our company failed to disclose a related entity with a common director in the annual report. Additionally, RBI alleged that our company is in non-compliance with Section 67(2) of the Companies Act, 2013. In response to these allegations, our company submitted comprehensive replies on October 31, 2023, and December 31, 2023. After reviewing our responses, the RBI issued a letter on April 4, 2024, advising our Company to implement specific corrective measures by June 30, 2024.

Our Company has taken significant steps to address these concerns, including refunding insurance premiums to ineligible borrowers, recovering misallocated funds, verifying financial data, rectifying IT system issues, and properly disclosing the related entity. Currently, our Company is actively working towards full compliance with the RBI's corrective measures by the designated deadline. However, despite our best efforts, we cannot guarantee that we will be able to successfully implement the corrective measures by the deadline. We are committed to maintaining the highest standards of compliance and will continue to work diligently to address the RBI's concerns.

RBI issued a SCN dated March 16, 2018 under Section 45-IA(6) and Section 58(B) of the RBI Act, against our Company, in relation to alleged violations and non-compliance in the functioning of our Company. In the SCN, RBI has alleged that our Company failed to communicate the name, designation and address of the Principal Officer to the Financial Intelligence Unit-India ("FIU-IND") as directed by RBI by its various directions including Master Circular - Know Your Customer Guidelines DNBR (PD) CC No. 051/03.10.19/2015-16 dated July 1, 2015 and the Know Your Customer (Directions), 2016 ("KYC Directions"). Further, RBI alleges that it had issued several reminders, namely, letter No. DNBS (H) CMS/1713/04.08.025/2016-17 dated May 10, 2017 and email dated February 28, 2018. Furthermore, RBI also alleges that our Company has been included by the FIU-IND in its list of "High Risk Financial Institutions" for non-compliance with the provisions of Prevention of Money Laundering Act, 2002 and Prevention of Money Laundering (Maintenance of Records) Rules, 2005 ("PML Rules") and the directions and guidelines issued by RBI under Rule 9 (14) of the PML Rules. In the SCN, the RBI asked our Company to show cause on or before March 28, 2018 as to why the Certificate of Registration

issued to our Company should not be cancelled under Section 45-IA(6) of the RBI Act and penal action should not be initiated against our Company for the offences punishable under Section 58 B of the RBI Act.

Our Company *vide* its letter dated March 23, 2018 ("**Reply**") with its reference to DNBS (H) CMS/1297/00.00.056/2016-17 dated March 16, 2018, responded to the SCN and submitted that our Company has applied for reporting entity registration with FIU-IND on February 26, 2018 and received the FIUREID on March 22, 2018. Further, our Company has received a certificate of registration for FIU-IND. There is no further communication in this regard.

2. We are subject to supervision by regulatory authorities and non-compliance with observations made by regulatory authorities during their periodic inspections could expose us to penalties and restrictions which in turn may affect our business and operations.

As a NBFC, we are subject to periodic inspection by the RBI under Section 45N of the Reserve Bank of India Act, 1934 (the "RBI Act"), pursuant to which the RBI inspects our books of accounts and other records for the purpose of verifying the correctness or completeness of any statement, information or particulars furnished to the RBI. Any irregularities found during such inspections by such regulatory authorities could, similarly expose us to penalties and restrictions.

The onsite supervisory inspection was conducted by RBI during January 2023 to February 2023 for the financial year 2021-22 and RBI issued an inspection report to the Company and issued a risk mitigation plan for the certain observations vide letter dated May 23, 2023 and directed our Company to submit a reply within a period of thirty days from the receipt of inspection report. Our Company placed the inspection report before the Board of Directors on May 26, 2023 and filed reply to RBI vide letter dated June 26, 2023 stating the clarification and undertaking the resolution to the lapses occurred by the Company.

Under the aforesaid inspection report, the RBI has, inter -alia, made certain observations for the financial year 2021-22 regarding the business and operations of our Company in relation to, (i) alleged violations of Section 67(2) of the Companies Act in preferential allotment of equity shares of our Company in the past having a potential impact on the capital adequacy ratio of our Company (ii) lapses in sanctioning and disbursing of loans including NPA provisioning and proper maintenance of books of accounts (iii) deficiency in functioning and composition requirements of various committees (iv) certain gaps in monitoring mechanism and reporting of related party transactions, fraud above ₹1 lakhs, fair practice code and functioning of grievance redressal mechanism (v) oversight in compliance of internal audit systems (vi) lapse in regulatory framework for microfinance loans (vii) certain lapses in loan documentation for perpetual debt instruments (viii) certain control gaps in auction policy, IT risk identification, KYC and IS audit. In response to these allegations, our company submitted comprehensive replies on October 31, 2023, and December 31, 2023. After reviewing our responses, the RBI issued a letter on April 4, 2024, advising our Company to implement specific corrective measures by June 30, 2024.

Although, our Company (as applicable) has taken adequate measures to address or resolve with the observations/findings highlighted in the inspection report for the financial year 2021-22 issued by the RBI as part of its inspections, and has responded to such observation/finding indicated and further information sought therein, if any, we cannot assure you that these authorities will not find any deficiencies or irregularity or noncompliance in future inspections or otherwise. The RBI also advised our company vide letter dated April 4, 2024, to desist from further expansion of the balance sheet until the implementation of the instructed corrective measures. In the event we are unable to resolve such deficiencies or irregularity or noncompliance to the satisfaction of the relevant authority, we may be restricted in our ability to conduct our business as we currently do and may have an impact on our financial including our capital adequacy ratio. While we seek to comply with all regulatory provisions applicable to us, in the event we are unable to comply or adequately resolve with the observations made by the RBI or other regulatory authorities, we could be subject to penalties and restrictions which may have an adverse effect on our business, results of operations, financial condition and reputation

3. Our Company, our Promoter and Directors and other companies have been subject to search and seizure operations conducted by the Indian income tax authorities.

Search and seizure proceedings were initiated by the Income Tax Department under Section 132 of the Income-Tax Act, 1961 (the "IT Search and Seizure Proceedings") on January 11, 2024, in the business premises of our Company at Kothamangalam and Palarivattom. Simultaneously, search was also conducted in the residential premises of Shibu Theckumpuram Varghese, Director of the Company. During the search, certain documents and items were seized by the department officials and sworn statements were recorded from Shibu Theckumpurath

Varghese Director of the Company and other employees of our Company. In connection with the same, our company and our director has received various communications or notices from the Income Tax Department requiring additional information/clarification. However, the Income Tax Department has not initiated any reassessment proceedings against our company or our director.

It was alleged that our Company has generated undisclosed income and utilized the same over the period. Pursuant to the IT Search and Seizure Proceedings, our Company received notices on November 30, 2017, under section 148 of the IT Act issued by the Deputy Commissioner of Income Tax, Centre Circle, Kochi, stating that income tax returns should be filed in 30 days for assessment of income. In response to these notices received above, our Company, KMLM Chits India Limited and KLM Fincorp Limited and Shibu Theckumpurath Varghese, Director of the Company and Josekutty Xavier, erstwhile Director of the Company (collectively referred as "Applicants") have filed income tax returns and subsequently approached Income tax Settlement Commission, Chennai Bench. The Settlement Commission through its order dated December 28, 2017, allowed the settlement applications of Applicants to be proceeded with further and KLM Fincorp Limited and KMLM Chits India Limited have outstanding tax liabilities of ₹ 238.65 lakhs and ₹ 239.86 lakhs, respectively. KLM Fincorp Limited and KMLM Chits India Limited have also made payments of their respective tax liabilities. For details of this matter, please see section entitled "Outstanding Litigation" on page 215.

4. Our financial performance is particularly vulnerable to interest rate volatility. If we are unable to manage interest rate risk in the future it could have an adverse effect on our net interest margin, thereby adversely affecting business and financial condition of our company.

Our results of operations are substantially dependent upon the level of our Net Interest Margins. Interest income from our financing activities is the largest component of our total income and constituted 95.85%, 97.02% and 96.17% of our total income for Fiscal 2024, Fiscal 2023, and Fiscal 2022, respectively. As of March 31, 2024, March 31, 2023 and March 31, 2022, our loan books were ₹1,72,095.82 lakhs, ₹ 1,46,032.96 lakhs, and ₹ 1,07,296.71 lakhs, respectively. We borrow and lend funds on both fixed and floating rates. Volatility in interest rates can materially and adversely affect our financial performance. In a rising interest rate environment, if the yield on our interest-earning assets does not increase simultaneously with or to the same extent as our cost of funds, or, in a declining interest rate environment, if our cost of funds does not decline simultaneously or to the same extent as the yield on our interest-earning assets, our net interest income and net interest margin would be adversely impacted.

Accordingly, our operations are susceptible to fluctuations in interest rates. Interest rates are highly sensitive and fluctuations thereof are dependent upon many factors which are beyond our control, including the monetary policies of the RBI, de-regulation of the financial services sector in India, domestic and international economic and political conditions, inflation and other factors. Rise in inflation, and consequent changes in bank rates, repo rates and reverse repo rates by the RBI have led to an increase in interest rates on loans provided by banks and financial institutions, and market interest rates in India have been volatile in recent periods.

We do not hedge our exposure to interest rate changes. We cannot assure you that we can adequately manage our interest rate risk in the future. Further, changes in interest rates could affect the interest rates charged on interest earning assets and the interest rates paid on interest bearing liabilities in different ways. Thus, our results of operations could be affected by changes in interest rates and the timing of any re-pricing of our liabilities compared with the re-pricing of our assets.

5. Our business requires substantial capital, and any disruption in funding sources would have a material adverse effect on our liquidity and financial condition.

As an NBFC, our liquidity and on-going profitability are, in large part, dependent upon our timely access to, and the costs associated with, raising capital. Our funding requirements historically have been met from issuance of redeemable non-convertible debentures, the issue of subordinated debts, perpetual debt instruments and equity shares. Thus, our business depends and will continue to depend on our ability to access diversified funding sources. Our ability to raise funds on acceptable terms and at competitive rates continues to depend on various factors including our credit ratings, the regulatory environment and policy initiatives in India, investors' and/or lenders' perception of demand for debt and equity securities of NBFCs, and our current and future results of operations and financial condition. While our borrowing costs have been competitive in the past, if we are unable to access funds at an effective cost that is comparable to or lower than our competitors, we may not be able to offer competitive interest rates for our loans. This may adversely impact our business, prospects, cash flow, results of operations and financial condition.

Restrictive or penal order may be passed against us by the RBI in future proceedings that could hamper our operations or services, or a part thereof, or levy penalties in connection therewith, which may in turn adversely affect our operations and profitability. Changes in economic and financial conditions or continuing lack of liquidity in the market could make it difficult for us to access funds at competitive rates. Such conditions may lead to a disruption in our primary funding sources at competitive costs and would have a material adverse effect on our liquidity and financial condition.

6. High levels of customer defaults or delays in repayment of loans could adversely affect our business, financial condition and results of operations.

Our business involves lending money and accordingly we are subject to customer default risks including default or delay in repayment of principal and/or interest on our loans. Customers may default on their obligations to us as a result of various factors including bankruptcy, lack of liquidity, lack of business and operational failure. If borrowers fail to repay loans in a timely manner or at all, our financial condition and results of operations will be adversely impacted.

In addition, our customer portfolio consists of individuals, small and medium enterprises and other group of the under banked community, who do not typically have easy access to financing from commercial banks or other organized lenders and often have limited credit history. Such borrowers generally are less financially resilient than larger corporate borrowers, and, as a result, they can be more adversely affected by declining economic conditions. In addition, we may not receive updated information regarding any change in the financial condition of our customers or may receive inaccurate or incomplete information as a result of any fraudulent misrepresentation on the part of our customers. Furthermore, unlike several developed economies, a nationwide credit bureau has only recently become operational in India, so there is less financial information available about the creditworthiness of our customers. It is therefore difficult to carry out precise credit risk analyses on our clients.

Our Company has in the past faced various instances of customers having defaulted and/or failed to repay dues in connection with loans and/or finance provided by our Company and has also initiated various legal proceedings in connection therewith. Further our Company also in certain cases restructured the terms and conditions of loans and/or finance provided by us, subject to applicable statutory and/or regulatory requirements. Further, another source of funding is repayment of loans by our customers. Any delays in repayment of loans by our customers in a timely manner or at all, could impact our funding plans.

Customer defaults could also adversely affect our levels of NPAs and provisioning of the same, which could in turn adversely affect our operations, cash flows and profitability. Our Gross NPAs have decreased from ₹4,292.53 lakhs as at March 31, 2022 to ₹2,753.14 lakhs as at March 31, 2024, representing 1.60% of the total loans and advances and our Net NPAs have decreased from ₹2,898.48 lakhs as at March 31, 2022 to ₹1,144.16 lakhs as at March 31, 2024 representing 0.66% of the total loans and advances. Our Gross NPAs was ₹2,753.14 lakhs as at March 31, 2024 representing 1.60% of the total loans and advances and our Net NPAs was ₹ 1,144.16 lakhs as at March 31, 2024, representing 0.66% of the total loans and advances. Although we believe that our risk management controls are sufficient, we cannot be certain that they will continue to be sufficient or that additional risk management policies for individual borrowers will not be required. Failure to continuously monitor the loan contracts, could adversely affect our credit portfolio which could have a material and adverse effect on our results of operations and financial condition.

7. If we are unable to manage the level of NPAs in our Loan Assets, our financial position and results of operations may suffer.

Our Gross NPAs have decreased from ₹4,292.53lakhs as at March 31, 2022 to ₹2,753.14 lakhs as at March 31, 2024 and our Net NPAs have decreased from ₹2,898.48lakhs as at March 31, 2022 to ₹1,144.16lakhs as at March 31, 2024 representing 0.66% of the total loans and advances. As on March 31, 2024, our Gross NPAs and Net NPAs were ₹2,753.14 lakhs and ₹1,144.16 lakhs, respectively. Our Gross NPAs as a percentage of total Loan Assets were 1.60%, 1.84%, and 4.00% as of March 31, 2024, March 31, 2023, and March 31, 2022, respectively, while our Net NPAs as a percentage of Total Loan Assets were 0.66%, 0.82%, and 2.70% as of March 31, 2024, March 31, 2023, and March 31, 2022, respectively. We cannot ensure that we will be able to improve our collections and recoveries in relation to our NPAs or otherwise adequately control our level of NPAs in future. Moreover, as our loan portfolio matures, we may experience greater defaults in principal and/or interest repayments. Thus, if we are not able to control or reduce our level of NPAs, the overall quality of our loan portfolio may deteriorate, and our results of operations may be adversely affected. Furthermore, our current provisions may

not be adequate when compared to the loan portfolios of other financial institutions, currently as of March 31, 2024, our total provisioning for NPAs is ₹ ₹1,608.98 lakhs. Moreover, there also can be no assurance that there will be no further deterioration in our provisioning coverage as a percentage of Gross NPAs or otherwise, or that the percentage of NPAs that we will be able to recover will be similar to our past experience of recoveries of NPAs. In the event of any further deterioration in our NPA portfolio, there could be an even greater, adverse impact on our results of operations.

8. Our indebtedness and the conditions and restrictions imposed by our financing agreements could restrict our ability to conduct our business and operations in the manner we desire.

As of March 31, 2024, we had an outstanding total borrowings of ₹1,61,061.10 lakhs. We may incur additional indebtedness in the future. Many of our financing agreements include various restrictive conditions and covenants restricting certain corporate actions, and our Company is required to take the prior approval of the lender before carrying out such activities. For instance, our Company, *inter alia*, is required to obtain the prior written consent in the following instances:

- > to declare dividends for any year except out of profits relating to that year after making all due and necessary provisions and provided further that no default had occurred in any repayment obligations;
- > should not be dissolved/reconstituted without obtaining bank's prior approval;
- > to formulate any scheme of amalgamation or reconstruction;
- to implement any scheme of expansion / modernization / diversification / renovation or acquire any fixed assets during any accounting year, except such schemes which have already been approved by the Bank;
- > to any change in capital structure;
- > to enter into borrowing arrangements either secured or unsecured with any other bank, Financial Institution, company or person;
- to effect any drastic change in their management setup;
- > to enter into long term contractual obligations directly affecting the financial position of our Company;
- > to borrow or obtain credit facilities from any bank or financial institution;
- > to undertake any guarantee obligations on behalf of any other company;
- > to invest by way of share capital or lend or advance funds to or place deposits with any other concern, including sister / associate / family / subsidiary/ group concerns. However, normal trade credit or security deposits in the normal course of business or advances to employees can be excluded;
- > to create any further charge, lien or encumbrance over the assets and properties of the Unit / Guarantors to be charged / charged to the Bank in favour of any other bank, Financial Institution, firm or person;
- > to sell, assign, mortgage or otherwise dispose off any of the fixed assets charged to the Bank.
- > to repay dues of promoter/group companies;
- > to sell, assign, mortgage or otherwise dispose of any of the fixed assets charged to the banks; and
- to effect any change in the remuneration payable to the Directors / Partners, etc. either in the form of sitting fees or otherwise

Our indebtedness could have several important consequences, including our cash flows being used towards repayment of our existing debt, which will reduce the availability of our cash flow to fund our working capital, capital expenditures and other general corporate requirements. Moreover, our ability to obtain additional financing or renewal of existing facilities, in the future at reasonable terms may be restricted or our cost of borrowings may increase due to sudden adverse market conditions, including decreased availability of credit or fluctuations in interest rates. There could be a material adverse effect on our business, financial condition and results of operations if we are unable to service our indebtedness or otherwise comply with financial and other covenants specified in the financing agreements and we may be more vulnerable to economic downturns, which may limit our ability to withstand competitive pressures and may reduce our flexibility in responding to changing business, regulatory and economic conditions.

9. We have had negative net cash flows from our operating and investing activities in the recent fiscal years. Any negative cash flows in the future may adversely affect our results of operations and financial condition.

We have had negative net cash flows from our operating and investing activities during our last three fiscal years, on standalone basis the details of which are summarised below:

(in ₹ lakhs)

Particulars	Fiscal 2024	Fiscal 2023	Fiscal 2022
Net cash generated from/ (used in) operating activities	(7,109.80)	(20,086.81)	(19,812.94)
Net cash generated from/ (used in) investing activities	(4,224.51)	(8,586.22)	(3,706.22)
Net cash generated from/ (used in) financing activities	5,636.21	6,353.67	52,127.46

Any negative cash flows in the future may adversely affect our results of operations and financial condition. For further details, please see the sections titled "Financial Statements" on page 133.

10. We have limited operating history and evolving business make it difficult to evaluate our business and future operating results on the basis of our past performance, and our future results may not meet or exceed our past performance.

The present management has acquired our Company in the Fiscal 2014 from the erstwhile management to start financial services. Subsequently, we started offering various products such as gold loan, personal loan, MSME loan and microfinance loans. As a result of our limited operating history under the new management, there is limited historical operating information available to help prospective investors to evaluate our past performance as an entity. Given we have limited operating history in the loan finance business, we may face significant challenges in developing and institutionalizing our procedures and policies for that business. The loan finance business would require extensive monitoring, strict compliance with KYC requirements and prudent risk management. Our growth plans will place significant demands on our operational, credit, financial and other internal risk controls, making our management of asset quality increasingly important.

Our business in each sector and overall is growing and the results and amounts set forth in our financial statements may not provide a reliable indication of our future performance. Accordingly, you should evaluate our business and prospects in light of the risks, uncertainties and difficulties frequently encountered by both high growth companies and financial institutions that are in the early stages of development. Our failure to mitigate these risks and uncertainties successfully could materially adversely affect our business and operating results.

11. We may not be able to recover, on a timely basis or at all, the full value of collateral or amounts which are sufficient to cover the outstanding amounts due under defaulted loans.

Out of our Company's total gross loan portfolio of ₹1,72,095.82 lakhs as at March 31, 2024, 88.81% of the aggregate gross value of our loan book i.e., ₹1,52,830.92 lakhs is secured by collaterals and ₹19,264.89 lakhs representing 11.19% of the aggregate gross value of our loan book is unsecured loans. The value of collaterals is dependent on various factors *inter-alia* including (i) prevailing market conditions, (ii) the general economic and political conditions in India, (iii) the real estate markets in the areas in which we operate, and (iv) in context to Gold loan business, the value of Gold, being the security, is dependent on the International Gold prices.

The value of the security provided to us, may be subject to reduction in value on account of other extraneous reasons. Consequently, the realizable value of the security for the loans provided by us, when liquidated, may be lower than principal amount outstanding along with interest and other costs recoverable from such customers.

Although we believe that we generally maintain a sufficient margin in the collateral value, if we have to enforce such pledges and if at the time of such enforcement, due to adverse market conditions, the market value of the pledged securities have fallen to a level where we are unable to recover the monies lent by us, along with interest accrued thereon and associated costs, the results of our operations would be adversely affected. In case of any shortfall in margins in connection with the securities pledged as collaterals, we typically call upon the relevant customer to provide further collateral to make up for the deficit in such margins. Furthermore, enforcing our legal rights by litigating against defaulting customers is generally a slow and potentially expensive process in India. Accordingly, it may be difficult for us to recover amounts owed by defaulting customers in a timely manner or at all.

12. Our Company, Directors and Promoter are subject to certain legal proceedings and any adverse decision in such proceedings may have a material adverse effect on our business, financial condition and results of operations.

We, our Directors and Promoter are subject to certain legal proceedings including civil suits, consumer litigations, tax litigations etc. We incur substantial cost in defending these proceedings before a court of law. Moreover, we are unable to assure you that we or our Promoter and Directors shall be successful in any or all of these actions. In the event, we or our Promoter and Directors suffer any adverse order, our reputation may suffer and may have an adverse impact on our business and results of operations.

A summary of the outstanding proceedings involving our Company, Directors, Promoter and Group Companies in accordance with requirements under the SEBI NCS Regulations, as disclosed in this Draft Prospectus, to the extent quantifiable, have been set out below:

Name	Criminal Proceedings	Tax Proceedings	Statutory or Regulatory Proceedings	Disciplinary actions by the SEBI or Stock Exchanges	Material Civil Litigations	Aggregate amount involved (₹ in lakh)
Company						
By the Company	103	Nil	Nil	Nil	Nil	468.75
Against the Company	Nil	1	1	Nil	Nil	116.87
Directors						
By the Directors	10	Nil	Nil	Nil	Nil	43.65
Against the Directors	Nil	Nil	Nil	Nil	Nil	Nil
Promoters						
By the Promoters	Nil	Nil	Nil	Nil	Nil	Nil
Against the Promoters	Nil	Nil	Nil	Nil	Nil	Nil
Group Companie	S					
By the Group Companies	Nil	Nil	Nil	Nil	Nil	Nil
Against the Group Companies	Nil	Nil	Nil	Nil	1	Unquantifiable
Subsidiaries	Subsidiaries					
By the Subsidiaries Against the Subsidiaries			Not	Applicable		

We cannot assure that an adverse order by any statutory or governmental authority would not have a negative impact on our profit and financial condition. For further details of the legal proceedings that we are subject to, please refer to the chapter titled "Outstanding Litigation" on page 215.

13. We are subjected to supervision and regulation by the RBI as a non – deposit accepting NBFC-Middle Layer, and changes in RBI's regulations governing us could adversely affect our business.

Our Company has been classified as NBFC-Middle Layer from October 1, 2022 and therefore we are subject to the RBI's guidelines on financial regulation of NBFCs, including capital adequacy, exposure and other prudential norms. The RBI also regulates the credit flow by banks to NBFCs and provides guidelines to commercial banks with respect to their investment and credit exposure norms for lending to the NBFCs. The RBI's regulations of NBFCs could change which may restrict the availment of credit facilities from such banks in the future and which may require us to restructure our activities, incur additional cost or could otherwise adversely affect our business and our financial performance. Through the Master Directions and SBR Framework, RBI has amended the regulatory framework governing NBFCs to address concerns pertaining to risks, regulatory gaps and arbitrage arising from differential regulations and aims to harmonise and simplify regulations to facilitate a smoother

compliance culture among NBFCs. Even though the RBI has not provided for any restriction on interest rates that can be charged by non-deposit taking NBFCs, there can be no assurance that the RBI and/or the Government will not implement further regulations or policies, including legal interpretations of existing regulations, relating to or affecting interest rates, taxation, inflation or exchange controls, or otherwise take action, that may have an adverse impact on non-deposit taking NBFCs.

Compliance with many of the regulations applicable to our operations in India, including any restrictions on investments and other activities currently being carried out by us, involves a number of risks, particularly in markets where applicable regulations may be subject to varying interpretations. If the interpretation of the regulators and authorities varies from our interpretation, we may be subject to penalties and our business could be adversely affected. We are also subject to changes in laws, regulations and accounting principles and practices. There can be no assurance that the laws governing the financial services sector will not change in the future or that such changes or the interpretation or enforcement of existing and future laws and rules by governmental and regulatory authorities will not adversely affect our business and future financial performance.

14. We are subject to regulations in respect of provisioning for non-performing assets. If such provisions are not sufficient to provide adequate cover for loan losses that may occur, this could have an adverse effect on our financial condition, liquidity and results of operations.

RBI guidelines for NBFCs prescribe the provisioning required in respect of our outstanding loan portfolio. These provisioning requirements may require us to reserve lower amounts than the provisioning requirements applicable to financial institutions and banks in other countries. The provisioning requirements may also require the exercise of subjective judgments of management. The RBI Scale Based Master Directions provides the regulatory framework for systemically important NBFCs in relation to provisioning for their standard assets. The requirement to maintain a provision for standard assets is 0.40% by the end of March 31, 2021. For details on asset classification please refer to the chapter titled "Key Regulations and Policies – Regulatory Requirements of an NBFC under the RBI Act – Asset Classification" on page 255.

There are multiple factors that affect the level of NPAs in our Company. Prominent among them are fall in value of gold, increase in the LTV ratio for gold loan etc. Various factors that are beyond our control, such as macroeconomic factors (including a rise in unemployment, a sharp and sustained rise in interest rates, developments in the Indian economy, movements in global commodity markets and exchange rates), regulatory hurdles and global competition as well as customer specific factors such as wilful default and mismanagement of a customer's operations, may result in increasing NPA levels and may have an adverse impact on the quality of our loan portfolio. If we are unable to effectively control our NPA levels in the future, we will be required to increase our provisions, which may adversely affect our profitability and financial condition. The RBI regulates certain aspects of the recovery of non-performing loans, such as the use of recovery agents. Any limitation on our ability to recover, control and reduce non-performing loans under the applicable regulatory regime or otherwise could affect our collections and ability to foreclose on existing NPAs.

The level of our provisions may not be adequate to cover further increase in the amount of our non-performing assets or a decrease in the value of the underlying gold collateral. If such provisions are not sufficient to provide adequate cover for loan losses that may occur, or if we are required to increase our provisions, this could have an adverse effect on our financial condition, liquidity and results of operations and may require us to raise additional capital.

15. Our loan book comprises of unsecured loans forming a part of our Microfinance loan. Our inability to recover the amounts due from customers in connection with such loans in a timely manner or at all and/or to comply with applicable statutory/regulatory requirements in connection with such loans could adversely affect our operations and profitability.

Our loan book comprises of unsecured loans forming a part of our Microfinance loans. Since such loans are unsecured, in case of customer defaults in connection with such loans, our ability to realise the amounts due to us for such loans would be restricted to initiate legal proceedings for recovery, as we will not have the benefit of enforcing any security interest related to such loans. There can be no guarantee as to the time that would be taken for the final disposal of such legal proceedings and/or our ability to obtain favourable decisions in connection therewith.

Because of the unsecured nature of our Microfinance loans, it is essential that our products are appropriately priced, taking into account a possible high rate of interest and all other relevant factors. In making a decision

whether to extend credit to prospective customers, and the terms on which we are willing to provide credit, including the price, we rely heavily on our credit scoring models, and our credit experience gained through monitoring the performance of customers over time. Our credit scoring models are based on previous historical experience. If our credit scoring models are not redeveloped as required or if they do not perform up to target standards we may experience increasing defaults or higher customer acquisition costs.

As of March 31, 2024, our unsecured lending book was ₹19,264.89 lakhs constituting 11.19% of our total loan book, respectively. Further, our corporate lending products generally do not have any definite end-use restrictions and our customer may utilise such loans for various purposes, which are often incapable of being monitored on a regular basis or at all.

Our inability to recover the amounts due from customers in connection with such loans in a timely manner or at all and/or to comply with applicable statutory/regulatory requirements in connection with such loans could adversely affect our operations and profitability.

16. Our business operations involve transactions with relatively high-risk borrowers. Any default from our customers could adversely affect our business, results of operations and financial condition.

We offer a wide range of financial products and services that address the specific financing requirements of lowand middle-income individuals as well as micro, small, and medium enterprises. Similarly, our loans are principally focused on first time users with limited access to capital through formal banking channels. A significant portion of our customer base is typically less economically stable than large corporates, and as a result, is usually adversely affected by declining economic conditions. Earning capacity of customers in these segments depends on various macro and micro economic factors that affect them from time to time. We have a greater risk of loan defaults and losses in the event there are adverse economic conditions which may have a negative effect on the ability of our borrowers to make timely payments of their loans.

A significant portion of our target customers typically have limited access to credit with limited to no prior credit history. As a result, we are more vulnerable to customer default risks including delay in repayment of principal or interest on our loans. Although we have our own customised due diligence and credit analysis procedures, there can be no assurance that we will be able to ensure a lower delinquency rate. Our profitability depends on our ability to evaluate the right income levels of our customers, assess the credit risks and to price our loans accordingly. Our customers may default on their obligations as a result of various factors including bankruptcy, insolvency, lack of liquidity and/or failure of the business or commercial venture in relation to which such borrowings were sanctioned. Certain product segments and micro-enterprise loans in particular, are mostly unsecured and are susceptible to higher levels of credit risks. Failure to maintain sufficient credit assessment policies, particularly for small and medium enterprise borrowers, could adversely affect our credit portfolio which could have a material and adverse effect on our results of operations and financial condition.

17. Volatility in the market price of gold may adversely affect our financial condition, cash flows and results of operations.

We extend loans secured mostly by gold jewellery. A sustained decrease in the market price of gold could cause a corresponding decrease in new Gold Loans in our loan portfolio and, as a result, our interest income. In addition, customers may not repay their loans and the gold jewellery securing the loans may have decreased significantly in value, resulting in losses which we may not be able to support. The impact on our financial position and results of operations of a hypothetical decrease in gold values cannot be reasonably estimated because the market and competitive response to changes in gold values is not pre-determinable.

18. We face increasing competition in our business which may result in declining margins if we are unable to compete effectively.

We face competition in all our lines of business. Our primary competitors are other NBFCs, public sector banks, private sector banks, co-operative banks and foreign banks and the unorganized financiers who principally operate in the markets where we operate. Banks have access to low cost funds which enables them to enjoy higher margins and / or offer finance at lower rates. NBFCs do not have access to large quantities of low cost deposits, a factor which can render them less competitive. In addition, interest rate deregulation and other liberalization measures affecting the retail and small and medium enterprises finance sector, together with increased demand for capital by individuals as well as small and medium enterprises, have resulted in an increase in competition.

In our microfinance business, we face competition from other NBFCs, microfinance companies as well as both commercial and small finance banks. In addition, the RBI has set out guidelines applicable to microfinance institutions which restrict the number of microfinance institutions that can extend loans to the same borrower and also limit the maximum amount of loan that can be extended. The presence of microfinance institutions in India is not uniform and certain regions have a concentration of a large number of microfinance institutions while there are regions which have very few and even no microfinance institution presence. In any particular region, the level of competition depends on the number of microfinance institutions that operate in such area. In addition, our target customers also borrow from money lenders and non-institutional lenders which may lend at higher rates of interest.

All of these factors have resulted in us facing increased competition from other lenders in each of our lines of businesses, including commercial banks and other NBFCs. Our ability to compete effectively will depend, to some extent, on our ability to raise low-cost funding in the future. Furthermore, as a result of increased competition in the finance sector, finance products are becoming increasingly standardized and variable interest rate and payment terms and lower processing fees are becoming increasingly common in the finance sector in India. There can be no assurance that we will be able to react effectively to these or other market developments or compete effectively with new and existing players in the increasingly competitive finance industry. Increasing competition may have an adverse effect on our net interest margin, and, if we are unable to compete successfully, our market share may decline. If we are unable to compete effectively with other participants in the finance sector, our business, future financial performance and the trading price of the NCDs may be adversely affected.

19. We are exposed to operational risks, including employee negligence, petty theft, burglary and embezzlement and fraud by employees, customers or third parties, which could harm our results of operations and financial position.

We also do cash collections to recover our dues. Such cash transactions expose us to the risk of theft, burglary and misappropriation or unauthorized transactions by our employees and fraud by employees, customers or third parties. Our insurance policies, security systems and measures undertaken to detect and prevent these risks may not be sufficient to prevent or deter such activities in all cases, which may adversely affect our operations and profitability. Further, we may be subject to regulatory or other proceedings in connection with any unauthorized transaction, fraud or misappropriation by our representatives and employees, which could adversely affect our goodwill.

20. Certain emphasis of matters and other observations have been included in the secretarial audit report of our Company for the financial year ended March 31, 2024

Our secretarial audit has been conducted by M/s. Nekkanti S.R.V.V.S. Narayana & Co., Company Secretaries, who have included certain emphasis of matters and other observations in their secretarial audit report of our Company. The following observations have been made:

- a) The Company has not fully complied with the Master Direction Information Technology Framework for the NBFC Sector.
- b) The Company has not fully complied with the Master Direction Non-Banking Financial Company Systemically Important Non-Deposit taking Company (Reserve Bank) Directions, 2016 with respect to uploading the requisite KYC details of the borrowers of the Company with CERSAI.
- The Company has not fully complied with in submitting the credit information data to one of the Credit Information Companies i.e., TransUnion CIBIL Limited.

There can be no assurance that further emphasis of matters or other similar remarks will not be included in the secretarial audit reports of our Company in the future, or that such remarks or matters of emphasis will not affect our financial results in future fiscal periods. Investors should consider the emphasis of matters and other observation in evaluating our financial condition, results of operations and cash flows. Any such matter of emphasis of matters or any other observations in the secretarial audit reports of our Company in the future may also adversely affect the trading price of the NCDs.

21. If we are unable to manage our growth effectively, our business and reputation could be adversely affected.

Pursuant to our growth strategies we have been able to grow our lending business. Our AUM has grown by a compounded annual growth rate, or CAGR, of 26.65% from ₹1,07,296.71 lakhs as of March 31, 2022 to ₹1,72,095.82 lakhs as of March 31, 2024. Our total income increased from ₹18,591.26 lakhs for Fiscal 2022 to ₹31,592.32 lakhs for Fiscal 2024 at a CAGR of 30.36%. Our net profit after tax increased from ₹1,138.34 lakhs for Fiscal 2022 to ₹2,302.87 lakhs for Fiscal 2024, at a CAGR of 42.23%. There can be no assurance that we will be able to sustain our growth strategy successfully or that we will be able to expand further or diversify our product portfolio. If we grow our loan book too rapidly or fail to make proper assessments of credit risks associated with new borrowers, a higher percentage of our loans may become non-performing, which would have a negative impact on the quality of our assets and our financial condition.

Expanding our products or entering into new jurisdictions with new or existing products can be costly and require significant management time and attention. Additionally, as our operations grow in size, scope and complexity and our product offerings increase, we will need to enhance and upgrade our systems and infrastructure to offer an increasing number of enhanced solutions, features and functionality. The expansion of our systems and infrastructure will require us to commit substantial financial, operational and technical resources in advance of an increase in the volume of business, with no assurance that the volume of business will increase. We will need to recruit new employees, who will have to be trained and integrated into our operations. We will also have to train existing employees to adhere properly to internal controls and risk management procedures. Failure to train our employees properly may result in an increase in employee attrition rates, require additional hiring, erode the quality of customer service, divert management resources, increase our exposure to high-risk credit and impose significant costs on us.

22. We may experience difficulties in expanding our business into new regions and markets in India and introducing our complete range of products in each of our branches.

Currently, our distribution networks are concentrated in Kerala, Tamil Nadu, Andhra Pradesh, Telangana, Karnataka and Maharashtra. As part of our growth strategy, we continue to evaluate attractive growth opportunities to expand our business into new regions and markets in India. Factors such as competition, culture, regulatory regimes, business practices & customs and customer requirements in these new markets may differ from those in our current markets and our experience in our current markets may not be applicable to these new markets. In addition, as we enter new markets and geographical regions, we are likely to compete with other banks and financial institutions that already have a presence in those geographies and markets and are therefore more familiar with local regulations, business practices and customs and have stronger relationships with customers. Our business may be exposed to various additional challenges including obtaining necessary governmental approvals, identifying and collaborating with local business and partners with whom we may have no previous working relationship; successfully gauging market conditions in local markets with which we have no previous familiarity; attracting potential customers in a market in which we do not have significant experience or visibility; being susceptible to local taxation in additional geographical areas of India and adapting our marketing strategy and operations to different regions of India in which different languages are spoken. Our inability to expand our current operations may adversely affect our business prospects, financial conditions and results of operations.

23. Our statutory auditors have included certain emphasis of matters and other observations in their audit reports relating to the Audited Financial Statements of our Company.

Our statutory auditors have included certain emphasis of matters and other observations in their audit report in relation to the Audited Financial Statements. For further details, in relation to the emphasis of matters and other observations, etc. see "Financial Statements" and "Outstanding Litigation" on page 133 and 215, respectively.

There can be no assurance that our statutory auditors will not include further emphasis of matters or other similar remarks in the audit reports to our Audited Financial Statements in the future, or that such remarks or matters of emphasis will not affect our financial results in future fiscal periods. Investors should consider the emphasis of matters and other observation in evaluating our financial condition, results of operations and cash flows. Any such emphasis of matters or any other observations in the auditors' report on our Audited Financial Statements in the future may also adversely affect the trading price of the NCDs.

24. Our business is based on the trust and confidence of our customers; any damage to that trust and confidence may materially and adversely affect our business, future financial performance and results of operations.

We are dedicated to earning and maintaining the trust and confidence of our customers and we believe that the good reputation created thereby and inherent in the "KLM" brand name is essential to our business. The reputation of our Company and/or the "KLM" brand could be adversely affected by any threatened and/or legal proceedings and/or any negative publicity or news articles in connection with our Company or the "KLM" brand. As such, any damage to our reputation, or that of the "KLM" brand name, could substantially impair our ability to maintain or grow our business. If we fail to maintain brand recognition with our target customers due to any issues with our product offerings, a deterioration in service quality, or otherwise, or if any premium in value attributed to our business or to the brands under which our services are provided declines, market perception and customer acceptance of our brands may also decline. Any negative news affecting us might also affect our reputation and brand value.

25. System failures or inadequacy and security breaches in computer systems may adversely affect our business.

Our business is increasingly dependent on our ability to process, on a daily basis, a large number of transactions. Our financial, accounting or other data processing systems may fail to operate adequately or become disabled as a result of events that are wholly or partially beyond our control including a disruption of electrical or communications services. Our ability to operate and remain competitive will depend in part on our ability to maintain and upgrade our information technology systems on a timely and cost-effective basis. The information available to and received by our management through our existing MIS systems may not be timely and sufficient to manage risks or to plan for and respond to changes in market conditions and other developments in our operations. We may experience difficulties in upgrading, developing and expanding our systems quickly enough to accommodate our growing customer base and range of products.

Our operations also rely on the secure processing, storage and transmission of confidential and other information in our computer systems and networks. Our computer systems, software and networks may be vulnerable to unauthorized access, computer viruses or other malicious code and other events that could compromise data integrity and security. Any failure to effectively maintain or improve or upgrade our management information systems in a timely manner could materially and adversely affect our competitiveness, financial position and results of operations. Moreover, if any of these systems do not operate properly or are disabled or if there are other shortcomings or failures in our internal processes or systems, it could affect our operations or result in financial loss, disruption of our businesses, regulatory intervention or damage to our reputation. In addition, our ability to conduct business may be adversely impacted by a disruption in the infrastructure that supports our businesses and the localities in which we are located.

26. We have expanded into new lines of business and if we are unable to successfully run the new businesses profitably, our results of operations and financial condition may be affected.

As part of our growth strategy, we have also added additional products to our portfolio such as micro finance. We have limited experience in some of the recently launched products and business verticals which are partly targeted at a slightly different borrower segment. Our current strategy is to gain market share in strategically-selected target businesses, customer segments and geographies, however, there can be no assurance that we will be able to continue to successfully implement our strategy. If we grow our total credit exposure too rapidly or fail to make proper assessments of credit risks associated with new borrowers, a higher percentage of our loans may become non-performing, which would have an adverse effect on the quality of our assets and our financial condition.

Factors such as competition, customer requirements, regulatory regimes, business practices and customs in these new markets may differ from those in our existing markets, and our experience in our existing markets may not be applicable to these new markets. In addition, as we enter new markets and geographical regions, we are likely to compete with not only other banks and financial institutions but also the local unorganized or semi-organized private financiers, who are more familiar with local regulations, business practices and customs, and may have stronger relationships with target customers. Our inability to expand our current operations may adversely affect our business, financial condition and results of operations.

27. Fluctuation in the interest rate may adversely affect our financial condition, cash flows and results of operations.

Our results of operations depend to a large extent on the level of our net interest income as our primary revenue source is interest income. Net interest income is the difference between our interest income and our finance costs.

The differential between the interest rates that we charge on interest- earning assets (i.e. our portfolio loans) and the interest rates that we pay on interest-bearing liabilities, and the volume of such assets and liabilities, tend to have a significant impact on our results of operations. During the Fiscal 2024, interest on portfolio loans represented 95.85% of our total revenues.

Changes in market interest rates affect the interest rates we charge on our interest-earning assets differently from the interest rates we pay on our interest-bearing liabilities. An increase in interest rates could result in an increase in interest expense in a higher proportion compared to interest income if we are not able to increase the rates charged on our portfolio loans and advances or if the volume of our interest-bearing liabilities is larger or growing faster than the volume of our interest-earning assets. Further, such increase in interest rates could impact our ability to raise low cost funds as compared to some of our competitors which may have access to lower cost deposits. The differences between repricing maturities of rate sensitive liabilities and rate sensitive assets, called repricing gaps, exposes our business to interest rate risk. As per RBI regulations, the interest rates charged by us on our microfinance loans is required to be the lower of (i) 10% margin above our previous quarter's cost of funds or (ii) 2.75 times the average base rate of the five largest commercial banks by assets in the immediately preceding quarter (as notified on the last working day of every quarter by the RBI). Our business is also exposed to interest rate risk in the form of non uniform movement in different interest rate benchmarks that are used for pricing of our assets and liabilities.

A sustained decline in the RBI benchmark may adversely impact our ability to charge interest on our microfinance loans at our desired rates, which may adversely affect our interest income from portfolio loans.

As the repricing maturities of our liabilities and assets are spread over different periods, we are exposed to interest rate risk in the form of non-parallel movement in yield curves. Further, in a declining interest rate environment, if our cost of funds does not decline simultaneously or to the same extent as the yield on our interest-earning assets, it could lead to a reduction in our net interest income (representing our revenue from operations as reduced by our finance costs) and net interest margin. The quantum of the changes in interest rates for our assets and liabilities may also be different, leading to a decrease in the interest margin.

Moreover, changes in interest rates could affect our fixed income portfolio and treasury income. Interest rates are highly sensitive, and fluctuations thereof are dependent upon many factors which are beyond our control, including the monetary policies of the RBI, de-regulation of the financial services sector in India, domestic as well as international economic and political conditions, inflation and other factors. Interest rates in India have been volatile in the past. There can be no assurance that we would be able to adequately manage our interest rate risks. If we are unable to effectively manage our interest rate risks, it could have an adverse effect on our net interest income, net interest margin, thereby impacting our business prospects, financial condition and results of operations.

28. Any downgrade in our credit ratings could increase borrowing costs and adversely affect our access to capital and lending markets and could also affect our interest margins, business, results of operations and financial condition.

The cost and availability of debt capital depends in part on our short-term and long-term credit ratings. Credit ratings reflect the opinions of ratings agencies on our financial strength, operating performance, strategic position and ability to meet our obligations. Certain factors that influence our credit ratings may be outside of our control. Our long-term debt is presently rated "BBB-/Stable" by India Ratings & Research Private Limited and BBB (Stable) by Acuité Ratings & Research Limited.

Any downgrade in our credit ratings could increase borrowing costs and adversely affect our access to capital and debt markets, which could in turn adversely affect our interest margins, our business and results of operations and cash flows. In addition, any downgrade in our credit ratings could increase the probability that our lenders impose additional terms and conditions to any financing or refinancing arrangements we enter into in the future. Further, any downgrade in our credit ratings may also trigger an event of default or acceleration of certain of our future borrowings.

29. Our measures to prevent money laundering may not be completely effective and we may be subject to scrutiny and penalties by the RBI for failure to implement effective measures. Moreover, various state government laws regulating money lending transactions could adversely affect our business, prospects, results of operations and financial condition.

Our Company is required to comply with applicable anti-money-laundering and anti-terrorism laws and other regulations in India. Our measures to prevent money laundering as required by the RBI and other KYC compliance applicable in India, including the Reserve Bank of India (Know Your Customer) Master Directions, 2016 dated February 25, 2016, as amended ("KYC Directions") and the adoption of anti-money laundering policies and compliance procedures in all our branches may not be completely effective. As our Company has been classified as NBFC - Middle Layer from October 1, 2022, we are subject to the RBI's guidelines on financial regulation of NBFCs, including, KYC procedure and policies, all our branches may not be completely effective with adequate internal policies, processes and controls in place with the KYC Directions and other prescribed KYC procedures. There can be no assurance that attempts to launder money using us as a vehicle will not be made. Additionally, certain states in India have enacted laws to regulate money lending transactions, which may for instance establish a maximum rate of interest that can be charged. In the event, we are required to comply with the provisions of these state money lending laws and KYC Compliances, there may be severe civil and criminal penalties for non-compliance with the relevant money lending statutes. In the event that the government of any state in India requires us to comply with the provisions of their respective state money lending laws, KYC Compliances, or imposes any penalty against us for prior non-compliance, our business and results of operations could be adversely affected.

30. We depend on the accuracy and completeness of information about customers and counterparties for certain key elements of our credit assessment and risk management process. Any misrepresentation, errors in or incompleteness of such information could adversely affect our business and financial performance.

In deciding whether to extend credit or enter into other transactions with customers, for certain key elements of the credit assessment process, we rely on information furnished to us by or on behalf of customers (including in relation to their financial transactions and past credit history). We may also rely on certain representations from our customers as to the accuracy and completeness of that information. For ascertaining the creditworthiness and encumbrances on collateral we may depend on the respective registrars and sub-registrars of assurances, credit information companies or credit bureaus, and on independent valuers in relation to the value of the collateral, and our reliance on any misleading information given, may affect our judgement of credit worthiness of potential borrowers, and the value of and title to the collateral, which may affect our business, prospects, results of operations and financial condition. We may receive inaccurate or incomplete information as a result of negligence or fraudulent misrepresentation. Our risk management measures may not be adequate to prevent or deter such activities in all cases, which may adversely affect our business prospects, financial condition and results of operations.

31. Our ability to assess, monitor and manage risks inherent in our business differs from the standards of some of our counterparts in India and in some developed countries.

We are exposed to a variety of risks, including liquidity risk, interest rate risk, credit risk, operational risk and legal risk. The effectiveness of our risk management is limited by the quality and timeliness of available data. Our strategies and risk management techniques may not be fully effective in mitigating our risks in all market environments or against all types of risk, including risks that are unidentified or unanticipated. Some methods of managing risks are based upon observed historical market behaviour. As a result, these methods may not predict future risk exposures, which could be greater than the historical measures indicated. Other risk management methods depend upon an evaluation of information regarding markets, customers or other matters. This information may not in all cases be accurate, complete, current, or properly evaluated. Management of operational, legal or regulatory risk requires, among other things, policies and procedures to properly record and verify a number of transactions and events. Although we have established these policies and procedures, they may not be fully effective. Our future success will depend, in part, on our ability to respond to new technological advances and evolving the NBFC standards and retail finance sector standards and practices on a cost-effective and timely basis. The development and implementation of such technology entails significant technical and business risks. There can be no assurance that we will successfully implement new technologies or adapt our transaction-processing systems to customer requirements or evolving market standards.

32. Our success depends in large part upon our management team and key personnel and our ability to attract, train and retain such persons.

Our ability to sustain our rate of growth depends significantly upon our ability to manage key issues such as selecting and retaining key operations personnel, developing managerial experience to address emerging challenges and ensuring a high standard of client service. In order to be successful, we must attract, train, motivate

and retain highly skilled employees, especially branch managers and product executives. If we cannot hire additional qualified personnel or retain them, our ability to expand our business will be impaired and our revenue could decline. We will need to recruit new employees, who will have to be trained and integrated into our operations. We will also have to train existing employees to adhere properly to internal controls and risk management procedures. Failure to train and motivate our employees properly may result in an increase in employee attrition rates, divert management resources and subject us to incurring additional human resource related expenditure. Hiring and retaining qualified and skilled managers are critical to our future, as our business model depends on our credit-appraisal and asset valuation mechanism, which are personnel-driven operations. Moreover, competition for experienced employees in the finance sector can be intense. Our inability to attract and retain talented professionals, or the resignation or loss of key operations personnel, may have an adverse impact on our business and future financial performance.

33. Our insurance coverage may not be sufficient or may not adequately protect us against any or all hazards, which may adversely affect our business, results of operations, financial condition and cash flows.

We maintain insurance coverage for our operations in normal course. Our insurance policies, however, may not provide adequate coverage in certain circumstances and are subject to certain deductibles, exclusions and limits on coverage. We cannot, assure you that the terms of our insurance policies will be adequate to cover any damage or loss suffered by us or that such coverage will continue to be available on reasonable terms or will be available in sufficient amounts to cover one or more large claims, or that the insurer will not disclaim coverage as to any future claim.

We cannot assure you that any claim under the insurance policies maintained by us will be honored fully, in part or on time, or that we have obtained sufficient insurance to cover all our losses. In addition, our insurance coverage expires from time to time. We apply for the renewal of our insurance coverage in the normal course of our business, but we cannot assure you that such renewals will be granted in a timely manner, or at acceptable cost, or at all. For further details on our insurance arrangements, see "Our Business – Insurance" on page 92.

34. All of our offices and branches are located in leased premises and non-renewal of lease agreements or their renewal on terms unfavourable to us could adversely affect our operations.

As of March 31, 2024, except our branch located in Kothamangalam, Kerala, and our Corporate Office, all of our offices including our Registered Office and branches are located in leased premises. Further, as we expand our branch network in line with our growth strategy, we expect the number of leased branches to increase significantly as all of our new branches are expected to open on leased premises. Lease agreements for some of our offices have already expired and have not been renewed due to operational issues. If any of the owners of these premises do not renew the agreements under which we occupy the premises, or if they seek to renew such agreements on terms and conditions unfavourable to us, or if they terminate the agreement, we may suffer a disruption in our operations or increased costs, or both, which may adversely affect our business and results of operations.

All or any of the leases may not be renewed on similar terms or at all, or we may be evicted from all or a number of these premises and be required to pay damages to the landlord. This may adversely impact our business and financial condition.

35. A decline in our capital adequacy ratio could restrict our future business.

All non-deposit taking NBFCs are required to maintain a minimum capital adequacy ratio, consisting of Tier I capital of their aggregate risk weighted assets on balance sheet and risk adjusted value of off-balance sheet items. Further, RBI has introduced minimum Tier I Capital requirement of 12% to be effective from April 1, 2014, for NBFCs primarily for whom loans against gold jewellery comprise more than 50% of their financial assets, including us. Our Tier I capital adequacy ratio as compared to the RBI stipulated minimum requirement of 12% is, 15.61%, 16.66%, and 13.71% for the financial years ended March 31, 2024, March 31, 2023, and March 31, 2022, respectively. If we continue to grow our loan portfolio and asset base, we will be required to raise additional Tier I Capital in order to continue to meet applicable capital adequacy ratios with respect to our business. There can be no assurance that we will be able to raise adequate additional capital in the future on terms favourable to us or at all and this may adversely affect the growth of our business. Failure to maintain adequate capital adequacy ratio or Tier I Capital may adversely affect the growth of our business. Further, any regulatory change in capital adequacy requirements imposed by the RBI may have an adverse effect on our results of operation.

36. We have in the past entered into related party transactions and may continue to do so in the future, which may potentially involve conflicts of interest with the equity shareholders.

We have entered into various transactions with related parties, including for payment of salaries of key managerial personnel, interest paid and investment in equity shares. While we believe that all such transactions have been conducted on an arm's length basis and contain commercially reasonable terms, we cannot assure you that we could not have achieved more favourable terms had such transactions been entered into with unrelated parties. It is likely that we may enter into related party transactions in the future. Although all related party transactions that we may enter into post-listing, will be subject to board or shareholder approval, as necessary under the Companies Act, 2013, as amended and the SEBI Listing Regulations, we cannot assure you that such transactions, individually or in the aggregate, will not have an adverse effect on our financial condition and results of operations or that we could not have achieved more favourable terms if such transactions had not been entered into with related parties. For details, see "Related Party Transactions" in the chapter titled "Financial Statements" on page 133.

37. The bankruptcy code in India may affect our rights to recover loans from borrowers.

The Insolvency and Bankruptcy Code, 2016 ("Bankruptcy Code") was notified on August 5, 2016. The Bankruptcy Code offers a uniform and comprehensive insolvency legislation encompassing all companies, partnerships and individuals (other than financial firms). It allows creditors to assess the viability of a debtor as a business decision, and agree upon a plan for its revival or a speedy liquidation. The Bankruptcy Code creates a new institutional framework, consisting of a regulator, insolvency professionals, information utilities and adjudicatory mechanisms, which will facilitate a formal and time-bound insolvency resolution and liquidation process.

In case insolvency proceedings are initiated against a debtor to our Company, we may not have complete control over the recovery of amounts due to us. Under the Bankruptcy Code, upon invocation of an insolvency resolution process, a committee of creditors is constituted by the interim resolution professional, wherein each financial creditor is given a voting share proportionate to the debts owed to it. Bankruptcy Code provides a 180-day timeline which may be extended by 90 days when dealing with insolvency resolution applications. Subsequently, the insolvency resolution plan prepared by the insolvency professionals has to be approved by 66% of voting share of financial creditors, which requires sanction by the adjudicating authority and, if rejected, the adjudicating authority will pass an order for liquidation. Any resolution plan approved by committee of creditors is binding upon all creditors, even if they vote against it. In case a liquidation process is opted for, the Bankruptcy Code provides for a fixed order of priority in which proceeds from the sale of the debtor's assets are to be distributed. Before sale proceeds are distributed to a secured creditor, they are to be distributed for the costs of the insolvency resolution and liquidation processes, debts owed to workmen and other employees, and debts owed to unsecured credits. Further, under this process, dues owed to the Central and State Governments rank at par with those owed to secured creditors. Moreover, other secured creditors may decide to opt out of the process, in which case they are permitted to realise their security interests in priority.

Accordingly, if the provisions of the Bankruptcy Code are invoked against any of the borrowers of our Company, it may affect our Company's ability to recover our loans from the borrowers and enforcement of our Company's rights will be subject to the Bankruptcy Code.

Further, the GoI *vide* notification dated March 24, 2020 ("**Notification**") has amended section 4 of the Bankruptcy Code due the lingering impact of the COVID-19 pandemic. Pursuant to the said Notification, GoI has increased the minimum amount of default under the insolvency matters from ₹1,00,000 to ₹1,00,00,000. Therefore, the ability of our Company to initiate insolvency proceedings against the defaulters where the amount of default in an insolvency matter is less the ₹1,00,00,000 may impact the recovery of outstanding loans and profitability of our Company.

38. The fund requirement and deployment mentioned in the Objects of the Issue have not been appraised by any bank or financial institution.

We intend to use the net proceeds of the Issue, after meeting the expenditures of and related to the Issue, for the purpose of onward lending, repayment of interest and principal of existing borrowings and for general corporate purposes. For further details, see "Objects of the Issue" at page 91. The fund requirement and deployment are

based on internal management estimates and has not been appraised by any bank or financial institution. The management will have significant flexibility in applying the proceeds received by us from the Issue. Further, as per the provisions of the SEBI NCS Regulations, we are not required to appoint a monitoring agency and therefore no monitoring agency has been appointed for the Issue.

39. Our results of operations could be adversely affected as a result of any disputes with our employees.

Our operations are personnel-driven, and we place a lot of emphasis on the effective training of our personnel in communication and service orientation skills. However, a failure to train and motivate our employees may lead to an increase in our employee attrition rates, erode the quality of customer service, divert management resources and impose significant costs on us which may have an adverse impact on our business and future financial performance.

We employ 2,455 full-time employees as of March 31, 2024, and lay significant emphasis on our employees' overall welfare. However, there can be no assurance that there will not be any future disruptions in our operations due to any disputes with our employees, or that such disputes will not adversely affect our business and results of operations. We depend on our branch-level employees for sourcing, disbursements and collections and customer liaison, and significant attrition at any of our branches could adversely impact our operations. Further, in the event of a labour dispute, protracted negotiations and strike action may impair our ability to carry on our day-to-day operations, which could materially and adversely affect our business, future financial performance and results of operations.

40. We cannot guarantee the accuracy or completeness of facts and other statistics with respect to India, the Indian economy and the NBFC and Loan industries contained in this Draft Prospectus.

While facts and other statistics in this Draft Prospectus relating to India, the Indian economy as well as the Loan industry have been based on various publications and reports from agencies that we believe are reliable, we cannot guarantee the quality or reliability of such materials, particularly since there is limited publicly available information specific to the Loan industry. While we have taken reasonable care in the reproduction of such information, industry facts and other statistics, the same have not been prepared or independently verified by us or any of our respective affiliates or advisors and, therefore we make no representation as to their accuracy or completeness. These facts and other statistics include the facts and statistics included in the chapter titled "Industry Overview" beginning on page 104. Due to possibly flawed or ineffective data collection methods or discrepancies between published information and market practice and other problems, the statistics herein may be inaccurate or may not be comparable to statistics produced elsewhere and should not be unduly relied upon. Further, there is no assurance that they are stated or compiled on the same basis or with the same degree of accuracy, as the case may be, elsewhere.

41. The use of "KLM AXIVA" or similar trade names by third parties may result in loss of our business to such third parties and any potential negative publicity relating to such third parties may adversely affect our reputation, the goodwill of our brand and business prospects.

We believe that our trademarks and other proprietary rights have significant value and are important to identifying and differentiating our services from those of our competitors and creating and sustaining demand for our services. We have registered our trademark, "KLM AXIVA" and the logo "KLM AXIVA FINVEST" with the Registrar of Trademarks under class 36. We believe that our trademarks have significant brand recognition, therefore, our trademarks are significant to our business and operations.

We cannot assure you that the steps taken by us to protect our intellectual property rights will be adequate to prevent infringement of such rights by others, including imitation and misappropriation of our brand. Additionally, we cannot assure you that obstacles will not arise as we expand our business and the geographic scope of our promotional and marketing activities. Third parties may assert intellectual property claims against us, particularly as we expand our business and enter newer industries. Our defense of any claim, regardless of its merit, could be expensive and time consuming and could divert management resources. Successful infringement claims against us could result in significant monetary liability or prevent us from selling some of our products. Any of these events could harm our business and cause our results of operations, liquidity and financial condition to suffer.

42. As the NCDs of our Company are listed on BSE, our Company is subject to certain obligations and reporting requirements under SEBI Listing Regulations. Any non-compliances/delay in complying with

such obligations and reporting requirements may render us/our promoter liable to prosecution and/or penalties.

Our Company is subject to the obligations and reporting requirements under SEBI Listing Regulations. In the past, our Company had not complied with certain provisions of the SEBI Listing Regulations including provisions relating to submission of documents and intimations, in respect of the previous public issues, with the debenture trustee. Our Company has received an email dated August 28, 2019, from SEBI stating that the Company was in non-compliance of regulations 56 and 57 of SEBI Listing Regulations in relation to providing required information to Debenture Trustees. Subsequently, our Company has submitted required documents and intimations with BSE and the Debenture Trustee and had replied to SEBI on September 17, 2019. Our Company has not filed its unaudited financial results for the half year ended September 30, 2020, and for audited financial statement for the period March 31, 2020, within the period as mentioned under regulation 52 of SEBI Listing Regulation. Further, BSE vide their email dated August 20, 2021, has levied a fine of ₹ 55,460 and an additional fine vide their email dated September 08, 2022 of ₹ 63,720 under 54(2) of SEBI (LODR) Regulations, 2015 on the Company for non-disclosure of extent and nature of security created and maintained with respect to secured listed NCDs in the financial statements. Our Company has paid the said fine amount. Additionally, there are certain delayed compliances with in submission of intimation and outcome of the Board meeting and filing of investor complaints for the quarter ended June 2020. Further, BSE vide their email dated September 28, 2022, has levied a fine of ₹ 1,60,200/- including GST (of which ₹ 40,000 was waived by BSE) on our Company for delay in submitting the notice of record date in terms of regulation 60(2) of SEBI Listing Regulations for the month of November 2021. Our Company has paid the paid the said fine amount on January 19, 2023.

Further, BSE vide email dated June 18, 2024, imposed a fine of ₹ 34,220 for non-compliance with regulation 6 (1) of SEBI (LODR) Regulations, 2015 for quarter ending on March 2024. Our Company has paid the fine on June 24, 2024, and intimated BSE vide email dated June 25, 2024.

Though our Company endeavours to comply with all such obligations/reporting requirements, there have been certain instances of non-compliance and delays in complying with such obligations/reporting requirements. Any such delays or non-compliance would render our Company to prosecution and/or penalties. Although our Company have not received any further communication from the Stock Exchange or any authority in this regard, there could be a possibility that penalties may be levied against our Company for certain instances of non-compliance and delays in complying with such obligations/reporting requirements.

43. Third party statistical and financial data in this Draft Prospectus may be incomplete and unreliable.

This Draft Prospectus includes information that is derived from reports published by CRISIL Limited. For details, please see "Industry Overview" on page 104. No person connected with this Issue has independently verified the CRISIL Reports. Generally, industry reports and data disclaim the accuracy, adequacy or completeness of information provided in such reports, and further disclaims any responsibility for any errors or omissions in the information provided, or for the results obtained from the use of such industry information. Further, the CRISIL Reports are subject to many assumptions. We cannot assure you that the assumptions considered in the CRISIL Reports are correct or will not change and accordingly our position in the market may differ from that presented in this Draft Prospectus. Further, the CRISIL Reports are not a recommendation to invest / disinvest in the Issue.

44. There is no assurance that the NCDs issued pursuant to this Issue will be listed on BSE Limited in a timely manner, or at all.

In accordance with Indian law and practice, permission for listing and trading of the NCD issued pursuant to this Issue will not be granted until after the NCDs have been issued and allotted. Approval for listing and trading will require all relevant documents authorising the issue of NCDs to be submitted. There could be a failure or delay in listing the NCDs in BSE.

45. Our Company may raise further borrowings and charge its assets after receipt of necessary consents from its existing lenders. In such a scenario, the Debenture Holders holding NCDs will rank pari passu with other secured creditors and to that extent, may reduce the amounts recoverable by the Debenture Holders upon our Company's bankruptcy, winding up or liquidation

Our Company may, subject to receipt of all necessary consents from its existing lenders and the Debenture Trustee to the Issue, raise further borrowings and charge its assets. Our Company is free to decide the nature of security

that may be provided for future borrowings. In such a scenario, the Debenture Holders holding NCDs will rank *pari passu* with other creditors and to that extent, may reduce the amounts recoverable by the Debenture Holders upon our Company's bankruptcy, winding up or liquidation.

46. Payments to be made on the NCDs are subordinated to certain taxes and other liabilities preferred by law. In the event of bankruptcy, liquidation or winding up, there may not be sufficient assets of our Company remaining, to pay amounts due on the NCDs.

The NCDs will be subordinated to certain liabilities preferred by law such as the claims of the Government on account of taxes, and certain liabilities incurred in the ordinary course of our business. In particular, in the event of bankruptcy, liquidation or winding-up, our Company's assets will be available to pay obligations on the NCDs only after all of those liabilities that rank senior to the NCDs have been paid as per Section 327 of the Companies Act, 2013 or Section 53 of the Insolvency and Bankruptcy Code, 2016, as the case maybe. In the event of bankruptcy, liquidation or winding-up, there may not be sufficient assets remaining to pay amounts, due on the NCDs.

47. There may be no active market for the NCDs on the retail debt market/capital market segment of the BSE. As a result, the liquidity and market prices of the NCDs may fail to develop and may accordingly be adversely affected.

There can be no assurance that an active market for the NCDs will develop. If an active market for the NCDs fails to develop or be sustained, the liquidity and market prices of the NCDs may be adversely affected. The market price of the NCDs would depend on various factors inter alia including (i) the interest rate on similar securities available in the market and the general interest rate scenario in the country, (ii) the market price of our Equity Shares, (iii) the market for listed debt securities, (iv) general economic conditions, (v) our financial performance, growth prospects and results of operations and vi) limited and sporadic trading The aforementioned factors may adversely affect the liquidity and market price of the NCDs, which may trade at a discount to the price at which you purchase the NCDs and/or be relatively illiquid.

External Risk Factors

48. Our business is affected by prevailing economic, political and other prevailing conditions in India and the markets we currently serve.

Our Company is incorporated in India, and all of our assets and employees are located in India. As a result, we are dependent on prevailing economic conditions in India and our results of operations are affected by factors influencing the Indian economy. Factors that may adversely affect the Indian economy, and hence our results of operations, may include:

- any increase in Indian interest rates or inflation;
- any exchange rate fluctuations;
- any scarcity of credit or other financing in India, resulting in an adverse impact on economic conditions in India and scarcity of financing of our developments and expansions;
- volatility in, and actual or perceived trends in trading activity on, India's principal stock exchanges;
- changes in India's tax, trade, fiscal or monetary policies, like application of GST;
- political instability, terrorism or military conflict in India or in countries in the region or globally, including in India's various neighbouring countries;
- occurrence of natural or man-made disasters;
- infectious disease outbreaks or other serious public health concerns;
- prevailing regional or global economic conditions, including in India's principal export markets; and
- other significant regulatory or economic developments in or affecting India or its financial services sectors.

Any slowdown or perceived slowdown in the Indian economy, or in specific sectors of the Indian economy, could adversely impact our business, results of operations and financial condition. Our performance and the growth of our business depend on the performance of the Indian economy and the economies of the regional markets we currently serve. These economies could be adversely affected by various factors, such as political and regulatory changes including adverse changes in liberalization policies, social disturbances, religious or communal tensions, terrorist attacks and other acts of violence or war, natural calamities, interest rates, commodity and energy prices and various other factors. Any slowdown in these economies could adversely affect the ability of our customers to afford our services, which in turn would adversely impact our business and financial performance.

49. Financial difficulties and other problems in certain financial institutions in India could cause our business to suffer and adversely affect our results of operations.

We are exposed to the risks of the Indian financial system, which in turn may be affected by financial difficulties and other problems faced by certain Indian financial institutions. Certain Indian financial institutions have experienced difficulties during recent years. Some co-operative banks (which tend to operate in rural sector) have also faced serious financial and liquidity crises. There has been a trend towards consolidation with weaker banks, NBFCs and HFCs being merged with stronger entities. The problems faced by individual Indian financial institutions and any instability in or difficulties faced by the Indian financial system generally could create adverse market perception about Indian financial institutions, banks and NBFCs. This in turn could adversely affect our business, our future financial performance, our shareholders' funds and the market price of our NCDs.

50. Natural disasters and other disruptions could adversely affect the economy and could adversely affect our business, results of operations and financial condition.

Our operations, including our branch network, may be damaged or disrupted as a result of natural disasters such as earthquakes, floods, heavy rainfall, epidemics, tsunamis and cyclones and other events such as protests, riots and labour unrest. Such events may lead to the disruption of information systems and telecommunication services for sustained periods. They also may make it difficult or impossible for employees to reach our business locations. Damage or destruction that interrupts our provision of services could adversely affect our reputation, our relationships with our customers, our senior management team's ability to administer and supervise our business or it may cause us to incur substantial additional expenditure to repair or replace damaged equipment or rebuild parts of our branch network. Any of the above factors may adversely affect our business, results of operation and financial condition. For instances, the state of Kerala had experienced torrential flooding which has resulted in extensive damage to the existing infrastructure in the state, including damage to the airports, roads, bridges, and housing. Since our Company has a strong retail franchise, particularly in Kerala including a large part of our business and branches, the flood in the state had affected the credit cost and business growth during that period.

51. We face risks related to public health epidemics in India and abroad.

Our business could be materially and adversely affected by the outbreak of public health epidemics, or the fear of such an outbreak, in India or elsewhere. In January 2020, an outbreak of a strain of coronavirus, COVID-19, which has spread globally, with cases recorded in China, Australia, Italy, Iran, Japan, South Korea, UAE, Thailand, the United States and India, among other countries. On January 30, 2020, the World Health Organization declared the COVID-19 outbreak a health emergency of international concern. Governments around the world have imposed a number of measures designed to contain the outbreak, including business closures, travel restrictions, quarantines and cancellations of gatherings and events. This in turn has impacted the operation of businesses, reduced regional travels and trade and lowered industrial production and consumption demand.

The COVID-19 outbreak is ongoing and the actual extent of the outbreak and its impact on the economy globally in general and in India, in particular remains uncertain and may turn severe. If the outbreak of any of these epidemics or other severe epidemics, continues for an extended period, occurs again and/or increases in severity, it could have an adverse effect on economic activity worldwide, including India, and could materially and adversely affect our business, financial condition and results of operations. Similarly, any other future public health epidemics in India could materially and adversely affect our business, financial condition, results of operations and prospects.

52. The NCD Holders may not be able to recover, on a timely basis or at all, the full value of the outstanding amounts and/or the interest accrued thereon in connection with the NCDs. Failure or delay to recover the expected value from a sale or disposition of the assets charged as security in connection with the NCDs could expose the holders to a potential loss.

Our ability to pay interest accrued on the NCDs and/or the principal amount outstanding from time to time in connection therewith would be subject to various factors inter-alia including our financial condition, profitability and the general economic conditions in India and in the global financial markets. We cannot assure you that we would be able to repay the principal amount outstanding from time to time on the NCDs and/or the interest accrued

thereon in a timely manner or at all. Although our Company will create appropriate security in favour of the Debenture Trustee for the NCD Holders on the assets adequate to ensure 100.00% asset cover for the NCDs, which shall be free from any encumbrance, the realisable value of the assets charged as security, when liquidated, may be lower than the outstanding principal and/or interest accrued thereon in connection with the NCDs. A failure or delay to recover the expected value from a sale or disposition of the assets charged as security in connection with the NCDs could expose you to a potential loss.

53. Instability of economic policies and the political situation in India could adversely affect the fortunes of the industry.

There is no assurance that the liberalisation policies of the government will continue in the future. Protests against privatisation could slow down the pace of liberalisation and deregulation. The Government of India plays an important role by regulating the policies and regulations that govern the private sector. The current economic policies of the government may change at a later date. The pace of economic liberalisation could change and specific laws and policies affecting the industry and other policies affecting investments in our Company's business could change as well. A significant change in India's economic liberalisation and deregulation policies could disrupt business and economic conditions in India and thereby affect our Company's business.

Unstable domestic as well as international political environment could impact the economic performance in the short term as well as the long term. The Government of India has pursued the economic liberalisation policies including relaxing restrictions on the private sector over the past several years. The present Government has also announced polices and taken initiatives that support continued economic liberalisation. The Government has traditionally exercised and continues to exercise a significant influence over many aspects of the Indian economy. Our Company's business may be affected not only by changes in interest rates, changes in Government policy, taxation, social and civil unrest but also by other political, economic or other developments in or affecting India.

54. Trading of the NCDs may be limited by temporary exchange closures, broker defaults, settlement delays, strikes by brokerage firm employees and disputes.

The Indian stock exchanges have experienced temporary exchange closures, broker defaults, settlement delays and strikes by brokerage firm employees. In addition, the governing bodies of the Indian stock exchanges have from time to time imposed restrictions on trading in certain securities, limitations on price movements and margin requirements. Furthermore, from time to time, disputes have occurred between listed companies and stock exchanges and other regulatory bodies, which in some cases may have had a negative effect on market sentiment.

55. Changes in interest rate may affect the price of our NCD. Any increase in rate of interest, which frequently accompany inflation and/or a growing economy, are likely to have a negative effect on the price of our NCDs.

All securities where a fixed rate of interest is offered, such as our NCDs, are subject to price risk. The price of such securities will vary inversely with changes in prevailing interest rates, i.e. when interest rates rise, prices of fixed income securities fall and when interest rates drop, the prices increase. The extent of fall or rise in the prices is a function of the existing coupon, days to maturity and the increase or decrease in the level of prevailing interest rates. Increased rates of interest, which frequently accompany inflation and/or a growing economy, are likely to have a negative effect on the price of our NCDs.

SECTION III - INTRODUCTION

GENERAL INFORMATION

Our Company was incorporated on April 28, 1997, as 'Needs Finvest Limited', a public limited company under the Companies Act, 1956 with a certificate of incorporation issued by the Registrar of Companies, Andhra Pradesh at Hyderabad. Our Company also obtained the certificate of commencement of business dated May 6, 1997 from the Registrar of Companies, Andhra Pradesh at Hyderabad. The name of our Company was changed to 'KLM Axiva Finvest Limited' pursuant to a resolution passed by the shareholders of our Company at the EGM held on January 25, 2016 and a fresh certificate of incorporation dated February 29, 2016 was issued by the RoC. For details of changes in our name and registered office, see "History and Certain Other Corporate Matters" on page 111.

NBFC Registration

Our Company had originally obtained a Certificate of Registration in the name of Needs Finvest Limited dated December 30, 1997 bearing registration no. 09.00006 issued by the RBI to commence the business of non-banking financial institution without accepting public deposits subject to the conditions mentioned in the Certificate of Registration under Section 45 IA of the RBI Act. Subsequently, the name of our Company was changed to KLM Axiva Finvest Limited and we had obtained fresh Certificate of Registration dated March 15, 2016 bearing registration no. 09.00006 from RBI.

Registration

The registration number, corporate identity number and Legal Entity Identifier Number of our Company are as follows:

- i. Company Registration Number with RoC: 026983
- ii. Corporate Identity Number issued by RoC: U65910TG1997PLC026983.
- iii. Legal Entity Identifier Number: 335800M5T4J5QSSDUK09

Registered Office

Door No. 8-13, Plot No. 39, First Floor, Ashoka Complex, Above Indian Bank, Mythripuram Colony, Gayathrinagar X Road, Vaishalinagar P.O., Hyderabad, Telangana – 500 079

Email: secretarial@klmaxiva.com Telephone: +91 40 3516 2071 Website: www.klmaxiva.com

Corporate Office

KLM Grand Estate, Bypass Road, Edappally, Ernakulam, Kerala-682024 **Email:** cs@klmaxiva.com **Telephone:** +91 484 4281 182

Change in Registered Office of our Company

The registered office of our Company was changed from Door No. 3-3-408/1, First Floor, RTC Colony Opposite SBI Bank LB Nagar, Mansoorabad, Hyderabad, Rangareddi, Telangana-500074 to Door No. 8-13, Plot No. 39, First Floor, Ashoka Complex, Above Indian Bank, Mythripuram Colony, Gayathrinagar X Road, Vaishalinagar P.O., Hyderabad, Telangana-500 079 with effect from August 13, 2022.

Change in Corporate Office of our Company

The corporate office of our Company was changed from Door No.1871 A24, VM Plaza, Palarivattom, Ernakulam, Kerala, India, 682025 to KLM Grand Estate, Bypass Road, Edappally, Ernakulam, Kerala- 682024 with effect from May 14, 2024.

Board of Directors

The following table sets out the details regarding the Board of Directors as on date of Draft Prospectus:-

Name, Designation and DIN	Age (in years)	Address
Sreenivasan Thettalil Parameswaran Pillai	80	Sreelekha, J3, Jawahar Nagar,
Designation: Chairman and Non-Executive		Thiruvananthapuram, Kaudiar, Kerala – 695 003,
Director		India
DIN: 03048551		
Shibu Theckumpurath Varghese	59	Theckempuram, Padammali Road Chelad,
Designation: Whole Time Director		Pindimana, Chelad Junction, Ernakulam, Kerala
DIN: 02079917		– 686 681, India.
Biji Shibu	54	Theckempuram, Padammali Road Chelad,
Designation: Non- Executive Director (Non-		Pindimana, Chelad Junction, Ernakulam, Kerala
Independent)		– 686 681, India.
DIN: 06484566		
K.M. Kuriakose	69	Kaippillil, Vaikkara, Asamannoor, Ernakulam,
Designation: Additional Director (Non-		Kerala – 683 549
Executive and Independent Director)		
DIN: 08924909		
Joseph Paul Menacherry	70	Villa No. 40, Choice Village, Near Choice
Designation: Additional Director (Non-		School, Tripunithura P.O, Ernakulam, Kerala –
Executive and Independent Director)		682 301
DIN: 06540233		
Abraham Thariyan	72	Flat No.37, Kairali Apartment, Panampilly
Designation: Additional Director (Non-		Nagar Avenue, Ernakulam, Kerala – 682 036
Executive and Independent Director)		
DIN: 07132831		

Chief Financial Officer

Thanish Dalee

KLM Axiva Finvest Limited KLM Grand Estate, Bypass Road,

Edappally, Ernakulam

Kerala-682024

Telephone: +91 484 4281 118 E-mail: cfo@klmaxiva.com

Company Secretary and Compliance Officer:

Naveena P. Thampi

KLM Axiva Finvest Limited

KLM Grand Estate,

Bypass Road,

Edappally, Ernakulam

Kerala-682024

Telephone: +91 484 4281 182 E-mail: cs@klmaxiva.com

Chief Executive Officer

Manoj Raveendran Nair

KLM Axiva Finvest Limited KLM Grand Estate, Bypass Road, Edappally, Ernakulam Kerala-682024

Telephone: +91 484 4281 115 **E-mail:** manoj.ravi@klmaxiva.com

Investors may contact the Registrar to the Issue or the Compliance Officer in case of any pre-issue or post Issue related issues such as non-receipt of Allotment Advice, demat credit of allotted NCDs or refund orders. All grievances relating to the Issue may be addressed to the Registrar to the Issue, giving full details such as name of the Applicant, Application Form Number, Applicant's DP ID, Client ID, PAN, address of the Applicant, number of NCDs applied for, ASBA Account number in which the amount equivalent to the Application Amount was blocked or the UPI ID (for UPI Investors who make the payment of Application Amount through the UPI Mechanism), date of Application Form and the name and address of the relevant Designated Intermediary where the Application was submitted.

All grievances relating to the ASBA process may be addressed to the Registrar to the Issue with a copy to the relevant SCSB, giving full details such as name, address of Applicant, Application Form number, number of NCDs applied for, amount blocked on Application and the Designated Branch or the collection centres of the SCSB where the Application Form was submitted by the ASBA Applicant.

All grievances related to the UPI process may be addressed to the Stock Exchange, which shall be responsible for addressing investor grievances arising from applications submitted online through the App based/ web interface platform of stock exchange or through their Trading Members. The intermediaries shall be responsible for addressing any investor grievances arising from the applications uploaded by them in respect of quantity, price or any other data entry or other errors made by them.

All grievances arising out of Applications for the NCDs made through the Online Stock Exchange Mechanism or through Trading Members may be addressed directly to the Stock Exchange, with a copy to the Registrar to the Issue.

Registrar of Companies, Telangana at Hyderabad

2nd Floor, Corporate Bhawan, Bandlaguda, Tatti Annaram Village, Hyatnagar Mandal, Hyderabad- 500 068, Telangana, India

Lead Manager to the Issue



Vivro Financial Services Private Limited

607/608 Marathon Icon, Opp. Peninsula Corporate Park, Off. Ganpatrao Kadam Marg, Veer Santaji Lane, Lower Parel, Mumbai - 400013, Maharashtra, India

Telephone: +91 22 6666 8040/41/42

Email: investors@vivro.net

Investor Grievance Id: investors@vivro.net

Website: www.vivro.net

Contact Person: Sakshi Porwal/Jay Dodiya **SEBI Registration No.:** INM000010122

Legal Counsel to the Issue

M/s. Crawford Bayley & Co.

4th Floor, State Bank Buildings N.G.N. Vaidya Marg, Fort Mumbai 400 023,

Maharashtra, India

Email: sanjay.asher@crawfordbayley.com

Telephone: +91 22 2266 3353 Contact Person: Sanjay Asher

Debenture Trustee

VISTRN

Vistra ITCL (India) Limited

The IL&FS Financial Centre, Plot No. C - 22, G Block,

Bandra Kurla Complex, Bandra (East),

Mumbai – 400 051, Maharashtra, India

Telephone: +91 22 2659 3333

Email: itclcomplianceofficer@vistra.com

Investor Grievance Email: itclcomplianceofficer@vistra.com

Website: www.vistraitcl.com

Compliance Officer/ Contact Person: Jatin Chonani

SEBI Registration No.: IND000000578

Vistra ITCL (India) Limited has by its letter dated June 14, 2024, given its consent for its appointment as Debenture Trustee to the Issue and for its name to be included in this Draft Prospectus and in all the subsequent periodical communications to be sent to the holders of the NCDs issued pursuant to this Issue.

All the rights and remedies of the NCD Holders under this Issue shall vest in and shall be exercised by the appointed Debenture Trustee for this Issue without having it referred to the NCD Holders. All investors under this Issue are deemed to have irrevocably given their authority and consent to the Debenture Trustee so appointed by our Company for this Issue to act as their trustee and for doing such acts and signing such documents to carry out their duty in such capacity. Any payment by our Company to the NCD Holders/Debenture Trustee, as the case may be, shall, from the time of making such payment, completely and irrevocably discharge our Company pro tanto from any liability to the NCD Holders. For details on the terms of the agreed form of Debenture Trust Deeds see, "Issue Related Information" on page 158.

Registrar to the Issue



KFin Technologies Limited

Selenium, Tower-B,

Plot No − 31 & 32, Financial District, Nanakramguda, Serilingampally, Hyderabad, Rangareddi – 500 032,

Telangana, India

Telephone: +91 40 6716 2222 Facsimile: +91 40 2343 1551 **Toll free number:** 18003094001 Email: klmaxiva.ncd@kfintech.com

Investor grievance e-mail: einward.ris@kfintech.com

Website: www.kfintech.com Contact Person: M Murali Krishna SEBI Registration No.: INR000000221

Credit Rating Agencies



Acuité Ratings & Research Limited

708, Lodha Supremus, Lodha iThink Techno Campus, Kanjurmarg (East), Mumbai – 400042

Telephone: +91 99698 98000 Email: chitra.mohan@acuite.in Website: www.acuite.in Contact Person: Chitra Mohan

India Ratings & Research

India Ratings & Research Private Limited

Wockhardt Towers, 4th floor, West Wing,

Bandra Kurla Complex, Bandra (E), Mumbai 400 051, **Telephone:** 022-4000 1700

E-mail: infogrp@indiaratings.co.in Website: www.indiaratings.co.in Contact Person: Ismail Ahmed

Statutory Auditors of our Company

RB Jain and Associates, Chartered Accountants

Kosseril House, Civil Lane Road, Palarivattom, Kochi – 682 025 Telephone: +91 9349254789 Email: kjtassociates@gmail.com Website: www.rbjain.com Contact Person: K. J. Thomas Membership No: 019454

Firm Registration Number: 103951W

Syndicate Member

As specified in the Prospectus

Bankers to our Company

The South Indian Bank Limited

Ground Floor, Kudiyrickal Towers, Near Metro Pillar – 528, Palavarittom Cochin - 682025 **Telephone:** +91 484 2340115 **E-mail:** br0228@sib.co.in

Website: www.southindianbank.com Contact person: Anoop K Tom

Dhanlaxmi Bank Limited

Shanmugham Road Branch, Ground Floor, Dhanlaxmi Buildings, Near A R Camp, Marine Drive, Shanmugham Road S O, Ernakulam (Dist.), Kerala, PIN-682 031,

Telephone: +91 484 2375259

Email:dlb.shanmugamroadernakulam@dhanbank.co.in

Website: www.dhanbank.com Contact Person: Ramesh R

State Bank of India

SME Branch, State Bank Bhavan, Kovilakathumpadam, Thiruvambady PO,

Thissur - 680 022

Telephone: +91 487 2221005 **Email:** sbi.07479@sbi.co.in

Website: sbi.co.in

Contact Person: Siji S, Relationship Manager

HDFC Bank Limited

Irumpan Shopping Complex, Police station road, Chalakudy – 683 572 **Telephone:** 0480 2707755

Email: anto.thomas@hdfcbank.com Website: www.hdfcbank.com Contact Person: Anto Thomas V

Impersonation

As a matter of abundant precaution, attention of the investors is specifically drawn to the provisions of sub-Section (1) of Section 38 of the Companies Act, 2013, relating to punishment for fictitious applications. Section 38(1) of the Companies Act, 2013 provides that:

"Any person who:

- a. makes or abets making of an application in a fictitious name to a company for acquiring, or subscribing for, its securities; or
- b. makes or abets making of multiple applications to a company in different names or in different combinations of his name or surname for acquiring or subscribing for its securities; or
- c. otherwise induces directly or indirectly a company to allot, or register any transfer of, securities to him, or to any other person in a fictitious name,

shall be liable for action under Section 447"

The liability prescribed under Section 447 of the Companies Act 2013 for fraud involving an amount of at least ₹ 10 lakh or 1.00% of the turnover of the Company, whichever is lower, includes imprisonment for a term which shall not be less than six months extending up to 10 years (provided that where the fraud involves public interest, such term shall not be less than three years) and fine of an amount not less than the amount involved in the fraud, extending up to three times of such amount. In case the fraud involves (i) an amount which is less than ₹ 10 lakh or 1.00% of the turnover of the Company, whichever is lower; and (ii) does not involve public interest, then such fraud is punishable with an imprisonment for a term extending up to five years or a fine of an amount extending up to ₹ 50 lakh or with both.

Minimum Subscription

In terms of the SEBI NCS Regulations, for an issuer undertaking a public issue of debt securities the minimum subscription for public issue of debt securities shall be 75% of the Base Issue. If our Company does not receive the minimum subscription of 75% of Base Issue i.e. ₹ 5,625 lakhs, within the prescribed timelines under the Companies Act and any rules thereto, the entire Application Amount blocked shall be unblocked in the relevant ASBA Account(s) of the Applicants within eight working days from the Issue Closing Date or such time as may be specified by the Board. In the event the Application Amount has been transferred to the Public Issue Account from the respective ASBA Accounts, such Application Amount shall be refunded from the Refund Account to the relevant ASBA Accounts(s) of the Applicants within eight working days from the Issue Closing Date, failing which the Company will become liable to refund the Application Amount along with interest at the rate 15 (fifteen) percent per annum for the delayed period.

Under Section 39(3) of the Companies Act, 2013 read with Rule 11(2) of the Companies (Prospectus and Allotment of Securities) Rules, 2014 if the stated minimum subscription amount is not received within the specified period, the application money received is to be credited only to the bank account from which the subscription was remitted. To the extent possible, where the required information for making such refunds is available with our Company and/or Registrar, refunds will be made to the account prescribed. However, where our Company and/or Registrar does not have the necessary information for making such refunds, our Company and/or Registrar will follow the guidelines prescribed by SEBI in this regard included in the SEBI Master Circular.

Arrangers to the Issue

There are no arrangers to the Issue.

Credit Rating

The NCDs proposed to be issued under this Issue have been rated "ACUITE BBB", by Acuité Ratings & Research Limited ("Acuité Ratings") for an amount up to ₹15,000 lakhs, vide its letter dated June 11, 2024 and press release for rating rationale dated June 11, 2024. The rating of NCDs by Acuité Ratings indicates that the instruments with

this rating are considered to have moderate degree of safety regarding timely servicing of financial obligations and carry moderate credit risk. The rating provided by Acuité Ratings may be suspended, withdrawn or revised at any time by the assigning rating agency and should be evaluated independently of any other rating. This rating is not a recommendation to buy, sell or hold securities. For the rationale for the ratings, see Annexure II to this Draft Prospectus.

The NCDs have been rated "IND BBB-/Stable", by India Ratings & Research Private Limited ("India Ratings") for an amount up to ₹ 15,000 lakhs, vide its letter dated April 08, 2024. The rating of NCDs by India Ratings indicates that instruments with this rating are considered to have moderate degree of safety regarding timely servicing of financial obligations and carry moderate credit risk. The rating provided by India Ratings may be suspended, withdrawn or revised at any time by the assigning rating agency and should be evaluated independently of any other rating. This rating is not a recommendation to buy, sell or hold securities. For the rationale for the ratings, see Annexure II to this Draft Prospectus.

Consents

The written consents of Directors of our Company, Company Secretary and Compliance Officer, Chief Financial Officer, Chief Executive Officer, our Statutory Auditor, the Legal Counsel to the Issue, the Lead Manager, the Registrar to the Issue, Public Issue Account Bank, Sponsor Bank, Refund Bank, Credit Rating Agencies, CRISIL Limited, the Banker to our Company, the Debenture Trustee, and the Syndicate Member to act in their respective capacities, will be filed along with a copy of this Draft Prospectus with the RoC as required under Section 26 of the Companies Act, 2013 and such consents have not been withdrawn up to the time of delivery of this Draft Prospectus with RoC.

Utilisation of Issue proceeds

For details on utilisation of Issue proceeds please refer to the chapter titled "Objects of the Issue" on page 91 of this Draft Prospectus.

Underwriting

This Issue will not be underwritten.

Designated Intermediaries

Self-Certified Syndicate Banks

The list of banks that have been notified by SEBI to act as the SCSBs for the ASBA and UPI Mechanism process is provided on the website of SEBI at http://www.sebi.gov.in/sebiweb/other/OtherAction.do?doRecognised=yes and https://sebi.gov.in/sebiweb/other/OtherAction.do?doRecognisedFpi=yes&intmId=40 respectively as updated from time to time. For a list of branches of the SCSBs named by the respective SCSBs to receive the ASBA Forms and UPI Mechanism through app/web interface from the Designated Intermediaries, refer to the above-mentioned link

In relation to Bids submitted under the ASBA process to a member of the Syndicate, the list of branches of the SCSBs at the Specified Locations named by the respective SCSBs to receive deposits of the ASBA Forms from the members of the Syndicate is available on the website of SEBI http://www.sebi.gov.in/sebiweb/other/OtherAction.do?doRecognised=yes and updated from time to time. For more information on such branches collecting Bid cum Application Forms from the Syndicate at Specified Locations, see the website of SEBI at http://www.sebi.gov.in/sebiweb/other/OtherAction.do?doRecognised=yes.

Syndicate SCSB Branches

In relation to Applications submitted to a member of the Syndicate, the list of branches of the SCSBs at the Specified Locations named by the respective SCSBs to receive deposits of ASBA Forms and Application Forms where investors have opted for payment via the UPI Mechanism, from the members of the Syndicate is available on the website of the SEBI (http://www.sebi.gov.in/sebiweb/other/OtherAction.do?doRecognised=yes) and updated from time to time or any such other website as may be prescribed by SEBI from time to time. For more information on such branches collecting Application Forms from the Syndicate at Specified Locations, see the website of the SEBI http://www.sebi.gov.in/sebiweb/other/OtherAction.do?doRecognised=yes as updated from time to time or any such other website as may be prescribed by SEBI from time to time.

SCSBs eligible as issuer banks for UPI Mechanism and eligible mobile applications

The list of SCSBs through which Bids can be submitted by RIIs using the UPI Mechanism, including details such as the eligible Mobile Apps and UPI handle which can be used for such Bids, is available on the website of the SEBI at https://www.sebi.gov.in/sebiweb/other/OtherAction.do?doRecognisedFpi=yes&intmId=40, which may be updated from time to time or at such other website as may be prescribed by SEBI from time to time.

RTAs / CDPs

The list of the RTAs and CDPs, eligible to accept Applications in the Issue, including details such as postal address, telephone number and email address, are provided on the websites of the BSE at http://www.bseindia.com/Static/Markets/PublicIssues/RtaDp.aspx?expandable=6 for RTAs and CDPs, as updated from time to time.

Broker Centers/Designated CDP Locations/Designated RTA Locations

In accordance with SEBI Circular No. CIR/CFD/14/2012 dated October 4, 2012 and CIR/CFD/POLICYCELL/11/2015 dated November 10, 2015, Applicants can submit the Application Forms with the Registered Brokers at the Broker Centers, CDPs at the Designated CDP Locations or the RTAs at the Designated RTA Locations, respective lists of which, including details such as address and telephone number, are available at the website of the Stock Exchange at www.bseindia.com. The list of branches of the SCSBs at the Broker Centers, named by the respective SCSBs to receive deposits of the Application Forms from the Registered Brokers will be available on the website of the SEBI (www.sebi.gov.in) and updated from time to time.

Issue Programme:

ISSUE OPENING DATE	AS SPECIFIED IN THE PROSPECTUS
ISSUE CLOSING DATE	AS SPECIFIED IN THE PROSPECTUS *
PAY IN DATE	Application Date. The entire Application Amount is payable on
	Application
DEEMED DATE OF ALLOTMENT	The date on which the Board of Directors or the Debenture
	Committee thereof authorised by the Board approves the Allotment
	of the NCDs for the Issue or such date as may be determined by the
	Board of Directors/ Committee authorised by the Board thereof and
	notified to the Designated Stock Exchange. The actual Allotment of
	NCDs may take place on a date other than the Deemed Date of
	Allotment. All benefits relating to the NCDs including interest on
	NCDs shall be available to the Debenture Holders from the Deemed
	Date of Allotment.

^{*} The Issue shall remain open for subscription on Working Days from 10:00 a.m. to 5:00 p.m. (Indian Standard Time) during the period indicated in the Prospectus, except that this Issue may close on such earlier date or extended date (subject to minimum period of three Working Days) and a maximum period of ten Working Days from the date of opening of the Issue and subject to not exceeding thirty days from filing the Prospectus with ROC, as may be decided by the Board or Debenture Committee of the Board thereof subject to compliance with Regulation 33A of the SEBI NCS Regulations. In the event of such early closure or extension of the Issue, our Company shall ensure that notice of the same is provided to the prospective investors through advertisement in all the newspapers in which pre-issue advertisement for opening of this Issue has been given on or before such earlier or initial date of closure.

Applications Forms for the Issue will be accepted only from 10:00 a.m. to 5:00 p.m. (Indian Standard Time) or such extended time as may be permitted by the Stock Exchange, on Working Days during the Issue Period. On the Issue Closing Date, the Application Forms will be accepted only between 10:00 a.m. to 3:00 p.m. and uploaded until 5:00 p.m. (Indian Standard Time) or such extended time as may be permitted by the Stock Exchange.

Further, pending mandate requests for bids placed on the last day of bidding will be validated by 5:00 p.m. (Indian Standard Time) on one Working Day after the Issue Closing Date. For further details please refer to the chapter titled "Issue Related Information" on page 158 of this Draft Prospectus. Application Forms for the Issue will be accepted only from 10.00 a.m. and 5.00 p.m. (Indian Standard Time) ("Bidding Period") during the Issue Period as mentioned above on all days between Monday and Friday (both inclusive barring public holiday)(a) by the Designated Intermediaries at the Bidding Centres, or (b) by the SCSBs directly at the Designated Branches of the SCSBs. Additionally, an Investor may also submit the Application Form, through the app or web interface of the Stock Exchange. On the Issue Closing Date Application Forms will be accepted only between 10:00 a.m. to 3:00 p.m. and uploaded until 5:00 p.m. (Indian Standard Time) or such extended time as may be permitted by Stock Exchange. It is clarified that the Applications not uploaded on the Stock Exchange Platform would be rejected. Further, pending mandate requests for bids placed on the last day of bidding will be validated by 5:00 p.m. (Indian Standard Time) on one Working Day post the Issue Closing Date.

Due to limitation of time available for uploading the Applications on the Issue Closing Date, Applicants are advised to submit their Application Forms one day prior to the Issue Closing Date and, no later than 3:00 p.m. (Indian Standard Time) on the Issue Closing Date. Applicants are cautioned that in the event a large number of Applications are received on the Issue Closing Date, there may be some Applications which are not uploaded due to lack of sufficient time to upload.

Such Applications that cannot be uploaded will not be considered for allocation under the Issue. Application Forms will only be accepted on Working Days during the Issue Period. Neither our Company, nor the Lead Manager, or Trading Members of the Stock Exchange are liable for any failure in uploading the Applications due to failures in any software/hardware systems or otherwise. Please note that the Basis of Allotment under the Issue will be on the basis of date of upload of each application into the electronic book of the Stock Exchange in accordance with the SEBI Master Circular. However, from the date of oversubscription, and thereafter the allotments will be made to the applicants on proportionate basis.

CAPITAL STRUCTURE

1. Details of share capital

The share capital of our Company as at date of this Draft Prospectus is set forth below:

Particulars	Amount in ₹
Authorised Share Capital	
25,00,00,000 Equity Shares of ₹10 each	2,50,00,00,000
Total Authorised Share Capitals	2,50,00,00,000
Issued, subscribed and paid-up share capital	
20,54,00,857 Equity Shares of ₹10 each	2,05,40,08,570
Total Issued, subscribed and paid-up share capital	2,05,40,08,570

Details of change in authorised share capital of our Company as at the last quarter ended, for the last three financial years preceding the date of this Draft Prospectus is set forth below:

Date of approval	Authorised Capital (in ₹)	Share	Particulars	
August 31,	1,15,00,00,000		Authorised Share Capital was increase from ₹ 75,00,00,000 divided into	
2021 (AGM)			7,50,00,000 Equity Shares of ₹ 10 each to ₹ 1,15,00,00,000 divided into	
			11,50,00,000 Equity Shares of ₹ 10 each.	
June 23,	1,75,00,00,000		Authorized Share Capital was increased from ₹1,15,00,00,000 divided into	
2022 (EGM)			11,50,00,000 Equity Shares of ₹10 each to ₹1,75,00,00,000 divided into	
			17,50,00,000 Equity Shares of ₹10 each.	
December 9,	2,50,00,00,000		Authorized Share Capital was increased from ₹ 1,75,00,00,000 divided into	
2022 (EGM)			17,50,00,000 Equity Shares of ₹ 10 each to ₹ 2,50,00,00,000 divided into	
			25,00,00,000 Equity Shares of ₹ 10 each.	

Details of Equity Share capital history of our Company in the last three financial years and current financial year preceding the date of this Draft Prospectus is set forth below:

Date of Allotment	No. of Equity Shares	Face Valu e (in ₹)	Issue Price (in ₹)	Consider ation (Cash, other than cash etc.)	Nature of Allotment	Cumulative No. of Equity Shares	Cumulative Equity Share Capital (in ₹)	Cumulative Equity Share Premium (in ₹)
September 13, 2021	4,04,46,900	10	12.50	Cash	Preferential Allotment ¹	10,83,75,128	1,08,37,51,280	21,71,34,811.25
March 31, 2022	65,00,000	10	13.50	Cash	Private Placement ²	11,48,75,128	1,14,87,51,280	23,98,84,811.25
July 13, 2022	57,43,750	10	-	Other than Cash	Bonus Issue ³	12,06,18,878	1,20,61,88,780	18,24,47,311.25
December 19, 2022	6,61,09,200	10	12.50	Cash	Private Placement ⁴	18,67,28,078	1,86,72,80,780	34,77,20,311.25
May 31, 2023	1,86,72,779	10	-	Other than Cash	Bonus Issue ⁵	20,54,00,857	2,05,40,08,570	129,867,522.00
	Total					20,54,00,857	2,05,40,08,570	129,867,522.00

1. Preferential Allotment of 4,04,46,900 Equity Shares made to the following 186 allottees, as enlisted in the return of allotment filed:

Sr. No.	Name of Allottees	No. of equity shares allotted
1.	Panampuzha Ouseph Avirachan	50,000
2.	Jayan Kidangayathu Puthukayil George	50,000
3.	Kadiyappilla Abdulrahiman	80,000
4.	V P Unnikrishnan	50,000
5.	Karayil Dharmapalan Ashok	3,50,000
6.	Keerthi Ashok	1,00,000

7. Elizabeth Mooney 5,000 8. Shinny Mathew 1,20,000 9. Nikhil John 1,00,000 10. Sosumma 2,00,000 11. Joseph AA 50,000 12. Neclam Madhavan 50,000 13. Prathapachandran Nair 1,00,000 14. Vithya Pallikudiyil 3,75,000 15. Smita Jose Akkara 1,00,000 16. Josan PD 50,000 17. Martin P. Joseph 2,00,000 18. Johny K J 3,50,000 19. Sivadas K R 3,00,000 20. Salim A A 1,00,000 21. Joseph Gerald 50,000 22. Linett David V 50,000 23. Thomas Cherian 1,00,000 24. Aj Paul 50,000 25. Abraham A V 50,000 26. Jiby George 50,000 27. Edward George 50,000 28. <t< th=""><th>Sr. No.</th><th>Name of Allottees</th><th>No. of equity shares allotted</th></t<>	Sr. No.	Name of Allottees	No. of equity shares allotted
9. Nikhil John 1.00,000 10. Sosamma 2,00,000 11. Joseph A A 50,000 12. Neclam Madhavam 50,000 13. Perthapachandran Nair 1,00,000 14. Vithya Pallikudiyil 3,75,000 15. Smitha Jose Akkara 1,00,000 16. Josan PD 50,000 17. Martin P. Joseph 2,00,000 18. Johny K J 3,50,000 19. Sivadas R R 30,000 20. Salim A A 1,00,000 21. Joseph Gerald 50,000 22. Linet David V 50,000 23. Thomas Cherian 1,00,000 24. Aji Paul 50,000 25. Abraham A V 50,000 26. Jiby George 50,000 27. Edward George 50,000 28. George Antony 1,00,000 29. Anoop Chrittilaphij Xavier 3,00,00 30. </td <td></td> <td></td> <td>• •</td>			• •
10. Sosamma	8.	Shinny Mathew	1,20,000
11. Joseph A A 50,000 12. Neelan Madhavan 50,000 13. Prathapachandran Nair 1,00,000 14. Vithya Pallikudiyii 3,75,000 15. Smitha Jose Akkara 1,00,000 16. Josan PD 50,000 17. Martin P. Joseph 2,00,000 18. Johny K J 3,50,000 19. Sivadas K R 50,000 20. Salim A A 1,00,000 21. Joseph Gerald 50,000 22. Linett David V 50,000 23. Thomas Cherian 1,00,000 24. Aji Paul 50,000 25. Abraham A V 50,000 26. Jiby George 50,000 27. Edward George 50,000 28. George Antony 1,00,000 30. Steffy Rose M S 50,000 31. Amala Davis 50,000 32. George Joseph 1,00,000 33.	9.	Nikhil John	1,00,000
12. Neelan Madhavan 50,000 13. Prathapachandran Nair 1,00,000 14. Vithya Pallikudiyll 3,75,000 15. Smitha Jose Akkara 1,00,000 16. Josan PD 50,000 17. Martin P. Joseph 2,20,000 18. Johny K.J 3,50,000 19. Sivadas K.R 50,000 20. Sahim A.A 1,00,000 21. Joseph Gerald 50,000 22. Linett David V 50,000 23. Thomas Cherian 1,00,000 24. Aji Paul 50,000 25. Abraham A.V 50,000 26. Jiby George 50,000 27. Edward George 50,000 28. George Antony 1,00,000 29. Annoop Chittilappily Xavier 3,00,000 30. Steffy Rose M.S 50,000 31. Amala Davis 50,000 32. George Joseph 1,00,000 33. George N and Lilly George 50,000 34. Suja Tomy 50,000 35. Lal P.P 80,000 36. Deepthy 50,000 37. Baburajan A.V 1,00,000 38. Priya Shaji 50,000 39. P. C. Anto 50,000 30. Steffy Rose M.S 50,000 31. Amala Davis 50,000 32. George N and Lilly George 50,000 34. Suja Tomy 50,000 35. Lal P.P 80,000 36. Deepthy 50,000 37. Baburajan A.V 1,00,000 38. Priya Shaji 50,000 39. P. C. Anto 50,000 40. Benny Chakko 50,000 41. Francis P.C 50,000 42. K.R. Poulose 50,000 43. Mathew N.T 50,000 44. Jose C.D 50,000 45. Priya Sebastian 80,000 46. Suresh K.V 50,000 47. K. Josekutty 50,000 48. Chandran K.P 50,000 49. A.K. Sujasha 50,000 50. Tomy Joseph 50,000 50. Tomy Joseph 50,000 50. Tomy Joseph 50,000 50. Cyriac Joseph 50,000 60. Cyriac Joseph 50,000 61. An Jimmy 1,00,000 62. E.J. Xavier and Annamuma Xavier 60,000 61. An Jimmy 1,00,000 62. E.J. Xavier and Annamuma Xavier 60,000	10.	Sosamma	2,00,000
13. Prathapachandran Nair 1,00,000 14. Vithya Pallikudiyil 3,75,000 15. Smitha Jose Akkara 1,00,000 16. Josan PD 50,000 17. Martin P. Joseph 2,00,000 18. Johny K.J 3,50,000 19. Sivadas K.R 50,000 20. Salim A.A 1,00,000 21. Joseph Gerald 50,000 22. Linet David V 50,000 23. Thomas Cherian 1,00,000 24. Aji Paul 50,000 25. Abraham A.V 50,000 26. Jiby George 50,000 27. Edward George 50,000 28. George Antony 1,00,000 29. Anoop Chittilapily Xavier 3,00,000 30. Sterfy Rose M.S 50,000 31. Amala Davis 50,000 32. George Joseph 1,00,000 33. George Isseph 1,00,000	11.	Joseph A A	50,000
13. Prathapachandran Nair 1,00,000 14. Vithya Pallikudiyil 3,75,000 15. Smitha Jose Akkara 1,00,000 16. Josan PD 50,000 17. Martin P. Joseph 2,00,000 18. Johny K.J 3,50,000 19. Sivadas K.R 50,000 20. Salim A.A 1,00,000 21. Joseph Gerald 50,000 22. Linet David V 50,000 23. Thomas Cherian 1,00,000 24. Aji Paul 50,000 25. Abraham A.V 50,000 26. Jiby George 50,000 27. Edward George 50,000 28. George Antony 1,00,000 29. Anoop Chittilapily Xavier 3,00,000 30. Sterfy Rose M.S 50,000 31. Amala Davis 50,000 32. George Joseph 1,00,000 33. George Isseph 1,00,000	12.	Neelan Madhavan	50,000
14. Vithya Pallikudiyil 3,75,000 15. Smitha Jose Akkara 1,00,000 16. Josan PD 50,000 17. Martin P. Joseph 2,00,000 18. Johny K J 3,50,000 19. Sivadas K R 50,000 20. Salim A A 1,00,000 21. Joseph Gerald 50,000 22. Linet David V 50,000 23. Thomas Cherian 1,00,000 24. Aji Paul 50,000 25. Abraham A V 50,000 26. Jiby George 50,000 27. Edward George 50,000 28. George Antony 1,00,000 29. Anoop Chittilappily Xavier 3,00,000 30. Steff Nose M S 50,000 31. Armala Davis 50,000 32. George Joseph 1,00,000 33. George N A and Lilly George 50,000 34. Suja Tomy 50,000	13.	Prathapachandran Nair	
16. Josan PD 50,000 17. Martin P. Joseph 2,00,000 18. Johny K J 3,50,000 19. Sivadas K R 50,000 20. Salim A A 1,00,000 21. Joseph Gerald 50,000 22. Linett David V 50,000 23. Thomas Cherian 1,00,000 24. Aji Paul 50,000 25. Abraham A V 50,000 26. Jiby George 50,000 27. Edward George 50,000 28. George Antony 1,00,000 29. Anoop Chitilappily Xavier 3,00,000 30. Steffy Rose M S 50,000 31. Amala Davis 50,000 32. George Joseph 1,00,000 33. George Joseph 1,00,000 34. Suja Tomy 50,000 35. Lal P P 80,000 36. Deepthy 50,000 37. Baburajan A V<	14.		3,75,000
17. Martin P, Joseph 2,00,000 18. Johny K J 3,50,000 19. Sivadas K R 50,000 20. Salim A A 1,00,000 21. Joseph Gerald 50,000 22. Linett David V 50,000 23. Thomas Cherian 1,00,000 24. Aji Paul 50,000 25. Abraham A V 50,000 26. Jiby George 50,000 27. Edward George 50,000 28. George Antony 1,00,000 30. Sterfty Rose M S 50,000 31. Amala Davis 50,000 32. George Antony 1,00,000 33. George Ioseph 1,00,000 34. Amala Davis 50,000 35. Lal P 80,000 34. Suja Tomy 50,000 35. Lal P P 80,000 36. Deephy 50,000 37. Baburajan A V 1,	15.	Smitha Jose Akkara	1,00,000
18. Johny K J \$5,000 19. Sivadas K R \$5,000 20. Salim A A \$1,00,000 21. Joseph Gerald \$5,000 22. Linett David V \$50,000 23. Thomas Cherian \$1,00,000 24. Aji Paul \$50,000 25. Abraham A V \$50,000 26. Jiby George \$50,000 27. Edward George \$50,000 28. George Antony \$1,00,000 29. Anoop Chittilappily Xavier \$0,000 30. Steffy Rose MS \$50,000 31. Amala Davis \$50,000 32. George Joseph \$10,000 33. George Soeph Soeph \$10,000 34. Suja Tomy \$0,000 35. Lal P \$80,000 34. Suja Tomy \$0,000 35. Lal P \$80,000 36. Deepthy \$0,000 37. Baburajan A V <td>16.</td> <td>Josan PD</td> <td>50,000</td>	16.	Josan PD	50,000
19. Sivadas K R 1,00,000 20. Salim A A 1,00,000 21. Joseph Gerald 50,000 22. Linett David V 50,000 23. Thomas Cherian 1,00,000 24. Aji Paul 50,000 25. Abraham A V 50,000 26. Jiby George 50,000 27. Edward George 50,000 28. George Antony 1,00,000 29. Anoop Chittilappily Xavier 3,00,000 30. Steffy Rose M S 50,000 31. Amala Davis 50,000 32. George Joseph 1,00,000 33. George Joseph 50,000 34. Suja Tomy 50,000 35. Lal P P 80,000 36. Deepthy 50,000 37. Baburajan A V 1,00,000 38. Priya Shaji 50,000 39. P C Anto 50,000 40. Benny Chakko </td <td>17.</td> <td>Martin P. Joseph</td> <td>2,00,000</td>	17.	Martin P. Joseph	2,00,000
19. Sivadas K R 1,00,000 20. Salim A A 1,00,000 21. Joseph Gerald 50,000 22. Linett David V 50,000 23. Thomas Cherian 1,00,000 24. Aji Paul 50,000 25. Abraham A V 50,000 26. Jiby George 50,000 27. Edward George 50,000 28. George Antony 1,00,000 29. Anoop Chittilappily Xavier 3,00,000 30. Steffy Rose M S 50,000 31. Amala Davis 50,000 32. George Joseph 1,00,000 33. George N A and Lilly George 50,000 34. Suja Tomy 50,000 35. Lal P P 80,000 36. Deepthy 50,000 37. Baburajan A V 1,00,000 38. Priya Shaji 50,000 39. P C Anto 50,000 40. Be	18.	Johny K J	3,50,000
1.1 Joseph Gerald 50,000 22. Linett David V 50,000 23. Thomas Cherian 1,00,000 24. Aji Paul 50,000 25. Abraham A V 50,000 26. Jiby George 50,000 27. Edward George 50,000 28. George Antony 1,00,000 29. Anoop Chittilappily Xavier 3,00,000 30. Steffy Rose M S 50,000 31. Anala Davis 50,000 32. George Joseph 1,00,000 33. George A and Lilly George 50,000 34. Suja Tomy 50,000 34. Suja Tomy 50,000 35. Lal P P 80,000 36. Deepthy 50,000 37. Baburajan A V 1,00,000 38. Priya Shaji 50,000 39. P C Anto 50,000 40. Benny Chakko 50,000 41. Francis	19.		
1.1 Joseph Gerald 50,000 22. Linett David V 50,000 23. Thomas Cherian 1,00,000 24. Aji Paul 50,000 25. Abraham A V 50,000 26. Jiby George 50,000 27. Edward George 50,000 28. George Antony 1,00,000 29. Anoop Chittilappily Xavier 3,00,000 30. Steffy Rose M S 50,000 31. Anala Davis 50,000 32. George Joseph 1,00,000 33. George A and Lilly George 50,000 34. Suja Tomy 50,000 34. Suja Tomy 50,000 35. Lal P P 80,000 36. Deepthy 50,000 37. Baburajan A V 1,00,000 38. Priya Shaji 50,000 39. P C Anto 50,000 40. Benny Chakko 50,000 41. Francis	20.	Salim A A	1,00,000
22. Linett David V 50,000 23. Thomas Cherian 1,00,000 24. Aji Paul 50,000 25. Abraham A V 50,000 26. Jiby George 50,000 27. Edward George 50,000 28. George Antony 1,00,000 29. Anoop Chittilappily Xavier 3,00,000 30. Stefty Rose M S 50,000 31. Amala Davis 50,000 32. George Joseph 1,00,000 33. George Joseph 1,00,000 34. Suja Tomy 50,000 35. Lal P P 80,000 36. Deepthy 50,000 37. Baburajan A V 1,00,000 38. Priya Shaji 50,000 39. P C Anto 50,000 40. Benny Chakko 50,000 41. Francis P C 50,000 42. K R Poulose 50,000 43. Mathew N T	21.		
23. Thomas Cherian 1,00,000 24. Aji Paul 50,000 25. Abraham A V 50,000 26. Jiby George 50,000 27. Edward George 50,000 28. George Antony 1,00,000 29. Anoop Chittilappily Xavier 3,00,000 30. Steffy Rose M S 50,000 31. Amala Davis 50,000 32. George Joseph 1,00,000 33. George Joseph 1,00,000 34. Suja Tomy 50,000 34. Suja Tomy 50,000 35. Lal P P 80,000 36. Deepthy 50,000 37. Baburajan A V 1,00,000 38. Priya Shaji 50,000 39. P C Anto 50,000 40. Benny Chakko 50,000 41. Fracis P C 50,000 42. K R Poulose 50,000 45. Priya Sebastian	22.		50,000
24. Aji Paul 50,000 25. Abraham A V 50,000 26. Jiby George 50,000 27. Edward George 50,000 28. George Antony 1,00,000 29. Anoop Chittilappily Xavier 3,00,000 30. Steffy Rose M S 50,000 31. Amala Davis 50,000 32. George Joseph 1,00,000 33. George Joseph 50,000 34. Suja Tomy 50,000 35. Lal P P 80,000 36. Deepthy 50,000 37. Baburajan A V 1,00,000 38. Priya Shaji 50,000 39. P C Anto 50,000 40. Benny Chakko 50,000 41. Francis P C 50,000 42. K R Poulose 50,000 43. Mathew N T 50,000 44. Jose C D 50,000 45. Priya Sebastian <t< td=""><td>23.</td><td>Thomas Cherian</td><td>1,00,000</td></t<>	23.	Thomas Cherian	1,00,000
25. Abraham A V 50,000 26. Jiby George 50,000 27. Edward George 50,000 28. George Antony 1,00,000 29. Anoop Chittilappily Xavier 300,000 30. Steffy Rose M S 50,000 31. Amala Davis 50,000 32. George Joseph 1,00,000 34. Suja Tomy 50,000 35. Lal P P 80,000 36. Deepthy 50,000 37. Baburajan A V 1,00,000 38. Priya Shaji 50,000 39. PC Anto 50,000 40. Benny Chakko 50,000 41. Francis P C 50,000 42. K R Poulose 50,000 43. Mathew N T 50,000 44. Jose C D 50,000 45. Priya Sebastian 80,000 46. Suresh K V 50,000 47. K Josekutty	24.	Aji Paul	
77. Edward George 50,000 28. George Antony 1,00,000 29. Anoop Chittilappily Xavier 30,000 30. Steffy Rose M S 50,000 31. Amala Davis 50,000 32. George Joseph 1,00,000 33. George N A and Lilly George 50,000 34. Suja Tomy 50,000 35. Lal P P 80,000 36. Deepthy 50,000 37. Baburajan A V 1,00,000 38. Priya Shaji 50,000 39. P C Anto 50,000 40. Benny Chakko 50,000 41. Francis P C 50,000 42. K R Poulose 50,000 43. Mathew N T 50,000 44. Jose C D 50,000 45. Priya Sebastian 80,000 46. Suresh K V 50,000 47. K Josekutty 50,000 48. Chandran K P<	25.	Abraham A V	50,000
77. Edward George 50,000 28. George Antony 1,00,000 29. Anoop Chittilappily Xavier 30,000 30. Steffy Rose M S 50,000 31. Amala Davis 50,000 32. George Joseph 1,00,000 33. George N A and Lilly George 50,000 34. Suja Tomy 50,000 35. Lal P P 80,000 36. Deepthy 50,000 37. Baburajan A V 1,00,000 38. Priya Shaji 50,000 39. P C Anto 50,000 40. Benny Chakko 50,000 41. Francis P C 50,000 42. K R Poulose 50,000 43. Mathew N T 50,000 44. Jose C D 50,000 45. Priya Sebastian 80,000 46. Suresh K V 50,000 47. K Josekutty 50,000 48. Chandran K P<	26.	Jiby George	
28. George Antony 1,00,000 29. Anoop Chittilappily Xavier 3,00,000 30. Steffy Rose M S 50,000 31. Amala Davis 50,000 32. George Joseph 1,00,000 33. George N A and Lilly George 50,000 34. Suja Tomy 50,000 35. Lal P P 80,000 36. Deepthy 50,000 37. Baburajan A V 1,00,000 38. Priya Shaji 50,000 40. Benny Chakko 50,000 41. Francis P C 50,000 42. K R Poulose 50,000 43. Mathew N T 50,000 44. Jose C D 50,000 45. Priya Sebastian 80,000 46. Suresh K V 50,000 47. K Josekutty 50,000 48. Chandran K P 50,000 49. A K Sujatha 50,000 50. Tomy Jose	27.		
29. Anoop Chittilappily Xavier 3,00,000 30. Steffy Rose M S 50,000 31. Amala Davis 50,000 32. George Joseph 1,00,000 33. George N A and Lilly George 50,000 34. Suja Tomy 50,000 35. Lal P P 80,000 36. Deepthy 50,000 37. Baburajan A V 1,00,000 38. Priya Shaji 50,000 39. P C Anto 50,000 40. Benny Chakko 50,000 41. Francis P C 50,000 42. K R Poulose 50,000 43. Mathew N T 50,000 44. Jose C D 50,000 45. Priya Sebastian 80,000 46. Suresh K V 50,000 47. K Josekutty 50,000 48. Chandran K P 50,000 50. Tomy Joseph 50,000 51. Calvin Jose Chakramakkil 50,000 52. T R Thilakan 50,000 </td <td>28.</td> <td></td> <td></td>	28.		
30. Steffy Rose M S 50,000 31. Amala Davis 50,000 32. George Joseph 1,00,000 33. George N A and Lilly George 50,000 34. Suja Tomy 50,000 35. Lal P P 80,000 36. Deepthy 50,000 37. Baburajan A V 1,00,000 38. Priya Shaji 50,000 40. Benny Chakko 50,000 40. Benny Chakko 50,000 41. Francis P C 50,000 42. K R Poulose 50,000 43. Mathew N T 50,000 44. Jose C D 50,000 45. Priya Sebastian 80,000 46. Suresh K V 50,000 47. K Josekutty 50,000 48. Chandran K P 50,000 49. A K Sujatha 50,000 50. Tomy Joseph 50,000 51. Calvin Jose Chakramakkil 50,000 52. T R Thilakan 50,000	29.		
31. Amala Davis 50,000 32. George Joseph 1,00,000 33. George N A and Lilly George 50,000 34. Suja Tomy 50,000 35. Lal P P 80,000 36. Deepthy 50,000 37. Baburajan A V 1,00,000 38. Priya Shaji 50,000 39. P C Anto 50,000 40. Benny Chakko 50,000 41. Francis P C 50,000 42. K R Poulose 50,000 43. Mathew N T 50,000 44. Jose C D 50,000 45. Priya Sebastian 80,000 46. Suresh K V 50,000 47. K Josekutty 50,000 48. Chandran K P 50,000 49. A K Sujaha 50,000 50. Tomy Joseph 50,000 51. Calvin Jose Chakramakkil 50,000 52. T R Thilakan 50,000 53. Deepa Kenvin 50,000 <tr< td=""><td></td><td></td><td></td></tr<>			
33. George N A and Lilly George 50,000 34. Suja Tomy 50,000 35. Lal P P 80,000 36. Deepthy 50,000 37. Baburajan A V 1,00,000 38. Priya Shaji 50,000 40. Benny Chakko 50,000 41. Francis P C 50,000 42. K R Poulose 50,000 43. Mathew N T 50,000 44. Jose C D 50,000 45. Priya Sebastian 80,000 46. Suresh K V 50,000 47. K Josekutty 50,000 48. Chandran K P 50,000 48. Chandran K P 50,000 49. A K Sujatha 50,000 50. Tomy Joseph 50,000 51. Calvin Jose Chakramakkil 50,000 52. T R Thilakan 50,000 54. Muraleedharan K V 50,000 55. A A Thempi	31.	Amala Davis	
33. George N A and Lilly George 50,000 34. Suja Tomy 50,000 35. Lal P P 80,000 36. Deepthy 50,000 37. Baburajan A V 1,00,000 38. Priya Shaji 50,000 40. Benny Chakko 50,000 41. Francis P C 50,000 42. K R Poulose 50,000 43. Mathew N T 50,000 44. Jose C D 50,000 45. Priya Sebastian 80,000 46. Suresh K V 50,000 47. K Josekutty 50,000 48. Chandran K P 50,000 48. Chandran K P 50,000 49. A K Sujatha 50,000 50. Tomy Joseph 50,000 51. Calvin Jose Chakramakkil 50,000 52. T R Thilakan 50,000 54. Muraleedharan K V 50,000 55. A A Thempi		George Joseph	
34. Suja Tomy 50,000 35. Lal P P 80,000 36. Deepthy 50,000 37. Baburajan A V 1,00,000 38. Priya Shaji 50,000 39. P C Anto 50,000 40. Benny Chakko 50,000 41. Francis P C 50,000 42. K R Poulose 50,000 43. Mathew N T 50,000 44. Jose C D 50,000 45. Priya Sebastian 80,000 46. Suresh K V 50,000 47. K Josekutty 50,000 48. Chandran K P 50,000 49. A K Sujatha 50,000 50. Tomy Joseph 50,000 51. Calvin Jose Chakramakkil 50,000 52. T R Thilakan 50,000 53. Deepa Kenvin 50,000 55. A A Thempi 50,000 56. K T Varghese 52,000			
35. Lal P P 80,000 36. Deepthy 50,000 37. Baburajan A V 1,00,000 38. Priya Shaji 50,000 39. P C Anto 50,000 40. Benny Chakko 50,000 41. Francis P C 50,000 42. K R Poulose 50,000 43. Mathew N T 50,000 44. Jose C D 50,000 45. Priya Sebastian 80,000 46. Suresh K V 50,000 47. K Josekutty 50,000 48. Chandran K P 50,000 49. A K Sujatha 50,000 50. Tomy Joseph 50,000 51. Calvin Jose Chakramakkil 50,000 52. T R Thilakan 50,000 53. Deepa Kenvin 50,000 54. Muraleedharan K V 50,000 55. A A Thempi 50,000 56. K T Varghese 52,00	34.	Suja Tomy	50,000
37. Baburajan A V 1,00,000 38. Priya Shaji 50,000 39. P C Anto 50,000 40. Benny Chakko 50,000 41. Francis P C 50,000 42. K R Poulose 50,000 43. Mathew N T 50,000 44. Jose C D 50,000 45. Priya Sebastian 80,000 46. Suresh K V 50,000 47. K Josekutty 50,000 48. Chandran K P 50,000 49. A K Sujatha 50,000 50. Tomy Joseph 50,000 51. Calvin Jose Chakramakkil 50,000 52. T R Thilakan 50,000 53. Deepa Kenvin 50,000 54. Muraleedharan K V 50,000 55. A A Thempi 50,000 56. K T Varghese 52,000 57. Tony Kannath Jose 50,000 59. Eldho Roy 1,00,000 60. Cyriac Joseph 50,000			
38. Priya Shaji 50,000 39. P C Anto 50,000 40. Benny Chakko 50,000 41. Francis P C 50,000 42. K R Poulose 50,000 43. Mathew N T 50,000 44. Jose C D 50,000 45. Priya Sebastian 80,000 46. Suresh K V 50,000 47. K Josekutty 50,000 48. Chandran K P 50,000 49. A K Sujatha 50,000 50. Tomy Joseph 50,000 51. Calvin Jose Chakramakkil 50,000 52. T R Thilakan 50,000 53. Deepa Kenvin 50,000 54. Muraleedharan K V 50,000 55. A A Thempi 50,000 56. K T Varghese 52,000 57. Tony Kannath Jose 50,000 59. Eldho Roy 1,00,000 60. Cyriac Joseph 50,000 61. Anu Jimmy 1,00,000 <t< td=""><td>36.</td><td>Deepthy</td><td>50,000</td></t<>	36.	Deepthy	50,000
38. Priya Shaji 50,000 39. P C Anto 50,000 40. Benny Chakko 50,000 41. Francis P C 50,000 42. K R Poulose 50,000 43. Mathew N T 50,000 44. Jose C D 50,000 45. Priya Sebastian 80,000 46. Suresh K V 50,000 47. K Josekutty 50,000 48. Chandran K P 50,000 49. A K Sujatha 50,000 50. Tomy Joseph 50,000 51. Calvin Jose Chakramakkil 50,000 52. T R Thilakan 50,000 53. Deepa Kenvin 50,000 54. Muraleedharan K V 50,000 55. A A Thempi 50,000 56. K T Varghese 52,000 57. Tony Kannath Jose 50,000 59. Eldho Roy 1,00,000 60. Cyriac Joseph 50,000 61. Anu Jimmy 1,00,000 <t< td=""><td>37.</td><td>Baburajan A V</td><td>1,00,000</td></t<>	37.	Baburajan A V	1,00,000
40. Benny Chakko 50,000 41. Francis P C 50,000 42. K R Poulose 50,000 43. Mathew N T 50,000 44. Jose C D 50,000 45. Priya Sebastian 80,000 46. Suresh K V 50,000 47. K Josekutty 50,000 48. Chandran K P 50,000 49. A K Sujatha 50,000 50. Tomy Joseph 50,000 51. Calvin Jose Chakramakkil 50,000 52. T R Thilakan 50,000 53. Deepa Kenvin 50,000 54. Muraleedharan K V 50,000 55. A A Thempi 50,000 56. K T Varghese 52,000 57. Tony Kannath Jose 50,000 58. Jestin Jose 50,000 59. Eldho Roy 1,00,000 60. Cyriac Joseph 50,000 61. Anu Jimmy 1,00,000 62. E J Xavier and Annamma Xavier 60,000<	38.	Priya Shaji	50,000
41. Francis P C 50,000 42. K R Poulose 50,000 43. Mathew N T 50,000 44. Jose C D 50,000 45. Priya Sebastian 80,000 46. Suresh K V 50,000 47. K Josekutty 50,000 48. Chandran K P 50,000 49. A K Sujatha 50,000 50. Tomy Joseph 50,000 51. Calvin Jose Chakramakkil 50,000 52. T R Thilakan 50,000 53. Deepa Kenvin 50,000 54. Muraleedharan K V 50,000 55. A A Thempi 50,000 56. K T Varghese 52,000 57. Tony Kannath Jose 50,000 58. Jestin Jose 50,000 59. Eldho Roy 1,00,000 60. Cyriac Joseph 50,000 61. Anu Jimmy 1,00,000 62. E J Xavier and Annamma Xavier 60,000	39.	P C Anto	50,000
42. K R Poulose 50,000 43. Mathew N T 50,000 44. Jose C D 50,000 45. Priya Sebastian 80,000 46. Suresh K V 50,000 47. K Josekutty 50,000 48. Chandran K P 50,000 49. A K Sujatha 50,000 50. Tomy Joseph 50,000 51. Calvin Jose Chakramakkil 50,000 52. T R Thilakan 50,000 53. Deepa Kenvin 50,000 54. Muraleedharan K V 50,000 55. A A Thempi 50,000 55. A A Thempi 50,000 56. K T Varghese 52,000 57. Tony Kannath Jose 50,000 58. Jestin Jose 50,000 59. Eldho Roy 1,00,000 60. Cyriac Joseph 50,000 61. Anu Jimmy 1,00,000 62. E J Xavier and Annamma Xavier 60,000	40.	Benny Chakko	50,000
43. Mathew N T 50,000 44. Jose C D 50,000 45. Priya Sebastian 80,000 46. Suresh K V 50,000 47. K Josekutty 50,000 48. Chandran K P 50,000 49. A K Sujatha 50,000 50. Tomy Joseph 50,000 51. Calvin Jose Chakramakkil 50,000 52. T R Thilakan 50,000 53. Deepa Kenvin 50,000 54. Muraleedharan K V 50,000 55. A A Thempi 50,000 56. K T Varghese 52,000 57. Tony Kannath Jose 50,000 58. Jestin Jose 50,000 59. Eldho Roy 1,00,000 60. Cyriac Joseph 50,000 61. Anu Jimmy 1,00,000 62. E J Xavier and Annamma Xavier 60,000	41.	Francis P C	50,000
44. Jose C D 50,000 45. Priya Sebastian 80,000 46. Suresh K V 50,000 47. K Josekutty 50,000 48. Chandran K P 50,000 49. A K Sujatha 50,000 50. Tomy Joseph 50,000 51. Calvin Jose Chakramakkil 50,000 52. T R Thilakan 50,000 53. Deepa Kenvin 50,000 54. Muraleedharan K V 50,000 55. A A Thempi 50,000 56. K T Varghese 52,000 57. Tony Kannath Jose 50,000 58. Jestin Jose 50,000 59. Eldho Roy 1,00,000 60. Cyriac Joseph 50,000 61. Anu Jimmy 1,00,000 62. E J Xavier and Annamma Xavier 60,000	42.	K R Poulose	50,000
45. Priya Sebastian 80,000 46. Suresh K V 50,000 47. K Josekutty 50,000 48. Chandran K P 50,000 49. A K Sujatha 50,000 50. Tomy Joseph 50,000 51. Calvin Jose Chakramakkil 50,000 52. T R Thilakan 50,000 53. Deepa Kenvin 50,000 54. Muraleedharan K V 50,000 55. A A Thempi 50,000 56. K T Varghese 52,000 57. Tony Kannath Jose 50,000 58. Jestin Jose 50,000 59. Eldho Roy 1,00,000 60. Cyriac Joseph 50,000 61. Anu Jimmy 1,00,000 62. E J Xavier and Annamma Xavier 60,000	43.	Mathew N T	50,000
46. Suresh K V 50,000 47. K Josekutty 50,000 48. Chandran K P 50,000 49. A K Sujatha 50,000 50. Tomy Joseph 50,000 51. Calvin Jose Chakramakkil 50,000 52. T R Thilakan 50,000 53. Deepa Kenvin 50,000 54. Muraleedharan K V 50,000 55. A A Thempi 50,000 56. K T Varghese 52,000 57. Tony Kannath Jose 50,000 58. Jestin Jose 50,000 59. Eldho Roy 1,00,000 60. Cyriac Joseph 50,000 61. Anu Jimmy 1,00,000 62. E J Xavier and Annamma Xavier 60,000	44.	Jose C D	50,000
47. K Josekutty 50,000 48. Chandran K P 50,000 49. A K Sujatha 50,000 50. Tomy Joseph 50,000 51. Calvin Jose Chakramakkil 50,000 52. T R Thilakan 50,000 53. Deepa Kenvin 50,000 54. Muraleedharan K V 50,000 55. A A Thempi 50,000 56. K T Varghese 52,000 57. Tony Kannath Jose 50,000 58. Jestin Jose 50,000 59. Eldho Roy 1,00,000 60. Cyriac Joseph 50,000 61. Anu Jimmy 1,00,000 62. E J Xavier and Annamma Xavier 60,000	45.	Priya Sebastian	80,000
48. Chandran K P 50,000 49. A K Sujatha 50,000 50. Tomy Joseph 50,000 51. Calvin Jose Chakramakkil 50,000 52. T R Thilakan 50,000 53. Deepa Kenvin 50,000 54. Muraleedharan K V 50,000 55. A A Thempi 50,000 56. K T Varghese 52,000 57. Tony Kannath Jose 50,000 58. Jestin Jose 50,000 59. Eldho Roy 1,00,000 60. Cyriac Joseph 50,000 61. Anu Jimmy 1,00,000 62. E J Xavier and Annamma Xavier 60,000	46.	Suresh K V	50,000
49. A K Sujatha 50,000 50. Tomy Joseph 50,000 51. Calvin Jose Chakramakkil 50,000 52. T R Thilakan 50,000 53. Deepa Kenvin 50,000 54. Muraleedharan K V 50,000 55. A A Thempi 50,000 56. K T Varghese 52,000 57. Tony Kannath Jose 50,000 58. Jestin Jose 50,000 59. Eldho Roy 1,00,000 60. Cyriac Joseph 50,000 61. Anu Jimmy 1,00,000 62. E J Xavier and Annamma Xavier 60,000	47.	K Josekutty	50,000
50. Tomy Joseph 50,000 51. Calvin Jose Chakramakkil 50,000 52. T R Thilakan 50,000 53. Deepa Kenvin 50,000 54. Muraleedharan K V 50,000 55. A A Thempi 50,000 56. K T Varghese 52,000 57. Tony Kannath Jose 50,000 58. Jestin Jose 50,000 59. Eldho Roy 1,00,000 60. Cyriac Joseph 50,000 61. Anu Jimmy 1,00,000 62. E J Xavier and Annamma Xavier 60,000	48.	Chandran K P	50,000
51. Calvin Jose Chakramakkil 50,000 52. T R Thilakan 50,000 53. Deepa Kenvin 50,000 54. Muraleedharan K V 50,000 55. A A Thempi 50,000 56. K T Varghese 52,000 57. Tony Kannath Jose 50,000 58. Jestin Jose 50,000 59. Eldho Roy 1,00,000 60. Cyriac Joseph 50,000 61. Anu Jimmy 1,00,000 62. E J Xavier and Annamma Xavier 60,000	49.	A K Sujatha	50,000
52. T R Thilakan 50,000 53. Deepa Kenvin 50,000 54. Muraleedharan K V 50,000 55. A A Thempi 50,000 56. K T Varghese 52,000 57. Tony Kannath Jose 50,000 58. Jestin Jose 50,000 59. Eldho Roy 1,00,000 60. Cyriac Joseph 50,000 61. Anu Jimmy 1,00,000 62. E J Xavier and Annamma Xavier 60,000		Tomy Joseph	50,000
53. Deepa Kenvin 50,000 54. Muraleedharan K V 50,000 55. A A Thempi 50,000 56. K T Varghese 52,000 57. Tony Kannath Jose 50,000 58. Jestin Jose 50,000 59. Eldho Roy 1,00,000 60. Cyriac Joseph 50,000 61. Anu Jimmy 1,00,000 62. E J Xavier and Annamma Xavier 60,000	51.		50,000
54. Muraleedharan K V 50,000 55. A A Thempi 50,000 56. K T Varghese 52,000 57. Tony Kannath Jose 50,000 58. Jestin Jose 50,000 59. Eldho Roy 1,00,000 60. Cyriac Joseph 50,000 61. Anu Jimmy 1,00,000 62. E J Xavier and Annamma Xavier 60,000			50,000
55. A A Thempi 50,000 56. K T Varghese 52,000 57. Tony Kannath Jose 50,000 58. Jestin Jose 50,000 59. Eldho Roy 1,00,000 60. Cyriac Joseph 50,000 61. Anu Jimmy 1,00,000 62. E J Xavier and Annamma Xavier 60,000	53.	Deepa Kenvin	50,000
56. K T Varghese 52,000 57. Tony Kannath Jose 50,000 58. Jestin Jose 50,000 59. Eldho Roy 1,00,000 60. Cyriac Joseph 50,000 61. Anu Jimmy 1,00,000 62. E J Xavier and Annamma Xavier 60,000		Muraleedharan K V	50,000
57. Tony Kannath Jose 50,000 58. Jestin Jose 50,000 59. Eldho Roy 1,00,000 60. Cyriac Joseph 50,000 61. Anu Jimmy 1,00,000 62. E J Xavier and Annamma Xavier 60,000			50,000
58. Jestin Jose 50,000 59. Eldho Roy 1,00,000 60. Cyriac Joseph 50,000 61. Anu Jimmy 1,00,000 62. E J Xavier and Annamma Xavier 60,000		K T Varghese	52,000
59. Eldho Roy 1,00,000 60. Cyriac Joseph 50,000 61. Anu Jimmy 1,00,000 62. E J Xavier and Annamma Xavier 60,000		Tony Kannath Jose	50,000
60. Cyriac Joseph 50,000 61. Anu Jimmy 1,00,000 62. E J Xavier and Annamma Xavier 60,000	58.	Jestin Jose	50,000
61. Anu Jimmy 1,00,000 62. E J Xavier and Annamma Xavier 60,000	59.	Eldho Roy	1,00,000
62. E J Xavier and Annamma Xavier 60,000	60.	Cyriac Joseph	50,000
	61.	Anu Jimmy	1,00,000
63. Annamma Abraham 50,000	62.		60,000
	63.	Annamma Abraham	50,000

Sr. No.	Name of Allottees	No. of equity shares allotted
64.	Jose K A	60,000
65.	Purushothaman Nair	50,000
66.	Skaria KP	50,000
67.	Abraham Vaidyan	50,000
68.	Josephe Devassy	56,000
69.	Kallumkai Pappan George	1,00,000
70.	Arun MP	50,000
71.	Saji Varkey	50,000
72.	Bindu Suresh Kumar	50,000
73.	Teena Jossy	50,000
74.	Shyam Bhaskaran	80,000
75.	Kuriachen K Kuruvilla	50,000
76.	Sebastian Chowattukunnel	56,000
77.	Varghese John Koomullil	50,000
78.	Geetha Mohan	50,000
79.	Sajeev Joseph	1,00,000
80.	Anil K George	1,50,000
81.	K Vasudevan	40,000
82.	P O Antony	50,000
83.	Raju K K	50,000
84.	Ashik Jose	50,000
85.	Titto Francis	50,000
86.	Tharakanmeloot Varghese Jobi	1,00,000
87.	Santha Kumari	50,000
88.	Joseph M P	50,000
89.	Korah Poulose P	60,000
90.	Vatsa Korah Poulose	60,000
91.	Gopalakrishnan T E	50,000
92.	Babu M P and Fancy Babu	50,000
93.	Fancy Babu and Babu M P	50,000
94.	Rani Cherian	80,000
95.	Biju Varghese	1,22,500
96.	K K Anil Kumar	50,000
97.	Nimmy Sandeep	50,000
98.	Lily Paul	50,000
99.	Nandakumar K	50,000
100.	Winston Paul	50,000
101. 102.	M P Avarachan	40,000
102.	Manu Saju Paul M S	1,50,000
103.	Lakshmi Raveesh	50,000 50,000
104.	Sindhu	70,000
105.	Serah Mathew Vinod Panicker	50,000
100.	Anitha Hariharan	50,000
107.	Shiju C K	50,000
109.	Thankachan M	50,000
110.	Princy Jojo	50,000
111.	Dileep Thomas	50,000
112.	Madhu P	50,000
113.	Ittoop K O	5,00,000
114.	Midhun Ittoop	5,00,000
115.	Sonu Saju	50,000
116.	Jayashree	1,00,000
117.	Suma Rajagopal	50,000
118.	Jahan Salim	50,000
119.	Radhakrishnan PP	50,000
120.	Reena Lynus	8,00,000
	<u> </u>	- 10 0 10 0

121. Vadassery Kalister Lynus S,0000 122. N Sharma S0,000 123. Deep P G S0,000 124. Suresh Kapparath S0,000 125. Babu Kollara S0,000 126. Jerin Jose S0,000 127. Bose Paul S0,000 128. Chalackal Madhavun Baiju S0,000 129. Shine Theressa Shibu S0,000 129. Shine Theressa Shibu S0,000 130. Davis P A S0,000 131. Anithamol Rajan S0,000 132. Susy John S0,000 133. Anu Mohan S0,000 134. Mathai K G S0,000 135. Lisma Louvi S0,000 136. K M Korah S0,000 137. P N Narayanan Nambisan S0,000 138. P T Gowri S0,000 139. Vivek Lohikshan S0,000 140. Anjali Alex Aerathu S0,000 141. Nalpar Sebastian Jose 10,000 142. Stephen N M S0,000 143. Pandar Sebastian Jose 10,000 144. Manoj P Joseph 1,00,000 145. Simon Mathew S0,000 146. Chirayath Antony Francis S0,000 147. Sardeep C C S0,000 148. Vincent Padamadan S0,000 149. Gitanjalty Sabu 1,00,000 141. Kalpar Sebastian S0,000 142. Sardeep C C S0,000 143. Pandar Sebastian S0,000 144. Manoj P Joseph 1,00,000 145. Simon Mathew S0,000 146. Chirayath Antony Francis S0,000 147. Sardeep C C S0,000 148. Vincent Padamadan S0,000 150. Anoopa 1,00,000 151. Holy Roy S0,000 152. Martin P Antony S0,000 153. Bajia P P S0,000 154. Roya S0,000 155. Aswathy Merin S0,000 156. Miri Roy S0,000 157. Josen Mathew 1,05,000 158. Joseph T T S2,500 159. Simi Gijo 41,3750 159. Simi Gijo 41,3750 150. Alphonas Dose S2,500 161. Elzlabeth George S2,500 162. Alphonas Dose S2,500 163. Jacob Abraham S2,500 164. Eldhouse Kuriakose S2,500 165. Sreedevi Lohidakshan S2,500 166. Sabu Paul S2,500 171. Bindu Pecyus S2,500 172. Malti Packus S2,500 173. Johny PA S5,500 1	Sr. No.	Name of Allottees	No. of equity shares allotted
122.			
123. Deepa P G		· · ·	
124. Survish Kapparath			·
125. Babu Kollara		*	·
126. Jerin Jose			· · · · · · · · · · · · · · · · · · ·
127. Bose Paul			· · · · · · · · · · · · · · · · · · ·
128. Chalackal Madhavan Baiju 50,000 129. Shine Theresa Shibu 50,000 130. Davis P A 50,000 131. Anithamol Rajan 50,000 132. Susy John 50,000 132. Susy John 50,000 133. Anu Mohan 50,000 134. Mathai K G 50,000 135. Lisma Louvi 50,000 136. K M Korah 50,000 137. P N Narayaman Nambisan 50,000 137. P N Narayaman Nambisan 50,000 138. P T Gowri 50,000 139. Vivek Lohikshan 50,000 140. Anjali Alex Aerathu 50,000 141. Nalpat Sebastian Jose 10,0000 142. Stephen N M 50,000 143. Paul V George 1,00,000 144. Manoj P Joseph 1,60,000 145. Simon Mathew 50,000 146. Chirayath Antony Francis 50,000 147. Sandeep C C 50,000 148. Vincent Padamadan 50,000 149. Girajaly Sabu 1,00,000 150. Anoopa 1,00,000 151. Holy Roy 50,000 152. Martin P Antony 50,000 153. Baiju P P 50,000 154. Noy Skariah 60,000 155. Aswathy Merin 50,000 156. Mini Roy 50,000 157. Josen Mathew 50,000 158. Joseph T 52,500 156. Mini Roy 50,000 157. Josen Mathew 1,05,000 158. Joseph T T 52,500 162. Alphonsa Jose 52,500 163. Jacob Abraham 32,500 164. Eldhouse Kuriakose 52,500 165. France Joseph 52,500 166. Sabu Paul 1,02,500 167. Elizabeth George 2,80,000 168. Fance Joseph 52,500 169. Thomas E P 52,500 170. Pecyus Antony 50,000 171. Bidu Pecyus 52,500 172. Marin Pecyus Kottam 52,500 173. John P A 55,000 174. Nidhin Aleyas 52,500 175. P J George 52,500 176. P J George 52,500 176. P J George 52,500 177. P J George 52,500 178. P J George 52,500 178. P J George 52,500 179. P J George 52,500			· · · · · · · · · · · · · · · · · · ·
129. Shine Theresas Shibu 50,000 130. Davis P A 50,000 131. Anithamol Rajan 50,000 132. Susy John 50,000 133. Anu Mohan 50,000 134. Mathai K G 50,000 135. Lisma Louvi 50,000 135. Lisma Louvi 50,000 136. K M Korah 50,000 137. P N Narayanan Nambisan 50,000 137. P T Gowri 50,000 138. P T Gowri 50,000 139. Vivek Lohikshan 50,000 140. Anjali Alex Acrathu 50,000 140. Anjali Alex Acrathu 50,000 141. Nalpat Sebastian Jose 10,00,000 142. Stephen N M 50,000 144. Manoj P Joseph 1,60,000 145. Simon Mathew 50,000 146. Chirayath Antony Francis 50,000 147. Sandeep C C 50,000 148. Vincent Padamadan 50,000 149. Gitanjaly Sabu 1,00,000 149. Gitanjaly Sabu 1,00,000 150. Anoopa 1,00,000 151. Holy Roy 50,000 152. Martin P Antony 92,400 154. Roy Skariah 60,000 155. Aswathy Merin 50,000 156. Mini Roy 50,000 157. Josen Mathew 50,000 158. Noseph T T 52,500 156. Simi Gijo 4,13,750 156. Simi Gijo 4,13,750 157. Josen Mathew 52,500 158. Joseph T T 52,500 159. Simi Gijo 4,13,750 160. George Kuriape 52,500 161. Kavitla Johnson 52,500 162. Alphonsa Jose 52,500 163. Bacio Abraham 52,500 166. Sabu Paul 1,25,500 167. Elizabeth George 52,500 168. Fance Joseph 52,500 169. Thomas E P 52,500 169. Thomas E P 52,500 170. Peepus Antony 52,500 171. Bindu Peepus Kottam 52,500 172. Mariya Peeyus Kottam 52,500 174. Nidhin Aleyas 52,500 175. P J George 4,45,150 176. Reji Kuriakose 52,500 176.			· · · · · · · · · · · · · · · · · · ·
130. Davis P A		ŭ .	
131. Anithanol Rajan 50,000 132. Susy John 50,000 133. Anu Mohan 50,000 134. Mathai K G 50,000 135. Lisma Louvi 50,000 136. K M Korah 50,000 137. P N Narayanan Nambisan 50,000 138. P T Gowri 50,000 140. Anjail Alex Acrathu 50,000 140. Anjail Alex Acrathu 50,000 141. Nalpat Sebastian Jose 10,00,000 142. Stephen N M 50,000 143. Paul V George 1,00,000 144. Manoi P Joseph 1,60,000 145. Simon Mathew 50,000 145. Simon Mathew 50,000 147. Sandeep C C 50,000 148. Vincent Padamadan 50,000 149. Gitanjaly Sabu 1,00,000 150. Anoopa 1,00,000 151. Holy Roy 50,000 <t< td=""><td></td><td></td><td>·</td></t<>			·
132. Susy John \$0,000 133. Anu Mohan \$0,000 134. Mathat K G \$0,000 135. Lisma Louvi \$0,000 136. K M Korah \$0,000 137. P N Narayanan Nambisan \$0,000 138. P T Gowri \$0,000 139. Vivek Lohiskhan \$0,000 140. Anjali Alex Aerathu \$0,000 141. Nalpat Sebastian Jose \$0,000 142. Stephen N M \$0,000 143. Paul V George \$0,000 144. Manoj P Joseph \$1,60,000 145. Simon Mathew \$0,000 145. Simon Mathew \$0,000 147. Sandeep C C \$0,000 148. Vincent Padamadan \$0,000 149. Gitanjaly Sabu \$1,00,000 150. Anoopa \$1,00,000 151. Holy Roy \$0,000 152. Martin P Antony \$2,300 153.			<u> </u>
133. Anu Moham 50,000 134. Mathak K G 50,000 135. Lisma Louvi 50,000 136. K M Korah 50,000 137. P N Narayanan Nambisan 50,000 138. P T Gowri 50,000 139. Vivek Lohikshan 50,000 140. Anjali Alex Acrathu 50,000 141. Nalpia Sebastian Jose 10,00,000 141. Nalpia Sebastian Jose 10,00,000 142. Stephen N M 50,000 143. Paul V George 1,00,000 144. Manoi P Joseph 1,60,000 145. Simon Mathew 50,000 146. Chirayath Antony Francis 50,000 147. Sandeep C C 50,000 148. Vincent Padamadan 50,000 149. Gitanjaly Sabu 1,00,000 150. Anoopa 1,00,000 151. Holy Roy 50,000 152. Martin P Antony 92,240 </td <td></td> <td></td> <td></td>			
134. Mathai K G 50,000 135. Lisma Louvi 50,000 136. K M Korah 50,000 137. P N Narayanan Nambisan 50,000 138. P T Gowri 50,000 139. Vivek Lohikshan 50,000 140. Anjali Alex Aerathu 50,000 141. Nalpat Sebastian Jose 10,00,000 142. Stephen N M 50,000 143. Paul V George 1,00,000 144. Manoj P Joseph 1,60,000 145. Simon Mathew 50,000 146. Chirayath Antony Francis 50,000 147. Sandeep C C 50,000 148. Vincent Padamadan 50,000 148. Vincent Padamadan 50,000 149. Gitanjaly Sabu 1,00,000 150. Anoopa 1,00,000 151. Holy Roy 50,000 152. Martin P Antony 92,400 153. Baju P P 50,000		•	
135. Lisma Louvi 50,000 136. K M Korah 50,000 137. P N Narayanan Nambisan 50,000 138. P T Gowri 50,000 139. Vivek Lohikshan 50,000 140. Anjali Alex Aerathu 50,000 141. Nalpat Sebastian Jose 10,00,000 142. Stephen N M 50,000 143. Paul V George 1,00,000 144. Manoi P Joseph 1,60,000 145. Simon Mathew 50,000 145. Simon Mathew 50,000 146. Chirayath Antony Francis 50,000 147. Sandeep C C 50,000 148. Vicent Padamadan 50,000 149. Gitanjaly Sabu 1,00,000 150. Anoopa 1,00,000 151. Holy Roy 50,000 152. Martin P Antony 92,400 153. Baiju P P 50,000 154. Roy Skariah 60,000			
136. K M Korah 50,000 137. P N N Narayanan Nambisan 50,000 138. P T Gowri 50,000 139. Vivek Lohikshan 50,000 140. Anjali Alex Acrathu 50,000 141. Nalpal Sebastian Jose 100,000 142. Stephen N M 50,000 143. Paul V George 1,00,000 144. Manoi P Joseph 1,60,000 145. Simon Mathew 50,000 146. Chirayath Antony Francis 50,000 147. Sandeep C C 50,000 148. Vincent Padamadan 50,000 149. Gitanjaly Sabu 1,00,000 150. Anoopa 1,00,000 151. Holy Roy 50,000 152. Martin P Antony 92,400 153. Baiju P P 50,000 154. Roy Skariah 60,000 155. Aswathy Merin 50,000 155. Aswathy Merin 50,000			
137. P N Narayanan Nambisan 50,000 138. P T Gowri 50,000 139. Vivek Lohikshan 50,000 140. Anjali Alex Aerathu 50,000 141. Nalpat Sebastian Jose 10,00,000 142. Stephen N M 50,000 143. Paul V George 1,00,000 144. Manoj P Joseph 1,60,000 145. Simon Mathew 50,000 146. Chirayath Antony Francis 50,000 147. Sandeep C C 50,000 148. Vincent Padamadan 50,000 149. Gitanjaly Sabu 1,00,000 150. Anoopa 1,00,000 151. Holy Roy 50,000 152. Martin P Antony 92,400 153. Baiju P P 50,000 154. Roy Skariah 60,000 155. Aswathy Merin 50,000 156. Mini Roy 50,000 157. Joseph T T 52,500			
138. P T Gowri 50,000 139. Vivek Lohikshan 50,000 140. Anjali Alex Acrathu 50,000 141. Nalpat Sebastian Jose 10,00,000 142. Stephen N M 50,000 143. Paul V George 1,00,000 144. Manoj P Joseph 1,60,000 145. Simon Mathew 50,000 146. Chirayath Antony Francis 50,000 147. Sandeep C C 50,000 148. Vincent Padamadan 50,000 149. Gitanjaly Sabu 1,00,000 150. Anoopa 1,00,000 151. Holy Roy 50,000 152. Martin P Antony 92,2400 153. Baiju P P 50,000 154. Roy Skariah 60,000 155. Aswathy Merin 50,000 157. Josen Mathew 1,05,000 157. Joseph T T 52,500 158. Joseph T T 52,500			
139. Vivek Lohikshan 50,000 140. Anjali Alex Acrathu 50,000 141. Nalpat Sebastian Jose 10,00,000 142. Stephen N M 50,000 143. Paul V George 1,00,000 144. Manoi P Joseph 1,60,000 145. Simon Mathew 50,000 146. Chirayath Antony Francis 50,000 147. Sandeep C C 50,000 148. Vincent Padamadan 50,000 149. Gitanjaly Sabu 1,00,000 150. Anoopa 1,00,000 151. Holy Roy 50,000 152. Martin P Antony 92,400 153. Baiju P P 50,000 154. Roy Skariah 60,000 155. Aswathy Merin 50,000 157. Joseph T 52,500 158. Joseph T 52,500 159. Simi Gijo 4,13,750 159. Simi Gijo 4,13,750 <t< td=""><td></td><td></td><td></td></t<>			
140. Anjali Alex Aerathu 50,000 141. Nalpat Sebastian Jose 10,00,000 142. Stephen N M 50,000 143. Paul V George 1,00,000 144. Manoj P Joseph 1,60,000 145. Simon Mathew 50,000 146. Chirayath Antony Francis 50,000 147. Sandeep C C 50,000 148. Vincent Padamadan 50,000 149. Gitanjaly Sabu 1,00,000 150. Anoopa 1,00,000 151. Holy Roy 50,000 152. Martin P Antony 92,2400 153. Baiju P P 50,000 154. Roy Skariah 60,000 155. Aswathy Merin 50,000 156. Mini Roy 50,000 157. Joseph T T 52,500 158. Joseph T T 52,500 160. George Kuriape 3,38,750 161. Kavitha Johnson 52,500 162. Alphonsa Jose 52,500 163. <td< td=""><td></td><td></td><td></td></td<>			
141. Nalpat Sebastian Jose 10,00,000 142. Stephen N M 50,000 143. Paul V George 1,00,000 144. Manoj P Joseph 1,60,000 145. Simon Mathew 50,000 146. Chirayath Antony Francis 50,000 147. Sandeep C C 50,000 148. Vincent Padamadan 50,000 149. Gitanjaly Sabu 1,00,000 150. Anoopa 1,00,000 151. Holy Roy 50,000 152. Martin P Antony 92,400 153. Baiju P P 50,000 154. Roy Skariah 60,000 155. Aswathy Merin 50,000 156. Mini Roy 50,000 157. Joseph TT 52,500 160. George Kuriape 3,38,750 161. Kavitha Johnson 52,500 162. Alphonsa Jose 52,500 163. Jacob Abraham 32,500 164. Eldhouse Kuriakose 52,500 165. Sreedevi Lohidakshan 52,500 166. Sabu Paul 12,25,900 167. Elizabeth George 2,80,000 17			
142. Stephen N M 50,000 143. Paul V George 1,00,000 144. Manoj P Joseph 1,60,000 145. Simon Mathew 50,000 146. Chirayath Antony Francis 50,000 147. Sandeep C C 50,000 148. Vincent Padamadan 50,000 149. Gitanjaly Sabu 1,00,000 150. Anoopa 1,00,000 151. Holy Roy 50,000 152. Martin P Antony 92,400 153. Baiju P P 50,000 154. Roy Skariah 60,000 155. Aswathy Merin 50,000 157. Josen Mathew 1,05,000 158. Joseph T T 52,500 159. Simi Gijo 4,13,750 160. George Kuriape 3,38,750 161. Kavitha Johnson 52,500 162. Alphonsa Jose 52,500 163. Jacob Abraham 32,500 16			
143. Paul V George 1,00,000 144. Manoj P Joseph 1,60,000 145. Simon Mathew 50,000 146. Chirayath Antony Francis 50,000 147. Sandeep C C 50,000 148. Vincent Padamadan 50,000 150. Anoopa 1,00,000 151. Holy Roy 50,000 152. Martin P Antony 92,400 153. Baiju P P 50,000 154. Roy Skariah 60,000 155. Aswathy Merin 50,000 156. Mini Roy 50,000 157. Josen Mathew 1,05,000 158. Joseph T T 52,500 160. George Kuriape 3,38,750 161. Kavitha Johnson 52,500 162. Alphonsa Jose 52,500 163. Jacob Abraham 32,500 164. Eldhouse Kuriakose 52,500 165. Sreedevi Lohidakshan 52,500		•	
144. Manoj P Joseph 1,60,000 145. Simon Mathew 50,000 146. Chirayath Antony Francis 50,000 147. Sandeep C C 50,000 148. Vincent Padamadan 50,000 149. Gitanjaly Sabu 1,00,000 150. Anoopa 1,00,000 151. Holy Roy 50,000 152. Martin P Antony 92,400 153. Baiju P P 50,000 154. Roy Skariah 60,000 155. Aswathy Merin 50,000 156. Mini Roy 50,000 157. Josen Mathew 1,05,000 158. Joseph TT 52,500 159. Simi Gijo 4,13,750 160. George Kuriape 3,38,750 161. Kavitha Johnson 52,500 162. Alphonsa Jose 52,500 163. Jacob Abraham 32,500 164. Eldhouse Kuriakose 52,500 165. Sreedevi Lohidakshan 52,500 166. Sabu			
145. Simon Mathew 50,000 146. Chirayath Antony Francis 50,000 147. Sandeep C C 50,000 148. Vincent Padamadan 50,000 149. Gitanjaly Sabu 1,00,000 150. Anoopa 1,00,000 151. Holy Roy 50,000 152. Martin P Antony 92,400 153. Baiju P P 50,000 154. Roy Skariah 60,000 155. Aswathy Merin 50,000 156. Mini Roy 50,000 157. Josen Mathew 1,05,000 158. Joseph T T 52,500 160. George Kuriape 3,38,750 161. Kavitha Johnson 52,500 162. Alphonsa Jose 52,500 163. Jacob Abraham 32,500 164. Eldhouse Kuriakose 52,500 165. Sreedevi Lohidakshan 52,500 166. Sabu Paul 12,500			
146. Chirayath Antony Francis 50,000 147. Sandeep C C 50,000 148. Vincent Padamadan 50,000 149. Gitanjaly Sabu 1,00,000 150. Anoopa 1,00,000 151. Holy Roy 50,000 152. Martin P Antony 92,400 153. Baiju P P 50,000 154. Roy Skariah 60,000 155. Aswathy Merin 50,000 156. Mini Roy 50,000 157. Josen Mathew 1,05,000 158. Joseph T T 52,500 160. George Kuriape 3,38,750 161. Kavitha Johnson 52,500 162. Alphonsa Jose 52,500 163. Jacob Abraham 32,500 164. Eldhouse Kuriakose 52,500 165. Sreedevi Lohidakshan 52,500 166. Sabu Paul 12,52,900 167. Elizabeth George 2,80,000			
147. Sandeep C C 50,000 148. Vincent Padamadan 50,000 149. Gitanjaly Sabu 1,00,000 150. Anoopa 1,00,000 151. Holy Roy 50,000 152. Martin P Antony 92,400 153. Baiju P P 50,000 154. Roy Skariah 60,000 155. Aswathy Merin 50,000 156. Mini Roy 50,000 157. Josen Mathew 1,05,000 158. Joseph T T 52,500 159. Simi Gijo 4,13,750 160. George Kuriape 3,38,750 161. Kavitha Johnson 52,500 162. Alphonsa Jose 52,500 163. Jacob Abraham 32,500 164. Eldhouse Kuriakose 52,500 165. Sreedevi Lohidakshan 52,500 166. Sabu Paul 12,52,900 167. Elizabeth George 2,80,000 168. Fance Joseph 52,500 170. Peeyus Antony			<u> </u>
148. Vincent Padamadan 50,000 149. Gitanjaly Sabu 1,00,000 150. Anoopa 1,00,000 151. Holy Roy 50,000 152. Martin P Antony 92,400 153. Baiju P P 50,000 154. Roy Skariah 60,000 155. Aswathy Merin 50,000 156. Mini Roy 50,000 157. Josen Mathew 1,05,000 158. Joseph T T 52,500 159. Simi Gijo 4,13,750 160. George Kuriape 3,38,750 161. Kavitha Johnson 52,500 162. Alphonsa Jose 52,500 163. Jacob Abraham 32,500 164. Eldhouse Kuriakose 52,500 165. Sreedevi Lohidakshan 52,500 166. Sabu Paul 12,52,900 167. Elizabeth George 2,80,000 168. Fance Joseph 52,500 170			
149. Gitanjaly Sabu 1,00,000 150. Anoopa 1,00,000 151. Holy Roy 50,000 152. Martin P Antony 92,400 153. Baiju P P 50,000 154. Roy Skariah 60,000 155. Aswathy Merin 50,000 156. Mini Roy 50,000 157. Josen Mathew 1,05,000 158. Joseph T T 52,500 159. Simi Gijo 4,13,750 160. George Kuriape 3,38,750 161. Kavitha Johnson 52,500 162. Alphonsa Jose 52,500 163. Jacob Abraham 32,500 164. Eldhouse Kuriakose 52,500 165. Sreedevi Lohidakshan 52,500 166. Sabu Paul 12,52,900 167. Elizabeth George 2,80,000 168. Fance Joseph 52,500 169. Thomas E P 52,500 170. Peeyus Antony 1,00,000 171. Bindu Peeyus <td></td> <td></td> <td></td>			
150. Anoopa 1,00,000 151. Holy Roy 50,000 152. Martin P Antony 92,400 153. Baiju P P 50,000 154. Roy Skariah 60,000 155. Aswathy Merin 50,000 156. Mini Roy 50,000 157. Josen Mathew 1,05,000 158. Joseph T T 52,500 159. Simi Gijo 4,13,750 160. George Kuriape 3,38,750 161. Kavitha Johnson 52,500 162. Alphonsa Jose 52,500 163. Jacob Abraham 32,500 164. Eldhouse Kuriakose 52,500 165. Sreedevi Lohidakshan 52,500 166. Sabu Paul 12,52,900 167. Elizabeth George 2,80,000 168. Fance Joseph 52,500 169. Thomas E P 52,500 170. Peeyus Antony 1,00,000 171. Bindu Peeyus 12,27,500 172. Mariya Peeyus Kot		Gitanjaly Sabu	<u> </u>
151. Holy Roy 50,000 152. Martin P Antony 92,400 153. Baiju P P 50,000 154. Roy Skariah 60,000 155. Aswathy Merin 50,000 156. Mini Roy 50,000 157. Josen Mathew 1,05,000 158. Joseph T T 52,500 159. Simi Gijo 4,13,750 160. George Kuriape 3,38,750 161. Kavitha Johnson 52,500 162. Alphonsa Jose 52,500 163. Jacob Abraham 32,500 164. Eldhouse Kuriakose 52,500 165. Sreedevi Lohidakshan 52,500 166. Sabu Paul 12,52,900 167. Elizabeth George 2,80,000 168. Fance Joseph 52,500 169. Thomas E P 52,500 170. Peeyus Antony 1,00,000 171. Bindu Peeyus 12,27,500 172. Mariya Peeyus Kottam 50,000 173. Johny			
153. Baiju P P 50,000 154. Roy Skariah 60,000 155. Aswathy Merin 50,000 156. Mini Roy 50,000 157. Josen Mathew 1,05,000 158. Joseph T T 52,500 159. Simi Gijo 4,13,750 160. George Kuriape 3,38,750 161. Kavitha Johnson 52,500 162. Alphonsa Jose 52,500 163. Jacob Abraham 32,500 164. Eldhouse Kuriakose 52,500 165. Sreedevi Lohidakshan 52,500 166. Sabu Paul 12,52,900 167. Elizabeth George 2,80,000 168. Fance Joseph 52,500 169. Thomas E P 52,500 170. Peeyus Antony 1,00,000 171. Bindu Peeyus 12,27,500 172. Mariya Peeyus Kottam 50,00,000 173. Johny P A 55,000 174. Nidhin Aleyas 52,500 175. P J	151.		50,000
154. Roy Skariah 60,000 155. Aswathy Merin 50,000 156. Mini Roy 50,000 157. Josen Mathew 1,05,000 158. Joseph T T 52,500 159. Simi Gijo 4,13,750 160. George Kuriape 3,38,750 161. Kavitha Johnson 52,500 162. Alphonsa Jose 52,500 163. Jacob Abraham 32,500 164. Eldhouse Kuriakose 52,500 165. Sreedevi Lohidakshan 52,500 166. Sabu Paul 12,52,900 167. Elizabeth George 2,80,000 168. Fance Joseph 52,500 169. Thomas E P 52,500 170. Peeyus Antony 1,00,000 171. Bindu Peeyus 12,27,500 172. Mariya Peeyus Kottam 55,000 173. Johny P A 55,000 174. Nidhin Aleyas 52,500 175. P J George 4,45,150 176. Rej	152.	Martin P Antony	92,400
155. Aswathy Merin 50,000 156. Mini Roy 50,000 157. Josen Mathew 1,05,000 158. Joseph T T 52,500 159. Simi Gijo 4,13,750 160. George Kuriape 3,38,750 161. Kavitha Johnson 52,500 162. Alphonsa Jose 52,500 163. Jacob Abraham 32,500 164. Eldhouse Kuriakose 52,500 165. Sreedevi Lohidakshan 52,500 166. Sabu Paul 12,52,900 167. Elizabeth George 2,80,000 168. Fance Joseph 52,500 169. Thomas E P 52,500 170. Peeyus Antony 1,00,000 171. Bindu Peeyus 12,27,500 172. Mariya Peeyus Kottam 5,00,000 173. Johny P A 55,000 174. Nidhin Aleyas 52,500 175. P J George 4,45,150 176. Reji Kuriakose 9,82,500	153.	Baiju P P	50,000
156. Mini Roy 50,000 157. Josen Mathew 1,05,000 158. Joseph T T 52,500 159. Simi Gijo 4,13,750 160. George Kuriape 3,38,750 161. Kavitha Johnson 52,500 162. Alphonsa Jose 52,500 163. Jacob Abraham 32,500 164. Eldhouse Kuriakose 52,500 165. Sreedevi Lohidakshan 52,500 166. Sabu Paul 12,52,900 167. Elizabeth George 2,80,000 168. Fance Joseph 52,500 169. Thomas E P 52,500 170. Peeyus Antony 1,00,000 171. Bindu Peeyus 12,27,500 172. Mariya Peeyus Kottam 5,00,000 173. Johny P A 55,000 174. Nidhin Aleyas 52,500 175. P J George 4,45,150 176. Reji Kuriakose 9,82,500	154.	Roy Skariah	60,000
157. Josen Mathew 1,05,000 158. Joseph T T 52,500 159. Simi Gijo 4,13,750 160. George Kuriape 3,38,750 161. Kavitha Johnson 52,500 162. Alphonsa Jose 52,500 163. Jacob Abraham 32,500 164. Eldhouse Kuriakose 52,500 165. Sreedevi Lohidakshan 52,500 166. Sabu Paul 12,52,900 167. Elizabeth George 2,80,000 168. Fance Joseph 52,500 169. Thomas E P 52,500 170. Peeyus Antony 1,00,000 171. Bindu Peeyus 12,27,500 172. Mariya Peeyus Kottam 5,00,000 173. Johny P A 55,000 174. Nidhin Aleyas 52,500 175. P J George 4,45,150 176. Reji Kuriakose 9,82,500	155.	Aswathy Merin	50,000
158. Joseph T T 52,500 159. Simi Gijo 4,13,750 160. George Kuriape 3,38,750 161. Kavitha Johnson 52,500 162. Alphonsa Jose 52,500 163. Jacob Abraham 32,500 164. Eldhouse Kuriakose 52,500 165. Sreedevi Lohidakshan 52,500 166. Sabu Paul 12,52,900 167. Elizabeth George 2,80,000 168. Fance Joseph 52,500 169. Thomas E P 52,500 170. Peeyus Antony 1,00,000 171. Bindu Peeyus 12,27,500 172. Mariya Peeyus Kottam 5,00,000 173. Johny P A 55,000 174. Nidhin Aleyas 52,500 175. P J George 4,45,150 176. Reji Kuriakose 9,82,500	156.	Mini Roy	50,000
159. Simi Gijo 4,13,750 160. George Kuriape 3,38,750 161. Kavitha Johnson 52,500 162. Alphonsa Jose 52,500 163. Jacob Abraham 32,500 164. Eldhouse Kuriakose 52,500 165. Sreedevi Lohidakshan 52,500 166. Sabu Paul 12,52,900 167. Elizabeth George 2,80,000 168. Fance Joseph 52,500 169. Thomas E P 52,500 170. Peeyus Antony 1,00,000 171. Bindu Peeyus 12,27,500 172. Mariya Peeyus Kottam 50,0000 173. Johny P A 55,000 174. Nidhin Aleyas 52,500 175. P J George 4,45,150 176. Reji Kuriakose 9,82,500	157.	Josen Mathew	1,05,000
160. George Kuriape 3,38,750 161. Kavitha Johnson 52,500 162. Alphonsa Jose 52,500 163. Jacob Abraham 32,500 164. Eldhouse Kuriakose 52,500 165. Sreedevi Lohidakshan 52,500 166. Sabu Paul 12,52,900 167. Elizabeth George 2,80,000 168. Fance Joseph 52,500 169. Thomas E P 52,500 170. Peeyus Antony 1,00,000 171. Bindu Peeyus 12,27,500 172. Mariya Peeyus Kottam 5,00,000 173. Johny P A 55,000 174. Nidhin Aleyas 52,500 175. P J George 4,45,150 176. Reji Kuriakose 9,82,500	158.	Joseph T T	52,500
161. Kavitha Johnson 52,500 162. Alphonsa Jose 52,500 163. Jacob Abraham 32,500 164. Eldhouse Kuriakose 52,500 165. Sreedevi Lohidakshan 52,500 166. Sabu Paul 12,52,900 167. Elizabeth George 2,80,000 168. Fance Joseph 52,500 169. Thomas E P 52,500 170. Peeyus Antony 1,00,000 171. Bindu Peeyus 12,27,500 172. Mariya Peeyus Kottam 5,00,000 173. Johny P A 55,000 174. Nidhin Aleyas 52,500 175. P J George 4,45,150 176. Reji Kuriakose 9,82,500	159.	Simi Gijo	4,13,750
162. Alphonsa Jose 52,500 163. Jacob Abraham 32,500 164. Eldhouse Kuriakose 52,500 165. Sreedevi Lohidakshan 52,500 166. Sabu Paul 12,52,900 167. Elizabeth George 2,80,000 168. Fance Joseph 52,500 169. Thomas E P 52,500 170. Peeyus Antony 1,00,000 171. Bindu Peeyus 12,27,500 172. Mariya Peeyus Kottam 5,00,000 173. Johny P A 55,000 174. Nidhin Aleyas 52,500 175. P J George 4,45,150 176. Reji Kuriakose 9,82,500	160.	George Kuriape	3,38,750
163. Jacob Abraham 32,500 164. Eldhouse Kuriakose 52,500 165. Sreedevi Lohidakshan 52,500 166. Sabu Paul 12,52,900 167. Elizabeth George 2,80,000 168. Fance Joseph 52,500 169. Thomas E P 52,500 170. Peeyus Antony 1,00,000 171. Bindu Peeyus 12,27,500 172. Mariya Peeyus Kottam 5,00,000 173. Johny P A 55,000 174. Nidhin Aleyas 52,500 175. P J George 4,45,150 176. Reji Kuriakose 9,82,500		Kavitha Johnson	<u>.</u>
164. Eldhouse Kuriakose 52,500 165. Sreedevi Lohidakshan 52,500 166. Sabu Paul 12,52,900 167. Elizabeth George 2,80,000 168. Fance Joseph 52,500 169. Thomas E P 52,500 170. Peeyus Antony 1,00,000 171. Bindu Peeyus 12,27,500 172. Mariya Peeyus Kottam 5,00,000 173. Johny P A 55,000 174. Nidhin Aleyas 52,500 175. P J George 4,45,150 176. Reji Kuriakose 9,82,500		*	·
165. Sreedevi Lohidakshan 52,500 166. Sabu Paul 12,52,900 167. Elizabeth George 2,80,000 168. Fance Joseph 52,500 169. Thomas E P 52,500 170. Peeyus Antony 1,00,000 171. Bindu Peeyus 12,27,500 172. Mariya Peeyus Kottam 5,00,000 173. Johny P A 55,000 174. Nidhin Aleyas 52,500 175. P J George 4,45,150 176. Reji Kuriakose 9,82,500			·
166. Sabu Paul 12,52,900 167. Elizabeth George 2,80,000 168. Fance Joseph 52,500 169. Thomas E P 52,500 170. Peeyus Antony 1,00,000 171. Bindu Peeyus 12,27,500 172. Mariya Peeyus Kottam 5,00,000 173. Johny P A 55,000 174. Nidhin Aleyas 52,500 175. P J George 4,45,150 176. Reji Kuriakose 9,82,500			·
167. Elizabeth George 2,80,000 168. Fance Joseph 52,500 169. Thomas E P 52,500 170. Peeyus Antony 1,00,000 171. Bindu Peeyus 12,27,500 172. Mariya Peeyus Kottam 5,00,000 173. Johny P A 55,000 174. Nidhin Aleyas 52,500 175. P J George 4,45,150 176. Reji Kuriakose 9,82,500			
168. Fance Joseph 52,500 169. Thomas E P 52,500 170. Peeyus Antony 1,00,000 171. Bindu Peeyus 12,27,500 172. Mariya Peeyus Kottam 5,00,000 173. Johny P A 55,000 174. Nidhin Aleyas 52,500 175. P J George 4,45,150 176. Reji Kuriakose 9,82,500			
169. Thomas E P 52,500 170. Peeyus Antony 1,00,000 171. Bindu Peeyus 12,27,500 172. Mariya Peeyus Kottam 5,00,000 173. Johny P A 55,000 174. Nidhin Aleyas 52,500 175. P J George 4,45,150 176. Reji Kuriakose 9,82,500		· ·	
170. Peeyus Antony 1,00,000 171. Bindu Peeyus 12,27,500 172. Mariya Peeyus Kottam 5,00,000 173. Johny P A 55,000 174. Nidhin Aleyas 52,500 175. P J George 4,45,150 176. Reji Kuriakose 9,82,500			·
171. Bindu Peeyus 12,27,500 172. Mariya Peeyus Kottam 5,00,000 173. Johny P A 55,000 174. Nidhin Aleyas 52,500 175. P J George 4,45,150 176. Reji Kuriakose 9,82,500			·
172. Mariya Peeyus Kottam 5,00,000 173. Johny P A 55,000 174. Nidhin Aleyas 52,500 175. P J George 4,45,150 176. Reji Kuriakose 9,82,500			
173. Johny P A 55,000 174. Nidhin Aleyas 52,500 175. P J George 4,45,150 176. Reji Kuriakose 9,82,500		·	
174. Nidhin Aleyas 52,500 175. P J George 4,45,150 176. Reji Kuriakose 9,82,500			
175. P J George 4,45,150 176. Reji Kuriakose 9,82,500			
176. Reji Kuriakose 9,82,500		Y	
177. Shibu Theckumpurath Varghese 51,00,520			
	177.	Shibu Theckumpurath Varghese	51,00,520

Sr. No.	Name of Allottees	No. of equity shares allotted
178.	Biji Shibu	40,35,000
179.	Elen Elu Shibu	34,05,000
180.	Erin Lizbeth Shibu	33,22,500
181.	Aleyamma Varghese	41,56,930
182.	Jiny Devassy	40,000
183.	Amrutha Paulson	1,00,000
184.	Niranjana Sabu	1,00,000
185.	Annie Poulose	50,000
186.	Suresh K V	50,000
	Total	4,04,46,900

2. Private Placement of 65,00,000 Equity Shares made to the following 2 allottees, as enlisted in the return of allotment filed:

Sr.	Name of allottee	No. of equity shares
No.		allotted
1.	Southern Associates	50,00,000
2.	KLM Assets Fin	15,00,000
	Total	65,00,000

3. Bonus issue of 57,43,750 Equity Shares made to the following 657 allottees, as enlisted in the return of allotment filed:

Sr. No.	Name of allottee	No. of equity shares allotted
1.	John J Pullan	2,400
2.	Chinnamma Kuriakose	2,850
3.	Bindu Peeyus	28,600
4.	Simi Jijo	2,950
5.	Ann Jose	5,000
6.	Jijo M Varghese	3,500
7.	Aleyamma Varghese	1,82,822
8.	Jose Sebastian Nalpat	75,000
9.	Kuriakose K P	5,000
10.	Eldhose T K	1,500
11.	Siji T K	1,000
12.	Joby George	50,000
13.	Thomas Joseph/ Achamma Joseph	5,000
14.	Ganesan A V	2,500
15.	Joseph C George	7,650
16.	Reshmi Joseph	4,350
17.	Johny P A	2,500
18.	Gayathri Sankar	2,500
19.	Jayan Paul	5,000
20.	Tinu Kuriachan	2,500
21.	Emily Kuriachan	10,000
22.	Cilmi Eldho	2,500
23.	Kuriakose E K	2,500
24.	Mini Roy	5,000
25.	Eldho Roy	7,500
26.	Anju Sajeev	5,000
27.	Paulose K A/ Kumari Paulose	5,000
28.	Aleyas K C	2,500
29.	Aswathy Roy	2,500
30.	Roy Scaria	2,500
31.	Simi Shine	5,000
32.	Antony A O	5,000

33. Sajimon George 34. Siby Skaria 35. Jai M Paul 36. C V Jacob 37. Mini Baby 38. Biju Varghese 39. Mathai C V 40. Paulson Joseph 41. K P Joy 42. P J George 43. Sybi Varghese 44. Baby Mathew 45. Jacob George 46. Varghese George 47. Shiby T S 48. Bino Kurian 49. George Jacob A K 50. Shinto Thomas 51. Ittoop K O 52. Lissy Ittoopp 53. Grace Siby Joseph 54. Elizabeth George 55. Shiny Manoj Arakkal	2 500
35. Jai M Paul 36. C V Jacob 37. Mini Baby 38. Biju Varghese 39. Mathai C V 40. Paulson Joseph 41. K P Joy 42. P J George 43. Sybi Varghese 44. Baby Mathew 45. Jacob George 46. Varghese George 47. Shiby T S 48. Bino Kurian 49. George Jacob A K 50. Shinto Thomas 51. Ittoop K O 52. Lissy Ittoopp 53. Grace Siby Joseph 54. Elizabeth George 55. Shiny Manoj Arakkal	2,500
36. C V Jacob 37. Mini Baby 38. Biju Varghese 39. Mathai C V 40. Paulson Joseph 41. K P Joy 42. P J George 43. Sybi Varghese 44. Baby Mathew 45. Jacob George 46. Varghese George 47. Shiby T S 48. Bino Kurian 49. George Jacob A K 50. Shinto Thomas 51. Ittoop K O 52. Lissy Ittoopp 53. Grace Siby Joseph 54. Elizabeth George 55. Shiny Manoj Arakkal	5,000
37. Mini Baby 38. Biju Varghese 39. Mathai C V 40. Paulson Joseph 41. K P Joy 42. P J George 43. Sybi Varghese 44. Baby Mathew 45. Jacob George 46. Varghese George 47. Shiby T S 48. Bino Kurian 49. George Jacob A K 50. Shinto Thomas 51. Ittoop K O 52. Lissy Ittoopp 53. Grace Siby Joseph 54. Elizabeth George 55. Shiny Manoj Arakkal	2,500
38. Biju Varghese 39. Mathai C V 40. Paulson Joseph 41. K P Joy 42. P J George 43. Sybi Varghese 44. Baby Mathew 45. Jacob George 46. Varghese George 47. Shiby T S 48. Bino Kurian 49. George Jacob A K 50. Shinto Thomas 51. Ittoop K O 52. Lissy Ittoopp 53. Grace Siby Joseph 54. Elizabeth George 55. Shiny Manoj Arakkal	5,000
39. Mathai C V 40. Paulson Joseph 41. K P Joy 42. P J George 43. Sybi Varghese 44. Baby Mathew 45. Jacob George 46. Varghese George 47. Shiby T S 48. Bino Kurian 49. George Jacob A K 50. Shinto Thomas 51. Ittoop K O 52. Lissy Ittoopp 53. Grace Siby Joseph 54. Elizabeth George 55. Shiny Manoj Arakkal	2,500
40. Paulson Joseph 41. K P Joy 42. P J George 43. Sybi Varghese 44. Baby Mathew 45. Jacob George 46. Varghese George 47. Shiby T S 48. Bino Kurian 49. George Jacob A K 50. Shinto Thomas 51. Ittoop K O 52. Lissy Ittoopp 53. Grace Siby Joseph 54. Elizabeth George 55. Shiny Manoj Arakkal	5,000
41. K P Joy 42. P J George 43. Sybi Varghese 44. Baby Mathew 45. Jacob George 46. Varghese George 47. Shiby T S 48. Bino Kurian 49. George Jacob A K 50. Shinto Thomas 51. Ittoop K O 52. Lissy Ittoopp 53. Grace Siby Joseph 54. Elizabeth George 55. Shiny Manoj Arakkal	2,500
42. P J George 43. Sybi Varghese 44. Baby Mathew 45. Jacob George 46. Varghese George 47. Shiby T S 48. Bino Kurian 49. George Jacob A K 50. Shinto Thomas 51. Ittoop K O 52. Lissy Ittoopp 53. Grace Siby Joseph 54. Elizabeth George 55. Shiny Manoj Arakkal	5,000
43. Sybi Varghese 44. Baby Mathew 45. Jacob George 46. Varghese George 47. Shiby T S 48. Bino Kurian 49. George Jacob A K 50. Shinto Thomas 51. Ittoop K O 52. Lissy Ittoopp 53. Grace Siby Joseph 54. Elizabeth George 55. Shiny Manoj Arakkal	5,000
44. Baby Mathew 45. Jacob George 46. Varghese George 47. Shiby T S 48. Bino Kurian 49. George Jacob A K 50. Shinto Thomas 51. Ittoop K O 52. Lissy Ittoopp 53. Grace Siby Joseph 54. Elizabeth George 55. Shiny Manoj Arakkal	20,000
45. Jacob George 46. Varghese George 47. Shiby T S 48. Bino Kurian 49. George Jacob A K 50. Shinto Thomas 51. Ittoop K O 52. Lissy Ittoopp 53. Grace Siby Joseph 54. Elizabeth George 55. Shiny Manoj Arakkal	10,000
46. Varghese George 47. Shiby T S 48. Bino Kurian 49. George Jacob A K 50. Shinto Thomas 51. Ittoop K O 52. Lissy Ittoopp 53. Grace Siby Joseph 54. Elizabeth George 55. Shiny Manoj Arakkal	75,000
47. Shiby T S 48. Bino Kurian 49. George Jacob A K 50. Shinto Thomas 51. Ittoop K O 52. Lissy Ittoopp 53. Grace Siby Joseph 54. Elizabeth George 55. Shiny Manoj Arakkal	1,750
48. Bino Kurian 49. George Jacob A K 50. Shinto Thomas 51. Ittoop K O 52. Lissy Ittoopp 53. Grace Siby Joseph 54. Elizabeth George 55. Shiny Manoj Arakkal	1,750
49. George Jacob A K 50. Shinto Thomas 51. Ittoop K O 52. Lissy Ittoopp 53. Grace Siby Joseph 54. Elizabeth George 55. Shiny Manoj Arakkal	5,000
 50. Shinto Thomas 51. Ittoop K O 52. Lissy Ittoopp 53. Grace Siby Joseph 54. Elizabeth George 55. Shiny Manoj Arakkal 	2,500
 51. Ittoop K O 52. Lissy Ittoopp 53. Grace Siby Joseph 54. Elizabeth George 55. Shiny Manoj Arakkal 	45,000
 52. Lissy Ittoopp 53. Grace Siby Joseph 54. Elizabeth George 55. Shiny Manoj Arakkal 	10,000
53. Grace Siby Joseph54. Elizabeth George55. Shiny Manoj Arakkal	34,000
53. Grace Siby Joseph54. Elizabeth George55. Shiny Manoj Arakkal	36,000
55. Shiny Manoj Arakkal	5,000
	6,000
	2,500
56. Thresiamma Joy	2,500
57. Reena Varghese	2,500
58. P O Avirachan	6,500
59. Issac Meleth John	5,000
60. Kuriachan M K	10,000
61. Biju John	1,250
62. Reena Sony	2,500
63. Tessy Abro	2,500
64. Suchitra P/ Dr. Bhaskaran Nair	4,000
65. Sebastian P J	5,000
66. Ekanadhan P K	2,500
67. Abraham A M	5,000
68. Julie Josen	2,500
69. Amal Dev Tony	2,500
70. Civy V Pulathayu	5,000
71. Gracy K V	2,500
72. Vijayamohanan M K	5,000
73. Anil K George	2,500
74. Gopinathan K	2,500
75. Thommachan V U	5,000
76. Nicey George	5,000
77. Cherian K P	2,500
78. Paulose K K	2,500
79. Balu Raj Tony	5,000
80. Joseph M C	5,000
81. Joseph Thomas	1,000
82. Cijo Joseph	2,500
83. Purushothaman M K	1,000
84. Bindhu Baiju	2,500
85. Marykutty Uthuppan	2,500
86. Dolly George	2,500
87. Santhamma Padmanabhan	
88. Sabu Paul	2,500 22,500

Sr. No.	Name of allottee	No. of allotted	equity	shares
89.	Antony P V			5,000
90.	Elizabeth Mathew			1,000
91.	Soy V U			5,000
92.	Shalini Nair			2,375
93.	E M Bijukumar			5,000
94.	P V Xavier			2,500
95.	Chitra Visweswaran			2,500
96.	Kurian Joseph			2,500
97.	Varkey P V			2,500
98.	Vimal Kumar			2,500
99.	Shine Paul			5,000
100.	Peter K A			2,500
101.	Tomy C A			2,500
102.	Kuriakose Mathew			2,500
103.	Jaimon Joseph			2,500
104.	Boby Paul			2,500
105.	Elen Elu Shibu			9,777
106.	Anitha Mol			2,500
107.	George Jacob A K			20,000
108.	Reji Kuriakose			17,500
109. 110.	P J George/ Sherly George			5,000
110.	Reshmi Joseph/ Joseph C George			5,000
111.	Girija V/ Subramanian N Subramanian N/ V Girija			2,500
112.	Alexander P R			2,500
114.				5,000
114.	Lilly George Thomas John Palekudy			2,500
116.	Jose M O			2,500
117.	Sasidharan K/ Ralceme S			5,000 2,500
118.	Sasidharan K/ Kelshibe N S			5,000
119.	Varghese Jose			3,500
120.	James P J/ Josephin			2,500
121.	Jessly George P			2,500
122.	Shibu Issac			5,000
123.	Princy Julian			7,500
124.	N A Vidyadharan/ T.V Pramaeela			2,500
125.	Elsie K P			7,500
126.	George K/ Kurian George			2,500
127.	P.R. Nithianandan			2,500
128.	Joy Paul			2,500
129.	Mathew P A			3,000
130.	Anietha Subramanian			5,000
131.	Paul Punnoose/ V P Punnoose/ Sheeba Punnoose			5,000
132.	Deepa Mary Paul			2,500
133.	Sherly Mathew			1,500
134.	P P Gopinatha Sarma/ Chandrakala G Sarma/ Vinitha A Mallan			3,500
135.	Sen P Mammen			5,000
136.	Sudarshan M R			2,500
137.	Davis P K/ George Davis/ Nichol Davis			1,500
138.	Geetha Sabu			5,000
139.	C T Roy			5,000
140.	Bency Jose Mundadan			5,000
141.	N O George/ A B Alphonsa			1,500
142.	Sam K S			1,500
143.	Roy Skariah/ Mini Roy			5,000
144.	M M John/ Sosamma John			2,500

Sr. No.	Name of allottee	No. of allotted	equity	shares
145.	Dr. Prasad Punnoose			1,500
146.	Sajeev Jacob/ Siji Rajeev			2,500
147.	Aleena Joseph			5,000
148.	Siji Rajeev/ Sajeev Jacob			2,500
149.	Nisha Shibu			5,000
150.	C K Sadananda Kurup			1,500
151.	G P Pillai			1,500
152.	Anoopa Joseph Thomas			5,000
153.	Suraj Prakash M J			2,500
154.	Benot Paulose/ V.T. Paulose/ Seema Vargheese M			2,500
155.	Anilkumar P.P			2,500
156.	Gitanjaly Sabu			5,000
157.	Muraleedharan K.			2,500
158.	Vinay Kumar T			5,000
159.	Davis K.A.			2,500
160.	Shibu C.T.			5,000
161.	Selimol Michael			5,000
162.	C.T. Sabu			5,000
163.	Mariamma Cherian			5,000
164.	Dr. Saleena Mathew			2,500
165.	John Joseph/ Vinu George			1,500
166.	Lukose B			1,500
167.	Dipu Issac			5,000
168.	M.A. Zachariah			2,000
169.	Sonia Bhaskar			1,500
170. 171.	Sajeev Joseph Beena Haridas			15,000
172.	Lijinu Abraham			2,500 2,500
173.	Thomas Abraham Mannil			2,500
174.	Balasubramanian K.S.			2,000
175.	Baby N.K./ Rani Baby			1,500
176.	Mercy Paulose			1,250
177.	John K. Mathew			1,500
178.	T.P. Kunjalachi Amma			2,500
179.	Bindu Susy George			1,500
180.	Sheeba Joseph			2,500
181.	Joseph Varkey			2,500
182.	Niecy Manjuran			2,500
183.	K.P. Cherian			2,500
184.	Biju Joseph			4,000
185.	Fr. Dr. Thomas Chakiriyil/ Sunu Thomas			2,500
186.	Suseela A.M/ Merlyn Rajan/ Jeslin Mathews Rajan			2,500
187.	Alias A.E/Basil Alias			1,500
188.	V. Venugopal/ Sini			2,200
189.	Johny Mathew/ Rosily John			5,000
190.	Soosy George			1,500
191.	Vinod Tharian Philip/ Pratibha G Nair			1,500
192.	Jolly S.N.			1,500
193.	Xavier P.J/ Annie Xavier			2,500
194.	Shaju Mathai			5,000
195.	Samanyu Mahendran			2,500
196.	Aswini S.K. Warrier			1,500
197.	Varkey M. Cherian			1,500
198.	Josmol			1,000
199.	Sobha Sreeraman			1,500
200.	Philomina E.X			1,500

Sr. No.		o. of lotted	equity	shares
201.	Joseph T. Kussakuzhiyil/ Celin E. Joseph			5,000
202.	P P Gopinatha Sarma/ Vinitha A Mallan/ Chandrakala G Sarma			1,000
203.	Annie Jacob/ Jacob Thomas			5,000
204.	Rajeena Sajee Vinod			1,750
205.	Eldhose T.K/ Siji P.K			1,000
206.	Alias P.V.			1,525
207.	Vijayan P.K			1,500
208.	Sajith John P			1,500
209.	Sunil John/ Bose Paul/ Paulose K.A.			2,500
210.	Sunil John/ Jancy Paul/ Paulose K.A.			2,500
211.	Aisoly Jacob			2,500
212.	Sreekumar Gopinathan Nair			5,000
213.	M P Kuriakose/ Mary Kuriakose			4,000
214.	Reji Varghese/ Varghese K V			1,500
215.	P M Jose			1,500
216.	Rajeena Sajee Vinod			1,000
217.	Subramanian N			500
217.				1,739
	Vijayakumar A C/ Padmini Vijayakumar Thomas E I			
219.				2,500
220.	Sreejaya Madavan Pilla			5,000
221.	Joseph P P			2,500
222.	Radhamony Amma			1,500
223.	Nisha M. M.			1,500
224.	Bindu Benny			2,500
225.	Mithun Davis			5,000
226.	Mithun Davis			5,000
227.	Jose K J			2,500
228.	Willy Antony Mookkan			1,500
229.	Priya George			2,500
230.	Mallika J			6,150
231.	Devasskutty A J			1,500
232.	Saramma Isaac			1,500
233.	Saju M Karuthedam			2,500
234.	John Varghese			5,000
235.	Joseph John			1,500
236.	Simon Mathew			2,500
237.	Thomas A J			2,500
238.	Raju K G			2,500
239.	George P V			2,500
240.	Jose Thomas			2,500
241.	Mary Oommen			5,000
242.	Chacko C.V.			5,000
243.	George K.P.			5,000
244.	Devassy Varuthunni			20,000
245.	Eldos Mathew			2,500
246.	Mathai K I			2,500
247.	Soman V.H.			5,000
248.	V.T. Joy			2,500
249.	George Mathew P			5,000
250.	K P Skaria			5,000
251.	Smitha Jayaraman			2,500
252.	Kuttappan K V			2,500
253.	Alvin Thomas John			2,500
254.	Peter Jacob			3,000
255.	Chinnamma Varkey			1,500
256.	Mary Kuriakose			4,000
250.	TIME J EXCELLENCES			1,000

Sr. No.	Name of allottee	No. of equity shares allotted
257.	Sajeev Joseph	16,250
258.	Kuriakose P P	1,500
259.	Dinu Joy	25
260.	Jeena George	5,000
261.	Ammini Aleyas	2,500
262.	Joy T J	2,600
263.	Chandran K.P.	5,000
264.	Karthikeyan N	1,000
265.	Sajith John P	500
266.	Mathew N T	2,500
267.	George Mather P/ Soji George	2,499
268.	Jose N E	2,500
269.	Manoj P Joseph	8,000
270.	Bipin George	2,500
271.	Chandra Babu M S	2,600
272.	Behanan T M/ Alice Behanan	10,000
273.	Shibu T Varghese	6,57,061
274.	Alexander K M	1,500
275.	Mahendran Channanaveetil Puthenpurayil	5,000
276.	Joy P Jacob	2,500
277.	Purushothaman Pillai G	1,500
278.	P K Sugathan	4,750
279.	Shaju George	11,500
280.	Jacob T Abraham	2,500
281.	Anoop C Xavier	25,000
282.	Mathew P Skariah	1,500
283.	Sivarama Krishnan K P	10,000
284.	Paul Varghese	2,500
285.	Jaimol K Mani	2,500
286.	Abraham A V	2,500
287.	Rojo Joseph Nandakumar K	2,500
288.		2,500
289.	George Joseph	17,500
290.	Stephen N M	2,500
<u>291.</u>	Tona Jacob	5,125
292. 293.	Joseph A A Mercy Sebastian	2,500 16,250
<u>293.</u> 294.	Leelamma Mani	5,000
<u>294.</u> 295.	Glaimy Alex	10,000
296.	Rajendran P P	2,500
<u>290.</u> 297.	Sunny Joseph	12,500
298.	Reena Sunny	15,000
299.	Pathrose K P	1,000
300.	Joseph Gerald	2,500
301.	Sebastian C Kappen	18,750
302.	Muraleedharan K V	5,000
303.	Siji Paul	2,500
304.	Maggy	5,000
305.	Eldho Roy	5,000
306.	Saji George	5,000
307.	Sadanandan P R	1,500
308.	Unni S Kappen	21,000
309.	Simi Dharman	2,500
310.	Jayan K George	7,500
311.	Saiby Jacob	2,700
312.	Saju M Karuthedam	2,500
		2,300

Sr. No.	Name of allottee	No. of equity shares allotted
313.	Mini Roy	5,000
314.	George Kuriape	23,962
315.	Sabu Paul	12,500
316.	Elen Elu Shibu	2,93,750
317.	Biji Shibu	4,37,940
318.	Saritha Sunil	833
319.	Aleyamma Varghese	3,17,096
320.	Bindu Sabu	2,500
321.	Roy Skariah	5,500
322.	Seena Justine	2,500
323.	Midhun Ittoop	25,000
324.	Kripa Sunny	12,500
325.	Eldo N I	2,500
326.	Thomas Cherian	7,500
327.	Ruby Shaju George	2,500
328.	Zeenath Sugathan	1,250
329.	Mallika J	2,500
330. 331.	Jayendran Nair A N Francis T K	750
332.	Jijo T K	1,500 3,375
333.	Sujatha A K	2,500
334.	T T Joseph	2,500
335.	Kunnel Mathai Korah	2,500
336.	P O Antony	2,500
337.	Joseph Mathew	1,000
338.	Linett David V	2,500
339.	Geetha Mohan	2,500
340.	Martin P Joseph	10,000
341.	Seldha Biju	4,000
342.	Basil Lalu	1,000
343.	Simon Mathew	2,500
344.	Samson Chacko	2,500
345.	Dinu Paul	5,000
346.	Thelakkat Nandakumar	2,500
347.	Chiramel Thomas Sabu	21,500
348.	Suma Rajagopal	2,500
349.	Niranjana Sabu	5,000
350. 351.	Narendran K/ Sreedevi T N K Noorjehan	500 2,000
352.	Vithya Pallikudiyil	1,500
353.	Abraham Vaidyan	2,500
354.	Aswathy Merin Roy	2,500
355.	Sreedharan Nair K	6,500
356.	Rajeev Sankar Narayan	2,500
357.	Jose C D	2,500
358.	Ittoop K O	25,000
359.	Remadevi P K	2,500
360.	Davis K.A.	2,500
361.	Balasubramanian A K	2,500
362.	M P Avarachan	2,000
363.	K Prathapachandran Nair	7,500
364.	Nanoo Sharma	2,500
365.	Babu Kollara Dharman	2,500
366.	Paul V George	5,000
367.	K Abdulrahiman	9,000
368.	Steffy Rose M S	7,500

Sr. No.	Name of allottee	No. o	f equity	shares
369.	John Philipose	unotte	<u>*</u>	2,500
370.	Thomas A J			9,000
371.	Jose M K			1,500
372.	Saju Antony Kalaparamath Pathadan			2,500
373.	P P Biju			2,500
374.	Johnson Jose			2,500
375.	Joemon Jose			2,500
376.	Vijayaranjan K K			5,000
377.	Tomy Joseph			2,500
378.	Anithamol Rajan			2,500
379.	Akhil Thomas			2,500
380.	Koshy M K			2,500
381.	Glory Thomas			5,000
382.	T.I. Jose Thachil			2,500
383.	Siby Varghese			1,500
384.	Geetha Paul K			16,500
385.	Anoopa			5,000
386.	Shine Theressa Shibu			2,500
387.	Thayyil Venugopal Sabu			2,500
388.	Mathai Augusty			60,000
389.	Sebastian Chowattukunnel			2,800
390.	Mathew K C/ Sosamma C V			2,500
390.	Rita James/ James John			3,500
391.	T R Thilakan			2,500
393.	K T Varghese T V Abraham			5,200
394.				2,500
395.	Joseph Antony V Jacob P I			2,600
396.				6,500
397.	Gopalakrishnan M R Jobin Tom			1,000
398.	Francis George			2,000
399.	C			2,500
400.	Anju Sajeev			5,000
401.	Shyam Bhaskaran			7,000
<u>402.</u> 403.	Josan Padayatty Devassykutty			2,500
	Lissy Yeldose			3,750
404.	Elizabeth Mooney			7,500
405.	Anu Elizabeth			1,500
406.	Liza Thomas MNIP I			500
407.	M N Babu			1,250
408.	Cyriac Joseph Pattara			2,500
409.	Serah Mathew Vinod Panicker			2,500
410.	Kuriakose Eldhose			2,625
411.	Subi Shaju Arangath			2,000
412.	Vasudevan K			3,000
413.	K K Anil Kumar			2,500
414.	Kuriachan K Kuruvila			5,000
415.	Joseph M P			2,500
416.	M P George			1,500
417.	P P Deenamma			5,000
418.	Annie Poulose			2,500
419.	Amrutha Paulson			5,000
420.	Anitha Hariharan			2,500
421.	Gitanjaly Sabu			7,500
422.	Chalackal Madhavan Baiju			2,500
423.	Sreedevi Lohidaksham			2,625
424.	Vatsa Korah Poulose			6,000

Sr. No.	Name of allottee	No. allott	equity	shares
425.	P O Avirachan			5,000
426.	Suja Tomy			3,000
427.	P N Narayanan Nambissan/ Gowri P T			2,500
428.	Fancy Babu			2,500
429.	Tessy Joseph			1,000
430.	Babu M P/ Fancy Babu			2,500
431.	Byju Kuriakose			1,000
432.	Ancy K Kuriakose			2,500
433.	Fance Joseph			5,125
434.	Vivek Lohidakshan			2,500
435.	P T Gowri			2,500
436.	George Thanangadan			2,500
437.	Lizzy Jimmy			2,500
438.	E. M. Jimmy			2,500
439.	Shiju C.K.			2,500
440.	Sridhanya			2,500
441.	Anil K George			7,500
442.	Jahan			2,500
443.	Kunhappan A.			2,500
444.	Mary K A			1,250
445.	Biju N S			5,000
446.	Mathai K G			2,500
447.	Kuriakose O P			2,500
448.	Benny C Pozheliparambil			2,500
449.	Saju T Nair			2,500
450.	Victory Jozy			1,500
451.	Anitha Gopi			1,500
452.	Nalpat Sebastian Jose			50,000
453.	Sheeba Thomas			5,000
454.	Eldose Varghese			2,500
455.	Baby K I.			5,000
456.	Smitha Jose Akkara			20,000
457.	Annie Jacob			2,500
458.	Reji Kuriakose			74,650
459.	Paul Abraham Sabu Paul			5,500
460.	Sheela Nithyanandan			77,499 2,500
461. 462.	Lilly Jose			2,500
463.	Oonnunny Abraham			2,000
464.	Kodath Pappu Madhavan			2,500
465.	Peeyus Antony			10,517
466.	Aleyas Varghese			2,500
467.	Kunjappan C B.			1,000
468.	Jenny Rose Jacob			5,000
469.	V P Unnikrishnan			3,000
470.	Johny			2,750
471.	Thomas Isaac			3,750
472.	Sivadas K R			5,000
473.	George Antony			5,000
474.	Anu Mohanan			3,500
475.	Riya Titus			5,000
476.	Ratheesh V Narayanan			2,500
477.	George Thomas			2,500
478.	Rani George			2,500
479.	Reena Lynus			62,500
480.	Suresh Karuthara Velu			7,500
				,

Sr. No.	Name of allottee	No. of allotted	equity	shares
481.	Gopalakrishnan T E			6,250
482.	Priya Sebastian			4,500
483.	Sebastian M V			5,000
484.	Jomon Joy			250
485.	Jiby Yohannan			1,000
486.	Princy Jojo			2,500
487.	Lilly Paul			2,500
488.	Joseph M			5,000
489.	Elizabeth George			17,500
490.	Mathew K Kuriakose			2,000
491.	Winston Paul			2,500
492.	Nikhil John			6,000
493.	Radhakrishnan P P			2,500
494.	Sosamma			10,000
495.	Sandeep C C			2,500
496.	Baby Abraham			500
497.	Jiny Devassy			2,000
498.	Mary Baby			5,000
499.	Paul Abraham/ Annie P Oommen			2,500
500.	Vadassery Kalister Lynus			60,000
501.	Milna Sibi			2,500
502.	Holy Roy			2,500
503.	A R Ravivijay			2,500
504.	Raseena Kochumon/ Kochumon Kottai			2,500
505.	Xavier Joseph Edattu/ Annamma Xavier			3,000
506.	Priya Shaji			2,500
507.	Elen Elu Shibu			75,000
508.	Pynadadhu Jacob George			22,257
509.	Salim A A			5,000
510. 511.	Dheepa Kenvin Esabella Johnson			2,500
511.	Neelan Madhavab			6,500 2,500
513.	Lal P P			
514.	Vincent Padamadan			4,000 2,500
514.	Baiju P P			2,500
516.	Anjali Alex Aerathu			2,500
517.	Mariya P Kottam			25,000
517.	Shaiby Kuruvilla			500
519.	M K Krishnakumar			500
520.	Francis P C			2,500
521.	Ajin Kuriakose			2,500
522.	Sanju Baby/ Baby KI			5,000
523.	Eldose Varghese/ Shobha K Poulose			2,500
524.	Jacob Thomas Pathumpadam			5,000
525.	Saneesh K S		2	2,50,000
526.	Verghese Kuruvilla			2,500
527.	Elizabeth Joju/ Joju Philip			2,500
528.	Biju Varghese			6,125
529.	Annamma Thomas			3,500
530.	Nomy Else Philip			2,600
531.	Dileep Thomas			2,500
532.	Joseph Devassy			2,800
533.	Jerin Jose			2,500
534.	Mechery Sebastian Paul			2,500
535.	Karimpanackal Velayudhan Suresh			2,500
536.	Varghese Edacheril Mathai			1,500

Sr. No.	Name of allottee	No. of allotted	equity	shares
537.	Menacherry Joseph Varkey			1,500
538.	John Philipose			1,500
539.	Saleena Mathew			1,250
540.	Vijayan K S			2,500
541.	K P Skaria			5,000
542.	Madhu P			2,500
543.	Lisma Louvi			2,500
544.	Lukose B			2,500
545.	Geo Joesph			2,500
546.	Reena George			2,500
547.	Sindhu			3,500
548.	Kolencheril Avara Jose			28,500
549.	Abi Antony			4,000
550.	Mampilly John Baby			24,000
551. 552.	Tony Jose			5,000
553.	Anu Denny			10,000
554.	Simi Gijo Sudhakaran T K			20,687 500
555.	Shyam Bhaskaran			5,000
556.	Thomas M C			1,000
557.	Martin P Antony			3,090
558.	Sonia Bhaskar			500
559.	Manu Saju			15,000
560.	Chinnamma Varkey			1,000
561.	Kuriyedath Joseph Johny			20,000
562.	Aji Paul			2,500
563.	Deepa P G			2,500
564.	Jitha Chummar			1,500
565.	Phiji Jose			1,250
566.	Mathews K V			2,500
567.	Soman V H			2,500
568.	Ria Chummar			1,500
569.	Beena George			1,500
570.	Jose M O			5,000
571.	Reji Pradeep			2,500
572.	Edward George			2,500
573.	Ashik Jose Pozhaliparambil			2,500
574.	Poulose K R			2,500
<u>575.</u>	Raju K K			2,500
<u>576.</u>	Jijimon Joseph			10,000
577.	Poulose P P			2,500
<u>578.</u>	Alexander P R			5,000
579. 580.	Jayasree J Tony Kannath Jose			2,500 2,500
581.	Boany Paul P			1,500
582.	Sucy John			2,500
583.	Reji Mathew			5,000
584.	Abraham Raju			1,000
585.	P M Mooney			5,000
586.	Mathew Joseph			2,500
587.	Joy Chittethuparayil George			3,750
588.	Sunil Varkey			4,166
589.	Kudiyattil Joseph George			1,000
590.	Biji George			2,500
591.	Prakash Chacko			2,500
592.	Lovely Prakash			2,500

Sr. No.	Name of allottee	No. allott	equity	shares
593.	N A George/ Lilly George			3,750
594.	Leelamony George			2,800
595.	Kavitha Johnson			2,625
596.	Alphonsa Jose			2,625
597.	Tharakanmeloot Varghese Jobi			2,500
598.	Leena Jobi			5,000
599.	Mulakath Kuriakose Paulose			1,000
600.	Therat Achuthan Purushothamannair			2,500
601.	Jose K J			10,000
602.	Koottungal Chacko Mathai			1,500
603.	Bose Paul			2,500
604.	Keerthi Karayil Ashok			5,000
605.	Josen Mathew			5,250
606.	Joseph Varkey			5,500
607.	Celine M D			2,500
608.	Rani Cherian			6,000
609. 610.	Melfy Philip			2,000
611.	Remya Raj Varghese John Koomullil			1,000 2,500
612.	Moncy Varughese			2,500
613.	Kallumkal Pappan George			5,000
614.	Sonu Saju			2,500
615.	Bindu Peeyus			61,375
616.	Erin Lizbeth Shibu		1	,66,125
617.	Jacob Kaiparampil Joseph			2,500
618.	Davis P A			5,000
619.	Jestin Jose			5,000
620.	Vijayakumar Pottayil			2,500
621.	Kesavan Prasannadevi			750
622.	Remya Ratheesh			2,750
623.	Kumar Suresh Bindu			2,500
624.	Jiby George			2,500
625.	Nidhin Aleyas			2,625
626.	Mullangath Prathapan Arun			2,500
627.	Babu Kurian			5,000
628.	Chirayil Itty Kunjumon			2,500
629.	Pozhaliparambil Chakkoru Anto			2,500
630.	Sanitha Shaji			755
631.	Calvin Joe Chakramakkil			2,500
632. 633.	Chirayath Antony Francis Lakshmy Raveesh			2,500 2,500
634.	Josekutty Kollentekizhakkethil			5,000
635.	Suresh Kapparath			2,500
636.	Titto Francis			2,500
637.	Deepthy			2,500
638.	3A Capital Services Limited			250
639.	Rani Cherian			4,000
640.	Sophiamma Varghese			2,500
641.	Somanathan Nair T P			2,500
642.	Varughese Baby			1,250
643.	Annamma George			1,500
644.	Thankachan M			2,500
645.	Geetha R Nair			2,500
646.	Santha Kumari			2,500
647.	Annamma Abraham			2,500
648.	K D Ashok			30,000

Sr.	Name of allottee	No.	of	equity	shares
No.		allo	ted		
649.	A A Thampi				2,500
650.	George Joseph				1,500
651.	Nimmy Sandeep				2,500
652.	Baburajan A V				5,000
653.	Teena Jossy				2,500
654.	Saji Varkey				2,500
655.	Shiny Mathew				6,000
656.	Amala Pallippat Davis				2,500
657.	Thomas E P				2,625
	Total			57	,43,750

4. Private Placement of 6,61,09,200 Equity Shares made to the following 132 allottees, as enlisted in the return of allotment filed:

Sr. No.	Name of allottee	No. of equity shares allotted
1.	Paul John Pathadan	3,00,000
2.	Achamma George	1,00,000
3.	Roy George	1,00,000
4.	Nevil Chacko Pathadan	1,00,000
5.	Alvin Thomas John	32,000
6.	Sugathan PK	80,000
7.	Raveendran Nair	50,000
8.	Kulangara Mathew Abraham	1,20,000
9.	Sunny Joseph	50,000
10.	P K Chacko	1,00,000
11.	Francis P K	1,00,000
12.	Roy Abraham	1,01,000
13.	Robinson George	1,00,000
14.	Santhosh Sebastian Antony	1,00,000
15.	Venugopal K C	50,000
16.	Lukose B	50,000
17.	Babu	1,00,000
18.	Deepa P G	80,000
19.	Babu Kollara	75,000
20.	Rajasekharan K B	50,000
21.	Aswathi V S	1,00,000
22.	Girija Sukumaran	2,00,000
23.	Sudesh Kottilil Achuthan	50,000
24.	Anisha Boany	45,000
25.	Saramma Boany	45,000
26.	P Boany Paul	1,25,000
27.	V K Narayanan	50,000
28.	A M Salim	50,000
29.	Cici Tharu	60,000
30.	Achamma Antony	50,000
31.	Mathew Madukkamoottil Abraham	50,000
32.	Mathew Varghese K	50,000
33.	DR Jaslin Sajil	50,000
34.	Manu Saju	1,00,000
35.	Sindhu S	50,000
36.	Alexander P R	50,000
37.	Rosamma George	1,00,000
38.	Nomy Elsa Philip	1,00,000
39.	Jose C D	50,000
40.	Joseph A A	50,000

Sr. No.	Name of allottee	No. of equity shares allotted
41.	Raju K Varghese	1,00,100
42.	Jose P A	50,000
43.	Lakshmi P S	50,000
44.	Gifty Francis	50,000
45.	Dolly Thomas	1,00,000
46.	Merin Chacko	50,000
47.	Arun Boany Pilinattu	20,000
48.	Shyama Prabhakaran	20,000
49.	Baburajan A V	50,000
50.	Krishnakumar K	50,000
51.	Issac Meleth John	2,00,000
52.	George Mathew Paluparambil	50,000
53.	Abraham P A	50,000
54.	Stephen Antony K	50,000
55.	Martin P Antony	88,000
56.	Cherian S Tharakan	1,00,000
57.	Reo KA	50,000
58.	James Abraham	1,00,000
59.	George Varghese	25,000
60.	K T Varghese	50,000
61.	Saji Kurivilla Jose	50,000
62.	Prathapa Chandran P	50,000
63.		2,00,000
	Deepak C Jasim A S	
64.		50,000
65.	Chandran K P	50,000
66.	Geo Joseph	1,00,000
67.	James Jacob	50,000
68.	Saju Antony K	50,000
69.	Chacko C V	1,00,000
70.	Valsala Paily	50,000
71.	Rita James	50,000
72.	Geetha Paul K	50,000
73.	Jose K A	1,00,000
74.	Mahendran C P	50,000
75.	Sabu C T	50,000
76.	Muralikrishnan	50,000
77.	Joseph Devassy	50,000
78.	Pavan R Pujari	1,20,000
79.	Sajith S	2,00,000
80.	Muringathara Chandy Cherian	1,00,000
81.	Rekha Varghese Tharayil	50,000
82.	Joy Komban Varghese	50,000
83.	K Vasudevan	37,000
84.	Manjula S Pattil	80,000
85.	George Mathew	50,000
86.	Shyam Bhaskaran	50,000
87.	Asokan K	1,20,000
88.	Venkatesh Vasant Shiraguppi	80,000
89.	Priyadarshini Gadad	1,20,000
90.	Muraleedharan K V	50,000
91.	Niranjana Sabu	50,000
92.	Gitanjaly Sabu	50,000
93.	Vijayashankar Narayanankutty	50,000
94.	Paul Abraham	50,000
95.	Behanan T M	1,00,000
96.	Vidyadharan Nalothukudy Ayyappan	50,000
90.	viayaanaran malomukuuy Ayyappan	50,000

Sr. No.	Name of allottee	No. of equity shares allotted
97.	Lincy George	50,000
98.	Saju M Karuthedam	50,000
99.	Tom Thomas	50,000
100.	Subin K R	50,000
101.	Leelamma S	50,000
102.	Raju Thomas	50,000
103.	Sunny George	1,00,000
104.	Dr P R Hareendra Sarma	1,00,000
105.	Rahul Gautham V E	32,000
106.	Jacintha Thomas	50,000
107.	Leena Cherian	50,000
108.	Samuel Thomas	50,000
109.	MD Celine	50,000
110.	Thahira A	50,000
111.	Chinnu Mol E S	50,000
112.	Smitha Jose Akkara	50,100
113.	Mathew V Eapen	24,000
114.	Binoy Mathai	1,50,000
115.	Mathew P J	50,000
116.	Suma Rajagopal	50,000
117.	Reji Mathew	1,00,000
118.	Arakal Bhaskaramenon Purushothaman	50,000
119.	Alena Tresa James	1,00,000
120.	Jacob Mathew	1,00,000
121.	George P C	1,00,000
122.	Saju George Sebastian	80,000
123.	George N A	50,000
124.	George Thomas	1,00,000
125.	Anish John	1,00,000
126.	Shibu T Varghese	1,80,00,000
127.	Biji Shibu	1,30,00,000
128.	Elen Elu Shibu	25,00,000
129.	Erin Lizbeth Shibu	25,00,000
130.	Southern Associates	1,20,00,000
131.	Prime Capital Developers	80,00,000
132.	KLM Assetfin	10,00,000
	Total	6,61,09,200

5. Bonus Issue of 1,86,72,779 Equity Shares made to the following 1,082 allottees, as enlisted in the return of allotment filed:

Sr.	Name of allottee	No. of equity
No.		shares allotted
1.	Chinnamma Kuriakose	5,700
2. 3.	Bindu Peeyus	57,200
3.	Simi Jijo	5,900
4.	Ann Jose	10,000
4. 5.	Jijo M Varghese	4,700
6.	Aleyamma Varghese	3,65,645
7.	Jose Sebastian Nalpat	1,50,000
8.	Joby George	1,00,000
9.	Ganesan A V	5,000
10.	Joseph C George	15,300
11.	Reshmi Joseph	8,700
12.	Johny P A	5,000
13.	Gayathri Sankar	5,000

Sr. No.	Name of allottee	No. of equity shares allotted
14.	Cilmi Eldho	5,000
15.	Antony A O	10,000
16.	Sajimon George	5,000
17.	Siby Skaria	10,000
18.	Jai M Paul	5,000
19.	C V Jacob	10,000
20.	Mathai C V	5,000
21.	Paulson Joseph	10,000
22.	P J George	40,000
23.	Sybi Varghese	20,000
24.	Baby Mathew	1,50,000
25.	Jacob George	3,500
26.	Varghese George	3,500
27.	Shiby T S	10,000
28.	Bino Kurian	5,000
29.	Shinto Thomas	20,000
30.	Ittoop K O	68,000
31.	Lissy Ittoopp	72,000
32.	Grace Siby Joseph	10,000
33.	Elizabeth George	12,000
34.	Thresiamma Joy	5,000
35.	Reena Varghese	5,000
36.	Biju John	2,500
37.	Sebastian P J	10,000
38.	Julie Josen	5,000
39.	Amal Dev Tony	5,000
40.	Anil K George	5,000
41.	Gopinathan K	5,000
42.	Thommachan V U	10,000
43.	Nicey George	10,000
44.	Cherian K P	5,000
45.	Balu Raj Tony	10,000
46.	Joseph M C	10,000
47.	Joseph Thomas	2,000
48.	Purushothaman M K	2,000
49.	Bindhu Baiju	5,000
50.	Marykutty Uthuppan	5,000
<u>51.</u> 52.	Santhamma Padmanabhan Sabu Paul	5,000
		45,000
53. 54.	Elezabeth Mathew Soy V U	2,000 10,000
55.	E M Bijukumar	10,000
<u>55.</u>	Kurian Joseph	5,000
57.	Vimal Kumar	5,000
58.	Peter K A	5,000
<u>58.</u>	Tomy C A	5,000
60.	Kuriakose Mathew	5,000
61.	Jaimon Joseph	5,000
62.	Boby Paul	5,000
63.	Elen Elu Shibu	19,555
64.	Anitha Mol	5,000
65.	George Jacob A K	40,000
66.	Reji Kuriakose	35,000
67.	P J George/Sherly George	10,000
68.	Reshmi Joseph/Joseph C George	10,000
69.	Girija V/Subramanian N	5,000
07.	Onlya 1/Duolamaman 11	5,000

Sr. No.	Name of allottee	No. of equity shares allotted
70.	Lilly George	5,000
71.	Jose M O	10,000
72.	Sasidharan K/Ralceme S	5,000
73.	Sasidharan K/Kelshibe N S	10,000
74.	James P J/Josephin	5,000
75.	Shibu Issac	10,000
76.	Princy Julian	15,000
77.	George K/Kurian George	5,000
78.	Paul Punnoose/V P Punnoose/Sheeba Punnoose	10,000
79.	Deepa Mary Paul	5,000
80.	Sen P Mammen	10,000
81.	Sudarsanan M R	5,000
82.	Geetha Sabu	10,000
83.	C T Roy	10,000
84.	Bency Jose Mundadan	10,000
85.	Dr. Prasad Punnoose	3,000
86.	Aleena Joseph	10,000
87.	Nisha Shibu	10,000
88.	G P Pillai	3,000
89.	Anoopa Joseph Thomas	10,000
90.	Anilkumar.P.P	5,000
91.	Gitanjaly Sabu	10,000
92.	Muraleedharan.K	5,000
93.	Vinay Kumar.T	10,000
94.	Shibu.C.T	10,000
95.	Selimol Michael	10,000
96.	C.T.Sabu	10,000
97.	Dr.Saleena Mathew	5,000
98.	John Joseph/Vinu George	3,000
99.	Beena Haridas	5,000
100.	Lijinu Abraham	5,000
101.	Thomas Abraham Mannil	5,000
102.	Baby.N.K/Rani Baby	3,000
103.	T.P.Kunjalachi Amma	5,000
104.	Niecy Manjuran	5,000
105.	K.P.Cherian	5,000
106.	Suseela.A.M/Merlyn Rajan/Jeslin Mathews Rajan	5,000
107.	V.Venugopal/Sini	4,400
108.	Soosy George	3,000
109.	Vinod Tharian Philip/Prathibha G Nair	3,000
110.	Jolly.S.N	3,000
111.	Xavier.P.J/Annie Xavier	5,000
112.	Shaju Mathai	10,000
113.	Varkey.M.Cherian	3,000
114.	Josmol	2,000
115.	Rajeena Sajee Vinod	3,500
116.	Alias.P.V	3,050
117.	Sunil John/Jancy Paul/Paulose K.A.	5,000
118.	Aisoly Jacob	5,000
119.	Sreekumar Gopinathan Nair	10,000
120.	P M Jose	3,000
121.	Rejeena Sajee Vinod	2,000
122.	Subramanian N	1,000
123.	Vijayakumar A C/Padmini Vijayakumar	3,478
124.	Sreejaya Madavan Pilla	10,000
125.	Joseph P P	5,000

Sr.	Name of allottee	No. of equity
No.	D "	shares allotted
126.	Radhamony Amma	3,000
127.	Bindu Benny	5,000
128.	Mithun Davis	10,000
129.	Mithun Davis	10,000
130.	Biji Abraham John	5,000
131.	Aleyas K C	5,000
132.	Mini Roy	10,000
133.	Fr.Dr.Thomas Chakiriyil/Sunu Thomas	5,000
134.	Sajeev Joseph	80,625
135.	Raju K G	5,250
136.	Surendran/Radha Surendran	10,000
137.	George C Chacko	1,000
138.	Mathews Jacob	5,000
139.	Kuriakose P P	3,150
140.	Dinu Joy	52
141.	Paulose Benny Paul	5,000
142.	Jeena George	10,500
143.	Elezabeth Mathew	2,100
144.	Govinda Saseendra Prabhu	2,000
145.	Ammini Aleyas	5,250
146.	Aleyas K C	250
147.	Joy T J	5,460
148.	George P V	5,000
149.	Jancy Jose/Jose P.A.	1,000
150.	Binoy Mathai Dr	15,000
151.	Avarachan.K.V	1,600
152.	Rajasekharan K.B./Thankam Rajan	5,000
153.	Chandran .K.P.	15,500
154.	Karthikeyan N	2,100
155.	Sajith John P	3,050
156.	Mathew N T	5,250
157.	George Mathew P/Soji George	5,249
158.	Biju Varghese	10,500
159.	Jose N E	5,250
160.	Pulinattu Boany Paul/Saramma Boany	12,500
161.	Manoj P Joseph	16,800
162.	Sheela Rajesh/Rajesh Parempat	2,000
163.	Komayil Pathrose Ouseph	5,000
164.	Bipin George	5,250
165.	George Varghese	2,500
166.	Rajagopala Pillai K/Preethy A R	1,000
167.	Chandra Babu M S	5,460
168.	Behanan T M/Alice Behanan	31,000
169.	Joseph K.V	1,600
170.	Shibu T Varghese	31,79,828
171.	Alexander K M	4,150
172.	Mahendran Channanaveetil Puthenpurayil	15,500
173.	Joy P Jacob	5,250
174.	Purushothaman Pillai G	3,150
175.	P K Sugathan	17,975
176.	Mariamma Cherian	10,500
177.	Shaju George	39,585
178.	Jacob T Abraham	5,250
179.	Alice Jacob Pathadan	2,500
180.	Anoop C Xavier	52,500
181.	Mathew P Skariah	3,150
·		-,

Sr.	Name of allottee	No. of equity
No.	C 1 1 1	shares allotted
182.	George Joseph K	1,600
183.	Prasad Vaidyan P K	2,000
184.	Ramesan .P	2,000
185.	K A Sudesh	5,000
186.	Sivarama Krishnan K P	21,000
187.	Paul Varghese	5,250
188.	Arun Boany Pulinattu	2,000
189.	K M Saramma	2,000
190.	Achamma Antony	8,300
191.	Anil C Joseph	2,000
192.	Jaimol K Mani	5,250
193.	Dipu Eldho Issac	10,500
194.	Xavier P V	5,250
195.	Valsala Paily	5,000
196.	Abraham A V	5,250
197.	Pushpangathan M A	1,000
198.	Sheela Vincy Mathew	5,000
199.	Rojo Joseph	5,250
200.	Binu Baby Kurian	2,000
201.	Nandakumar K	5,250
202.	Jaya Varghese	5,000
203.	George N O/Alphonsa A B	3,150
204.	Vincy V Mathew	5,000
205.	Jose Thomas	5,250
206.	Roy George	10,000
207.	Joseph John	3,150
208.	George Joseph	86,750
209.	Stephen N M	5,250
210.	Maymol Philip	5,000
211.	Tona Jacob	10,762
212.	Joseph A A	10,250
213.	Biju Mathew	10,000
214.	Mercy Sebastian	34,125
215.	Leelamma Mani	10,500
216.	Baby Joseph	5,512
217.	Jaimon Joseph	250
218.	Glaimy Alex	21,000
219.	Thomas Abraham Mannil	250
220.	Rajendran P P	10,250
221.	Sunny Joseph	31,250
222.	Reena Sunny	46,500
223.	Sadanandan Sasidharan	5,000
224.	Sosamma Chacko	5,000
225.	Mebin Varghese	2,000
226.	Arya Sasidharan	8,000
227.	Pathrose K P	2,100
228.	Lijinu Abraham	250
229.	Joseph Gerald	10,250
230.	Sebastian C Kappen	39,375
231.	Beena Sojan	5,250
232.	Muraleedharan K V	15,500
233.	Radhamany Amma	150
234.	Lilly George	250
235.	Biju Jospeh	8,400
236.	Priya George	5,000
237.	Reena Sony	5,250
	· · · · · · · · · · · · · · · · · · ·	3,230

Sr. No.	Name of allottee	No. of equity shares allotted
238.	Siji Paul	5,250
239.	Maggy	10,000
240.	Eldho Roy	26,250
241.	George P C	10,000
242.	Saji George	10,500
243.	Roney John Vadakken/Vadakken Jacob John	5,250
244.	Sadanandan P R	3,150
245.	Varghese Jose	7,350
246.	Unni S Kappen	44,100
247.	Simi Dharman	5,250
248.	Jayan K George	15,750
249.	Saiby Jacob	5,670
250.	Saju M Karuthedam	15,500
<u>250.</u> 251.	Mini Roy	11,000
251. 252.	George Kuriape	45,321
<u>252.</u> <u>253.</u>	Sabu Paul	28,500
<u>253.</u> 254.	Elen Elu Shibu	8,67,852
255.	Biji Shibu	
<u>255.</u> 256.	Saritha Sunil	22,19,674
		1,749
257.	Aleyamma Varghese	6,84,184
258.	Bindu Sabu	5,250
259.	Roy Skariah	16,800
260.	Raju K Varughese	10,010
261.	Jose P A	6,200
262.	Seena Justine	5,250
263.	Biju John Njondimakal	125
264.	Lincy Abraham	34,916
265.	Midhun Ittoop	52,500
266.	Chinnu Mol E S	5,000
267.	Kripa Sunny	31,250
268.	K P Kuriakose	10,000
269.	Eldo N I	5,250
270.	Manoj Vengasseril Kuriakose	1,21,275
271.	Thomas Cherian	11,550
272.	Joseph Sebastian	4,000
273.	Muralikrishnan .	5,000
274.	Ruby Shaju George	5,250
275.	Zeenath Sugathan	2,625
276.	Mallika J	18,165
277.	Jayendran Nair A N	1,575
278.	Mathew Varghese K/Varghese Mathai K	5,000
279.	George Jacob A K	101,025
280.	Louie Alexander	3,000
281.	Sunil John/Bose Paul/Paulose K A	8,750
282.	Paulose K A/Kumari	14,000
283.	Davis P K/George Davis/Nichol Davis	3,150
284.	Kunnathkudy Varghese Varkey/Beena Jacob Koickal	2,500
285.	Soy Uthuppu Vattappillil	500
286.	Thomas Joseph Arambankudi/Achamma Thomas	10,500
287.	Manjooran Abraham Zacheria	4,200
288.	Vidyadharan Nalothukudy Ayyappan/Thoombayil Velu Prameela	10,250
289.	Puthenveedu Padmanabha Mallen Gopinathasarma/Anand Vinita/Chandrakala	2,000
	Gopinatha Sharma	,
290.	Puthenveedu Padmanabha Mallen Gopinathasarma/Chand Rakala Gopinatha	7,000
	Sharma/Anand Vinita	•
291.	Johny Mathew/Rosily John	10,000

Sr.	Name of allottee	No. of equity
No.		shares allotted
292.	Roy Skariah/Mini Roy	10,000
293.	Francis T K	3,150
294.	Jijo T K	48,754
295.	Sujatha A K	5,250
296.	T T Joseph	5,512
297.	Kunnel Mathai Korah	5,250
298.	Jijo M Varghese	9,500
299.	Prasad Lekshmanan	2,000
300.	Aswathi Sasidharan Veliyil	10,000
301.	Stanly A Antony	10,000
302.	Anju Manohar	5,250
303.	Vijayamohanan M K	10,500
304.	Alena Tresa James	10,000
305.	Merin Chacko	5,000
306.	Annamma Abraham	5,250
307.	Dolly George	10,250
308.	Polayilvadakkethil Ramachandran Pillai Krishnakuma	2,000
309.	Lakshmi Perumbillil Sivadasan	5,000
310.	Elavangal Jacob Romeo	2,000
311.	Velayudhan Mythili	2,000
312.	Joseph Joseph Thomas	2,000
313.	Madathil Marath Vijayakumari	4,800
314.	Samanyu Mahendran	5,000
315.	Chitra Visweswaran	5,000
316.	Payyapilly Antony Wilson	10,000
317.	Mathew Joseph Vayalil	2,000
318.	P J George	800
319.	Joseph Mathew	2,100
320.	Neduvely Narayanan Reji	3,200
321.	Linett David V	5,250
322.	Geetha Mohan	11,916
323.	Martin P Joseph	21,000
324.	Asokan K	12,000
325.	Seldha Biju	11,412
326.	Basil Lalu	2,100
327.	Shiny Manoj Arackal	5,000
328.	Simon Mathew	13,000
329.	Chitra Visweswaran/Sankaraiy Er Yegna Visweswaran	250
330.	Sudha Rajagopalan/Payyakkal Rajagopalan	2,000
	Joseph K J	
331.		3,200 5,250
332.	Samson Chacko	5,250
333.	Dinu Paul	10,500
334.	Thattampuram Poulose Kunjalachiamma	<u>250</u>
335.	Mini Baby	5,000
336.	Varghese Thomas Kocheril	5,000
337.	Anu Joy	5,000
338.	Thelakkat Nandakumar	5,250
339.	Chiramel Thomas Sabu	50,650
340.	Sibi Joseph Pulloppillil	2,000
341.	Joseph N Thomas	4,000
342.	Tomy C A	250
343.	Muringathara Chandy Cherian	10,000
344.	Suma Rajagopal	10,250
345.	Niranjana Sabu	15,500
346.	Issac Meleth John	30,000
347.	Anthony Claro Dsouza	2,500

Sr. No.	Name of allottee	No. of equity shares allotted
348.	Joseph V J	2,000
349.	John K Mathew	5,233
350.	Raju Thomas	5,000
351.	Saramma Isaac	3,000
352.	Jayan Paul	10,000
353.	Narendran K/Sreedevi T N	1,050
354.	Dennis Thomas	5,512
355.	E I Thomas	5,250
356.	Thomas John Palekkudy	5,250
357.	Sebastian K C	3,000
358.	Rajeev J	5,000
359.	K Noorjehan	4,200
360.	Varghese George	175
361.	Vithya Pallikudiyil	3,150
362.	Sajith John P	3,000
363.	Abraham Vaidyan	5,250
364.	Aswathy Merin Roy	10,500
365. 366.	George A V Dr Sreedharan Nair K	1,600
367.	Rajeev Sankar Narayan	13,650 5,250
368.	Jose C D	10,250
369.	Ittoop K O	55,900
370.	Remadevi P K	5,250
371.	Davis.K.A	10,250
372.	Jacintha Thomas	2,500
373.	Chithra Pradeep	1,250
374.	Cijo Joseph	5,250
375.	Balasubramanian A K	5,250
376.	M P Avarachan	4,200
377.	K Prathapachandran Nair	15,750
378.	Nanoo Sharma	5,250
379.	Babu Kollara Dharman	18,000
380.	Paul V George	10,500
381.	K Abdulrahiman	18,900
382.	Steffy Rose M S	15,750
383.	John Philipose	5,250
384.	Thomas A J	24,150
385.	Vijayan P K	5,150
386.	Purushothaman M K	100
387.	Jose M K	3,150
388.	Saju Antony Kalaparampathpathadan	10,250
389. 390.	Anilkumar P P P P Biju	250 5,250
390.	Johnson Jose	5,250
392.	Joemon Jose	5,250
393.	Vijayarajan K K	10,500
394.	Tomy Joseph	5,250
395.	Jayasree Paulson	4,000
396.	Lizy K D	5,000
397.	Devassykutty	3,150
398.	Anithamol Rajan	5,250
399.	Akhil Thomas	5,250
400.	Licy Ittoop	40,000
401.	Koshy M K	5,250
402.	Glory Thomas	10,500
403.	Abraham P A	5,000

Sr. No.	Name of allottee	No. of equity shares allotted
404.	Dolly Thomas	10,000
405.	John C J	8,000
406.	Jacob Mathew/Elizabeth Jacob	10,000
407.	Sunny M Paul	2,083
408.	Cici Tharu	6,000
409.	T. I. Jose Thachil	5,250
410.	Siby Varghese	3,150
411.	S. Krishnamoorthy	5,512
412.	Geetha Paul K	39,650
413.	Anoopa	10,500
414.	Shine Theressa Shibu	5,250
415.	Thayyil Venugopal Sabu	5,250
416.	Salomy	5,512
417.	Mathai Augusty	1,20,000
418.	Reethu Theresa George	10,000
419.	Sebastian Chowattukunnel	12,546
420.	Mathew K C/Sosamma C V	5,250
421.	Tenrose Capital Services Private Limited	5,000
422.	Rita James/James John	12,350
<u>423.</u> <u>424.</u>	Subramanian N/Girija V T R Thilakan	5,250
424.	Varghese P L	5,250 1,000
425.	K T Varghese	15,920
420.	Shyama Prabhakaran	2,000
427.	T V Abraham	5,250
429.	Sunny Joseph	5,000
430.	Joseph Antony V	10,460
431.	Jacob P I	13,650
432.	Gopalakrishnan M R	2,100
433.	Rekha Varghese Tharayil	5,000
434.	Philip George	5,512
435.	Tom Thomas	5,000
436.	Stephy Varghese	4,000
437.	Jobin Tom	4,200
438.	Nevil Chacko Pathadan	10,000
439.	Francis George	5,250
440.	Jijo Mon V	2,000
441.	Anju Sajeev	32,025
442.	Shyam Bhaskaran	19,700
443.	Josan Padayatty Devassykutty	5,250
444.	Surya Prakash Saxena	2,000
445.	Nishi Saxena	3,000
446.	Vijayshankar Narayankutty	5,000
447.	Elizabeth Mooney	15,750
448.	Anu Elizabeth	3,150
449.	Liza Thomas	1,050
450.	Surya Kamalasanan	10,000
451.	Sathesh Kumar G	1,000
452.	M N Babu	2,625
453.	Geetha Paul K	500
454.	Chiramel Thomas Roy	500
455.	Nisha Shibu	500
<u>456.</u>	Chermal Thomas Shibu	500
457.	Cyriac Joseph Pattara	5,250
458. 459.	Jiss Antu Serah Mathew Vinod Panicker	2,400
439.	Seran Maniew vinou Panicker	5,250

Sr.	Name of allottee	No. of equity
No.	V -2.1 E111	shares allotted
460.	Kuriakose Eldhose	5,512
461.	Kannampuzha Joseph Jude	4,000
462.	Joy K P	10,000
463.	Subi Shaju Arangath	4,200
464.	Robinson George	10,000
465.	Aswini Sankaran Kutty Varier	3,150
466.	Manjula Sanjeev Patil	8,000
467.	Vasudevan K	10,000
468.	Joy V T	5,250
469.	K K Anil Kumar	5,250
470.	Kuriachan K Kuruvila.	10,500
471.	Celine M D .	10,250
472.	Joseph M P .	5,250
473.	Jayakumar V S	2,000
474.	Eby Joseph .	2,000
475.	M P George .	3,150
476.	P P Deenamma .	10,500
477.	Annie Poulose .	5,250
478.	M Madhavadas	1,000
479.	Amrutha Paulson	10,500
480.	Eldo Paul	1,000
481.	Anitha Hariharan	5,250
482.	Gitanjaly Sabu	21,250
483.	Raju Thejus Tony	2,500
484.	Mathew Madukkamoottil Abraham	5,000
485.	Chalackal Madhavan Baiju	5,250
486.	George Mathew Paluparampil	15,500
487.	Benzi Kallamparambil Balakrishnan	1,600
488.	Jolly Wilson	2,000
489.	Joy Paul	5,000
490.	Reo K A	5,000
491.	Mundapatt Jayaprakash Surajprakash	5,000
492.	Joy Komban Varghese	5,000
493.	Kulangara Mathew Abraham/Susan Abraham	12,000
494.	Alias Parackal Varkey	2,152
495.	Vattoly Mathunny Shiny	2,000
496.	Sebastian Joseph	10,000
497.	Mathew Kainikudyil Kuriakose	4,200
498.	Sreedevi Lohidakshan .	5,512
499.	Lohidakshan M.K.	5,512
500.	Vatsa Korah Poulose .	12,600
501.	P O Avirachan .	24,150
502.	Justy Jose Parayil .	1,000
503.	Suja Tomy .	8,800
504.	T P Roy.	2,000
505.	P N Narayanan Nambissan ./Gowri P T .	5,250
506.	Fancy Babu .	10,250
507.	P Suchithra Nair .	400
508.	Joseph P V .	5,000
509.	Benny Sebastian .	8,000
	•	
510.	Tessy Joseph .	2,100
511.	Babu M P ./Fancy Babu .	10,250
512.	Byju Kuriakose .	2,100
513.	Jacob K John ./Beena Jacob .	2,000
514.	Ancy K Kuriakose .	5,250
515.	James Abraham .	10,000

Sr. No.	Name of allottee	No. of equity shares allotted
516.	Fance Joseph .	10,762
517.	Vivek Lohidakshan	5,250
518.	Jenumol Joseph .	16,000
519.	P N Narayanan Nambisan	1,666
520.	P T Gowri .	5,250
521.	George Thanangadan .	5,250
522.	Suchithra P Nair/ Payyor Bhaskaran Nair	8,000
523.	Lizzy Jimmy .	8,250
524.	E. M. Jimmy .	8,250
525.	Shiju.C.K.	5,250
526.	Sridhanya -	10,250
527.	Anil K George .	31,000
528.	Jahan .	5,250
529.	Salim A Makkar .	5,000
530.	Jasim A S .	5,000
531.	Kunhappan . A .	5,250
532.	Jaslin Sajil .	5,000
533.	Eldhose T K .	3,150
534.	Mary K A .	2,625
535.	Biju N S .	10,500
536.	Siji P K .	2,100
537.	Sadananda Kurup C K .	3,000
538.	K G Manojkumar .	1,500
539.	Mathai K G .	5,250
		·
540.	Antony A O .	500
541.	Kuriakose O P .	5,250
542.	Benny C Pozheliparambil.	5,250
543.	Alvin Thomas John	8,450
544.	Saju T Nair	5,250
545.	Victory Jozy.	3,150
546.	Anitha Gopi.	3,000
547.	Nalpat Sebastian Jose .	1,12,500
548.	Sheeba Thomas .	10,500
549.	Eldose Varghese .	5,250
550.	Anila Thomas	520
551.	Baby K I .	10,000
552.	Smitha Jose Akkara .	50,135
553.	Leena Cherian .	5,000
554.	Annie Jacob .	5,250
555.	Reji Kuriakose .	1,56,765
556.	Rahul Gautham V E .	3,200
557.	Paul Abraham .	16,550
558.	Sabu Paul .	1,62,749
559.	Sherly Mathew .	5,150
560.	Lincy Tomy .	2,000
561.	Biju Paul .	2,875
562.	Jeeva S Raj .	1,000
563.	Sheela Nithyanandan .	5,250
564.	Lilly Jose .	5,250
565.	Abraham A M .	10,500
566.	Oonnunny Abraham .	4,200
567.	Kodath Pappu Madhavan.	5,250
568.	Annie .	1,000
569.	Saneesh K S .	3,150
570.	Peeyus Antony .	22,086
571.	Mathai K I .	5,250
-		· · · · · · · · · · · · · · · · · · ·

Sr. No.	Name of allottee	No. of equity shares allotted
572.	Joshy John Avaran .	1,600
573.	Johny C D .	2,000
574.	Thahira A .	5,000
575.	Aleyas Varghese.	5,250
576.	Varkey P V .	5,250
577.	Gracy Mathai.	5,250
578.	Aisoly Jacob .	250
579.	Kunjappan C B .	2,100
580.	Jenny Rose Jacob .	10,500
581.	V P Unnikrishnan .	6,300
582.	Nithianandan P R .	5,250
583.	Johny .	5,775
584.	Saji Kuruvilla Jose .	5,000
585.	Thomas Isaac .	7,875
586.	Balasubramanian K S .	4,200
587.	Sivadas K R .	10,500
588.	Gayathri Sankararaman.	5,000
589.	Pushpa Subramanian.	10,000
590.	George Antony.	10,500
591.	Anu Mohanan.	10,000
592.	Roy Abraham.	10,100
593.	Antony P V.	10,000
594.	Riya Titus.	10,500
595.	Ratheesh V Narayanan .	5,250
596.	George Thomas .	15250
597.	Rani George .	5,250
598.	Reena Lynus.	1,31,250
599.	Suresh Karuthara Velu .	15,750
600.	Gopalakrishnan T E .	15,125
601.	Priya Sebastian .	9,450
602.	Sebastian M V .	10,500
603.	Jomon Joy .	525
604.	Santhosh Sebastian Antony .	10,000
605.	Jiby Yohannan .	2,100
606.	Princy Jojo .	5,250
607.	Lilly Paul .	5,250
608.	Joseph M .	10,000
609.	Elizabeth George .	37,350
610.	Sony John Chirayath .	1,000
611.	Kuttappan K V .	5,250
612.	Babu . Winston Paul .	10,000
613.		5,250 12,600
614. 615.	Nikhil John . Radhakrishnan P P .	5,250
616.	Sosamma .	21,000
617.	Anish John .	10,000
618.		5,250
619.	Sandeep C C . Baby Abraham .	1,050
620.	Jiny Devassy.	4,200
621.	Bindu Susy George.	3,150
622.	Kalarikkal Easie Joy.	2,000
623.	Lekha K Nair.	2,000
624.	Mary Baby	10,500
625.	Paul Abraham ./Annie P Oommen .	5,250
626.	Vadassery Kalister Lynus.	1,26,000
627.	Milna Sibi.	5,250
027.	IVIIIII DIUI.	5,230

Sr. No.	Name of allottee	No. of equity shares allotted
628.	Holy Roy.	5,250
629.	A R Ravivijay.	5,250
630.	Raseena Kochumon	5,250
	./Kochumon Kottai .	
631.	Saraswathy Amma.	1,000
632.	Kuzhivelil Joseph Benny.	3,000
633.	Xavier Joseph Edattu	6,300
	./Annamma Xavier.	
634.	Priya Shaji.	5,250
635.	Pynadadhu Jacob George.	48,740
636.	Salim A A.	10,500
637.	Prathapa Chandran P.	15,000
638.	Dheepa Kenvin.	5,250
639.	Esabella Johnson.	13,650
640.	Neelan Madhavan.	5,250
641.	Lal P P.	8,400
642.	Vincent Padamadan.	5,250
643.	Baiju P P.	5,250
644.	Anjali Alex Aerathu.	5,250
645.	Mariya P Kottam.	52,500
646.	Prathapa Chandran Nair.	10,677
647.	Simi Jagathi.	10,000
648.	Shaiby Kuruvilla .	1,050
649.	M K Krishnakumar .	1,050
650.	Somalatha O .	6,000
651.	Sindhu S .	5,000
652.	Samuel Thomas .	5,000
653.	Francis P C.	5,250
654.	Ajin Kuriakose .	5,250
655.	Sanju Baby ./Baby K I .	10,000
656.	Eldose Varghese ./Shoba K Poulose .	5,250
657.	Arakkal Bhaskaramenon Purushothaman .	5,000
658.	Jacob Thomas Pathumpadam .	10,500
659.	Saneesh K S .	3,74,073
660.	Peter Jacob.	6,000
661.	Verghese Kuruvilla .	5,250
662.	Mary Oommen .	10,500
663.	Elizabeth Joju ./Joju Philip .	5,250
664.	Annie Jacob ./Jacob Thomas Pathumpadam .	10,500
665.	Cherian S Tharakan .	10,000
666.	Shaji Kurian .	5,000
667.	Subin K R .	5,000
668.	Joseph T Kussakuzhiyil	10,500
	./Celine Joseph Kussakuzhiyil .	
669.	Lathish K S .	2,000
670.	Areeckal Ettiyachen Alias ./Basil Alias .	3,150
671.	Eldhose P V.	8,00,000
672.	Ente Naadu Multi State Agro Cooperative Society Ltd	2,88,000
673.	George Kuriape .	27,966
674.	Eldhose T K ./Siji P K .	2,000
675.	Sijo Kurian .	10,000
676.	Biju Varghese	12,862
677.	Annamma Thomas	7,350
678.	Rony S Fernandes	8,400
679.	Jayanthilal .	10,000
680.	Nomy Elsa Philip	15,460

Sr.	Name of allottee	No. of equity shares allotted
No. 681.	Bindu P A	5,000
682.	Vaibhav Ramachandran	1,000
683.	Lydia .	2,500
684.	Dileep Thomas	5,250
685.	Sajith S	20,000
686.	Joseph Devassy	10,880
687.	Paul John Pathadan	30,000
688.	Liju K Mathew	5,000
689.	Nisha M M	3,000
690.	Jessy George	1,600
691.	Jessy George Jerin Jose	5,250
692.	Mechery Sebastian Paul	7,250
693.	Karimpanackal Velayudhan Suresh	5,250
694.	Lincy George	5,000
695.	Sheeba Joseph	5,250
696.	Varghese Edacheril Mathai	3,150
697.	Paulson Oliapuram	9,000
698.	Girija Viswanathan/Narayana N Subramanan .	250
699.	Jesslypalathinkal George	5,250
700.	Menacherry Joseph Varkey	3,250
700.	Janardanan Kaipurath	2,000
701.	Chinnamma Varkey	3,150
703.	John Philipose	3,150
704.	Mary Kuriakose	10,000
704.	Deepa Xavier	10,000
706.	Sybi Varghese	1,000
707.	Saju George Sebastian	8,000
707.	Molly Antony	4,000
709.	Ramlal Chambamkulath Balan	3,000
710.	Sahadevan Pullancheri	2,000
711.	Stephen Antony Kollamkudy	5,000
712.	Velikulathil Kunjan Narayanan	5,000
713.	Hareendra Sarma	10,000
714.	Reetha Kunju	8,860
715.	Ramya .	1,200
716.	Kanolikkal Krishnan Suresh	1,600
717.	Ashin Roy	2,000
718.	Abraham Narekkatu Varkey	2,500
719.	Mini Abraham	2,500
720.	Benny Varghese	2,500
721.	Biju Raphel	5,000
722.	Kochuveetil Gopinathan Nair Sreejith	4,400
723.	George P O	1,200
724.	Mathaikunju Parackal Poulo	2,400
725.	Kuriakose Mukalele Paily/Mary Kuriakose	8,400
726.	Reji Varghese/Varghese K V	3,150
727.	Saleena Mathew	7,625
728.	Vijayan K S .	5,250
729.	K P Skaria .	22,500
730.	Madhu P .	5,250
731.	Smitha Jayaraman	5,250
732.	Lisma Louvi .	5,250
733.	Gifty Francis.	5,000
734.	Lukose B .	13,400
735.	Geo Joseph	15,250
736.	Reena George	5,250
	- · · · g·	2,200

Sr. No.	Name of allottee	No. of equity shares allotted
737.	Sindhu .	7,350
738.	Sajeev Jacob	250
739.	Sam Krishnan Sreedevi	3,000
740.	Kolencheril Avara Jose	69,850
741.	Abi Antony	8,400
742.	Tinu Kuriachan	5,250
743.	Emily Kuriachan	21,000
744.	Mampilly John Baby	50,400
745.	Tony Jose	10,500
746.	Mannanal Kuriakose Kuriachan	21,000
747.	Jose K J	2,000
748.	Siji Sajeev	250
749.	Anu Denny	21,000
750.	Anju Saju	2,500
751.	Ansa Anna Saju	2,500
752.	Tessy Kuriachan	5,250
753.	Sajeev Jacob/Siji Sajeev	10,000
754.	Simi Gijo	43,738
755.	Sudhakaran T K	1,550
756.	Shyam Bhaskaran	10,500
757.	Thomas M C	2,100
758.	A M Mohan	5,000
759.	Anil Kumar G	5,512
760.		10,855
	Martin P Antony	· ·
761.	Sonia Bhaskar	1,050
762.	Radhakrishnannair Elembilasserry Ramannair	2,000
763.	Manu Saju	51,500
764.	Chinnamma Varkey	2,100
765.	Kuriyedath Joseph Johny	42,000
766.	Aji Paul	5,250
767.	Deepa P G	15,750
768.	Eldos Mathew Ambatt	5,250
769.	Jitha Chummar .	3,150
770. 771.	Phiji Jose	2,625
	Sivapriyan Thottumkara Sreevardhanan	5,000
772.	Mathews K V	5,250
773.	Soman V H	15,750
774.	Ria Chummar	3,150
775.	Beena George	3,150
776.	Sreeja Anil	2,000
777.	Dr. Civy V Pulayath	2,500
778.	Jose M O	10,500
779.	Reji Pradeep	5,250
780.	Edward George	5,250
781.	Lullu Vallath Peethambaran	2,500
782.	Balakrishnan N	2,000
783.	Praveen K R	10,000
784.	Sonia Bhaskar	3,000
785.	Ashik Jose Pozhaliparambil	5,250
786.	Poulose K R	5,250
787.	Vadakke Muriyil Thomas Jose	2,500
788.	Raveendran Nair B	5,000
789.	Raju K K	5,250
790.	Philomina E X	3,150
791.	Jijimon Joseph	1,000
792.	Annamma George	2,400

Sr. No.	Name of allottee	No. of equity shares allotted
793.	Jolly Jacob	3,200
794.	Poulose P P	5,250
795.	Alexander P R	26,000
796.	Jayasree J	5,250
797.	Tony Kannath Jose	5,250
798.	Boany Paul P	3,150
799.	Venugopala Prabhu S	2,000
800.	Elsie Kunnel Paul	18,804
801.	Thomas Daniel .	5,000
802.	Sucy John	5,250
803.	Vempala Joseph Dominic	5,000
804.	Reji Mathew	20,500
805.	Abraham Raju	4,600
806.	P M Mooney	10,500
807.	V Sreedharan/M Prabhavathy	1,000
808.	Mathew Joseph	5,250
809.	Kuriakose Paily	1,600
810.	Girija Sukumaran	20,000
811.	Treesa Paily	2,000
812.	Joy Chittethuparayil George	7,875
813.		8,749
	Sunil Varkey Gopi Mohan Unnithan	
814.	•	2,000
815.	Kudiyattil Joseph George	2,100
816.	Biji George	5,250
817.	Prakash Chacko	5,250
818.	Lovely Prakash	5,250
819.	Cecily Thomas	18,000
820.	George C U	4,000
821.	Johny Abraham	4,000
822.	K N Jayan .	4,000
823.	Krishnakumar K	5,000
824.	Mathew V Eapen .	2,400
825.	N A George/Lilly George	12,875
826.	Rosamma George	10,000
827.	Leelamony George	5,880
828.	Kavitha Johnson	5,512
829.	Alphonsa Jose	5,512
830.	Tharakanmeloot Varghese Jobi	15,250
831.	Leena Jobi	10,500
832.	Bency Jose Mundadan	500
833.	Baby Mathew	7,500
834.	Mukalath Kuriakose Paulose	2,100
835.	Anisha Boany	4,500
836.	Therat Achuthan Purushothamannair	5,250
837.	Thekkoot Gopalan Salil	2,500
838.	Yacov Iype Koshy	10,000
839.	Achamma George	10,000
840.	Velappan Nair Komalamma Sunil Kumar	5,000
841.	Puthupparambil Kurian Chacko	10,000
842.	Benoy Paulose/Veliyathukudy Thomas Paulose/Seema Varghese Muringasseril	5,250
843.	Saramma Boany .	4,500
844.	Jose K J .	21,250
845.	Chacko Cherppattuputhenpura Varkey	30,916
846.	Koottungal Chacko Mathai	3,150
847.	Bose Paul	5,250
848.	Keerthi Karayil Ashok	10,500

849. Josen Mathew 11,025 850. Joseph Varkey 16,800 851. Akhil Sajan 21,525 852. Prappuzha George Mathew 1,400 853. Bino Kurian Varghese 250 854. Charakunnath Varkey Mathai 250 855. Anietha 1,500 856. Rani Cherian 14,683 857. Pynadadhu Jacob George 13,409 858. Sunila Mathew 3,000 859. Gectha Memon 4,000 860. Melty Philip 4,200 861. Remya Raj 2,100 862. Varghese John Koomullil 5,250 863. Monoy Varughese 5,250 864. John Philipose 9,000 865. Rain Paily 5,000 866. Ushakunari 2,500 867. Viswanathan Pillai 2,500 868. Leela Viswanathan 2,500 869. Bindu McOkkatut Kuriakose 250	Sr. No.	Name of allottee	No. of equity shares allotted
851. Akhi Sajan 21,525 852. Prappuzha George Mathew 1,400 853. Bino Kurian Varghese 250 854. Charakunnath Varkey Mathai 250 855. Anietha 10,500 856. Rani Cherian 14,683 857. Pynadadhu Jacob George 13,309 858. Sunila Mathew 3,000 859. Gectha Menon 4,000 860. Melly Philip 4,200 861. Remya Raj 2,100 862. Varghese John Koomullil 5,250 863. Moncy Varughese 5,250 864. John Philipose 9,000 865. Rani Pally 5,000 866. Ushakumari 2,500 867. Viswanathan Pillai 2,500 868. Leela Viswanathan 2,500 869. Bindu Kokkattu Kuriakose 250 870. Kallumkal Pappan George 20,500 871. Sou Saji 5,250 <		Josen Mathew	
852. Prappuzha George Mathew 1,400 853. Bino Kurian Varghese 250 854. Charakunnath Varkey Mathai 250 855. Anietha. 10,500 855. Anie Cherian 14,683 857. Pynadadhu Jacob George 13,409 858. Sunila Mathew 3,000 859. Geetha Menon 4,000 860. Meliy Philip 4,200 861. Renya Raj 2,100 862. Varghese John Koomulil 5,250 863. Moncy Varughese 5,250 864. John Philipose 9,000 865. Rani Paily 5,000 866. Ushakumari 2,500 867. Viswanathan Pillai 2,500 868. Leda Viswanathan 2,500 869. Bindu Kokkattu Kuriakose 2,50 870. Kallumkal Pappan George 20,500 871. Sonu Saju 5,250 872. Bindu Pecyus 1,31,747			
853. Bino Kurian Varghese 250 854. Charakunnath Varkey Mathai 250 855. Anicthea 10,500 856. Rami Cherian 14,683 857. Pynadadhu Jacob George 13,409 858. Sunila Mathew 3,000 859. Geetha Menon 4,000 860. Melfy Philip 4,200 861. Remya Raj 2,100 862. Varghese John Koomulili 5,250 863. Money Varughese 5,250 864. John Philipose 9,000 865. Rani Paily 5,000 866. Ushakumari 2,500 867. Viswanathan Pillai 2,500 868. Leela Viswanathan 2,500 869. Bindu Kokkattu Kuriakose 250 870. Kallumkal Pappan George 20,500 871. Sonu Saju 5,250 872. Bindu Peeyus 1,31,747 873. Erin Lizbeth Shibu 5,250			
854. Charakunnath Varkey Mathai 250 855. Anietha 10,500 856. Rani Cherian 14,683 857. Pynadadhu Jacob George 13,409 858. Suilai Mathew 3,000 859. Geetha Menon 4,000 860. Mclfy Philip 4,200 861. Remya Raj 2,100 862. Varghese John Koomullil 5,250 863. Moncy Varughese 5,250 864. John Philipose 9,000 865. Rani Paily 5,000 866. Ushakumari 2,000 867. Viswanathan Pillai 2,500 868. Leela Viswanathan 2,500 869. Bindu Kokkattu Kuriakose 250 870. Kallumkal Pappan George 20,500 871. Sonu Saju 5,250 872. Bindu Peeyus 1,31,747 873. Eria Lizbeth Shibu 5,8862 874. Bindu Kallyat Thazhath 5,250		<u> </u>	
855. Anietha 10,500 856. Rani Cherian 14,683 857. Pynadadhu Jacob George 13,409 858. Sunila Mathew 3,000 860. Melfy Philip 4,200 861. Remya Raj 2,100 862. Varghese Iohn Koomullil 5,250 863. Moncy Varughese 5,250 864. John Philipose 9,000 865. Rani Paily 5,000 866. Ushakumari 2,000 867. Viswanathan Pillai 2,500 868. Lecla Viswanathan 2,500 869. Bindu Kokkattu Kuriakose 250 870. Kallumkal Pappan George 20,500 871. Sonu Saju 5,250 872. Bindu Peeyus 1,31,747 873. Erin Lizbeth Shibu 5,98,862 874. Bindu Peeyus 1,31,747 875. Mercy Paulose 4,623 876. Isha George 5,512 <tr< td=""><td></td><td></td><td></td></tr<>			
855. Rani Cherian 14.683 857. Pynadadnu Jacob George 13,409 858. Sunila Mathew 3,000 859. Geetha Menon 4,000 860. Melfy Philip 4,200 861. Remya Raj 2,100 862. Varghese John Koomullil 5,250 863. Moncy Varughese 5,250 864. John Philipose 9,000 865. Rani Paily 5,000 866. Ushakumari 2,000 867. Viswanathan Pillai 2,500 868. Leale Viswanathan 2,500 869. Bindu Kokkattu Kuriakose 250 870. Kallumkal Pappan George 20,500 871. Sonu Saju 5,250 872. Bindu Peeyus 1,31,747 873. Erin Lizbeth Shibu 5,98,862 874. Bindu Peeyus 1,31,747 875. Mercy Paulose 4,625 876. Isa George 5,512		· · · · · · · · · · · · · · · · · · ·	
857. Pynadadhu Jacob George 13,409 858. Sunila Mathew 3,000 859. Geelba Menon 4,000 860. Melly Philip 4,200 861. Remya Raj 2,100 862. Varghese John Koomullil 5,250 863. Moncy Varughese 5,250 864. John Philipose 9,000 865. Rani Paily 5,000 866. Ushakumari 2,000 867. Viswanathan Pillai 2,500 868. Leela Viswanathan 2,500 869. Bindu Kokkatu Kuriakose 250 870. Kallumkal Pappan George 20,500 871. Sonu Saju 5,250 872. Bindu Pecyus 1,31,747 873. Erin Lizbeth Shibu 5,98,862 874. Bindu Kallyar Thazhath 5,250 875. Mercy Paulose 4,623 876. Isha George 5,511 877. John Joseph 5,040			
858. Sunila Mathew 3,000 859. Geetha Menon 4,000 860. Melly Philip 4,200 861. Remya Raj 2,100 862. Varghese Iohn Koomullil 5,250 863. Moncy Varughese 9,000 864. John Philipose 9,000 865. Rair Pally 5,000 866. Ushakumari 2,000 867. Viswanathan Pillai 2,500 868. Leale Viswanathan 2,500 869. Bindu Kokkattu Kuriakose 250 870. Kallumkal Pappan George 20,500 871. Sonu Saju 5,250 872. Bindu Peeyus 1,31,747 873. Erin Lizbeth Shibu 5,98,862 874. Bindu Peeyus 1,31,747 873. Erin Lizbeth Shibu 5,98,862 874. Bindu Peeyus 1,31,747 875. Mercy Paulose 4,623 876. Is George 5,512 <			
859. Geetha Menon 4,000 860. Melry Philip. 4,200 861. Renya Raj. 2,100 862. Varghese John Koomullil. 5,250 863. Moncy Varughese 5,250 864. John Philipose 9,000 865. Rani Paily 5,000 866. Ushakumari. 2,000 867. Viswanathan 2,500 868. Leela Viswanathan 2,500 869. Bindu Kokkatru Kuriakose 250 870. Kallumkal Pappan George 20,500 871. Sonu Saju 5,250 872. Bindu Pecyus 1,31,747 873. Erin Lizbeth Shibu 5,98,862 874. Bindu Pecyus 1,31,747 875. Mercy Paulose 5,512 876. Isha George 5,512 877. Pournami Prakash Madathil 2,000 878. Muraleedharan Karullil 250 878. Muraleedharan Karullil 250		•	
860. Melfy Philip. 4,200 861. Renya Raj. 2,100 862. Varghese John Koomullil. 5,250 863. Moncy Varughese 5,250 864. John Philipose 9,000 865. Rani Paily 5,000 866. Ushakumari 2,000 867. Viswanathan Pillai 2,500 868. Lecla Viswanathan 2,500 869. Bindu Kokkattu Kuriakose 250 870. Kallumkal Pappan George 20,500 871. Sonu Saju 5,250 872. Bindu Peeyus 1,31,747 873. Erin Lizbeth Shibu 5,98,862 874. Bindu Feeyus 1,31,747 873. Erin Lizbeth Shibu 5,98,862 874. Bindu Kallyal Thazhath 5,250 875. Mercy Paulose 4,623 876. Isha George 5,512 877. Pournami Prakash Madathil 2,000 878. Muraleedharan Karullil			
861. Remya Raj 2,100 862. Varghese John Koomullil 5,250 863. Monory Varughese 5,250 864. John Philipose 9,000 865. Rani Paily 5,000 866. Ushakumari 2,000 867. Viswanathan Pillai 2,500 868. Leela Viswanathan 2,500 869. Bindu Kokkattu Kuriakose 250 870. Kallumkal Pappan George 20,500 871. Sonu Saju 5,250 872. Bindu Pecyus 1,31,747 873. Erin Lizbeth Shibu 5,88,62 874. Bindu Kallyat Thazhath 5,250 875. Mercy Paulose 4,625 876. Isha George 5,512 877. Pournami Prakash Madathil 2,000 878. Muraleedharan Karullii 250 879. John Joseph 5,040 880. Princy Julian 750 881. Jacob Kaiparampil Joseph <td< td=""><td></td><td></td><td></td></td<>			
862. Varghese John Koomullii 5,250 863. Moncy Varughese 5,250 864. John Philipose 9,000 865. Rani Paily 5,000 866. Ushakumari 2,000 867. Viswanathan Pillai 2,500 868. Leela Viswanathan 2,500 869. Bindu Kokkattu Kuriakose 250 870. Kallumkal Pappan George 20,500 871. Sonu Saju 5,250 872. Bindu Peeyus 1,31,474 873. Erin Lizbeth Shibu 5,98,862 874. Bindu Feeyus 1,31,474 875. Mercy Paulose 4,625 874. Bindu Kallyat Thazhath 5,250 875. Mercy Paulose 4,625 876. Isha George 5,512 877. Pournami Prakash Madathil 2,000 878. Muraleedharan Karullil 250 879. John Joseph 5,040 880. Princy Julian 75			
863. Moncy Varughese 5,250 864. John Philipose 9,000 865. Rani Paily 5,000 866. Ushakumari 2,000 867. Viswanathan Pillai 2,500 868. Leela Viswanathan 2,500 869. Bindu Kokkattu Kuriakose 250 870. Kallumkal Pappan George 20,500 871. Sonu Saju 5,250 872. Bindu Peeyus 1,31,747 873. Erin Lizbeth Shibu 5,98,862 874. Bindu Kallyat Thazhath 5,250 875. Mercy Paulose 4,625 875. Mercy Paulose 5,512 876. Isha George 5,512 877. Pournami Prakash Madathil 2,000 878. Muraleedharan Karullii 250 879. John Joseph 5,040 880. Princy Julian 750 881. Jacob Kajarampil Joseph 250 882. Paulose Kakatil Kuriakose			
864. John Philipose 9,000 865. Rani Paily 5,000 866. Usakatumari . 2,000 867. Viswanathan Pillai 2,500 868. Leela Viswanathan 2,500 869. Bindu Kokkattu Kuriakose 250 870. Kallumkal Pappan George 20,500 871. Sonu Saju 5,250 872. Bindu Peeyus 1,31,747 873. Erin Lizbeth Shibu 5,98,862 874. Bindu Rellyat Thazhath 5,250 875. Mercy Paulose 4,625 876. Isha George 5,512 877. Pournami Prakash Madathil 2,00 878. Muraleedharan Karullil 250 879. John Joseph 5,040 880. Princy Julian 750 881. Jacob Kaiparampil Joseph 250 882. Paulose Kakattil Kuriakose 5,250 883. Civy Varghese Pulayath 10,000 884. Binoj Vallangad			
865. Rani Paily 5,000 866. Ushakumari 2,000 867. Viswanathan Pillai 2,500 868. Leela Viswanathan 2,500 869. Bindu Kokkattu Kuriakose 20,500 871. Sonu Saju 5,250 872. Bindu Peeyus 1,31,747 873. Erin Lizbeth Shibu 5,250 874. Bindu Rallyat Thazhath 5,250 875. Mercy Paulose 4,625 876. Isha George 5,512 876. Isha George 5,512 877. Pournami Prakash Madathil 2,000 878. Muraleedharan Karullil 250 879. John Joseph 5,040 880. Princy Julian 750 881. Jacob Kaiparampil Joseph 250 882. Paulose Kakattil Kuriakose 5,250 883. Civy Varghese Pulayath 10,000 884. Binoj Vallangad Kuttappan 3,000 885. Merin Kuriakose			
866. Ushakumari 2,000 867. Viswanathan Pillai 2,500 868. Leela Viswanathan 2,500 869. Bindu Kokkattu Kuriakose 250 870. Kallumkal Pappan George 20,500 871. Sono Saju 5,250 872. Bindu Peeyus 1,31,747 873. Erin Lizbeth Shibu 5,98,862 874. Bindu Kallyat Thazhath 5,250 875. Mercy Paulose 4,625 876. Isha George 5,512 877. Pournami Prakash Madathil 2,000 878. Muraleedharan Karullil 250 879. John Joseph 5,040 880. Princy Julian 750 881. Jacob Kaiparampil Joseph 250 882. Paulose Kakattil Kuriakose 5,250 883. Civy Varghese Pulayath 10,000 884. Binoj Vallangad Kuttappan 3,000 885. Merin Kuriakose 10,500 887.			
867. Viswanathan Pillai 2,500 868. Leela Viswanathan 2,500 869. Bindu Kokkattu Kuriakose 250 870. Kallumkal Pappan George 20,500 871. Sonu Saju 5,250 872. Bindu Peeyus 1,31,747 873. Erin Lizbeth Shibu 5,98,862 874. Bindu Kallyat Thazhath 5,250 875. Mercy Paulose 4,625 876. Isha George 5,512 877. Pournami Prakash Madathil 2,000 878. Muraleedharan Karullil 250 879. John Joseph 5,040 880. Princy Julian 750 881. Jacob Kaiparampil Joseph 250 882. Paulose Kakattil Kuriakose 5,250 883. Civy Varghese Pulayath 10,000 884. Binoj Vallangad Kuttappan 3,000 885. Merin Kuriakose 10,000 886. Rajesh Ramachandran 2,400 887. Simi Jose 10,500 888. Shine Paul 10,500 889. Edayathukudiyil Kuruvilla Kuriakose 5,000 890. Neelakandan Ganesa Pillai 1,600 891. Davis P			
868. Leela Viswanathan 2,500 869. Bindu Kokkattu Kuriakose 250 870. Kallumkal Pappan George 20,500 871. Sonu Saju 5,250 872. Bindu Peeyus 1,31,747 873. Erin Lizbeth Shibu 5,98,662 874. Bindu Kallyat Thazhath 5,250 875. Mercy Paulose 4,625 876. Isha George 5,512 877. Pournami Prakash Madathil 2,000 878. Muraleedharan Karullii 250 879. John Joseph 5,040 880. Princy Julian 750 881. Jacob Kaiparampil Joseph 250 882. Paulose Kakattil Kuriakose 5,250 883. Civy Varghese Pulayath 10,000 884. Binoj Vallangad Kuttappan 3,000 885. Merin Kuriakose 10,500 887. Simi Jose 10,500 888. Shine Paul 10,500 889. Edayathukudiyil Kuruvilla Kuriakose 5,000 890. Neelakandan Ganesa Pillai 1,600 891. Davis P A 10,500 892. Jaya Velammavukudy Narayanan 5,000 893. Jestin			
869. Bindu Kokkattu Kuriakose 250 870. Kallumkal Pappan George 20,500 871. Sonu Saju 5,250 872. Bindu Peeyus 1,31,747 873. Erin Lizbeth Shibu 5,98,862 874. Bindu Kallyat Thazhath 5,250 875. Mercy Paulose 4,625 876. Isha George 5,512 877. Pournami Prakash Madathil 2,000 879. John Joseph 5,040 880. Princy Julian 750 881. Jacob Kaiparampil Joseph 250 882. Paulose Kakattil Kuriakose 5,250 883. Civy Varghese Pulayath 10,000 884. Binoj Vallangad Kuttappan 3,000 885. Merin Kuriakose 10,000 886. Rajesh Ramachandran 2,400 887. Simi Jose 10,500 888. Shine Paul 10,500 889. Edayathukudiyil Kuruvilla Kuriakose 5,000 890.			
870. Kallumkal Pappan George 20,500 871. Sonu Saju 5,250 872. Bindu Peeyus 1,31,747 873. Erin Lizbeth Shibu 5,98,862 874. Bindu Kallyat Thazhath 5,250 875. Mercy Paulose 4,625 876. Isha George 5,512 877. Pournami Prakash Madathil 2,000 878. Muraleedharan Karullil 250 879. John Joseph 5,040 880. Princy Julian 750 881. Jacob Kaiparampil Joseph 250 882. Paulose Kakattil Kuriakose 5,250 883. Civy Varghese Pulayath 10,000 884. Binoj Vallangad Kuttappan 3,000 885. Merin Kuriakose 10,000 886. Rajesh Ramachandran 2,400 887. Simi Jose 10,500 888. Shine Paul 10,500 889. Edayathukudiyil Kuruvilla Kuriakose 5,000 890.			
871. Sonu Saju 5,250 872. Bindu Peeyus 1,31,747 873. Erin Lizbeth Shibu 5,98,862 874. Bindu Kallyat Thazhath 5,250 875. Mercy Paulose 4,625 876. Isha George 5,512 877. Pournami Prakash Madathil 2,000 878. Muraleedharan Karullil 250 879. John Joseph 5,440 880. Princy Julian 750 881. Jacob Kaiparampil Joseph 250 882. Paulose Kakattil Kuriakose 5,250 883. Civy Varghese Pulayath 10,000 884. Binoj Vallangad Kuttappan 3,000 885. Merin Kuriakose 10,000 885. Merin Kuriakose 10,000 887. Simi Jose 10,500 888. Shine Paul 10,500 889. Edayathukudiyil Kuruvilla Kuriakose 5,000 890. Neelakandan Ganesa Pillai 1,600 891.			
872. Bindu Peeyus 1,31,747 873. Erin Lizbeth Shibu 5,98,862 874. Bindu Kallyat Thazhath 5,250 875. Mercy Paulose 4,625 876. Isha George 5,512 877. Pournami Prakash Madathil 2,000 878. Muraleedharan Karullil 250 879. John Joseph 5,040 880. Princy Julian 750 881. Jacob Kaiparampil Joseph 250 882. Paulose Kakattil Kuriakose 5,250 883. Civy Varghese Pulayath 10,000 884. Binoj Vallangad Kuttappan 3,000 885. Merin Kuriakose 10,000 886. Rajesh Ramachandran 2,400 887. Simi Jose 10,500 888. Shine Paul 10,500 889. Edayathukudiyil Kuruvilla Kuriakose 5,000 890. Neelakandan Ganesa Pillai 1,600 891. Davis P A 10,500 892.			
873. Erin Lizbeth Shibu 5,98,862 874. Bindu Kallyat Thazhath 5,250 875. Mercy Paulose . 4,625 876. Isha George . 5,512 877. Pournami Prakash Madathil . 2,000 878. Muraleedharan Karullil 250 879. John Joseph 5,040 880. Princy Julian 750 881. Jacob Kaiparampil Joseph . 250 882. Paulose Kakattil Kuriakose 5,250 883. Civy Varghese Pulayath 10,000 884. Binoj Vallangad Kuttappan 3,000 885. Merin Kuriakose 10,000 886. Rajesh Ramachandran 2,400 887. Simi Jose 10,500 888. Shine Paul 10,500 889. Edayathukudiyil Kuruvilla Kuriakose 5,000 890. Neelakandan Ganesa Pillai 1,600 891. Davis P A 10,500 892. Jaya Velammavukudy Narayanan 5,000			
874. Bindu Kallyat Thazhath 5,250 875. Mercy Paulose. 4,625 876. Isha George. 5,512 877. Pournami Prakash Madathil. 2,000 878. Muraleedharan Karullil 250 879. John Joseph 5,040 880. Princy Julian 750 881. Jacob Kaiparampil Joseph. 250 882. Paulose Kakattil Kuriakose 5,250 883. Civy Varghese Pulayath 10,000 884. Binoj Vallangad Kuttappan 3,000 885. Merin Kuriakose 10,000 886. Rajesh Ramachandran 2,400 887. Simi Jose 10,500 888. Shine Paul 10,500 889. Edayathukudiyil Kuruvilla Kuriakose 5,000 890. Neelakandan Ganesa Pillai 1,600 891. Davis P A 10,500 892. Jaya Velammavukudy Narayanan 5,000 893. Jestin Jose 10,500 894.			
875. Mercy Paulose . 4,625 876. Isha George . 5,512 877. Pournami Prakash Madathil . 2,000 878. Muraleedharan Karullil . 250 879. John Joseph . 5,040 880. Princy Julian . 750 881. Jacob Kaiparampil Joseph . 250 882. Paulose Kakattil Kuriakose . 5,250 883. Civy Varghese Pulayath . 10,000 884. Binoj Vallangad Kuttappan . 3,000 885. Merin Kuriakose . 10,000 886. Rajesh Ramachandran . 2,400 887. Simi Jose . 10,500 888. Shine Paul . 10,500 889. Edayathukudiyil Kuruvilla Kuriakose . 5,000 890. Neelakandan Ganesa Pillai . 1,600 891. Davis P A . 10,500 892. Jaya Velammavukudy Narayanan . 5,000 893. Jestin Jose . 10,500 894. Vijayakumar Pottayil . 5,250			
876. Isha George 5,512 877. Pournami Prakash Madathil 2,000 878. Muraleedharan Karullil 250 879. John Joseph 5,040 880. Princy Julian 750 881. Jacob Kaiparampil Joseph 250 882. Paulose Kakattil Kuriakose 5,250 883. Civy Varghese Pulayath 10,000 884. Binoj Vallangad Kuttappan 3,000 885. Merin Kuriakose 10,000 886. Rajesh Ramachandran 2,400 887. Simi Jose 10,500 888. Shine Paul 10,500 889. Edayathukudiyil Kuruvilla Kuriakose 5,000 890. Neelakandan Ganesa Pillai 1,600 891. Davis P A 10,500 892. Jaya Velammavukudy Narayanan 5,000 893. Jestin Jose 10,500 894. Vijayakumar Pottayil 5,250 895. Sunny George 10,000 896. Kesavan Prasannadevi 1,575 897. James Jacob 5,000 898. Nikhil Sushil 4,000 899. Pavan Ramachandra Pujari 8,000 900. Remya Ratheesh <td></td> <td></td> <td></td>			
877. Pournami Prakash Madathil . 2,000 878. Muraleedharan Karullil 250 879. John Joseph 5,040 880. Princy Julian 750 881. Jacob Kaiparampil Joseph . 250 882. Paulose Kakattil Kuriakose 5,250 883. Civy Varghese Pulayath 10,000 884. Binoj Vallangad Kuttappan 3,000 885. Merin Kuriakose 10,000 886. Rajesh Ramachandran 2,400 887. Simi Jose 10,500 888. Shine Paul 10,500 889. Edayathukudiyil Kuruvilla Kuriakose 5,000 890. Neelakandan Ganesa Pillai 1,600 891. Davis P A 10,500 892. Jaya Velammavukudy Narayanan 5,000 893. Jestin Jose 10,500 894. Vijayakumar Pottayil 5,250 895. Sunny George 10,000 896. Kesavan Prasannadevi 1,575 <		•	
879. John Joseph 5,040 880. Princy Julian 750 881. Jacob Kaiparampil Joseph 250 882. Paulose Kakattil Kuriakose 5,250 883. Civy Varghese Pulayath 10,000 884. Binoj Vallangad Kuttappan 3,000 885. Merin Kuriakose 10,000 886. Rajesh Ramachandran 2,400 887. Simi Jose 10,500 888. Shine Paul 10,500 889. Edayathukudiyil Kuruvilla Kuriakose 5,000 890. Neelakandan Ganesa Pillai 1,500 891. Davis P A 10,500 892. Jaya Velammavukudy Narayanan 5,000 893. Jestin Jose 10,500 894. Vijayakumar Pottayil 5,250 895. Sunny George 10,000 896. Kesavan Prasannadevi 1,575 897. James Jacob 5,000 898. Nikhil Sushil 4,000 899. Pavan Ramachandra Pujari 8,000 900. Remya Ratheesh	877.	Pournami Prakash Madathil .	2,000
880. Princy Julian 750 881. Jacob Kaiparampil Joseph 250 882. Paulose Kakattil Kuriakose 5,250 883. Civy Varghese Pulayath 10,000 884. Binoj Vallangad Kuttappan 3,000 885. Merin Kuriakose 10,000 886. Rajesh Ramachandran 2,400 887. Simi Jose 10,500 888. Shine Paul 10,500 889. Edayathukudiyil Kuruvilla Kuriakose 5,000 890. Neelakandan Ganesa Pillai 1,600 891. Davis P A 10,500 892. Jaya Velammavukudy Narayanan 5,000 893. Jestin Jose 10,500 894. Vijayakumar Pottayil 5,250 895. Sunny George 10,000 896. Kesavan Prasannadevi 1,575 897. James Jacob 5,000 898. Nikhil Sushil 4,000 899. Pavan Ramachandra Pujari 8,000 900.	878.	Muraleedharan Karullil	250
881. Jacob Kaiparampil Joseph. 250 882. Paulose Kakattil Kuriakose 5,250 883. Civy Varghese Pulayath 10,000 884. Binoj Vallangad Kuttappan 3,000 885. Merin Kuriakose 10,000 886. Rajesh Ramachandran 2,400 887. Simi Jose 10,500 888. Shine Paul 10,500 889. Edayathukudiyil Kuruvilla Kuriakose 5,000 890. Neelakandan Ganesa Pillai 1,600 891. Davis P A 10,500 892. Jaya Velammavukudy Narayanan 5,000 893. Jestin Jose 10,500 894. Vijayakumar Pottayil 5,250 895. Sunny George 10,000 896. Kesavan Prasannadevi 1,575 897. James Jacob 5,000 898. Nikhil Sushil 4,000 899. Pavan Ramachandra Pujari 8,000 900. Remya Ratheesh 5,775 901. Kumar Suresh Bindu 5,250 902. Jiby George 5,250 903. John Mathew 16,537		•	-
882. Paulose Kakattil Kuriakose 5,250 883. Civy Varghese Pulayath 10,000 884. Binoj Vallangad Kuttappan 3,000 885. Merin Kuriakose 10,000 886. Rajesh Ramachandran 2,400 887. Simi Jose 10,500 888. Shine Paul 10,500 889. Edayathukudiyil Kuruvilla Kuriakose 5,000 890. Neelakandan Ganesa Pillai 1,600 891. Davis P A 10,500 892. Jaya Velammavukudy Narayanan 5,000 893. Jestin Jose 10,500 894. Vijayakumar Pottayil 5,250 895. Sunny George 10,000 896. Kesavan Prasannadevi 1,575 897. James Jacob 5,000 898. Nikhil Sushil 4,000 899. Pavan Ramachandra Pujari 8,000 900. Remya Ratheesh 5,775 901. Kumar Suresh Bindu 5,250 902. Jiby George 5,250 903. John Mathew 16,537			
883. Civy Varghese Pulayath 10,000 884. Binoj Vallangad Kuttappan 3,000 885. Merin Kuriakose 10,000 886. Rajesh Ramachandran 2,400 887. Simi Jose 10,500 888. Shine Paul 10,500 889. Edayathukudiyil Kuruvilla Kuriakose 5,000 890. Neelakandan Ganesa Pillai 1,600 891. Davis P A 10,500 892. Jaya Velammavukudy Narayanan 5,000 893. Jestin Jose 10,500 894. Vijayakumar Pottayil 5,250 895. Sunny George 10,000 896. Kesavan Prasannadevi 1,575 897. James Jacob 5,000 898. Nikhil Sushil 4,000 899. Pavan Ramachandra Pujari 8,000 900. Remya Ratheesh 5,775 901. Kumar Suresh Bindu 5,250 902. Jiby George 5,250 903. Joh			
884. Binoj Vallangad Kuttappan 3,000 885. Merin Kuriakose 10,000 886. Rajesh Ramachandran 2,400 887. Simi Jose 10,500 888. Shine Paul 10,500 889. Edayathukudiyil Kuruvilla Kuriakose 5,000 890. Neelakandan Ganesa Pillai 1,600 891. Davis P A 10,500 892. Jaya Velammavukudy Narayanan 5,000 893. Jestin Jose 10,500 894. Vijayakumar Pottayil 5,250 895. Sunny George 10,000 896. Kesavan Prasannadevi 1,575 897. James Jacob 5,000 898. Nikhil Sushil 4,000 899. Pavan Ramachandra Pujari 8,000 900. Remya Ratheesh 5,775 901. Kumar Suresh Bindu 5,250 902. Jiby George 5,250 903. John Mathew 16,537			
885. Merin Kuriakose 10,000 886. Rajesh Ramachandran 2,400 887. Simi Jose 10,500 888. Shine Paul 10,500 889. Edayathukudiyil Kuruvilla Kuriakose 5,000 890. Neelakandan Ganesa Pillai 1,600 891. Davis P A 10,500 892. Jaya Velammavukudy Narayanan 5,000 893. Jestin Jose 10,500 894. Vijayakumar Pottayil 5,250 895. Sunny George 10,000 896. Kesavan Prasannadevi 1,575 897. James Jacob 5,000 898. Nikhil Sushil 4,000 899. Pavan Ramachandra Pujari 8,000 900. Remya Ratheesh 5,775 901. Kumar Suresh Bindu 5,250 902. Jiby George 5,250 903. John Mathew 16,537		<u> </u>	
886. Rajesh Ramachandran 2,400 887. Simi Jose 10,500 888. Shine Paul 10,500 889. Edayathukudiyil Kuruvilla Kuriakose 5,000 890. Neelakandan Ganesa Pillai 1,600 891. Davis P A 10,500 892. Jaya Velammavukudy Narayanan 5,000 893. Jestin Jose 10,500 894. Vijayakumar Pottayil 5,250 895. Sunny George 10,000 896. Kesavan Prasannadevi 1,575 897. James Jacob 5,000 898. Nikhil Sushil 4,000 899. Pavan Ramachandra Pujari 8,000 900. Remya Ratheesh 5,775 901. Kumar Suresh Bindu 5,250 902. Jiby George 5,250 903. John Mathew 16,537			
887. Simi Jose 10,500 888. Shine Paul 10,500 889. Edayathukudiyil Kuruvilla Kuriakose 5,000 890. Neelakandan Ganesa Pillai 1,600 891. Davis P A 10,500 892. Jaya Velammavukudy Narayanan 5,000 893. Jestin Jose 10,500 894. Vijayakumar Pottayil 5,250 895. Sunny George 10,000 896. Kesavan Prasannadevi 1,575 897. James Jacob 5,000 898. Nikhil Sushil 4,000 899. Pavan Ramachandra Pujari 8,000 900. Remya Ratheesh 5,775 901. Kumar Suresh Bindu 5,250 902. Jiby George 5,250 903. John Mathew 16,537			
888. Shine Paul 10,500 889. Edayathukudiyil Kuruvilla Kuriakose 5,000 890. Neelakandan Ganesa Pillai 1,600 891. Davis P A 10,500 892. Jaya Velammavukudy Narayanan 5,000 893. Jestin Jose 10,500 894. Vijayakumar Pottayil 5,250 895. Sunny George 10,000 896. Kesavan Prasannadevi 1,575 897. James Jacob 5,000 898. Nikhil Sushil 4,000 899. Pavan Ramachandra Pujari 8,000 900. Remya Ratheesh 5,775 901. Kumar Suresh Bindu 5,250 902. Jiby George 5,250 903. John Mathew 16,537		·	
889. Edayathukudiyil Kuruvilla Kuriakose 5,000 890. Neelakandan Ganesa Pillai 1,600 891. Davis P A 10,500 892. Jaya Velammavukudy Narayanan 5,000 893. Jestin Jose 10,500 894. Vijayakumar Pottayil 5,250 895. Sunny George 10,000 896. Kesavan Prasannadevi 1,575 897. James Jacob 5,000 898. Nikhil Sushil 4,000 899. Pavan Ramachandra Pujari 8,000 900. Remya Ratheesh 5,775 901. Kumar Suresh Bindu 5,250 902. Jiby George 5,250 903. John Mathew 16,537			
890. Neelakandan Ganesa Pillai 1,600 891. Davis P A 10,500 892. Jaya Velammavukudy Narayanan 5,000 893. Jestin Jose 10,500 894. Vijayakumar Pottayil 5,250 895. Sunny George 10,000 896. Kesavan Prasannadevi 1,575 897. James Jacob 5,000 898. Nikhil Sushil 4,000 899. Pavan Ramachandra Pujari 8,000 900. Remya Ratheesh 5,775 901. Kumar Suresh Bindu 5,250 902. Jiby George 5,250 903. John Mathew 16,537			
891. Davis P A 10,500 892. Jaya Velammavukudy Narayanan 5,000 893. Jestin Jose 10,500 894. Vijayakumar Pottayil 5,250 895. Sunny George 10,000 896. Kesavan Prasannadevi 1,575 897. James Jacob 5,000 898. Nikhil Sushil 4,000 899. Pavan Ramachandra Pujari 8,000 900. Remya Ratheesh 5,775 901. Kumar Suresh Bindu 5,250 902. Jiby George 5,250 903. John Mathew 16,537			
892. Jaya Velammavukudy Narayanan 5,000 893. Jestin Jose 10,500 894. Vijayakumar Pottayil 5,250 895. Sunny George 10,000 896. Kesavan Prasannadevi 1,575 897. James Jacob 5,000 898. Nikhil Sushil 4,000 899. Pavan Ramachandra Pujari 8,000 900. Remya Ratheesh 5,775 901. Kumar Suresh Bindu 5,250 902. Jiby George 5,250 903. John Mathew 16,537			
893. Jestin Jose 10,500 894. Vijayakumar Pottayil 5,250 895. Sunny George 10,000 896. Kesavan Prasannadevi 1,575 897. James Jacob 5,000 898. Nikhil Sushil 4,000 899. Pavan Ramachandra Pujari 8,000 900. Remya Ratheesh 5,775 901. Kumar Suresh Bindu 5,250 902. Jiby George 5,250 903. John Mathew 16,537			
894. Vijayakumar Pottayil 5,250 895. Sunny George 10,000 896. Kesavan Prasannadevi 1,575 897. James Jacob 5,000 898. Nikhil Sushil 4,000 899. Pavan Ramachandra Pujari 8,000 900. Remya Ratheesh 5,775 901. Kumar Suresh Bindu 5,250 902. Jiby George 5,250 903. John Mathew 16,537		, , , , , , , , , , , , , , , , , , ,	
895. Sunny George 10,000 896. Kesavan Prasannadevi 1,575 897. James Jacob 5,000 898. Nikhil Sushil 4,000 899. Pavan Ramachandra Pujari 8,000 900. Remya Ratheesh 5,775 901. Kumar Suresh Bindu 5,250 902. Jiby George 5,250 903. John Mathew 16,537			
896. Kesavan Prasannadevi 1,575 897. James Jacob 5,000 898. Nikhil Sushil 4,000 899. Pavan Ramachandra Pujari 8,000 900. Remya Ratheesh 5,775 901. Kumar Suresh Bindu 5,250 902. Jiby George 5,250 903. John Mathew 16,537			
897. James Jacob 5,000 898. Nikhil Sushil 4,000 899. Pavan Ramachandra Pujari 8,000 900. Remya Ratheesh 5,775 901. Kumar Suresh Bindu 5,250 902. Jiby George 5,250 903. John Mathew 16,537		, ,	
898. Nikhil Sushil 4,000 899. Pavan Ramachandra Pujari 8,000 900. Remya Ratheesh 5,775 901. Kumar Suresh Bindu 5,250 902. Jiby George 5,250 903. John Mathew 16,537			
899. Pavan Ramachandra Pujari 8,000 900. Remya Ratheesh 5,775 901. Kumar Suresh Bindu 5,250 902. Jiby George 5,250 903. John Mathew 16,537			
900. Remya Ratheesh 5,775 901. Kumar Suresh Bindu 5,250 902. Jiby George 5,250 903. John Mathew 16,537			
901. Kumar Suresh Bindu 5,250 902. Jiby George 5,250 903. John Mathew 16,537			
902. Jiby George 5,250 903. John Mathew 16,537			-
903. John Mathew 16,537			
904. Nidhin Aleyas 5,512	903.	John Mathew	
	904.	Nidhin Aleyas	5,512

Section Sect	Sr. No.	Name of allottee	No. of equity shares allotted
906. Shymon Mathew 5,512 907. Priyadarshiti Gadad 1,2000 908. Mullangath Prathapan Arun 5,250 909. Jayant Suresh Sheri 8,000 910. Bab Kurian 10,500 911. Shalininair 4,987 912. Chirayil Itty Kunjumon 5,250 913. Aby Abraham 8,000 914. Pozhatiparambil Chakkoru Anto 5,250 915. Kuzhpillil Chandrasekharamenon Venugopal 5,000 916. Shambhu 5,000 917. Santhat Shaji 1,885 918. Poruthukkaran Joseph Mathew 5,000 919. Calvin Joe Chakramakki 5,250 920. Chirayath Antony Francis 5,250 921. Shweta V Shiraguppi 4,000 922. Lashamy Raveesh 5,250 923. Josekutty Kollentekizhakethil 10,500 924. Suresh Kapparath 5,250 925. Tito Francis 5,250 <		Chakkiath Joseph Varghese	
907. Priyadarshini Gadad 12,000 908. Mullangath Prathapan Arun 5,250 909. Jayant Suresh Sheri 8,000 910. Babu Kurian 10,500 911. Shalininair 4,987 912. Chirayil Itry Kunjumon 5,250 913. Aby Arbaham 8,000 914. Pozhaliparambil Chakkoru Anto 5,250 915. Kuzhpilli Chandrasekharamenon Venugopal 5,000 916. Shambbu 5,000 917. Sanitha Shaji 1,585 918. Portubukkaran Joseph Mathew 5,000 919. Calvin Joe Chakramakkil 5,250 920. Chirayath Antony Francis 5,250 921. Shweta V Shiraguppi 4,000 922. Lakshmy Raveesh 5,250 923. Josekutty Kollentekizhakkethil 10,50 924. Suresh Kapparath 5,250 925. Titto Francis 5,250 926. PM Rangeev. 2,500 <		1 0	
908. Mullangath Pruthapan Arun 5,250 909. Jayant Suresh Sheri 8,000 910. Bab kurlarn 10,500 911. Shalininair 4,987 912. Chirayil Hty Kunjumon 5,250 913. Aby Abraham 8,000 914. Pozhaliparambil Chakkoru Anto 5,250 915. Kuzhpillil Chandrusekharamenon Venugopal 5,000 916. Shambhu 5,000 917. Sanitas Shaji 1,585 918. Poruthukkaran Joseph Mathew 5,000 919. Calvin Joe Chakramakkil 5,250 920. Chirayath Antony Francis 5,250 921. Shweta V Shiraguppi 4,000 922. Lakhmy Ravcesh 5,250 923. Josekutty Kollentekizhakkethil 10,500 924. Stresh Kapparath 5,250 925. Titto Francis 5,250 926. P M Rangeev 2,500 927. Deephy 5,250 928.			·
909. Jayant Suresh Sheri 8,000 910. Babu Kurian 10,500 911. Shalininair 4,987 912. Chirayil Itty Kunjumon 5,250 913. Aby Abraham 8,000 914. Pozhaliparambil Chakkoru Anto 5,250 915. Kuzippilli Chandrasekharamenon Venugopal 5,000 916. Shambhu 5,000 917. Sanitha Shaji 1,585 918. Portubukkaran Joseph Mathew 5,000 919. Calvin Joe Chakramakkil 5,250 920. Chirayath Antony Francis 5,250 921. Shexta V Shiraguppi 4,000 922. Lakshmy Raveesh 5,250 923. Joschuty Kollentekizhakkethil 10,500 923. Joschuty Kollentekizhakkethil 10,500 924. Suresh Kapparath 5,250 925. Titto Francis 5,250 926. P M Rangeev 2,500 927. Deepthy. 5,250 928		J	
910. Babu Kurian			·
911. Shalininair			
912. Chirayil Itty Kunjumon 5,250 913. Aby Abraham 8,000 914. Pozhaliparambil Chakkoru Anto 5,250 915. Kuzhpillil Chandrasekharameno Venugopal 5,000 916. Shambhu 5,000 917. Sanitha Shaji 1,585 918. Poruthukkaran Joseph Mathew 5,000 919. Calvin Joe Chakramakkil 5,250 920. Chirayath Antony Francis 5,250 921. Shweta V Shiraguppi 4,000 922. Lakshmy Raveesh 5,250 923. Josekutty Kollentekizhakkethil 10,500 924. Suresh Kapparath 5,250 925. Titto Francis 5,250 926. P M Rangeev 2,500 927. Deepthy 5,250 928. Anju Vargheese 600 929. Amal Jose 700 930. Vimil Jose. 700 931. 3a Capital Services Limited 525 932. J			,
913. Aby Abraham 8,000 914. Pozhalipambil Chakkoru Anto 5,250 915. Kuzhpilil Chandrasekharamenon Venugopal 5,000 916. Shambhu 5,000 917. Sanitha Shaji 1,585 918. Poruthukkaran Joseph Mathew 5,000 919. Calvin Joe Chakramakkii 5,250 920. Chirayath Antony Francis 5,250 921. Shweta V Shiraguppi 4,000 922. Lakshmy Raveesh 5,250 923. Josekutty Kollentekizhakkethil 10,500 924. Suresh Kapparath 5,250 925. Tito Francis 5,250 925. Tito Francis 5,250 926. PM Rangeev. 2,500 927. Deepthy. 5,250 928. Anju Vargheese. 600 929. Amal Jose 700 930. Vimila Jose. 700 931. 3a Capital Services Limited 525 932. Jacob Georg			
914. Pozhaliparambil Chakkoru Anto 5,250 915. Kuzhpilili Chandrasekharamenon Venugopal 5,000 916. Shambhu 5,000 917. Sanitha Shaji 1,585 918. Poruthukkaran Joseph Mathew 5,000 919. Calvin Joe Chakramakkil 5,250 920. Chirayath Antony Francis 5,250 921. Shevat V Shiraguppi 4,000 922. Lakshmy Raveesh 5,250 923. Josekutty Kollentekizhakkethil 10,000 924. Suresh Kapparath 5,250 925. Tito Francis 5,250 926. P M Rangeev 2,500 927. Deepthy 5,250 928. Anju Vargheese 600 929. Amal Jose 700 930. Vimal Jose 700 931. 3a Capital Services Limited 525 932. Jacob George 15,175 933. Ajith Kumar S 10,000 934. Ranjit U			
915. Kuzhpillil Chandrasekharamenon Venugopal 5,000 916. Shambhu 5,000 917. Sainha Shaji 1,585 918. Poruthukkaran Joseph Mathew 5,000 919. Calvin Joc Chakramakkil 5,250 920. Chirayath Antony Francis 5,250 921. Shweta V Shiraguppi 4,000 922. Lakshmy Raveesh 5,250 923. Josekutty Kollentekizhakkethil 10,500 924. Suresh Kapparath 5,250 925. Tito Francis 5,250 926. P M Rangeev 2,500 927. Deepthy 5,250 928. Anju Vargheese 700 929. Amal Jose 700 930. Vimal Jose 700 931. 3a Capital Services Limited 525 932. Jacob George 15,175 933. Ajith Kumar S 10,000 934. Ranjit Umnikrishnan 5,000 935. Mathew Antony Panik		·	•
916. Shambhu 5,000 917. Sanitha Shaji 1,585 918. Poruthukkaran Joseph Mathew 5,000 919. Calvin Joe Chakramakkil 5,250 920. Chirayath Antony Francis 5,250 921. Shveta V Shiraguppi 4,000 922. Lakshmy Raveesh 5,250 923. Josekutty Kollentekizhakkethil 10,500 924. Suresh Kapparath 5,250 925. Titto Francis 5,250 926. P M Rangeev 2,500 927. Deepthy 5,250 928. Anju Vargheese 600 929. Amal Jose 700 930. Vimal Jose 700 931. 3a Capital Services Limited 525 932. Jacob George 15,175 933. Ajith Kumar S 10,000 934. Ranji Unnikrishnan 5,000 935. Mathew Antony Panikkassery 6,000 936. Rani Cherian 8,			•
917. Sanitha Shaji 1,585 918. Poruthukkaran Joseph Mathew 5,000 919. Calvin Joe Chakramakkil 5,250 920. Chirayath Antony Francis 5,250 921. Shweta V Shiraguppi 4,000 922. Lakshmy Raveesh 5,250 923. Josekutty Kollentekizhakkethil 10,500 924. Suresh Kapparath 5,250 925. Titto Francis 5,250 926. P M Rangeev 2,500 927. Deepthy 5,250 928. Anju Vargheese 600 929. Amal Jose 700 930. Vimal Jose 700 931. 3a Capital Services Limited 525 932. Jacob George 15,175 933. Ajith Kumar S 10,000 934. Ranjit Unnikrishnan 5,000 935. Mathew Antony Panikkassery 6,000 936. Rani Cherian 8,400 937. Sobha Streeraman			•
918. Poruthukkaran Joseph Mathew 5,000 919. Calvin Joe Chakramakkil 5,250 920. Chirayath Antony Francis 5,250 921. Shweta V Shiraguppi 4,000 922. Lakshmy Raveesh 5,250 923. Josekutty Kollentekizhakkethil 10,500 924. Suresh Kapparath 5,250 925. Titto Francis 5,250 926. P M Rangeev 2,500 927. Deepthy. 5,250 928. Anju Vargheese 600 929. Amal Jose 700 930. Vimal Jose 700 931. 3a Capital Services Limited 525 932. Jacob George 15,175 933. Ajith Kumar S 10,000 934. Ranjit Unnikrishnan 5,000 935. Mathew Antony Panikkasery 6,000 936. Rani Cherian 8,400 937. Sobha Sreeraman 3,150 938. Somy Kuriakose Cheruvath			•
919. Calvin Joe Chakramakkil 5,250 920. Chirayath Antony Francis 5,250 921. Shweta V Shiraguppi 4,000 922. Lakshmy Raveesh 5,250 923. Josekutty Kollentekizhakkethil 10,500 924. Surseh Kapparath 5,250 925. Titto Francis 5,250 926. P M Rangeev 2,500 927. Deepthy 5,250 928. Anju Vargheese 600 929. Amal Jose 700 930. Vimal Jose 700 931. 3a Capital Services Limited 5,250 932. Jacob George 15,175 933. Ajth Kumar S 10,000 934. Ranjit Umikrishnan 5,000 935. Mathew Antony Panikkassery 6,000 936. Ranjit Cherian 8,400 937. Sobha Sreeraman 3,150 938. Somy Kuriakose Cheruvathoor 1,000 939. Sophiamma Varghese <td></td> <td>· · · · · · · · · · · · · · · · · · ·</td> <td>•</td>		· · · · · · · · · · · · · · · · · · ·	•
920. Chirayath Antony Francis 5,250 921. Shweta V Shiraguppi 4,000 922. Lakshmy Raveesh 5,250 923. Josekutty Kollentekizhakkethil 10,500 924. Suresh Kapparath 5,250 925. Tito Francis 5,250 926. P M Rangeev 2,500 927. Deepthy 5,250 928. Anju Vargheese 600 929. Amal Jose 700 930. Vimal Jose 700 931. 3a Capital Services Limited 525 932. Jacob George 15,175 933. Ajith Kumar S 10,000 934. Ranjit Unnikrishnan 5,000 935. Mathew Antony Panikkassery 6,000 936. Rani Cherian 8,400 937. Sobha Srecraman 3,150 940. Somanathan Nair T P 5,250 941. Varughese Baby 5,625 942. Annamma George 3,150 943. Thankachan M 5,250 944. Geetha R Nair 5,250 945. Leelamma S 5,000 946. Venu K Kartha 1,600 947. George Mathe			
921. Shweta V Shiraguppi 4,000 922. Lakshmy Raveesh 5,250 923. Josekutty Koltentekizhakkethil 10,500 924. Suresh Kapparath 5,250 925. Titto Francis 5,250 926. P M Rangeev 2,500 927. Deepthy 5,250 928. Anju Vargheese 600 929. Amal Jose 700 930. Vimal Jose 700 931. 3a Capital Services Limited 525 932. Jacob George 15,175 933. Ajith Kumar S 10,000 934. Ranjit Unnikrishnan 5,000 935. Mathew Antony Panikkassery 6,000 937. Sobha Sreeraman 3,150 938. Somy Kuriakose Cheruvathoor 1,000 939. Sophiamma Varghese 5,250 940. Somanathan Nair T P 5,250 941. Varughese Baby 2,625 942. Annamma George			•
922. Lakshmy Raveesh 5,250 923. Josekutty Kollentekizhakkethil 10,500 924. Suresh Kapparath 5,250 925. Titto Francis 5,250 926. P M Rangeev 2,500 927. Deepthy 5,250 928. Anju Vargheese 600 929. Amal Jose 700 930. Vimal Jose 700 931. 3a Capital Services Limited 525 932. Jacob George 15,175 933. Ajith Kumar S 10,000 934. Ranjit Unnikrishnan 5,000 935. Mathew Antony Panikkassery 6,000 936. Rani Cherian 8,400 937. Sobha Sreeraman 3,150 938. Somy Kuriakose Cheruvathoor 1,000 939. Sophiamma Varghese 5,250 940. Somanathan Nair T P 5,250 941. Varughese Baby 2,625 942. Annamma George 3,150 </td <td></td> <td></td> <td>•</td>			•
923. Josekutty Kollentekizhakkethil 10,500 924. Suresh Kapparath 5,250 925. Titto Francis 5,250 926. P M Rangeev 2,500 927. Deepthy 5,250 928. Anju Vargheese 600 929. Amal Jose 700 930. Vimal Jose 700 931. 3a Capital Services Limited 525 932. Jacob George 15,175 933. Ajith Kumar S 10,000 934. Ranjit Unnikrishnan 5,000 935. Mathew Antony Panikkassery 6,000 936. Rani Cherian 8,400 937. Sobha Sreeraman 3,150 938. Somy Kuriakose Cheruvathoor 1,000 939. Sophiamma Varghese 5,250 940. Somanathan Nair T P 5,250 941. Varughese Baby 2,625 942. Annamma George 3,150 943. Thankachan M 5,250			
924. Suresh Kapparath 5,250 925. Titto Francis 5,250 926. P M Rangeev. 2,500 927. Deepthy. 5,250 928. Anju Vargheese. 600 929. Amal Jose 700 930. Vimal Jose. 700 931. 3a Capital Services Limited 525 932. Jacob George 15,175 933. Ajith Kumar S 10,000 934. Ranjit Unnikrishnan 5,000 935. Mathew Antony Panikkassery 6,000 936. Rani Cherian 8,400 937. Sobha Sreeraman 3,150 938. Somy Kuriakose Cheruvathoor 1,000 939. Sophiamma Varghese 5,250 940. Somanathan Nair T P 5,250 941. Varughese Baby 2,625 942. Annamma George 3,150 943. Thankachan M 5,250 945. Leelamma S 5,000 <t< td=""><td></td><td></td><td></td></t<>			
925. Titto Francis 5,250 926. P M Rangeev. 2,500 927. Deepthy. 5,250 928. Anju Vargheese. 600 929. Amal Jose 700 930. Vimal Jose. 700 931. 3a Capital Services Limited 525 932. Jacob George 15,175 933. Ajith Kumar S 10,000 934. Ranjit Unnikrishnan. 5,000 935. Mathew Antony Panikkassery. 6,000 936. Rani Cherian 8,400 937. Sobha Sreeraman 3,150 938. Somy Kuriakose Cheruvathoor 1,000 939. Sophiamma Varghese 5,250 940. Somanathan Nair T P 5,250 941. Varughese Baby 2,625 942. Annamma George 3,150 943. Thankachan M 5,250 944. Geetha R Nair 5,250 945. Leelamma S 5,000 946. Venu K Kartha 1,600 947. George Mathew 5,000 948. Santha Kumari 5,250 949. K D Ashok 63,000 950. A A Thampi 5			•
926. P M Rangeev . 2,500 927. Deepthy . 5,250 928. Anju Vargheese . 600 929. Amal Jose . 700 930. Vimal Jose . 700 931. 3a Capital Services Limited . 525 932. Jacob George . 15,175 933. Ajith Kumar S . 10,000 934. Ranjit Unnikrishnan . 5,000 935. Mathew Antony Panikkassery . 6,000 936. Rani Cherian . 8,400 937. Sobha Sreeraman . 3,150 938. Somy Kuriakose Cheruvathoor . 1,000 939. Sophiamma Varghese . 5,250 940. Somanathan Nair T P . 5,250 941. Varughese Baby . 2,625 942. Annamma George . 3,150 943. Thankachan M . 5,250 944. Geetha R Nair . 5,250 945. Leelamma S . 5,000 946. Venu K Kartha . 1,600 947. George Mathew . 5,000 </td <td></td> <td></td> <td>•</td>			•
927. Deepthy. 5,250 928. Anju Vargheese. 600 929. Amal Jose 700 930. Vimal Jose. 700 931. 3a Capital Services Limited 525 932. Jacob George 15,175 933. Ajith Kumar S 10,000 934. Ranjit Unikrishnan 5,000 935. Mathew Antony Panikkassery 6,000 937. Sobha Sreeraman 3,150 938. Somy Kuriakose Cheruvathoor 1,000 939. Sophiamma Varghese 5,250 940. Somanathan Nair T P 5,250 941. Varughese Baby 2,262 942. Annamma George 3,150 943. Thankachan M 5,250 944. Geetha R Nair 5,250 945. Leelamma S 5,000 946. Venu K Kartha 1,600 947. George Mathew 5,000 949. K D Ashok 5,250			
928. Anju Vargheese . 600 929. Amal Jose 700 930. Vimal Jose . 700 931. 3a Capital Services Limited 525 932. Jacob George 15,175 933. Ajith Kumar S 10,000 934. Ranjit Unnikrishnan . 5,000 935. Mathew Antony Panikkassery . 6,000 936. Rani Cherian 8,400 937. Sobha Sreeraman 3,150 938. Somy Kuriakose Cheruvathoor 1,000 939. Sophiamma Varghese . 5,250 940. Somanathan Nair T P . 5,250 941. Varughese Baby . 2,625 942. Annamma George . 3,150 943. Thankachan M . 5,250 944. Geetha R Nair . 5,250 945. Leelamma S . 5,000 948. Santha Kumari . 5,250 949. Van K Kartha . 1,600 948. Santha Kumari . 5,250 950. A A Thampi . 5,250 951. Mareena Sebastian . 4,000 952. Kuriyedath Joseph Johny . 10,000 953. Giorge Joseph . 3,150		·	•
929. Amal Jose 700 930. Vimal Jose. 700 931. 3a Capital Services Limited 525 932. Jacob George 15,175 933. Ajith Kumar S 10,000 934. Ranjit Unnikrishnan. 5,000 935. Mathew Antony Panikkassery. 6,000 936. Rani Cherian 8,400 937. Sobha Sreeraman 3,150 938. Somy Kuriakose Cheruvathoor 1,000 939. Sophiamma Varghese. 5,250 940. Somanathan Nair T P. 5,250 941. Varughese Baby. 2,625 942. Annamma George. 3,150 943. Thankachan M. 5,250 944. Geetha R Nair. 5,250 945. Leelamma S. 5,000 946. Venu K Kartha. 1,600 947. George Mathew. 5,000 950. A A Thampi. 5,250 951. Marcena Sebastian. 4,000 952. Kuriyedath Joseph Johny. 10,000			· · · · · · · · · · · · · · · · · · ·
930. Vimal Jose . 700 931. 3a Capital Services Limited 525 932. Jacob George 15,175 933. Ajith Kumar S 10,000 934. Ranjit Unnikrishnan . 5,000 935. Mathew Antony Panikkassery . 6,000 936. Rani Cherian . 8,400 937. Sobha Sreeraman . 3,150 938. Somy Kuriakose Cheruvathoor . 1,000 939. Sophiamma Varghese . 5,250 940. Somanathan Nair T P . 5,250 941. Varughese Baby . 2,625 942. Annamma George . 3,150 943. Thankachan M . 5,250 944. Geetha R Nair . 5,250 945. Leelamma S . 5,000 946. Venu K Kartha . 1,600 947. George Mathew . 5,250 949. K D Ashok . 63,000 950. A A Thampi . 5,250 951. Mareena Sebastian . <td></td> <td></td> <td></td>			
931. 3a Capital Services Limited 525 932. Jacob George 15,175 933. Ajith Kumar S 10,000 934. Ranjit Unnikrishnan 5,000 935. Mathew Antony Panikkassery 6,000 936. Rani Cherian 8,400 937. Sobha Sreeraman 3,150 938. Somy Kuriakose Cheruvathoor 1,000 939. Sophiamma Varghese 5,250 940. Somanathan Nair T P 5,250 941. Varughese Baby 2,625 942. Annamma George 3,150 943. Thankachan M 5,250 944. Geetha R Nair 5,250 945. Leelamma S 5,000 946. Venu K Kartha 1,600 947. George Mathew 5,000 948. Santha Kumari 5,250 949. K D Ashok 63,000 950. A A Thampi 5,250 951. Marcena Sebastian 4,000 <			
932. Jacob George 15,175 933. Ajith Kumar S 10,000 934. Ranjit Unnikrishnan 5,000 935. Mathew Antony Panikkassery 6,000 936. Rani Cherian 8,400 937. Sobha Sreeraman 3,150 938. Somy Kuriakose Cheruvathoor 1,000 939. Sophiamma Varghese 5,250 940. Somanathan Nair T P 5,250 941. Varughese Baby 2,625 942. Annamma George 3,150 943. Thankachan M 5,250 944. Geetha R Nair 5,250 945. Leelamma S 5,000 946. Venu K Kartha 1,600 947. George Mathew 5,000 948. Santha Kumari 5,250 949. K D Ashok 63,000 950. A A Thampi 5,250 951. Mareena Sebastian 4,000 952. Kuriyedath Joseph Johny 10,000 953. Ajith K Sasidharan 2,000 <td< td=""><td></td><td></td><td></td></td<>			
933. Ajith Kumar S 10,000 934. Ranjit Unnikrishnan 5,000 935. Mathew Antony Panikkassery 6,000 936. Rani Cherian 8,400 937. Sobha Sreeraman 3,150 938. Somy Kuriakose Cheruvathoor 1,000 939. Sophiamma Varghese 5,250 940. Somanathan Nair T P 5,250 941. Varughese Baby 2,625 942. Annamma George 3,150 943. Thankachan M 5,250 944. Geetha R Nair 5,250 945. Leelamma S 5,000 946. Venu K Kartha 1,600 947. George Mathew 5,000 948. Santha Kumari 5,250 949. K D Ashok 63,000 950. A A Thampi 5,250 951. Mareena Sebastian 4,000 952. Kuriyedath Joseph Johny. 10,000 953. Ajith K Sasidharan 2,000 954. Vijayan K G 500 95			
934. Ranjit Unnikrishnan . 5,000 935. Mathew Antony Panikkassery . 6,000 936. Rani Cherian 8,400 937. Sobha Sreeraman 3,150 938. Somy Kuriakose Cheruvathoor 1,000 939. Sophiamma Varghese . 5,250 940. Somanathan Nair T P . 5,250 941. Varughese Baby . 2,625 942. Annamma George . 3,150 943. Thankachan M . 5,250 944. Geetha R Nair . 5,250 945. Leelamma S . 5,000 946. Venu K Kartha . 1,600 947. George Mathew . 5,000 948. Santha Kumari . 5,250 949. K D Ashok . 63,000 950. A A Thampi . 5,250 951. Mareena Sebastian . 4,000 952. Kuriyedath Joseph Johny . 10,000 953. Ajith K Sasidharan . 2,000 954. Vijayan K G . 500 955. George Joseph . 3,150<			·
935. Mathew Antony Panikkassery . 6,000 936. Rani Cherian 8,400 937. Sobha Sreeraman 3,150 938. Somy Kuriakose Cheruvathoor 1,000 939. Sophiamma Varghese . 5,250 940. Somanathan Nair T P . 5,250 941. Varughese Baby . 2,625 942. Annamma George . 3,150 943. Thankachan M . 5,250 944. Geetha R Nair . 5,250 945. Leelamma S . 5,000 946. Venu K Kartha . 1,600 947. George Mathew . 5,000 948. Santha Kumari . 5,250 949. K D Ashok . 63,000 950. A A Thampi . 5,250 951. Mareena Sebastian . 4,000 952. Kuriyedath Joseph Johny . 10,000 953. Ajith K Sasidharan . 2,000 954. Vijayan K G . 500 955. George Joseph . 5,250 957. Sainudeenkutty Kassim Pilla . <t< td=""><td></td><td>•</td><td></td></t<>		•	
936. Rani Cherian 8,400 937. Sobha Sreeraman 3,150 938. Somy Kuriakose Cheruvathoor 1,000 939. Sophiamma Varghese 5,250 940. Somanathan Nair T P. 5,250 941. Varughese Baby 2,625 942. Annamma George 3,150 943. Thankachan M 5,250 944. Geetha R Nair 5,250 945. Leelamma S 5,000 946. Venu K Kartha 1,600 947. George Mathew 5,000 948. Santha Kumari 5,250 949. K D Ashok 63,000 950. A A Thampi 5,250 951. Marcena Sebastian 4,000 952. Kuriyedath Joseph Johny 10,000 953. Ajith K Sasidharan 2,000 954. Vijayan K G 500 955. George Joseph 3,150 956. Nimmy Sandeep 5,250 957. Sainudeenkutty Kassim Pilla 1,000 959. <td></td> <td><i>u</i></td> <td></td>		<i>u</i>	
937. Sobha Sreeraman 3,150 938. Somy Kuriakose Cheruvathoor 1,000 939. Sophiamma Varghese 5,250 940. Somanathan Nair T P 5,250 941. Varughese Baby 2,625 942. Annamma George 3,150 943. Thankachan M 5,250 944. Geetha R Nair 5,250 945. Leelamma S 5,000 946. Venu K Kartha 1,600 947. George Mathew 5,000 948. Santha Kumari 5,250 949. K D Ashok 63,000 950. A A Thampi 5,250 951. Mareena Sebastian 4,000 952. Kuriyedath Joseph Johny. 10,000 953. Ajith K Sasidharan 2,000 954. Vijayan K G 500 955. George Joseph 3,150 956. Nimmy Sandeep 5,250 957. Sainudeenkutty Kassim Pilla 1,000 958. Francis P K 10,000 959. <td></td> <td></td> <td></td>			
938. Somy Kuriakose Cheruvathoor 1,000 939. Sophiamma Varghese . 5,250 940. Somanathan Nair T P . 5,250 941. Varughese Baby . 2,625 942. Annamma George . 3,150 943. Thankachan M . 5,250 944. Geetha R Nair . 5,250 945. Leelamma S . 5,000 946. Venu K Kartha . 1,600 947. George Mathew . 5,000 948. Santha Kumari . 5,250 949. K D Ashok . 63,000 950. A A Thampi . 5,250 951. Mareena Sebastian . 4,000 952. Kuriyedath Joseph Johny. 10,000 953. Ajith K Sasidharan . 2,000 954. Vijayan K G . 500 955. George Joseph . 3,150 956. Nimmy Sandeep . 5,250 957. Sainudeenkutty Kassim Pilla . 1,000 958. Francis P K . 10,000 959. Leelamma Benadict . 5,000		Sobha Sreeraman	
939. Sophiamma Varghese . 5,250 940. Somanathan Nair T P . 5,250 941. Varughese Baby . 2,625 942. Annamma George . 3,150 943. Thankachan M . 5,250 944. Geetha R Nair . 5,250 945. Leelamma S . 5,000 946. Venu K Kartha . 1,600 947. George Mathew . 5,000 948. Santha Kumari . 5,250 949. K D Ashok . 63,000 950. A A Thampi . 5,250 951. Mareena Sebastian . 4,000 952. Kuriyedath Joseph Johny. 10,000 953. Ajith K Sasidharan . 2,000 954. Vijayan K G . 500 955. George Joseph . 3,150 956. Nimmy Sandeep . 5,250 957. Sainudeenkutty Kassim Pilla . 10,000 958. Francis P K . 10,000 959. Leelamma Benadict . 5,000		Somy Kuriakose Cheruvathoor	1,000
940. Somanathan Nair T P. 5,250 941. Varughese Baby . 2,625 942. Annamma George . 3,150 943. Thankachan M . 5,250 944. Geetha R Nair . 5,250 945. Leelamma S . 5,000 946. Venu K Kartha . 1,600 947. George Mathew . 5,000 948. Santha Kumari . 5,250 949. K D Ashok . 63,000 950. A A Thampi . 5,250 951. Mareena Sebastian . 4,000 952. Kuriyedath Joseph Johny. 10,000 953. Ajith K Sasidharan . 2,000 954. Vijayan K G . 500 955. George Joseph . 3,150 956. Nimmy Sandeep . 5,250 957. Sainudeenkutty Kassim Pilla . 10,000 958. Francis P K . 10,000 959. Leelamma Benadict . 5,000			
941. Varughese Baby . 2,625 942. Annamma George . 3,150 943. Thankachan M . 5,250 944. Geetha R Nair . 5,250 945. Leelamma S . 5,000 946. Venu K Kartha . 1,600 947. George Mathew . 5,000 948. Santha Kumari . 5,250 949. K D Ashok . 63,000 950. A A Thampi . 5,250 951. Mareena Sebastian . 4,000 952. Kuriyedath Joseph Johny . 10,000 953. Ajith K Sasidharan . 2,000 954. Vijayan K G . 500 955. George Joseph . 3,150 956. Nimmy Sandeep . 5,250 957. Sainudeenkutty Kassim Pilla . 1,000 958. Francis P K . 10,000 959. Leelamma Benadict . 5,000	940.		
943. Thankachan M . 5,250 944. Geetha R Nair . 5,250 945. Leelamma S . 5,000 946. Venu K Kartha . 1,600 947. George Mathew . 5,000 948. Santha Kumari . 5,250 949. K D Ashok . 63,000 950. A A Thampi . 5,250 951. Mareena Sebastian . 4,000 952. Kuriyedath Joseph Johny. 10,000 953. Ajith K Sasidharan . 2,000 954. Vijayan K G . 500 955. George Joseph . 3,150 956. Nimmy Sandeep . 5,250 957. Sainudeenkutty Kassim Pilla . 1,000 958. Francis P K . 10,000 959. Leelamma Benadict . 5,000	941.		
944. Geetha R Nair . 5,250 945. Leelamma S . 5,000 946. Venu K Kartha . 1,600 947. George Mathew . 5,000 948. Santha Kumari . 5,250 949. K D Ashok . 63,000 950. A A Thampi . 5,250 951. Mareena Sebastian . 4,000 952. Kuriyedath Joseph Johny. 10,000 953. Ajith K Sasidharan . 2,000 954. Vijayan K G . 500 955. George Joseph . 3,150 956. Nimmy Sandeep . 5,250 957. Sainudeenkutty Kassim Pilla . 1,000 958. Francis P K . 10,000 959. Leelamma Benadict . 5,000	942.	Annamma George .	3,150
945. Leelamma S . 5,000 946. Venu K Kartha . 1,600 947. George Mathew . 5,000 948. Santha Kumari . 5,250 949. K D Ashok . 63,000 950. A A Thampi . 5,250 951. Mareena Sebastian . 4,000 952. Kuriyedath Joseph Johny. 10,000 953. Ajith K Sasidharan . 2,000 954. Vijayan K G . 500 955. George Joseph . 3,150 956. Nimmy Sandeep . 5,250 957. Sainudeenkutty Kassim Pilla . 1,000 958. Francis P K . 10,000 959. Leelamma Benadict . 5,000	943.	Thankachan M .	5,250
946. Venu K Kartha . 1,600 947. George Mathew . 5,000 948. Santha Kumari . 5,250 949. K D Ashok . 63,000 950. A A Thampi . 5,250 951. Mareena Sebastian . 4,000 952. Kuriyedath Joseph Johny. 10,000 953. Ajith K Sasidharan . 2,000 954. Vijayan K G . 500 955. George Joseph . 3,150 956. Nimmy Sandeep . 5,250 957. Sainudeenkutty Kassim Pilla . 1,000 958. Francis P K . 10,000 959. Leelamma Benadict . 5,000	944.	Geetha R Nair .	5,250
947. George Mathew . 5,000 948. Santha Kumari . 5,250 949. K D Ashok . 63,000 950. A A Thampi . 5,250 951. Mareena Sebastian . 4,000 952. Kuriyedath Joseph Johny. 10,000 953. Ajith K Sasidharan . 2,000 954. Vijayan K G . 500 955. George Joseph . 3,150 956. Nimmy Sandeep . 5,250 957. Sainudeenkutty Kassim Pilla . 1,000 958. Francis P K . 10,000 959. Leelamma Benadict . 5,000	945.	Leelamma S .	5,000
948. Santha Kumari 5,250 949. K D Ashok 63,000 950. A A Thampi 5,250 951. Mareena Sebastian 4,000 952. Kuriyedath Joseph Johny. 10,000 953. Ajith K Sasidharan 2,000 954. Vijayan K G 500 955. George Joseph 3,150 956. Nimmy Sandeep 5,250 957. Sainudeenkutty Kassim Pilla 1,000 958. Francis P K 10,000 959. Leelamma Benadict 5,000	946.	Venu K Kartha .	1,600
949. K D Ashok . 63,000 950. A A Thampi . 5,250 951. Mareena Sebastian . 4,000 952. Kuriyedath Joseph Johny. 10,000 953. Ajith K Sasidharan . 2,000 954. Vijayan K G . 500 955. George Joseph . 3,150 956. Nimmy Sandeep . 5,250 957. Sainudeenkutty Kassim Pilla . 1,000 958. Francis P K . 10,000 959. Leelamma Benadict . 5,000	947.	George Mathew .	5,000
950. A A Thampi 5,250 951. Mareena Sebastian . 4,000 952. Kuriyedath Joseph Johny. 10,000 953. Ajith K Sasidharan . 2,000 954. Vijayan K G . 500 955. George Joseph . 3,150 956. Nimmy Sandeep . 5,250 957. Sainudeenkutty Kassim Pilla . 1,000 958. Francis P K . 10,000 959. Leelamma Benadict . 5,000	948.	Santha Kumari .	5,250
951. Mareena Sebastian . 4,000 952. Kuriyedath Joseph Johny. 10,000 953. Ajith K Sasidharan . 2,000 954. Vijayan K G . 500 955. George Joseph . 3,150 956. Nimmy Sandeep . 5,250 957. Sainudeenkutty Kassim Pilla . 1,000 958. Francis P K . 10,000 959. Leelamma Benadict . 5,000	949.	K D Ashok .	63,000
952. Kuriyedath Joseph Johny. 10,000 953. Ajith K Sasidharan . 2,000 954. Vijayan K G . 500 955. George Joseph . 3,150 956. Nimmy Sandeep . 5,250 957. Sainudeenkutty Kassim Pilla . 1,000 958. Francis P K . 10,000 959. Leelamma Benadict . 5,000	950.	A A Thampi .	5,250
953. Ajith K Sasidharan . 2,000 954. Vijayan K G . 500 955. George Joseph . 3,150 956. Nimmy Sandeep . 5,250 957. Sainudeenkutty Kassim Pilla . 1,000 958. Francis P K . 10,000 959. Leelamma Benadict . 5,000	951.	Mareena Sebastian .	4,000
954. Vijayan K G . 500 955. George Joseph . 3,150 956. Nimmy Sandeep . 5,250 957. Sainudeenkutty Kassim Pilla . 1,000 958. Francis P K . 10,000 959. Leelamma Benadict . 5,000	952.	Kuriyedath Joseph Johny.	10,000
955. George Joseph . 3,150 956. Nimmy Sandeep . 5,250 957. Sainudeenkutty Kassim Pilla . 1,000 958. Francis P K . 10,000 959. Leelamma Benadict . 5,000	953.	Ajith K Sasidharan .	2,000
956. Nimmy Sandeep . 5,250 957. Sainudeenkutty Kassim Pilla . 1,000 958. Francis P K . 10,000 959. Leelamma Benadict . 5,000	954.	Vijayan K G .	500
957. Sainudeenkutty Kassim Pilla . 1,000 958. Francis P K . 10,000 959. Leelamma Benadict . 5,000	955.	George Joseph .	3,150
958. Francis P K . 10,000 959. Leelamma Benadict . 5,000	956.	Nimmy Sandeep .	5,250
959. Leelamma Benadict . 5,000	957.	Sainudeenkutty Kassim Pilla .	1,000
	958.	Francis P K.	10,000
960. BABURAJAN A V . 15,500	959.		5,000
	960.	BABURAJAN A V .	15,500

Sr.	Name of allottee	No. of equity
No.	m 1	shares allotted
961.	Teena Jossy .	5,250
962.	Saji Varkey .	5,000
963.	Priya P T .	4,000
964.	Deepak C.	20,000
965.	Shiny Mathew .	12,600
966.	Joshma George .	4,000
967.	Bijumon Baby .	5,250
968.	Amala Pallippat Davis .	5,250
969.	Thomas E P	5,512
970.	Jose K J .	5,000
971.	Chinnamma Kuriakose	285
972.	Ann Jose	500
973.	Kuriakose K P	500
974.	Ganesan A V	250
975.	Joseph C George	765
976.	Reshmi Joseph	435
977.	Johny P A	250
978.	Gayathri Sankar	250
979.	Jayan Paul	500
980.	Cilmi Eldho	250
981.	Kuriakose E K	250
982.	Sajimon George	250
983.	Siby Skaria	500
984.	Jai M Paul	250_
985.	C V Jacob	500
986.	Mini Baby	250
987.	K P Joy	500
988.	Shiby T S	500
989.	George Jacob A K	4,500
990.	Shinto Thomas	1,000
991.	Lissy Ittoopp	3,600
992.	Grace Siby Joseph	500
993.	Shiny Manoj Arakkal	250
994.	Thresiamma Joy	250
995.	Reena Varghese	250
996.	Issac Meleth John	500
997.	Sebastian P J	500
998.	Julie Josen	250
999.	Amal Dev Tony	250
1000.	Civy V Pulayathu	500
1001.	Anil K George	250
1002.	Gopinathan K	250
1003.	Cherian K P	250
1004.	Balu Raj Tony	500
1005.	Joseph M C	500
1006.	Joseph Thomas	100
1007.	Bindhu Baiju	250
1007.	Marykutty Uthuppan	250
1008.	Santhamma Padmanabhan	250
1010.	E M Bijukumar	500
1010.	Kurian Joseph	250
1011.		
	Vimal Kumar	250
1013.	Peter K A	250
1014.	Kuriakose Mathew	250
1015.	Boby Paul	250
1016.	Anitha Mol	250

Sr.	Name of allottee	No. of equity
No.		shares allotted
1017.	George Jacob A K	2,000
1018.	Reji Kuriakose	1,750
1019.	P J George/Sherly George	500
1020.	Reshmi Joseph/Joseph C George	500
1021.	Jose M O	500
1022.	Sasidharan K/Ralceme S	250
1023.	James P J/Josephin	250
1024.	Shibu Issac	500
1025.	George K/Kurian George	250
1026.	Joy Paul	250
1027.	Mathew P A	300
1028.	Paul Punnoose/V P Punnoose/Sheeba Punnoose	500
1029.	Deepa Mary Paul	250
1030.	Sen P Mammen	500
1031.	Sudarsanan M R	250
1032.	Sam K S	150
1033.	Roy Skariah/Mini Roy	500
1034.	M M John/Sosamma John	250
1035.	Dr. Prasad Punnoose	150
1036.	Aleena Joseph	500
1037.	C K Sadananda Kurup	150
1038.	G P Pillai	150
1039.	Anoopa Joseph Thomas	500
1040.	Suraj Prakash M J	250
1041.	Vinay Kumar.T	500
1042.	Davis.K.A	250
1043.	Selimol Michael	500
1044.	Dr.Saleena Mathew	250
1045.	John Joseph/Vinu George	150
1046.	Sonia Bhaskar	150
1047.	Beena Haridas	250
1048.	Baby.N.K/Rani Baby	150
1049.	K.P.Cherian	250
1050.	Suseela.A.M/Merlyn Rajan/Jeslin Mathews Rajan	250
1051.	V.Venugopal/Sini	220
1052.	Soosy George	150
1053.	Vinod Tharian Philip/Prathibha G Nair	150
1054.	Jolly.S.N	150
1055.	Xavier.P.J/Annie Xavier	250
1056.	Shaju Mathai	500
1057.	Samanyu Mahendran	250
1058.	Varkey.M.Cherian	150
1059.	Josmol	100
1060.	Rajeena Sajee Vinod	175
1061.	Eldhose.T.K/Siji P.K	100
1062.	Sajith John P	150
1063.	Sunil John/Jancy Paul/Paulose K.A.	250
1064.	Sreekumar Gopinathan Nair	500
1065.	P M Jose	150
1066.	Rejeena Sajee Vinod	100
1067.	Subramanian N	50
1068.	Vijayakumar A C/Padmini Vijayakumar	173
1069.	Sreejaya Madavan Pilla	500
1070.	Joseph P P	250
1070.	Mithun Davis	500
1072.	Mithun Davis	500

Sr.	Name of allottee	No. of equity
No.		shares allotted
1073.	Priya George	250
1074.	Saramma Isaac	150
1075.	Simon Mathew	250
1076.	George.P.V	250
1077.	George.K.P	500
1078.	Devassy Varuthunni	2,000
1079.	K P Skaria	500
1080.	Peter Jacob	300
1081.	Fr.Dr.Thomas Chakiriyil/Sunu Thomas	250
1082.	Sasidharan K/Kelshibe N S	500
	Total	1,86,72,779

6. The following table sets forth the shareholding pattern of our Company as on March 31, 2024:

Categ	Category of Shareholder	Number of	No. of fully paid up	No. of partly paid- up	No. of shares underlyi	Total nos. shares held	Sharehol ding as a % of total no. of shares (calculat	clas	oting rights heles of securities (IX)		share s under lying outst andin g	conversion of convertible securities	of in	umber locked shares (XII)	of sl ple othe encu	mber hares dged or erwise imber ed	Number of Equity Shares held in
ory (I)	(II)	Sharehol ders (III)	Equity Shares held (IV)		deposito ry receipts (VI)	(VII) = (IV)+(V)+ (VI)	ed as per SCRR) (VIII) As a % of (A+B+C 2)	No o Class - Equity	of voting rights Total	Total as a % of (A+B+C)	securi ties (inclu	percentage of diluted share	No. (a)		(a)	As a % of total share s held (b)	dematerialise d form (XIV)
(A)	Promoter and Promoter Group	5	8,68,30,526	-	-	8,68,30,526	42.27	8,68,30,526	8,68,30,526	42.27	-	-	-	-	-	-	8,31,74,076
(B)	Public	1267	11,85,70,331	_		11,85,70,331	57.73	11,85,70,331	11,85,70,331	57.73	_		_	_	_	_	10,93,83,049
(C)	Non-		,,, -,			,,,		,,,									
	Promoter Non-Public	-	-	-	-	-	-	-	-	-	-	-	-	-	-	-	-
(C) (1)	Shares underlying DRs	-	-	-	-	-	-	-	-	-	-	-	-	-	-	-	-
(C) (2)	Shares held by Employee Trusts	-	-	-	-	-	-	-	-	-	-	-	-	-	-	-	-
	Total (A)+(B)+(C)	1272	20,54,00,857	-	-	20,54,00,857	100.00	20,54,00,857	20,54,00,857	100.00	-	-	-	-	-	-	19,25,57,125

7. Details of the aggregate number of securities of the Issuer purchased or sold by the promoter group and by the Directors of the Issuer and their relatives within six-months immediately preceding the date of filing this Draft Prospectus with RoC are as follows:

S. No.	Name of the Allottee	Date of purchase/ sale	Category of the Allotee (Promoter Director, Promoter Group, Director)	Mode of acquisition of securities	Issue Price (In ₹)	Type of security	Total number of securities purchased/ sold
1.	Biji Shibu	NIL	Promoter group	NIL	NIL	NIL	NIL
2.	Shibu T Varghese	NIL	Director	NIL	NIL	NIL	NIL
3.	Aleyamma Varghese	NIL	Promoter group	NIL	NIL	NIL	NIL
4.	Elen Elu Shibu	NIL	Promoter group	NIL	NIL	NIL	NIL
5.	Erin Lizbeth Shibu	NIL	Promoter group	NIL	NIL	NIL	NIL

8. List of top ten holders of Equity Shares of our Company as on March 31, 2024 are as follows:

S. No.	Name of shareholder	Number of Equity Shares held	Number of Equity Shares in demat form	Total shareholding as % of total no of Equity Shares
1.	Shibu T Varghese	3,49,78,109	3,49,78,109	17.03
2.	Biji Shibu	2,39,55,314	2,39,55,314	11.66
3.	Aleyamma Varghese	1,15,48,127	78,91,677	5.62
4.	Elen Elu Shibu	97,61,489	97,61,489	4.75
5.	Erin Lizbeth Shibu	65,87,487	65,87,487	3.21
6.	Prime Capital Developers	42,96,250	42,96,250	2.09
7.	Ente Naadu Multi State Agro Cooperative Society Lt	33,28,000	33,28,000	1.62
8.	Nalpat Sebastian Jose	28,87,500	13,87,500	1.41
9.	Sabu Paul	23,62,494	23,62,494	1.15
10.	Bindu Peeyus	18,89,475	13,17,475	0.92

9. List of top ten debenture holders of our Company as on March 31, 2024

a. Unlisted privately placed secured redeemable non-convertible debentures as on March 31, 2024 are as follows:

S. No.	Name of holders	Category of holder	Number of NCDs held	Face Value per NCDs (In ₹)	Amount (In ₹)	% of total non- convertible securities (Private Placement) outstanding
1.	Sushila George	Public	3,000	1,000	30,00,000.00	4.13
2.	Minnie Sajeev	Public	2,500	1,000	25,00,000.00	3.44
3.	Suresh Kumar Kalathil	Public	2,500	1,000	25,00,000.00	3.44
4.	Sajeev Samith	Public	2,500	1,000	25,00,000.00	3.44
5.	Sajeev Sara	Public	2,500	1,000	25,00,000.00	3.44
6.	Sajeev George	Public	2,500	1,000	25,00,000.00	3.44
7.	Tanya Abraham	Public	2,000	1,000	20,00,000.00	2.75
8.	Anju K J	Public	1,700	1,000	17,00,000.00	2.34
9.	Premaletha Ravi	Public	1,600	1,000	16,00,000.00	2.20
10.	Cherian Varughese	Public	1,500	1,000	15,00,000.00	2.06

b. Listed secured redeemable non-convertible debentures as on March 31, 2024 are as follows:

S. No.	Name of holders	Number of NCDs held	Face Value per NCDs (In ₹)	Amount (In ₹)	% of total Listed non-convertible securities outstanding
1.	Aleyamma Jacob	118,000	1,000	11,80,00,000	1.75
2.	Joseph Augusty	26,000	1,000	2,60,00,000	0.39
3.	Merciamma Augusty .	22,000	1,000	2,20,00,000	0.33
4.	Prathapa Chandran Nair .	15,900	1,000	1,59,00,000	0.24
5.	Reji Mathew	14,000	1,000	1,40,00,000	0.21
6.	Elizabeth Jacob	12,500	1,000	1,25,00,000	0.19
7.	Jacob T Abraham	12,000	1,000	1,20,00,000	0.18
8.	Kochiyil Ramachandran.	12,000	1,000	1,20,00,000	0.18
9.	Biju Varghese	12,000	1,000	1,20,00,000	0.18
10.	Chandy Paul V .	11,450	1,000	1,14,50,000	0.17

c. List of top ten Subordinated Debt Instrument ("SDI") holders of our Company as on March 31, 2024 are as follows:

SI. No.	Name of holders	Number of SDIs held	Face value per SDIs (in ₹)	Amount (in ₹)	% of total non- convertible securities outstanding
1	Aleyamma Jacob	45,000	1,000	4,50,00,000	0.61
2	P B Gopalakrishnan	45,000	1,000	4,50,00,000	0.61
3	Mathai Augusty	27,500	1,000	2,75,00,000	0.37
4	Gopi C V	23,000	1,000	2,30,00,000	0.31
5	Yeldho Ouseph	12,700	1,000	1,27,00,000	0.17
6	Annamma Augusty	12,500	1,000	1,25,00,000	0.17
7	B Vijayan	10,690	1,000	1,06,90,000	0.15
8	Aju Jacob	10,000	1,000	1,00,00,000	0.14
9	Lilly Andrews	9,700	1,000	97,00,000	0.13
10	Vidhish Muthanna C A	9,500	1,000	95,00,000	0.13

d. List of top ten Perpetual Debt Instrument ("PDI") holders of our Company as on March 31, 2024 are as follows:

SL	Name	Number of PDIs	Face value per PDIs (in ₹)	Amount (in ₹)	% of total non- convertible securities outstanding
1	Yacov Type Koshy	9000	1000	90,00,000	2.54
2	Ashokan K .	8500	1000	85,00,000	2.40
3	Paul Abraham .	6160	1000	61,60,000	1.74
4	Simon Mathew	5500	1000	55,00,000	1.55
5	Seena Siddique	5000	1000	50,00,000	1.41
6	Kudukkanthadathil Chandy Georgekutty	4200	1000	42,00,000	1.19
7	Maggy	3500	1000	35,00,000	0.99
8	Rajan Chellappan	3423	1000	34,23,000	0.97
9	Nita Gregory	3000	1000	30,00,000	0.85
10	Radha Surendran	3000	1000	30,00,000	0.85

follows:

S.	Name o	of the	Number	of	Total shareholding as a	No. of	Total percentage of Equity
No.	Promoter		Equity Sha	ares	percent of total	Equity	Shares pledged with
			held		number of Equity	Shares	respect to total number of
					Shares (in %)	pledged	Equity Shares held (in %)
1.	Biji Shibu		2,39,55	,314	11.66%	NIL	NIL
					11.66%	NIL	NIL

11. Details of holding of Equity Shares by our Directors as on the date of this Draft Prospectus

For details of shareholding of our Directors in the Company, please refer to "Our Management- Shareholding of Directors" on page 114.

12. Debt - equity ratio:

The debt equity ratio of our Company on standalone basis, prior and post to this Issue as on March 31, 2024 is as follows:

(₹ in Lakhs)

	(tin Lakhs)	
	Standalo	
Particulars	Pre- Issue	Post- Issue#
Debt		
Debt Securities	67,667.92	82,667.92
Borrowings (other than Debt Securities)	15,777.25	15,777.25
Subordinated Liabilities	77,159.75	77,159.75
Total Debts	1,60,604.92	1,75,604.92
Equity		
Equity Share Capital	20,540.09	20,540.09
Other Equity		
Revaluation Reserve	-	-
Statutory Reserve	1,538.71	1,538.71
General Reserve	4.08	4.08
Securities Premium	1,298.68	1,298.68
Retained Earnings	3,124.66	3,124.66
Specific Reserve	-	-
Less: Unamortized expenses of Public Issues	-	-
Total Equity	26,506.22	26,506.22
Debt/Equity	6.06	6.63

#The debt-equity ratio post the Issue is indicative and is on account of inflow of \ge 15,000 Lakhs from the Issue and does not include contingent and off-balance sheet liabilities. The actual debt-equity ratio post the Issue would depend upon the actual position of debt and equity on the date of allotment.

Notes:

- 1. Debt Securities excludes interest accrued and unamortized expense of public issues.
- 2. Borrowings includes interest accrued but not due thereon.
- 3. Debt / Equity = Total Debt / Net worth.
- 4. The company has redeemed secured non convertible debentures amounting to ₹ 2,971.71 lakhs, during April 1, 2024 to May 31, 2024, impact of which is not provided in the above table.
- 5. The company has issued Sub ordinated debts amounting to ₹7,238.39 lakhs, during April 1, 2024 to May 31, 2024, impact of which is not provided in the above table.
- 6. The company has redeemed Sub ordinated debts amounting to ₹ 5,680.04 lakhs, during April 1, 2024 to May 31, 2024, impact of which is not provided in the above table.
- 13. For details on the total outstanding debt of our Company, see "Financial Indebtedness" beginning on page 135.

14. Details of any acquisition or amalgamation in the last one year

Our Company has not made any acquisition or amalgamation in the last one year prior to the date of this Draft Prospectus.

15. Details of any reorganisation or reconstruction in the last one year

Our Company has not made any reorganisation or reconstruction in the last one year prior to the date of this Draft Prospectus.

- **16.** Our Company does not have any outstanding borrowings taken/debt securities issued where taken/issued (i) for consideration other than cash, whether in whole or part, (ii) at a premium or discount or (iii) in pursuance of an option.
- 17. None of the Equity Shares held by the Promoter are pledged or encumbered otherwise.
- 18. As on March 31, 2024, 19,25,57,125 Equity Shares of our Company are in dematerialised form.
- 19. Our Company does not have any employee stock option scheme.

OBJECTS OF THE ISSUE

Our Company is in the business of gold loan, MSME loan and other loan financing, and as part of our business operations, we raise/avail funds for onward lending, financing and for repayment of interest and principal of existing borrowings.

Our Company proposes to utilise the funds which are being raised through the Issue, after deducting the Issue related expenses to the extent payable by our Company ("Net Proceeds"), estimated to be approximately ₹ [●] lakhs, towards funding the following objects (collectively, referred to herein as the "Objects"):

- 1. For the purpose of onward lending, financing and repayment/prepayment of principal and interest on existing borrowings; and
- 2. General Corporate Purposes.

The Main Objects clause of the Memorandum of Association of our Company permits our Company to undertake the activities for which the funds are being raised through the present Issue and the activities which our Company has been carrying on till date.

The details of the proceeds of the Issue are set forth in the following table:

(₹ in lakh)

S. No.	Description	Amount
1.	Gross proceeds of the Issue	Up to 15,000
2.	(less) Issue related expenses*	[•]
3.	Net Proceeds*	[•]

^{*}To be updated at the time of the Prospectus.

Requirement of funds and Utilisation of Net Proceeds

The following table details the objects of the Issue and the amount proposed to be financed from the Net Proceeds:

S. No.	Objects of the Issue	Percentage of amount proposed to be financed from Net Proceeds
1.	Onward lending, financing and repayment/prepayment of principal and interest on existing borrowings	At least 75%
2.	General Corporate Purposes*	Maximum of up to 25%
	Total	100%

^{*}The Net Proceeds will be first utilised towards the Objects mentioned above. The balance is proposed to be utilised for general corporate purposes, subject to such utilisation not exceeding 25% of the amount raised in the Issue, in compliance with the SEBI NCS Regulations.

For further details of our Company's outstanding indebtedness, see "Financial Indebtedness" on page 135.

Funding plan

Our Company confirms that for the purpose of this issue, funding plan will not be applicable.

Summary of the project appraisal report

Our Company confirms that for the purpose of this issue, summary of the project appraisal report will not be applicable.

Schedule of implementation of the project

Our Company confirms that for the purpose of this Issue, schedule of implementation of the project will not be applicable.

Interim Use of Proceeds

Our Management, in accordance with the policies formulated by it from time to time, will have flexibility in deploying the proceeds received from the Issue. Pending utilisation of the proceeds out of the Issue for the purposes described above, our Company intends to temporarily invest funds in high quality interest bearing liquid instruments including money market mutual funds, deposits with banks or temporarily deploy the funds in investment grade interest bearing securities as may be approved by the Board. Such investment would be in accordance with the investment policies approved by the Board or any committee

thereof from time to time. Also, such investments shall be in line with the guidelines and regulations prescribed by RBI.

Monitoring of Utilisation of Funds

There is no requirement for appointment of a monitoring agency in terms of the SEBI NCS Regulations. The Board shall monitor the utilisation of the proceeds of the Issue. For the relevant Financial Years commencing from Fiscal 2024-25, our Company will disclose in our financial statements, the utilisation of the Net Proceeds of the Issue under a separate head along with details, if any, in relation to all such proceeds of the Issue that have not been utilised thereby also indicating investments, if any, of such unutilised proceeds of the Issue. Our Company shall utilize the proceeds of the Issue only upon the execution of the documents for creation of security and receipt of final listing and trading approval from BSE.

Variation in terms of contract or objects

The Company shall not, in terms of Section 27 of the Companies Act, 2013, at any time, vary the terms of the objects for which this Draft Prospectus is issued, except as may be prescribed under the applicable laws and under Section 27 of the Companies Act, 2013.

Issue related expenses

The expenses for this Issue include, *inter alia*, Lead Manager's fees and selling commission to the Lead Manager, Consortium Member and intermediaries as provided for in the SEBI Master Circular, fees payable to Debenture Trustee, the Registrar to the Issue, Sponsor Bank, SCSBs' commission/fees, printing and distribution expenses, legal fees, advertisement expenses, listing fees and any other expense directly related to the Issue. The Issue expenses and listing fees will be paid by our Company. Our Company shall include the details of commission and processing fees payable to each intermediary and the timelines for payment will be made based on valid invoices within such timelines mutually agreed to/ prescribed by the Company with the Designated Intermediaries/Sponsor Bank.

The estimated breakdown of the total expenses for the Issue is as follows:

(in ₹ lakhs)

Particulars	Estimated expenses* (₹ amount in lakh)	As percentage of Issue proceeds (in%)**	As percentage of total expenses of the Issue (in%)
Lead Managers fees	[•]	[•]	[•]
Underwriting commission	[●]	[●]	[●]
Brokerage, selling commission and upload fees	[•]	[●]	[•]
Fees payable to the registrar to the issue	[•]	[●]	[●]
Others	[●]	[●]	[●]
- Fees payable to the legal counsel	[•]	[●]	[●]
- Advertising and marketing expenses	[●]	[●]	[●]
- Fees payable to the regulators including stock exchange and depository	[•]	[•]	[●]
- Expenses incurred on printing and distribution of issue stationary	[•]	[•]	[●]
- Any other fees, commission or payments under whatever nomenclature	[●]	[•]	[•]
Total	[•]	[●]	[•]

^{*} To be updated at the time of the Prospectus.

The above expenses are indicative and are subject to change depending on the actual level of subscription to the Issue and the number of Allottees, market conditions and other relevant factors.

Our Company shall pay processing fees to the SCSBs for Application forms procured by the Designated Intermediaries and submitted to the SCSBs for blocking the Application Amount of the applicant, at the rate of $\mathbb{Z}[\bullet]$ per Application Form procured (plus other applicable taxes). However, it is clarified that in case of Application Forms procured directly by the SCSBs, the relevant SCSBs shall not be entitled to any ASBA Processing Fee

Our Company shall pay to the Sponsor Bank $\mathbb{Z}[\bullet]$ per valid block of application amount (plus applicable taxes) The Sponsor Bank shall be responsible for making payments to the third parties such as remitter bank, NPCI and such other parties as

^{**} Assuming the Issue is fully subscribed, and our Company retains oversubscription.

required in connection with the performance of its duties under applicable SEBI circulars, agreements and other Applicable Laws.

Other Confirmation

In accordance with the SEBI NCS Regulations, our Company will not utilise the proceeds of the Issue for providing loans to or for acquisitions of shares of any entity who is a part of the promoter group and group companies.

No part of the Issue Proceeds will be paid by our Company to our Promoter, our Directors, Key Managerial Personnel or companies promoted by our Promoter.

The Issue Proceeds shall not be utilised towards full or part consideration for the purchase or any other acquisition, inter alia by way of a lease, of any property. The Issue Proceeds shall not be used for buying, trading or otherwise dealing in equity shares of any other listed company.

The Issue Proceeds from NCDs allotted to Banks will not be utilised for any purpose which may be in contravention of the RBI guidelines on bank financing to NBFCs including those relating to classification as capital market exposure or any other sectors that are prohibited under the RBI regulations.

Further our Company undertakes that the Issue proceeds from NCDs allotted to banks shall not be used for any purpose, which may be in contravention of the RBI guidelines on bank financing to NBFCs.

Our Company confirms that it will not use the proceeds of the Issue for the purchase of any business or in the purchase of any interest in any business whereby our Company shall become entitled to the capital or profit or losses or both in such business exceeding 50% thereof, directly or indirectly in the acquisition of any immovable property or acquisition of securities of any other body corporate.

The fund requirement as above is based on our current business plan and is subject to change in light of variations in external circumstances or costs, or in our financial condition, cash flows, business or strategy. Our management, in response to the competitive and dynamic nature of the industry, will have the discretion to revise its business plan from time to time and consequently our funding requirements and deployment of funds may also change.

Benefit/interest accruing to our Promoters/Directors out of the object of the Issue

Neither our Promoter nor our Directors of are interested in the Objects of this Issue.

Utilisation of Issue Proceeds

- (a) All monies received pursuant to the issue of NCDs to public shall be transferred to a separate bank account other than the bank account referred to in Section 40 (3) of the Companies Act, 2013;
- (b) Details of all monies utilised out of the Issue referred to in sub-item (a) shall be disclosed under an appropriate separate head in our Company's balance sheet indicating the purpose for which such monies had been utilised;
- (c) Details of all unutilised monies out of issue of NCDs, if any, referred to in sub-item (a) shall be disclosed under an appropriate separate head in our balance sheet indicating the form in which such unutilised monies have been invested;
- (d) The Issue Proceeds shall not be utilised towards full or part consideration for the purchase or any other acquisition, inter alia, by way of a lease, of any immovable property; and
- (e) Details of all utilised and unutilised monies out of the monies collected in the previous issue made by way of public offer shall be disclosed and continued to be disclosed in the balance sheet till the time any part of the proceeds of such previous issue remains unutilised indicating the purpose for which such monies have been utilised and the securities or other forms of financial assets in which such unutilised monies have been invested.

STATEMENT OF POSSIBLE TAX BENEFITS

Statement of Possible Tax Benefits/Statement

To,
KLM Axiva Finvest Limited,
KLM Grand Estate,
Bypass Road, Edappally,
Ernakulam- 682024
Kerala, India

And

Vivro Financial Services Private Limited

607-608 Marathon Icon Veer Santaji Lane Opp. Peninsula Corporate Park Off Ganpatrao Kadam Marg Lower Parel, Mumbai – 400 013 Maharashtra, India ("Lead Manager" or "LM")

Sub: Proposed Public Offering of Secured Redeemable Non-Convertible Debenture of face value of ₹1,000 each ("NCDs") amounting up to ₹7,500 lakhs ("Base Issue"), with an option to retain over-subscription up to ₹7,500 lakhs, aggregating up to ₹15,000 lakhs ("Issue") of KLM Axiva Finvest Limited, ("Company" or "Issuer")

We, M/s. R.B. Jain and Associates, Chartered Accountants, hereby confirm that the accompanying statement of possible tax benefits available to the debenture holder(s) states the possible tax benefits available to the debenture holders of the Company under the Income-tax Act, 1961 (the "IT Act"), as amended by the Finance Act, 2024, i.e. applicable for the Financial Year 2024-25 relevant to the assessment year 2025-26 respectively, presently in force in India (hereinafter referred to as the "Indian Income Tax Regulations") for the purpose of inclusion in the Offer document, in connection with the Issue, has been prepared by the management of the Company, which we have initiated for identification purposes. We are informed that such debentures raised in the Issue will be listed on BSE Limited ("Stock Exchange") and the Statement has been prepared by the Company's management on such basis.

We have performed the following procedures:

- i. Read the statement of tax benefits as given in Annexure I, and
- ii. Evaluated with reference to the provisions of the IT Act to confirm that statements made are correct in all material respect.

We confirm that the Statement as set out in **Annexure I** materially covers all the provisions of the Indian Income Tax Regulations with respect to debenture holders of the Company. Several of these benefits are dependent on the debenture holders fulfilling the conditions prescribed under the relevant tax laws.

The benefits discussed in the enclosed **Annexure I** are not exhaustive. The statement is only intended to provide general information and is neither designed nor intended to be a substitute for the professional tax advice. In view of the individual nature of the tax consequences and the changing tax laws, each investor is advised to consult their own tax consultant with respect to specific tax implications arising out of their participation.

The contents of the enclosed **Annexure I** are based on the information, explanations and representations obtained from the Company and on the basis of our understanding of the business activities and operations of the Company.

No assurance is given that the revenue authorities/ courts will concur with the views expressed herein. Our views are based on existing provisions of law and its interpretation, which are subject to change from time to time. We do not assume any responsibility to update the views consequent to such changes.

We hereby consent to inclusion of this report and the accompanying Statement in the relevant Offer document and/or any other document in relation to the Issue to be filed by the Company with the Stock Exchange, the Securities and Exchange Board of India, and the Registrar of Companies, and any other regulatory authority in relation to the Issue and such other documents as may be prepared in connection with the Issue. Further we consent the inclusion of our name as "Expert" as defined under section 2(38) Companies Act, 2013 to the extent to which it relates to the Statement of Possible Tax Benefits.

This report has been issued at the request of the Company for use in connection with the Issue and may accordingly be furnished as required to SEBI, BSE Limited or any other regulatory authorities, as required, and shared with and relied on as necessary by the Company's advisors and intermediaries duly appointed in this regard.

For R.B. Jain and Associates Chartered Accountants Firm Registration No: 103951W

K.J Thomas, BSc, FCA Partner Membership No: 019454

UDIN: 24019454BKAHXE5514

Date : June 28,2024 Place : Palarivattom

Cc:

Crawford Bayley & Co. 4th Floor, State Bank Buildings N.G.N. Vaidya Marg, Fort Mumbai – 400 023 Maharashtra, India

Annexure I

STATEMENT OF POSSIBLE TAX BENEFITS UNDER THE INCOME TAX ACT, 1961 ("IT ACT") AVAILABLE TO THE DEBENTURE HOLDERS UNDER THE APPLICABLE INCOME-TAX LAWS IN INDIA.

The following tax benefits will be available to the debenture holders of the Company ("**Debenture Holders**") as per the existing provisions of law. The tax benefits are given as per the prevailing tax laws under the provisions of the IT Act, as on date, taking into account the amendments made by the Finance Act, 2024, and may vary from time to time in accordance with amendments to the law or enactments thereto. The Debenture Holders are advised to consider the tax implications in respect of subscription to the Debentures after consulting his tax advisor as alternate views are possible.

IMPLICATIONS UNDER THE IT ACT

I. TO THE RESIDENT DEBENTURE HOLDER ("RESIDENT" AS DEFINED UNDER SECTION 6 OF THE IT ACT)

A. In Respect of Interest on Debentures (NCDs)

- 1. Interest on NCD received by Debenture Holders would be subject to income tax at the normal rates of tax in accordance with and subject to the provisions of the IT Act. Interest will be assessed to Income tax on receipt basis or mercantile basis (accrual basis) depending on the method of accounting regularly employed by the NCD holders under Section 145 of the IT Act.
- 2. Income Tax is deductible at source at the rate of 10% on interest on debentures held by resident Indians as per the provisions of Section 193 of the IT Act (in case where interest is paid to Individual or HUF, no TDS will be deducted where interest paid is less than ₹5,000 and interest is paid by way of account payee cheque).

Further, Tax will be deducted at source at reduced rate, or no tax will be deducted at source in the following cases:

- a) When the Assessing Officer issues a certificate on an application by a Debenture Holder on satisfaction that the total income of the Debenture holder justifies no/lower deduction of tax at source as per the provisions of Section 197(1) of the IT Act; and that a valid certificate is filed with the Company before the prescribed date of closure of books for payment of debenture interest;
- b) When the resident Debenture Holder with Permanent Account Number ('PAN') (not being a company or a firm) submits a declaration as per the provisions of section 197A(1A) of the IT Act in the prescribed Form 15G verified in the prescribed manner to the effect that the tax on his estimated total income of the financial year in which such income is to be included in computing his total income will be NIL. However, under section 197A(1B) of the IT Act, Form 15G cannot be submitted nor considered for exemption from tax deduction at source if the dividend income referred to in section 194, interest on securities, interest, withdrawal from NSS and income from units of mutual fund or of Unit Trust of India as the case may be or the aggregate of the amounts of such incomes credited or paid or likely to be credited or paid during the financial year in which such income is to be included exceeds the maximum amount which is not chargeable to income tax;
- c) Senior citizens, who are 60 or more years of age at any time during the financial year, enjoy the special privilege to submit a self-declaration in the prescribed Form 15H for non-deduction of tax at source in accordance with the provisions of section 197A(1C) of the Act even if the aggregate income credited or paid or likely to be credited or paid exceeds the maximum amount not chargeable to tax, provided that the tax due on the estimated total income of the year concerned will be NIL; and
- d) In all other situations, tax would be deducted at source as per prevailing provisions of the IT Act. Please find below the class of resident investors and respective documents that would be required for granting TDS exemption:

Sr No.	Class of Investors	Relevant Section which	Documents to be taken on record from
		grants TDS exemption	Investors
3.	Resident Individual or resident	Claiming non-deduction	Form No.15G with PAN / Form No.15H with
	HUF	or lower deduction of tax	PAN / Certificate issued u/s 197(1) has to be
			filed with the Company.

Sr No.	Class of Investors	Relevant Section which	Documents to be taken on record from
		grants TDS exemption	Investors
		at source under section	However in case of NCD Holders claiming
		193 of the IT Act,	non-deduction or lower deduction of tax at
			source, as the case may be, the NCD Holder
			should furnish either
			(a) a declaration (in duplicate) in the
			prescribed form i.e.
			(i) Form 15H which can be given by individuals who are of the age of 60
			years or more
			(ii) Form 15G which can be given by all
			applicants (other than companies, and firms),
			or
			(iii) a certificate, from the Assessing Officer
			which can be obtained by all applicants
			(including companies and firms) by making
			an application in the prescribed form i.e.
			Form No.13.
4.	Life insurance Corporation of	Clause vi of Proviso to	Copy of Registration certificate
	India	Section 193	
5.	a. General Insurance	Clause vii of Proviso to	a. Copy of Registration
	Corporation of India,	Section 193	certificate
	b. 4 companies formed under		b. Copy of Registration
	section 16(1) of General		certificate
	Insurance Business Act, 1972		c. Copy of shareholding pattern
	and		
	c. any company in which GIC and aforesaid 4 companies has		
	full beneficial interest (100%		
	shareholding)		
6.	Any Insurer	Clause viii of Proviso to	Copy of Registration certificate issued by
	•	Section 193	IRDA
7.	Mutual Funds	Section 196(iv) read with	Copy of Registration certificate issued by
		Section 10(23D)	SEBI / RBI and notification issued by Central
8.	Government, RBI and	Section 196(i),(ii) and	Government In case of Corporation, Declaration that their
0.	corporation established	(iii) 190(1),(11) and	income is exempt from tax with applicable
	under Central / State Act whose	(****)	provisions
	income is exempt from tax		F
9.	Recognized Provident Funds,	Section 10(25) and	Copy of Registration and Recognition
	Recognized Gratuity Funds,	10(25A) and CBDT	certificate issued by relevant statutory
	Approved Superannuation	Circular - 18/2017	authorities and income-tax authorities and
	Funds, Employees' State		Declaration from the funds that there income
	Insurance Fund etc.		is exempt u/s 10(25) and 10(25A)
10.	New Pension System Trust	Section 10(44) read with	Relevant Registration certificate issued to
		Section 196(iii) and	NPS Trust under section Indian Trusts Act,
		CBDT Circular -	1882
1.1	Other entities 101 T 1	18/2017	Declaration that the set full suitable decreases
11.	Other entities like Local	Section 10(20) etc. read	Declaration that they fall within the relevant
	authority, Regimental Funds, IRDA etc.	with CBDT Circular - 18/2017	income-tax section and eligible for income-
12.	Alternative Investment Funds	Section 197A(1F)	tax exemption on their income Copy of Registration certificate issued by
12.	(Category I and II)	SCCHOII 17/A(1F)	SEBI
L	(Category I and II)		OLDI

B. In respect of Capital Gains

1. Long Term Capital Gain

Under Section 2(29AA) read with section 2(42A) of the IT Act, listed Debentures held as Capital Asset as defined under section 2(14) of the IT Act is treated as long term capital asset if it is held for more than 12 Months. Debentures held as capital asset for a period of 12 Months or less will be treated as short term capital asset.

Long Term Capital Gain will be chargeable to tax under Section 112 of the IT Act at the rate of 20% (plus applicable surcharge and education cess). However, in the case of listed debentures, as per first proviso to section 112(1) of the IT Act, tax payable is only 10% (plus applicable surcharge and education cess). No indexation benefit is available for debentures. Hence, the tax payable on long term capital gains on transfer of NCD will be 10% (plus applicable surcharge and education cess) and the capital gains have to be computed without indexation.

In case of an individual or HUF, being a resident, where the total income as reduced by such long-term capital gains is below the maximum amount which is not chargeable to income-tax, then, such long-term capital gains shall be reduced by the amount by which the total income as so reduced falls short of the maximum amount which is not chargeable to income-tax and the tax on the balance of such long-term capital gains shall be computed at the rate mentioned above.

2. Short Term Capital Gains

Listed Debentures held as capital asset under Section 2(14) of the IT Act for a period of not more than 12 months would be treated as Short term capital asset under Section 2(42A) of the IT Act. Short Term Capital Gains on transfer of NCD will be taxed at the normal rates of tax in accordance with the provisions of the IT Act. The provisions relating to maximum amount not chargeable to tax would apply to short term capital gains.

3. Capital Loss on transfer of Debentures.

As per Section 74 of the IT Act, short-term capital loss on transfer of debentures suffered during the year is allowed to be set-off against short-term as well as long-term capital gains of the said year. Balance loss, if any could be carried forward for eight years for claiming set-off against subsequent years' short term as well as long-term capital gains. Long-term capital loss on debentures suffered during the year is allowed to be set-off only against long-term capital gains. Balance loss, if any, could be carried forward for eight years for claiming set-off against subsequent year's long-term capital gains.

4. Exemption available for Individuals and HUF for Long Term Capital gains U/s 54F of the IT Act.

As per the provisions of Section 54F of the IT Act, any long-term capital gains on transfer of a long term capital asset arising to a Debenture Holder who is an individual or Hindu Undivided Family, is exempt from tax if the entire net sales consideration is utilized, within a period of one year before, or two years after the date of transfer, in purchase of a new residential house in India, or for construction of residential house in India within three years from the date of transfer subject to conditions. If part of such net sales consideration is invested within the prescribed period in a residential house, then such gains would be chargeable to tax on a proportionate basis. This exemption is available, subject to the conditions stated therein.

Under section 54EE of the IT Act, long term capital gains arising to the Debenture Holder(s) on transfer of debentures in the company shall not be chargeable to tax to the extent such capital gains are invested in long term specified asset (a unit or units issued before 01.04.2019) as notified by Central Government within six months after the date of transfer. If only part of the capital gain is so invested, the exemption shall be proportionately reduced. However, if the said notified bonds are transferred or converted into money within a period of three years from their date of acquisition, the amount of capital gains exempted earlier would become chargeable to tax as long-term capital gains in the year in which the bonds are transferred or converted into money. However, the exemption is subject to a limit of investment of ₹50 lakhs during any financial year in the notified bonds. Where the benefit of Section 54EE of the IT Act has been availed of on investments in the notified bonds, a deduction from the income with reference to such cost shall not be allowed under section 80C of the Act.

As per provisions of section 54EE of the IT Act, capital gain on the transfer of a long-term capital asset, arising to a debenture holder is exempt from tax, if the assessee / debenture holder invested the whole or any part of capital gains in the long-term specified asset at any time within a period of six months. If the cost of the long-term specified asset is less than the capital gain arising from the transfer of the original asset, then such gains would be chargeable to tax on a proportionate basis. This exemption is available, subject to the condition that the investment in the long-term specified asset by an assessee during any financial year does not exceed fifty lakh rupees: If the long term specified asset in which the investment has been made is transferred within a period of three years from the date of its acquisition, the amount of capital gains tax claimed earlier would became chargeable to tax as capital gains in the year in which such long term specified asset is transferred. Specified Asset means a unit or units, issued before the 1st day of April, 2019, of such fund as may be notified by the Central Government in this behalf.

C. <u>In respect of Business Income</u>

In case the Debentures are held as stock in trade by the debenture holder, the income/loss from transfer of debentures would be taxed as Income from Business. Such income is to be computed in accordance with the Income Computation and Disclosure Standard VIII, which is notified by the Ministry of Finance, Government of India under Section 145(2) of the IT Act. Where debentures are held as stock in trade and unpaid interest has accrued before acquisition of Debentures and is included in the price paid for the Debentures, subsequent receipt of interest is to be allocated between pre-acquisition and post-acquisition periods, the pre-acquisition portion of the interest is reduced from the actual cost and is to be treated as interest. In the case of Debentures held by Scheduled Bank and Public Financial Institutions, income is to be recognized in accordance with the guidelines issued by the Reserve Bank of India in this regard.

D. <u>Debentures received as gift without consideration or inadequate consideration.</u>

As per section 56(2)(x) of the IT Act, except in cases which are specifically exempted under this clause (such as gift received from relative as defined under the section), where the debentures are received without consideration where the aggregate market value of all gifts received exceeds $\leq 50,000$ /- the aggregate market value of the debentures shall be taxable as income in the hands of the recipient. Similarly, if debentures are received for inadequate consideration, the shortfall in the consideration will be treated as income of the recipient subject to the provisions contained in section 56(2)(x) of the IT Act. There is no gift tax for the Donor of the Debentures.

II. TO THE NON-RESIDENT DEBENTURE HOLDER.

A Non - Resident Indian has an option to be governed by Chapter XII - A of the IT Act, subject to the provisions contained therein which are given in brief as under:

- a) As per Section 115E of the IT Act, interest income from debentures acquired or purchased with or subscribed to in convertible foreign exchange will be taxable at 20%, whereas long term capital gains on transfer of such Debentures will be taxable at 10% of such capital gains without indexation of cost of acquisition. Short-term capital gains will be taxable at the normal rates of tax in accordance with and subject to the provisions contained therein.
- b) As per Section 115G of the IT Act, it shall not be necessary for a non-resident Indian to file a return of income under Section 139(1) of the IT Act, if his total income consists only of investment income as defined under Section 115C and/or long term capital gains earned on transfer of such investment acquired out of convertible foreign exchange, and the tax has been deducted at source from such income under the provisions of Chapter XVII- B of the IT Act in accordance with and subject to the provisions contained therein.
- c) As per Section 115D (1) of the IT Act no deduction in respect of any expenditure or allowance shall be allowed under any provisions of the IT Act in the computation of income of a non-resident Indian under Chapter XII A of the IT Act.
- d) In accordance with and subject to the provisions of Section 115-I of the IT Act, a Non-Resident Indian may opt not to be governed by the provisions of Chapter XII A of the IT Act.
- e) Long Term capital gains on transfer of listed debentures would be subject to tax at the rate of 10% computed without

indexation.

- f) Interest income and Short-term capital gains on the transfer of listed debentures, where debentures are held for a period of not more than 12 months preceding the date of transfer, would be taxed at the normal rates of tax in accordance with and subject to the provisions of the IT Act.
- g) Where debentures are held as stock in trade, the income on transfer of debentures would be taxed as business income or loss in accordance with and subject to the provisions of the IT Act.
- h) Under Section 195 of the IT Act, the applicable rate of tax deduction at source is 20% on investment income and 10% on any long-term capital gains as per Section 115E, and 30% for Short Term Capital Gains if the payee debenture Holder is a Non Resident Indian.
- i) The income tax deducted shall be increased by applicable surcharge and health and education cess. As per Section 74 of the IT Act, short-term capital loss on transfer of debentures suffered during the year is allowed to be set-off against short-term as well as long-term capital gains of the said year. Balance loss, if any could be carried forward for eight years for claiming set-off against subsequent years' short-term as well as long-term capital gains. Long-term capital loss on debentures suffered during the year is allowed to be set-off only against long-term capital gains. Balance loss, if any, could be carried forward for eight years for claiming set-off against subsequent year's long-term capital gains.

As per Section 90(2) of the IT Act read with the Circular No. 728 dated October 30, 1995 issued by the Central Board of Direct Taxes, in the case of a remittance to a country with which a Double Tax Avoidance Agreement (DTAA) is in force, the tax should be deducted at the rate provided in the Finance Act of the relevant year or at the rate provided in the DTAA, whichever is more beneficial to the assessee. However, submission of tax residency certificate (TRC), is a mandatory condition for availing benefits under any DTAA. If the tax residency certificate does not contain the prescribed particulars as per CBDT Notification 57/2013 dated August 1, 2013, a self-declaration in Form 10F would need to be provided by the assessee along with TRC.

- j) Alternatively, to avail non deduction or lower deduction of tax at source, as the case may be, the Debenture Holder should furnish a certificate under Section 195(2) and 195(3) of the IT Act, from the Assessing Officer before the prescribed date of closure of books for payment of debenture interest.
- k) In case the Debentures are held as stock in trade by the debenture holder, the income/loss from transfer of debentures would be taxed as Income from Business. Such income is to be computed in accordance with the Income Computation and Disclosure Standard VIII which is notified by the Ministry of Finance, Government of India under Section 145(2) of the IT Act. Where debentures are held as stock in trade and unpaid interest has accrued before acquisition of Debentures and is included in the price paid for the Debentures, subsequent receipt of interest is to be allocated between pre-acquisition and post-acquisition periods, the pre-acquisition portion of the interest is reduced from the actual cost and is to be treated as interest. In the case of Debentures held by Scheduled Bank, income is to be recognized in accordance with the guidelines issued by the Reserve Bank of India in this regard.
- 1) As per section 56(2)(x) of the IT Act, except in cases which are specifically exempted under this clause (such as gift received from relative as defined under the section), where the debentures are received without consideration where the aggregate market value of all gifts received exceeds Rs. 50,000/- the aggregate market value of the debentures shall be taxable as income in the hands of the recipient. Similarly, if debentures are received for inadequate consideration, the shortfall in the consideration will be treated as income of the recipient subject to the provisions contained in section 56(2)(x) of the IT Act. There is no gift tax for the Donor of the Debentures.
- m) As per the provisions of Section 54F of the IT Act, any long-term capital gains on transfer of a long term capital asset arising to a Debenture Holder who is an individual or Hindu Undivided Family, is exempt from tax if the entire net sales consideration is utilized, within a period of one year before, or two years after the date of transfer, in purchase of a new residential house in India, or for construction of residential house in India within three years from the date of transfer subject to conditions. If part of such net sales consideration is invested within the prescribed period in a residential house, then such gains would be chargeable to tax on a proportionate basis. This exemption is available, subject to the conditions stated therein

III. TO THE FOREIGN INSTITUTIONAL INVESTORS/ FOREIGN PORTFOLIO INVESTORS (FIIs/ FPIs)

- 1. As per Section 2(14)(b) of the IT Act, any securities held by FIIs which has invested in such securities in accordance with the regulations made under the Securities and Exchange Board of India Act, 1992, shall be treated as capital assets. Accordingly, any gains arising from transfer of such securities shall be chargeable to tax in the hands of FIIs as capital gains.
- 2. In accordance with and subject to the provisions of Section 115AD of the IT Act, long term capital gains on transfer of debentures by FIIs are taxable at 10% (plus applicable surcharge and cess) and short-term capital gains are taxable at 30% (plus applicable surcharge and cess). The benefit of cost indexation will not be available. Further, benefit of provisions of the first proviso of Section 48 of the IT Act will not apply.
- 3. Interest on NCD may be eligible for concessional tax rate of 5% (plus applicable surcharge and health and education cess) for interest referred under Section 194LD.
- 4. Further, in case where section 194LD is not applicable, the interest income earned by FIIs/FPIs should be chargeable to tax at the rate of 20% under section 115AD of the IT Act. Tax shall be deducted u/s. 196D of the IT Act on such income 141 at 20%. Where DTAA is applicable to the payee, the rate of tax deduction shall be lower of rate as per DTAA or 20%, subject to the conditions prescribed therein.
- 5. Section 194LD in the IT Act provides for lower rate of withholding tax at the rate of 5% on payment by way of interest paid by an Indian Company to FIIs and Qualified Foreign Investor in respect of rupee denominated bond of an Indian Company between June 1, 2013 and July 1, 2023 provided such rate does not exceed the rate as may be notified by the Government.
- 6. The income tax deducted shall be increased by applicable surcharge and health and education cess.
- 7. In accordance with and subject to the provisions of Section 196D(2) of the IT Act, no deduction of tax at source is applicable in respect of capital gains arising on the transfer of debentures by FIIs referred to in section 115AD.
- 8. The CBDT has issued a Notification No. 9 dated 22 January 2014 which provides that Foreign Portfolio Investors (FPI) registered under SEBI (Foreign Portfolio Investors) Regulations, 2014 shall be treated as FII for the purpose of Section 115AD of the IT Act.

IV. TO MUTUAL FUNDS

All mutual funds registered under Securities and Exchange Board of India or set up by public sector banks or public financial institutions or authorized by the Reserve Bank of India are exempt from tax on all their income, including income from investment in Debentures under the provisions of Section 10 (23D) of the IT Act in accordance with the provisions contained therein. Further, as per the provisions of section 196 of the IT Act, no deduction of tax shall be made by any person from any sums payable to mutual funds specified under Section 10(23D) of the IT Act, where such sum is payable to it by way of interest or dividend in respect of any securities or shares owned by it or in which it has full beneficial interest, or any other income accruing or arising to it.

V. TO SPECIFIED FUNDS ("SPECIFIED FUND" AS DEFINED UNDER SECTION 10(4D) OF THE IT ACT)

The income of Specified Funds is taxable for the year beginning April 1, 2020, to the extent attributable to units held by non-resident (not being a permanent establishment of a non-resident in India), and in accordance with and subject to the provisions of Section 115AD of the IT Act, as under:

- a) The interest income earned are chargeable to tax at the rate of 10%;
- b) long term capital gains on transfer of debentures to the specified extent are taxable at 10% (benefit of provisions of the first proviso of section 48 of the IT Act will not apply); and
- c) Short-term capital gains are taxable at 30%.

Further, where any income in respect of NCD is payable to Specified Funds, tax shall be deducted at the rate of 10% on the income other than exempt under section 10(4D) with effect from November 1, 2020 as per Section 196D of the IT Act.

The income tax deducted shall be increased by applicable surcharge and health and education cess.

VI. REQUIREMENTS TO FURNISH PAN/FILING OF RETURNS UNDER THE IT ACT

1. SEC. 139A (5A):

Section 139A (5A) requires every person from whom income tax has been deducted at source under chapter XVII – B of the IT Act to furnish his PAN to the person responsible for deduction of tax at source.

2. SEC. 206AA:

- a) Section 206AA of the IT Act requires every person entitled to receive any sum, on which tax is deductible under Chapter XVIIB ('deductee') to furnish his PAN to the deductor, failing which tax shall be deducted at the higher of the following rates:
 - (i) at the rate specified in the relevant provision of the IT Act; or
 - (ii) at the rate or rates in force; or
 - (iii) at the rate of twenty per cent. 142
 - b) A declaration under Section 197A (1) or 197A (1A) or 197A (1C) shall not be valid unless the person furnishes his PAN in such declaration and the deductor is required to deduct tax as per Para (a) above in such a case.
 - c) Where a wrong PAN is provided, it will be regarded as non-furnishing of PAN and Para (a) above will apply.
 - d) As per Rule 37BC, the higher rate under section 206AA shall not apply to a non resident, not being a company, or to a foreign company, in respect of payment of interest, if the non-resident deductee furnishes the prescribed details inter alia TRC and Tax Identification Number (TIN).

3. SEC. 206AB

Further, the Finance Act, 2021 inserted new section for punitive withholding tax rate for non-filers of return of income with effect from 1 July 2021 as per which payments made to the specified persons will be subject to TDS at higher of twice the applicable rate or 5% in respect of all TDS/TCS provisions except for specific exclusions.

NOTES FORMING PART OF STATEMENT OF TAX BENEFITS

- 1. The above Statement sets out the provisions of law in a summary manner only and is not a complete analysis or listing of all potential tax consequences of the purchase, ownership and disposal of debenture/bonds.
- The above statement covers only certain relevant benefits under the IT Act and does not cover benefits under any other law.
- 3. The above statement of possible tax benefits is as per the current direct tax laws relevant for the Assessment Year 2025-2026 (Financial year 2024-25) and taking into account the amendments made by the Finance Act, 2024.
- 4. This statement is intended only to provide general information to the Debenture Holders and is neither designed nor intended to be a substitute for professional tax advice. In view of the individual nature of tax consequences, each debenture Holder is advised to consult his/her/its own tax advisor with respect to specific consequences of his/her/its holding in the debentures of the Company.
- 5. Several of the above tax benefits are dependent on the debenture holders fulfilling the conditions prescribed under the relevant tax laws and subject to Chapter X and Chapter XA of the IT Act.
- 6. The stated benefits will be available only to the sole/ first named holder in case the debenture is held by joint holders.

- 7. In respect of non-residents, the tax rates and consequent taxation mentioned above will be further subject to any benefits available under the relevant tax treaty, if any, between India and the country in which the non-resident has fiscal domicile.
- 8. In respect of non-residents, taxes paid in India could be claimed as a credit in accordance with the provisions of the relevant tax treaty and applicable domestic tax law.
- 9. No assurance is given that the revenue authorities/ courts will concur with the views expressed herein. Our views are based on the existing provisions of law and its interpretation, which are subject to changes from time to time. We do not assume responsibility to update the views consequent to such changes. We shall not be liable to any claims, liabilities or expenses relating to this assignment except to the extent of fees relating to this assignment, as finally judicially determined to have resulted primarily from bad faith or intentional misconduct. We will not be liable to any other person in respect of this statement.

SECTION IV - ABOUT OUR COMPANY

INDUSTRY OVERVIEW

Unless otherwise indicated, all of the information and statics disclosed in this section are extracted from an industry report titled "Industry report on gold loans, personal loans, MSME loans, and microfinance loans – January2024", prepared and issued by CRISIL Limited. For details of risks in relation to CRISIL Report and other publications, see "Risk Factors-"Third party statistical and financial data in this Draft Prospectus may be incomplete and unreliable" contained in this Draft Prospectus" on page 17. Unless otherwise indicated, all industry and other related information derived from CRISIL Report. The information presented in this section, including forecasts and projections, have not been prepared or independently verified by us, our Directors, our Promoters, the Lead Manager or any of our or their respective advisors.

The data may have been re-classified by us for the purposes of presentation. Industry sources and publications generally state that the information contained therein has been obtained from sources generally believed to be reliable, but that their accuracy, completeness and underlying assumptions are not guaranteed and their reliability cannot be assured. Industry sources and publications are also prepared based on information as of specific dates and may no longer be current or reflect current trends. Industry sources and publications may also base their information on estimates, projections, forecasts and assumptions that may prove to be incorrect. Accordingly, investors must rely on their independent examination of, and should not place undue reliance on, or base their investment decision solely on this information. The recipient should not construe any of the contents in the CRISIL Report as advice relating to business, financial, legal, taxation or investment matters and are advised to consult their own business, financial, legal, taxation, and other advisors concerning the transaction.

AN OVERVIEW OF THE INDIAN ECONOMY

Investment calculus- The investment driven strategy of the government to deal with thescarring from pandemic when the private sector was investment shy

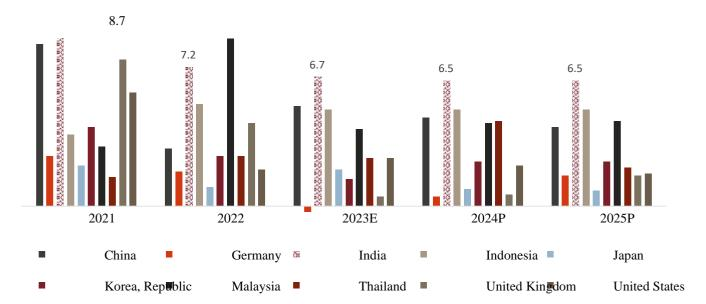
While growth in the western economies has moderated, it seems to be resilient, with economic momentum continuing in the United States (US) and the Eurozone avoiding a contraction in the fourth quarter of 2024. Growthpicked up in the fourth quarter in China as well. However, the slowdown in the UK economy accelerated in the fourth quarter of 2023, with a technical recession now being recorded. Japan's economy too slowed down in the fourth quarter.

During their latest policy meetings, central banks in many advanced economies remained steadfast in their interestrates views. Key central banks have raised rates 400-525 basis points (bps) in the current interest rate cycle.

Although inflation remains above the respective targets, it has moderated significantly over the previous year and growth seems to be slowing. The European Central Bank, at its November meeting, hinted maintaining rates at the current levels for a sufficient duration will significantly contribute to achieving its target inflation rate.

The International Monetary Fund's (IMF) January 2024, World Economic Outlook (WEO) projects global growth to be at 3.1% in 2024 and 3.2% in 2025, 20 basis points higher than the forecast of October 2023. This is cited due togreater-than expected resilience in the United States and several large emerging market and developing economies and the fiscal support from China.

Year-on-year real GDP change in %



P: Projected E-Estimated Notes:

- 1) All forecasts are IMF forecasts.
- 2) Data and forecasts are presented on a fiscal year basis.

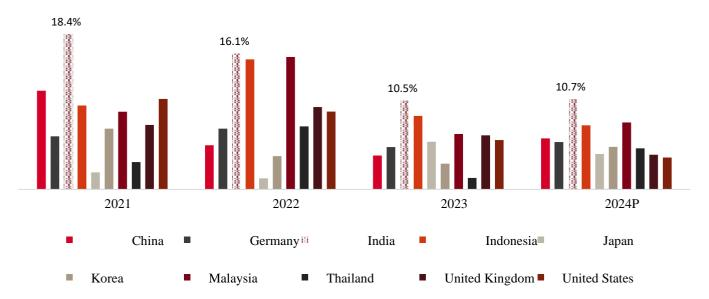
Source: International Monetary Fund (IMF) World Economic Outlook Update, January 2024

As of fiscal 2024 the inflation is predicted to be at 5.5%, and the inflation print for the month of December 2023 was 5.7% due to volatile vegetable prices and foodgrain inflation. The RBI is cautious on the rate front as it eyes the 4% inflation target. The deflation in fuel prices and the continued easing of core inflation are only bringing two cheers. Due to the significant weight of food in the Consumer Price Index basket, maintaining high inflation in this category increases the risk of it spreading to non-food components.

Investments will shape the growth expectations of 6.7% growth per year until the end of this decade. The government increased capital expenditure (capex) significantly to support the build-up of infrastructure and offeredinterest-free loans to states to bolster their own investment efforts. Private corporate investments are expected to take lead in fiscal 2025. Sectors such as steel and cement have seen brisk investments from the private sector in response to government investments in infrastructure and the revival of the real estate sector. The Production Linked Incentive (PLI) scheme has triggered investments in pharmaceuticals and electronics (sophisticated, yet largely assembly type operations).

The healthy balance sheets of the medium and large corporates, the financial sector's ability to lubricate the economy, and the opportunity from global supply-chain shifts will support private capex revival. The government can give an added impetus to the private investment cycle by reducing policy uncertainty and compliance costs andushering in a stable tax regime.

Year-on-year nominal GDP change in %



P: Projected Notes:

- 1) All forecasts are IMF forecasts
- 2) The data is based on current prices in national currency for each country.

Source: International Monetary Fund (IMF) World Economic Outlook, October 2023

Per capita GDP increasing

India's per capita gross domestic product (GDP) recorded a 5.46% CAGR over fiscals 2015 to 2020 on real basis, rising from ~Rs 83,000 to ~Rs 108,000. A pandemic-induced nationwide lockdown in the early part of fiscal 2021 led to a decline in income and widespread temporary loss of jobs, pushing per capita GDP lower by 6.8% on-year,to ~Rs 101,000 in fiscal 2021, back to fiscal 2018 levels.

On this low pandemic-impacted base, per capita GDP recorded a ~8% growth in fiscal 2022, rising to Rs 109,000, thus crossing the pre-Covid-19 level of fiscal 2020. In fiscal 2023, per capita GDP rose to an all-time high of Rs 116,216 as economy registered consecutive years of robust growth.

Per capita GDP for India's



Note: *: Third Revised and Final Estimates, #: Second Revised and Final Estimates and @: First Revised Estimates, Source: National Account Statistics, CRISIL MI&A Research

With GDP growth gaining pace, CRISIL MI&A Research forecasts per capita income will further gradually improve, boosting domestic consumption over the medium term. As per IMF estimates, India's per capita income (at currentprices) is expected to grow annually at over 8% over the next two years.

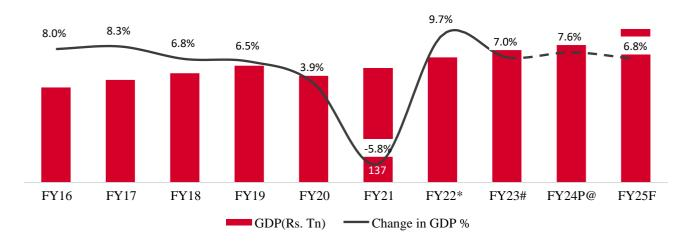
Gross Domestic Product (GDP): Review and outlook

Even as the Indian economy has battled the three Cs — Covid-19, conflict (geopolitical) and climate change — it has shown a fair degree of resilience. Despite global slowdown, tightening of monetary conditions and high inflation, India recorded a higher economic growth rate compared with many peer economies owing to its relativelystrong local consumption, lower reliance on global demand and continued resilience to external headwinds.

The transmission of the rate hikes effected by the Monetary Policy Committee (MPC) of the Reserve Bank of India (RBI) between May 2022 and February 2023 continues and is likely to weigh on demand next fiscal. On the other hand, regulatory actions to tame unsecured lending will have a bearing on credit growth. An expected normalization of net tax can also impact the GDP this fiscal. Further an uneven economic growth for key trade partners and an escalation of the ongoing Red Sea crisis can be a drag on exports.

The Indian economy will take support from domestic structural reforms and cyclical levers and can retain and evenimprove its growth prospects. This can be done by continuing to build infrastructure both digital and physical and undertaking growthenhancing reforms aimed at improving the ease of doing business. Amid global risks, this can also allow India to grasp opportunities from diversifying global supply chains.

On-year GDP change



Note: F: Forecast, *: 2nd Revised Estimate, #:1st Revised Estimate, @: Second Advance Estimate Source: National Statistical Office (NSO), CRISIL MI&A Research

In the near term gradually the government of India will start receding its capex, and expectations the pass on beingtaken up by the private sector. Some sectors have already been picked up by the private capex such as electronics, EVs and green transition accounted for 16% of incremental capex in fiscals 2023 and 2024.

With 7.6% GDP growth estimated by the National Statistical Office (NSO) for this fiscal, India's performance has exceeded expectations. The major bugbear has been inflation, which though localised, has stayed above the 4% target of the Reserve Bank of India (RBI). CRISIL MI&A Research forecasts a moderation to 6.8% in fiscal 2025, largely due to cyclical factors.

Macroeconomic outlook

Macro variable	FY23	FY24 E	FY25 F	Rationale for outlook
Real GDP (%, y-o- y)	7.0	7.6^	6.8	High interest rates and lower fiscal impulse (from reduction in fiscal deficit to 5.1% of GDP) will temper domestic demand. Net indirect tax impact on GDP is expected to normalise next fiscal. Uneven growth in key trade partners will restrict healthy export recovery. But budgetary support to capex and rural incomes will support growth.
Consumer price index (CPI)-based inflation (%, y-o-y)	6.7	5.5	4.5	Soft commodity prices and healthier farm output should help moderate inflation. Anon-inflationary budget that focuses on asset creation rather than direct cash support bodes well for core inflation and hence monetary policy
Current account balance/ GDP (%)	-2.0	-1.0	-1.0	Softer crude oil prices and moderation in domestic growth will keep trade deficit incheck despite tepid exports of goods. Alongside, robust services trade surplus andhealthy remittances will keep the current account deficit (CAD) in check
Rs/\$ (March end)	82.3	83.0	83.5	Narrower CAD and healthy foreign portfolio flow into debt amid a favourabledomestic macro environment will support the rupee
Fiscal deficit (% of GDP)	6.4	5.8	5.1	Continued pursuit of fiscal consolidation aided by moderation in revenue spending and robust tax collections will reduce the fiscal deficit and lead to lower government borrowings from the market
10-year G-sec yield (fiscal- end, %)	7.4	7.0	6.8	Lower gross market borrowings will reduce the pressure on yields. Lower inflationand expected rate cuts by the MPC will create downside pressure on yields. India's inclusion in the JP Morgan Emerging Market Bond Index is favourable for capital flows into government debt

[^]National Statistical Office (NSO) second advance estimate; *FY24 and FY25 numbers are government's revised and budget estimates

Note: E - estimate, F - forecast Source: RBI, National Statistical Office (NSO), CRISIL MI&A Research

Indigenous advantages to lift economic growth rate in longer term

India has the second-largest population in the world

As per the report published (in July 2020) by National commission on population, Ministry of Health & Family Welfarereport, India's population in 2011 was 121 crores, comprising nearly 24.6 crore households. It should be noted that decadal growth rate during 2001-2011 stood at 17%. This is estimated to have fallen to 12% during 2011-2021 and is likely to decline further to 9% during 2021-2031. However, with 147 crore estimated population in 2030, India will continue to be a major opportunity market from demand perspective.

India's population growth trajectory (billion)



Note: P-Projected, E-Estimates

Source: Census of India 2011, Ministry of Health and family welfare, CRISIL MI&A Research

Favourable demographics

India is also one of the countries with the largest youth population, with a median age of 28 years. About 90% of Indians are aged below 60 years. It is estimated that 64% of this population is aged between 15 and 59 years. CRISIL MI&A Research expects

the existence of a large share of working population, coupled with rapid urbanisation andrising affluence, will propel growth of the Indian financial services sector.

 8%
 9%
 10%
 11%
 13%

 61%
 63%
 64%
 65%

26%

2021E

■ 15-59 years

24%

2026P

■ 60+ years

22%

2031P

India's demographic division (share of different age groups in India's population)

28%

2016E

Note: P-Projected, E-Estimates

Source: Census of India 2011, Ministry of Health and family welfare, CRISIL MI&A Research

■ 0-14 years

Rise in urbanisations

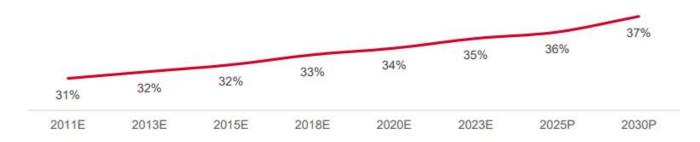
31%

2011E

Urbanisation is a key growth driver for India, as it leads to faster infrastructure development, job creation, development of modern consumer services, and the city's ability to mobilise savings. The share of urban population total population has been consistently rising over the years and is expected to reach 35% by 2021 from 31% in 2011, spurring more demand.

Urban consumption in India has shown signs of improvement and given the country's favourable demographics, coupled with rising disposable incomes, the trend is likely to continue and drive domestic economic growth.

Urbanisation in India



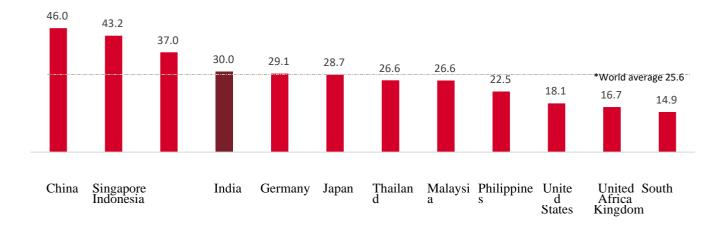
Note: P - Projected, E - Estimates

Source: Census of India 2011, Ministry of Health and family welfare, CRISIL MI&A Research

Household savings decreasing yet higher than world average

According to the World Bank as of December 19, 2023, the savings rate, or the proportion of gross domestic savings (GDS) in India's GDP has trended downward in the past decade. India's GDS peaked at 34.3% of the GDP in fiscal 2013 and dipped to 29.95% in fiscal 2022. This was largely on account of a sharp slowdown in public savings, with the government resorting to fiscal stimulus to address the external shock from the Global Financial Crisis. However, India's domestic savings is still higher at 29.9% at the end of 2022, compared with the world average of 25.61% at the end of 2022.

India's domestic savings (in % of GDP) higher than the world average



Note: The savings rate is in %

*Figures for United States are based on 2022. Source: World Bank, CRISIL MI&A Research

Gross domestic savings of India

			C	Gross domes	stic savings %	%			
34.3	33.47	32.45	31.73	31.71	31.41	29.7	28.51	28.18	29.95
2013	2014	2015	2016	2017	2018	2019	2020	2021	2022

Note: The savings rate is in %

Source: World Bank, CRISIL MI&A Research

As per the financial stability report 2023 of the Reserve Bank of India, the gross household financial savings which had nudged to 15.4% of the GDP in 2020-2021 as a precaution to the pandemic it has fallen to 11.1% in the year 2021-2022 and further to 10.9% in 2022-2023 to its pre-pandemic normal at an average 11% between 2011-2020. The household net savings (HNFS) fell to 5.1% of the GDP as in 2022-2023 from a 11.5% in 2020-2021 this is wellbelow its annual average of 7.0-7.5% in the past years. One of the key reasons for the fall of HNFS is due to rise infinancial liabilities which rose from 3.8% of GDP in 2021-2022 to 5.8% of the GDP in 2022-2023. The rise in the financial liabilities of the households in the year 2022-2023 has lead to build physical assets (Vehicles and mortgages). Hence the overall household savings will hold steady with a shift to savings in the form of physical assets.

Gross domestic savings trend

Parameters (Rs billion)	Mar- 2015	Mar- 2016	Mar- 2017	Mar- 2018	Mar- 2019	Mar- 2020	Mar- 2021 *	Mar- 2022#	Mar- 2023@
GDS	40,200	42,823	48,251	54,807	60,004	59,411	57,869	73,631	81,500
Household sector savings	24,391	24,749	27,871	32,966	38,446	38,452	45,056	47,423	49,632
Gross financial Savings	12,572	14,962	16,147	20,564	22,637	23,246	30,670	26,120	29,736

Net financial savings	36%	45%	41%	40%	39%	40%	52%	36%	29%
Savings in physical assets	62%	53%	57%	59%	60%	59%	47%	63%	70%
Savings in the form of gold	2%	2%	2%	1%	1%	1%	1%	1%	1%
and silver ornaments									

Note: The data is for financial year ending March; Gross financial savings of the household sector include gross financial savings of the quasi-corporate sector

*Third Revised and Final Estimates; #: Second Revised and Final Estimates; @: First Revised Estimates.

Source: MOSPI, CRISIL MI&A Research

Structural reforms that will drive future growth

While India has a structural advantage on account of its young workforce, improving consumption pattern and increasing urbanisation, the nation's long-term growth is expected to be supported by the following government initiatives:

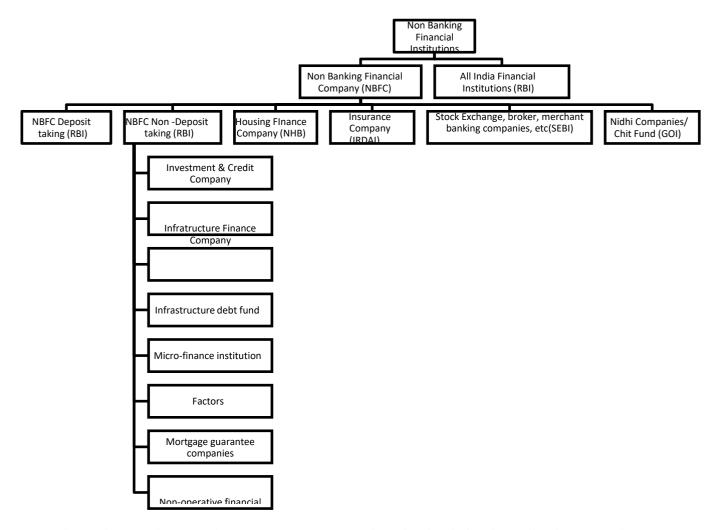
- Focus on infrastructure investments rather than boosting consumption to enhance the productive capacity of the economy
- The Production Linked Incentive (PLI) scheme which aims to boost local manufacturing by providing volume-linked incentives to manufacturers in specified sectors
- · Policies aimed at greater formalisation of the economy that will accelerate per capita income growth
- Adoption of digital technology
- The announcement of the National Infrastructure Pipeline to provide better infrastructure for all sectors, enhance ease of living of citizens and make growth more inclusive
- The National Monetisation Policy of operating public infrastructure assets acts as a key means for sustainableinfrastructure financing
- Inclusion of a larger share of population under health insurance as part of the Ayushman Bharat scheme
- Initiatives launched by the Indian government to promote financial inclusion such as the Pradhan Mantri JanDhan Yojana (PMJDY), Pradhan Mantri Jeevan Jyoti Bima Yojana (PMJBY) and the Pradhan Mantri Suraksha Bima Yojana (PMSBY)

Overall NBFC - Industry overview

NBFCs are important part of the credit system

Financing needs in India have risen in sync with the notable economic growth over the past decade. NBFCs have played a major role in meeting this need, complementing banks and other financial institutions. NBFCs help fill gaps in the availability of financial services with respect to products as well as customer and geographic segments. A strong linkage at the grassroots level makes them a critical cog in the financial machine. They cater to the unbanked masses in rural and semi-urban reaches and lend to the informal sector and people without credit histories, thereby enabling the government and regulators to realise the mission of financial inclusion.

Structure of non-banking financial institutions in India



 $Note: The\ regulatory\ authority\ for\ the\ respective\ institution\ is\ indicated\ within\ the\ brackets;\ All-India\ Financial\ Institutions$

include NABARD, SIDBI, EXIM Bank Source: RBI, CRISIL MI&A Research

Classification of NBFCs

NBFCs until now have been classified on the basis of the kind of liabilities they access, types of activities they pursueand their perceived systemic importance. RBI on October 22, 2021, introduced additional classification of NBFCs vide Scale Based Regulation (SBR) framework into four categories i.e., Base Layer (NBFC – BL), Middle Layer (NBFC – ML), Upper Layer (NBFC – UL) and Top Layer (NBFC – TL).

Liabilities-based classification

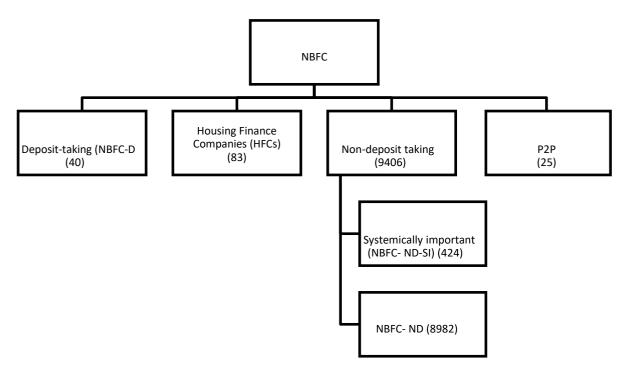
NBFCs are classified on the basis of liabilities into two broad categories:

- (a) deposit-taking; and
- (b) non-deposit taking.

Deposit-taking NBFCs (NBFC - D) are subject to the requirements of stricter capital adequacy, liquid-assets maintenance and exposure norms.

Further, in 2015, non-deposit taking NBFCs with an asset size of Rs 5 billion and above were labelled as 'systemically important non-deposit taking NBFCs' (NBFC – ND – SI), and separate prudential regulations were made applicable to them.

Classification on the basis of liabilities



Note: Figures in brackets represent number of entities registered with RBI as of March 2023.

Source: RBI, CRISIL MI&A Research

Activity-based classification

As per the RBI circular dated February 22, 2019, the central bank merged three categories of NBFCs, i.e., assetfinance companies (AFC), loan companies (LCs) and investment companies (ICs), into a new category called NBFC

- Investment and Credit Company (NBFC-ICC)
 - 1. **Investment and credit company** (**NBFC-ICC**): An NBFC-ICC means any company that is a financial institution carrying on as its principal business of providing finance by making loans or advances or otherwise for any activity other than its own and acquisition of securities; and is not any other category of NBFC.
 - 2. **Infrastructure finance company (IFC):** An IFC is an NBFC that deploys at least 75% of its total assets in infrastructure loans and has a minimum net-owned funds of Rs 300 crore, with a minimum credit rating of 'A' or equivalent and a 15% CRAR (Capital to risk-weighted adequacy ratio).
 - 3. **Infrastructure debt fund (IDF-NBFC):** An IDF-NBFC is a company registered as an NBFC to facilitate the flow of long-term debt into infrastructure projects. It raises resources through the issue of rupee or dollar- denominated bonds with a minimum five-year maturity. Only IFCs can sponsor IDF-NBFCs
 - 4. **Micro-finance institution (NBFC-MFI):** An NBFC-MFI is a non-deposit-taking NBFC with not less than 75% of its assets in the nature of qualifying assets, which satisfy the following criteria:
 - NBFC MFIs can disburse loans to borrowers with household annual income not exceeding Rs 300,000. The household shall mean an individual family unit, i.e., husband, wife and their unmarried children.
 - All collateral-free loans will be considered as qualifying assets. Such loans will include all non-collateralloans irrespective of end use and mode of application/processing/disbursal.
 - The loan shall not be linked with a lien on the deposit account of the borrower.
 - 5. **Factors** (**NBFC-Factors**): An NBFC-Factor is a non-deposit-taking NBFC engaged in the principal business of factoring. Financial assets in the factoring business should constitute at least 50% of its total assets and income derived from the factoring business should not be less than 50% of its gross income.
 - 6. Mortgage guarantee companies (MGC): An MGC is a financial institution for which at least 90% of the business

turnover is mortgage guarantees or at least 90% of the gross income is from the mortgage- guarantee business and whose net-owned funds is at least Rs 100 crore.

- 7. **Non-operative financial holding company (NOFHC):** An NOFHC is a financial institution through which promoter / promoter groups will be permitted to set up a new bank. A wholly owned NOFHC will hold the bank as well as all other financial services companies regulated by the RBI or other financial sector regulators to the extent permissible under the applicable regulatory prescriptions.
- 8. **Account Aggregators (NBFC-AA):** NBFC Account Aggregator is a financial entity which functions as the Account Aggregator for the customers of NBFC. NBFC-AA accumulates and provides information concerning multiple accounts which are held by the customers in various NBFC entities.
- 9. **Peer to Peer Lending (NBFC-P2P):** NBFC –Peer to Peer Lending platform (NBFC-P2P) is a type of Non-Banking Financial Company which carries on the business of providing services of Loan facilitation to willinglenders and borrowers through online platform.

Scale based classification

As per RBI circular dated October 22, 2021, the central bank introduced Scale Based Regulation (SBR) framework for classification of NBFCs along with the activity-based classification of NBFCs as per earlier regulations. The revised SBR framework shall be effective from October 01, 2022

As per the revised framework NBFCs will be classified into four layers based on their size, activity and perceived riskiness. NBFCs in the lowest layer will be known as NBFC – Base Layer (NBFC BL), NBFCs in middle layer and upper layer shall be known as NBFC - Middle Layer (NBFC-ML) and NBFC - Upper Layer (NBFC-UL) respectively. The Top Layer is expected to be empty and will be known as NBFC - Top Layer (NBFC - TL).

Classification on the basis of scale-based regulation

NBFC – Base Layer (NBFC-BL)

NBFC – Middle Layer (NBFC-ML) NBFC –Upper Layer (NBFC-UL) NBFC – Top Layer (NBFC-TL)

Source: RBI, CRISIL MI&A Research

Base Layer – NBFC – BL shall comprise of (a). Non deposit taking NBFCs below asset size of Rs 1000 crore and (b). Following NBFCs – (i) NBFC P2P, (ii) NBFC – AA, (iii) NOHFC, and (iv) NBFCs not availing public funds and nothaving any customer interface

Middle Layer – **NBFC** – **ML** shall comprise of (a). All deposit taking NBFCs irrespective of asset size, (b). Non-deposit taking with asset size of Rs 1000 crore and above and (c). Following NBFCs – (i) Standalone primary dealer(SPD), (ii) Infrastructure debt fund (IDF), (iii) Core investment companies (CIC), (iv) Housing finance companies (HFCs) and (v) Infrastructure finance companies (IFCs) Government owned NBFCs shall be placed in the Base Layer or Middle Layer, as the case may be. They will not be placed in the Upper Layer till further notice by RBI.

Upper Layer – NBFC – UL shall comprise of NBFCs which are specifically identified by the Reserve Bank as warranting enhanced regulatory requirement based on a set of parameters and scoring methodology. The top ten eligible NBFCs in terms of their asset size shall always reside in the upper layer, irrespective of any other factor.

Top Layer – NBFC – TL shall be populated only if in opinion of RBI there is a substantial increase in the potential systemic risk from specific NBFCs in the Upper Layer. Such NBFCs shall be moved to Top layer from the Upper layer.

Other regulatory changes under Scale Based Regulations

1. Net Owned Fund (NOF) for NBFC-ICC, NBFC-MFI and NBFC-Factors shall be increased to Rs 10 cr timelines for change in NOF for above mentioned NBFCs is as follows.

NBFCs	Current NOF	By March 31, 2025	By March 31, 2027
NBFC - ICC	Rs 2 crore	Rs 5 crore	Rs 10 crore
NBFC - MFI	Rs 5 crore (Rs 2 crore in NE region)	Rs 7 crore (Rs 5 crore in NE region)	Rs 10 crore
NBFC - Factors	Rs 5 crore	Rs 7 crore	Rs 10 crore

2. NPA classification: NPA classification norms stands changed to the overdue period of more than 90 days for all categories of NBFCs, timelines to adhere change for NBFC – BL to 90 days NPA norm is as follows.

NPA norms	Timeline
>150 days overdue	By March 31, 2024
>120 days overdue	By March 31, 2025
>90 days overdue	By March 31, 2026

- 3. Experience of the board Considering the need for professional experience in managing the affairs of NBFCs, at least one of the directors shall have relevant experience of having worked in a bank/NBFC. This regulation shall be applicable for all class of NBFCs.
- 4. Ceiling on IPO Funding RBI prescribed ceiling of Rs 1 crore per borrower for financing subscriptions to IPO. NBFCs can fix more conservative limits. This regulation shall come into effect from April 01, 2022.

Prompt corrective action framework

NBFCs have been growing in size and now have substantial interconnectedness with other segments of the financial system. Accordingly, in October 2022, the RBI made effective a prompt corrective action (PCA) frameworkto further strengthen the supervisory tools applicable to NBFCs. The objective of the framework is to enable supervisory intervention at the appropriate time.

It requires the supervised entity to initiate and implement remedial measures in a timely manner to restore its financial health. It does not preclude the central bank from taking any other action as it deems fit at any time, inaddition to the corrective actions prescribed in the framework.

The PCA framework applies to all NBFC-Ds and all NBFC-NDs in the middle, upper and top layers, identified underthe new SBR. It excludes NBFCs not accepting/ not intending to accept public funds, government companies, primary dealers and HFCs.

The risk thresholds when breached that may result in invocation of PCA are:

1. For NBFC-Ds and NBFC-NDs (excluding CICs):

Indicator	Risk threshold 1	Risk threshold 2	Risk threshold 3
CRAR	Up to 300 bps below the regulatory minimum CRAR (currently, CRAR <15% but ≥12%)	More than 300 bps, but up to 600 bps below regulatory minimum CRAR (currently, CRAR <12% but ≥9%)	More than 600 bps below regulatory minimum CRAR (currently, CRAR <9%)
Tier 1 capital ratio	Up to 200 bps below the regulatory minimum tier 1 capital ratio (currently, tier 1 capital ratio <10% but ≥8%)	More than 200 bps, but up to 400 bps below the regulatory minimum tier 1 capital ratio (currently, tier 1 capital ratio <8% but ≥6%)	More than 400 bps below the regulatory minimum tier 1 capital ratio [currently, tier 1 capital ratio <6%]
NNPA ratio (including NPIs)	>6% but ≤ 9%	>9% but ≤12%	>12%

Source: RBI

2. For CICs

Indicator	Risk threshold 1	Risk threshold 2	Risk threshold 3
(ANW) / aggregate	Up to 600 bps below the regulatory minimum ANW/RWA (currently, ANW/RWA <30% but ≥24%)	More than 600 bps, but up to 1200 bps below regulatory minimum ANW/ RWA (currently, ANW/RWA <24% but ≥18%)	More than 1200 bps below regulatory minimum ANW/ RWA (currently, ANW/RWA <18%)
Leverage ratio	≥2.5 times but <3 times	\geq 3 times but <3.5 times	≥3.5 times
NNPA ratio (including NPIs)	>6% but ≤ 9%	>9% but ≤12%	

Source: RBI

Credit concentration norms

RBI, in its April 19, 2022, guidelines on Large Exposure Framework for Non-Banking Financial Company – Upper Layer (NBFC-UL), permits exposures to the original counterparty to be offset with certain credit risk transfer instruments. These include instruments such as cash margin/caution money/security deposit against which the right to set off is available, held as collateral against the advances, and government guaranteed claims (0% risk weight for central and 20% for state government for CRAR computation) However, this was exclusive to NBFC-UL.

In a move towards standardisation, the RBI has extended this provision to NBFCs in the middle and base layers. This harmonisation levels the playing field for all NBFCs across layers.

Out of 9,376 RBI-registered NBFCs, only 15 falls under the NBFC-UL category, while the majority are in the middleand base layers.

GOLD FINANCE

Credit growth of gold loan NBFCs to pick up this fiscal despite shrinking market share Gold loan non-banking financial companies (NBFCs) will continue to lose market share to banks amid competitionin the segment even as their disbursements are expected to recover this fiscal. Their growth is expected to continue, albeit at a normalised rate.

In fiscal 2023, overall credit growth was healthy as economic activity rebounded strongly across urban and rural geographies. In line with this, the overall gold loans segment (banks and NBFCs combined) expanded 21.3%, maintaining the 20.9% compound annual growth rate (CAGR) logged over the past five years. This was driven byincreasing gold prices, inherently better asset quality performance and better rates of interest.

This fiscal, while credit growth of banks in the segment is expected to normalise, that of NBFCs is expected to recover, leading to healthy growth in the overall segment. Besides, there could be a small diversion to the gold loansegment from unsecured lending in light of Reserve Bank of India (RBI)'s risk weight circular, which excluded the gold loan segment from its ambit.

Banks dominate the gold loans segment

Туре	Share (FY23)	Book (Rs bn) - FY23	CAGR (FY19- FY23)	Growth in FY23	Growth in FY24P	Growth in FY25P
NBFCs	22%	1,361	16.7%	5.5%	11-13%	11-13%
Banks	78%	4,816	22.2%	26.6%	23-25%	19-21%

Overall	100%	6,177	20.9%	21.3%	20-22%	17-19%
---------	------	-------	-------	-------	--------	--------

Note: P: Projected

Source: Company reports, CRISIL MI&A Research

Overall credit outstanding of gold loans is projected to increase 20-22% on-year this fiscal, followed by a furtherhealthy growth of 17-19% next fiscal.

Gold loans to grow on four factors

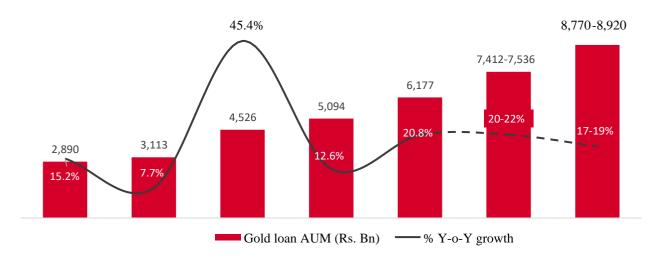


Source: CRISIL MI&A Research

NBFC credit growth this fiscal will moderate to 11-13% on-year compared with the 16.7% CAGR logged between fiscal 2019 and fiscal 2023. The high trajectory in the previous five years was despite growth decelerating to 5.5% on-year in fiscal 2023. This fiscal's slower growth rate is on account of intense competition from banks, which have further sharpened their focus on the segment, and the mixed credit demand in the rural economy, which is a keycustomer segment for the NBFCs.

That said, the overall gold loan assets under management (AUM) is expected to reach ~Rs 7.5 trillion this fiscal, upfrom Rs 6.2 trillion in the previous fiscal. It is expected to grow further, to ~Rs 8.8 trillion, in the next fiscal.

Gold loan AUM to normalise going forward



Notes: P: Projected

Includes agriculture lending by banks with gold as collateral

Source: Company reports, CRISIL MI&A Research

The firming up of gold prices in India on account of elevated inflation, global economic slowdown, rupee depreciation and increase in gold import duty could support the loan-to-value (LTV) ratio of lenders. The risingprices also creates headroom for credit growth.

Gold stocks for the top two NBFCs were declining for much of fiscal 2023 before reporting a moderate uptick in thelast quarter. As a result, LTVs remained 67-68%. However, gold prices started climbing up from December 2022 tillMarch 2023, which lowered the LTV to ~62% at end-fiscal 2023. However, in first half of fiscal 2024, LTV began to rise despite moderate volatility in gold prices as incremental loans were disbursed at higher LTV.

The customer shift from unorganised to organised players will also support credit growth. This is largely because unorganised players charge exorbitant rates of interest and lack clarity regarding valuation of gold and LTV. Also, there is no assurance that the pledged asset will be returned.

Going forward, CRISIL MI&A Research believes organised financiers will see their share increasing driven by increasing gold loan penetration in the country through geographical diversification and wider popularity of thismode of financing.

- Organised gold loan penetration in India (computed as gold stock with organised financiers divided by total gold stock in India) is estimated at ~7% as of March 2023, which indicates the organised gold loan market has significant headroom for growth. Going forward, the penetration is expected to deepen because of wider geographical diversification, growing branch network and households increasing keenness to monetise their gold holdings for personal and business needs. The increase in gold prices and expectations of micro- enterprises using gold loans to fund working capital requirements are also expected to boost the growth of gold financing
- According to CRISIL MI&A Research, owing to increasing awareness about the benefits of availing gold loansfrom the organised segment, the share of organised gold loan financiers has increased from 56-58% in fiscal 2017 to approximately 61% (in terms of value) in fiscal 2023. The trend is expected to continue, and the shareof the organised players is likely to further improve to ~63% in the near to medium term

The organised segment has been using digital and online platforms along with phygital (combination of physical and digital) modes to do business. In fact, growing uptake under these modes is expected to be the primary drivergoing forward.

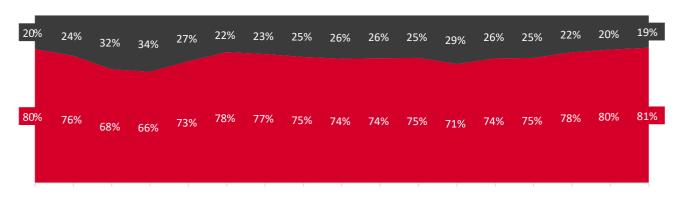
Interplay in market share between banks and gold loan NBFCs

Banks have enjoyed a majority share in the domestic gold loan business historically. Their share increased significantly whenever there was a major disruption in the financial markets, such as the Global Financial Crisis of 2008, the taper tantrum of fiscal 2014 and the onset of the pandemic in fiscal 2021. This was because banks perceivegold as a product with relatively better asset quality since it is backed by liquid collateral like gold. Not only does it offer higher Rate of Interest (RoI) but gold prices are also likely to increase. In fiscal 2021, during the peak of the pandemic, increase in the regulatory cap on LTV to 90% for a year provided banks a further incentive to focus on thesafer gold loan segment. After fiscal 2021, despite the lowering of the regulatory cap on LTV to 75%, banks continued to grow in the segment, as the country reeled under the effects of the second wave and subsequent reimposition oflockdowns.

With banks aggressively focusing on the segment, gold loans NBFCs have seen a sustained reduction in their share, including in the last fiscal. Banks are competing in the gold loan segment by offering lower interest rates to existing-to-bank (ETB) customers in higher ticket sizes. Activity is higher in agri gold loans, which qualify for priority sector lending. Gold loan NBFCs compete on turnaround time as low as 5-15min, service levels and ease of processing.

Even as NBFCs are expected to lose further market share this fiscal, the overall gold loan segment is expected to continue expanding with banks leading credit growth, at least in the near term.

Banks to continue outpacing NBFCs, gain market share in the near to medium term



FY09 FY10 FY11 FY12 FY13 FY14 FY15 FY16 FY17 FY18 FY19 FY20 FY21 FY22 FY23 FY24PFY25P

■Banks ■NBFCs

Notes: P: Projected

Includes agriculture lending by banks with gold as collateral

Source: Company reports, CRISIL MI&A Research

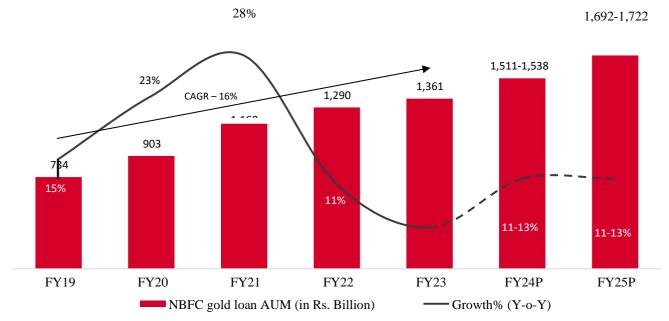
NBFCs compete based on operating efficiency, turnaround time and local connect whilemanaging risks

Despite banks having a competitive advantage of offering gold loans at lower cost, NBFCs have been trying to compete through aggressive branch expansion and sharper focus on customer experience. The NBFCs focus moreon the gold loans business and have, accordingly, built their service offerings by investing significantly in manpower, systems and processes in keeping with customer needs, some of which are listed below:

- Lower turnaround time and lesser documentation: The borrower generally wants to get the loan disbursed as quickly as
 possible. Availability of well-trained and experienced employees in assessment and valuing goldhelps NBFCs disburse loans
 faster than banks.
- 2. **Wider reach and better local connect:** NBFCs have a geographically wider and deeper reach, especially inrural and semi-urban regions, where demand for gold loans is higher.
- 3. **Risk management process:** Most NBFCs have put in place a comprehensive and robust risk managementprocess based on their experiences and considering the key risks involved. These include steps to prevent fraud, ensure safety of the gold stored and recoup losses from possible non-performing assets.

The growth in gold loan disbursals by NBFCs moderated further in fiscal 2023, owing to increased competition frombanks and lower rural credit demand. Also, as cash flows improved following a rebound in economic activity, borrowers began repaying their loans and redeeming the gold. However, the moderation in growth is expected to reverse with a recovery in rural credit demand, expanding of branches and optimisation of gold loan branches.

Gold loan NBFCs to improve loanbook growth amid rising gold prices



Note: P: Projected

Source: Company reports, CRISIL MI&A Research

Looking to compete more effectively with banks and fintechs, gold loan NBFCs are expanding their reach and customer base through focused marketing strategies, and also by increasing advertising and employee incentives. They are also working towards ringfencing their high-value customer base (loans >Rs 2 lakh), which is targeted bythe banks, and expanding to cater to rural low-income customers. The overall customer base of gold loan NBFCs, though, remains stable, as banks typically cater to higher ticket sizes.

NBFC growth was decent between fiscal 2019 and fiscal 2023, logging 16% CAGR; this was despite marginal 5% growth in fiscal 2023. CRISIL MI&A Research expects the gold AUM credit growth to rise to 11-13% this fiscal andnext fiscal on account branch expansion and optimisation, expected firming up of gold prices and spur in credit demand from the target consumer segment of NBFCs.

The average ticket size of gold loans has been rising over the past five years, supported by higher gold prices, since it has created headroom for incremental credit because of lowering of the LTV ratio. Since the LTV ratio forNBFCs is capped at 75%, the increase in average ticket suggests a rise in the gold loan portfolio owing to higher gold prices. Thus, growth in the AUM is also because of increase in the ticket size, in addition to higher volumes.

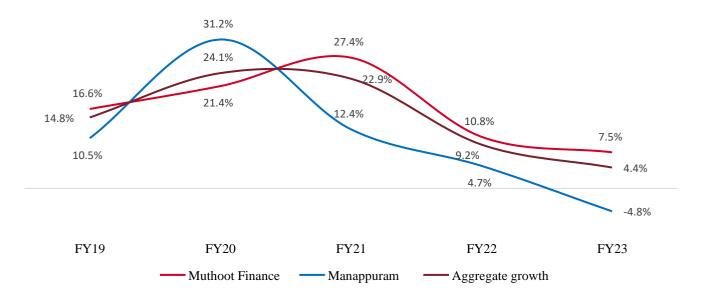
Increase in average ticket size contributed to loan book growth

Average ticket size (Rs lakh)	FY19	FY20	FY21	FY22	FY23
Manappuram Finance	0.33	0.39	0.45	0.57	0.58
Muthoot Finance	NA	NA	0.61	0.69	~0.70
IIFL Finance	0.58	0.56	0.59	0.70	0.63

Source: Company reports, CRISIL MI&A Research

Credit growth further moderates for top two gold loan NBFCs in fiscal 2023

Muthoot Finance and Manappuram Finance enjoyed 60% of the NBFC gold loan market as of March 2023. Otherkey players are Muthoot Fincorp, IIFL, Shriram Finance, Muthoot Mini Financiers, Bajaj Finance and Kosamattam Finance. The top two have established franchise, strong regional presence and good network of branches and reach. However, intense competition from banks and the improving cash flow of borrowers have moderated their growth.



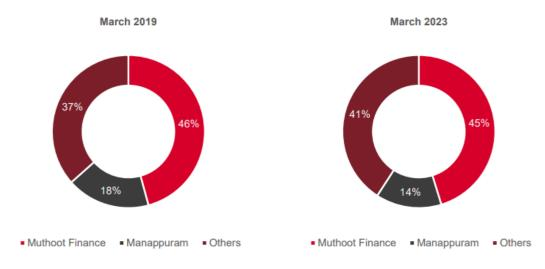
Source: Company report, CRISIL MI&A Research

In their bid to maintain the market share, the top two companies have taken various steps. Apart from makingsignificant investments in marketing and employee benefits, they also introduced teaser loans in fiscal 2022. Subsequently, majority of the teaser loans were run down or migrated to higher rates as of March 2023.

Specialised gold loan NBFCs have a focused approach and technological initiatives that allow customers totransact online.

But against the backdrop of increased competition from banks, along with higher gold prices, the performance of gold loan NBFCs will remain a key monitorable in the near to medium term.

Market share shift among gold loan NBFCs



Source: Company reports, CRISIL MI&A Research

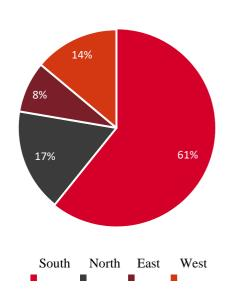
Southern India to have lion's share of AUM

Southern India will continue to have a dominant share in the AUM of gold loan NBFCs, though the players willincrease their penetration in other regions. Changing consumer perception of gold loans, driven by increasing awareness and funding requirements, will give an impetus to the sector in the other regions.

Region-wise share of AUM of top two players

Region-wise share of branches in fiscal 2023





Note: Aggregate includes Muthoot Finance and Manappuram

FinanceSource: Company reports, CRISIL MI&A Research

Demand for gold loans higher in southern states

Southern states accounted for 50-55% of the overall gold loan AUM in the past five years. This was because:

- Gold owners in the region have better awareness about the utility of the yellow metal as a collateral to raisefunds
- The region has seen the origination and establishment of gold loan franchisees, which have devised simpleprocedures that ensure quick loan disbursement
- Though the south continues to dominate, players have been shifting focus to untapped markets in the easternand western regions, where there are fewer branches but provide incremental growth opportunity.

PERSONAL LOANS

Review and outlook

Personal loan growth to normalise in the near to medium term

Growth to undergo measured normalisation on the back of RBI's caution

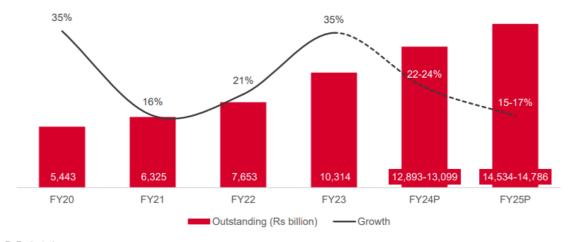
Outstanding book (Rs billion)	Share (FY23)	Book (Rs billion) - FY23	CAGR (FY19-23)	Growth in FY23	Growth in FY24P	Growth in FY25P
NBFC	21%	2,176	35%	57%	31-33%	19-21%
Bank	79%	8,138	25%	32%	19-21%	14-16%
Overall	100%	10,314	27%	35%	22-24%	15-17%

P: Projected

Source: CRISIL MI&A Research

CRISIL MI&A Research forecasts the overall personal loan book of banks and non-banking financial companies(NBFCs) will grow 22-24% on-year to ~Rs 12.6 trillion this fiscal. NBFC disbursement growth will continue to outpace that of banks. Further, personal loan book is expected to grow 15-17% on-year to ~Rs 14.6 trillion nextfiscal.

Normalised growth to follow post-pandemic exuberance



P: Projected

Source: CRISIL MI&A Research, Credit bureau

The personal loan segment saw post-pandemic exuberance in fiscal 2023 even as lenders, including both banks and NBFCs, preferred retail loans over wholesale in the aftermath of the pandemic. Multiple factors contributed to this, including granularity of retail loan book against legacy asset quality issues in the wholesale segment, leveraging of technology to achieve scale, changing consumption pattern and alleviation of income-related risks post-pandemic. As a result, the overall personal loan book witnessed healthy growth in fiscal 2023, expanding 35% on-year to ~Rs 10.3 trillion from ~Rs 7.6 trillion in fiscal 2022.

Within this space, NBFCs outperformed banks, growing 57% on-year to Rs 2.1 trillion in fiscal 2023. Given the evolving situation post the Reserve Bank of India's (RBI) caution and risk weight circular, the exuberance is expected to taper off into a normalised, albeit healthy mode of growth. Hence, the credit outstanding of NBFCs is projected to grow 31-33% on-year to ~Rs 2.9 trillion in fiscal 2024 — faster than banks (19-21% to ~Rs 9.8 billion).

Growth is expected to moderate to 19-21% for NBFCs to Rs 3.4 trillion in fiscal 2025, compared with banks, whichare expected to grow 14-16% to ~Rs 11.2 billion.

In fiscal 2021, on-year growth in personal loans declined to 16% as lenders turned cautious amid the pandemic. This caution stemmed from the unsecured nature of the segment and the economic slowdown, which affected borrower cash flows. However, with the normalisation of the economy and the resulting pent-up credit demand infiscal 2022, personal loans pivoted to strong growth. The momentum continued into fiscal 2023, when personal loans grew 35% on-year.

NBFC disbursements grew faster compared with banks' in fiscal 2023, at 32% on-year, after a whopping 184% growth in fiscal 2022, albeit on a low base of the pandemic-hit fiscal 2021. On the other hand, disbursements bybanks grew a mere 2% in fiscal 2023.

Overall, in fiscal 2023:

- Small-ticket loans, i.e., loans below Rs 100,000 in value, accounted for 12% of the overall loan share, with disbursements driven by borrowers in the lower-age bracket
- The number of personal loans per borrower stood at 2.2 for borrowers below 25 years of age
- Rising digital penetration, driven by financial technology companies (fintechs), resulted in a considerable rise insmall-ticket loans. Average ticket size declined to Rs 76,000 in March 2023 from Rs 210,000 in March 2019
- Tier 2 cities and below dominated the disbursement pie, with their share expanding. The sharper focus of NBFCs on these regions would continue to support their growth trajectory, with the contribution from the topfive metro cities declining
- The share of new-to-credit (NTC) customers in the overall fintech origination reduced to 13% from 29% in fiscal2019. However, the number of NTC customer originations increased in absolute terms to 7.3 million customers in fiscal 2023 from 1.25 million in fiscal 2019

NBFCs' personal loan book to grow faster than banks'

While banks and NBFCs have different target customers, there is some overlap. Banks will continue to focus on thesalaried middle-age-group borrowers to grow the loan book and retain a higher share in Tier 1 cities. On the other hand, NBFCs will build their retail book via lower-ticket-size personal loans and maintain focus on growing their Tier2 and lower city base. Banks primarily focus on salaried, higher-ticket-size borrowers, while NBFCs and fintechs focus on bridging the financing gap for self-employed, low-income, younger generation, and smaller-ticket-size borrowers.

NBFCs have outpaced banks in terms of growth in credit outstanding, leveraging their segmental focus vs banks. Incontrast, personal loans represent just a portion of overall personal portfolio. Also, NBFCs benefit from their extensive branch network, which is spread across remote areas. These factors, along with high contribution from the digital platform, drove a sharp 57% on-year growth for credit outstanding of NBFCs in fiscal 2023.

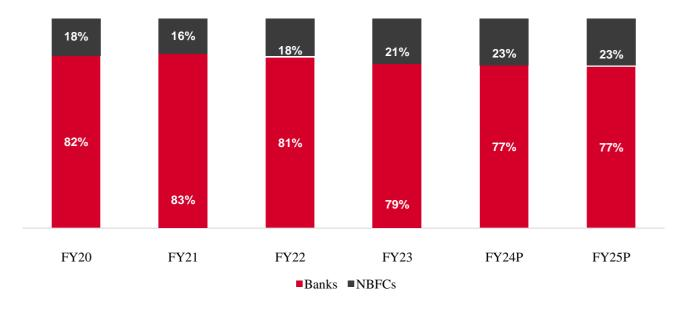
The credit growth of banks was healthy at 32% on-year in fiscal 2023 despite a high base, spurred by their aggressive focus on the segment in recent times. Additionally, owing to a salaried customer base, as well as a higher share of Tier 1 cities in the portfolio, banks' borrower segment faced lower cash-flow disruptions, therebyrealising a better asset quality performance vis-à-

vis NBFCs.

In the case of NBFCs, with a higher share of the self-employed segment, along with a greater share of Tier 2 and lower cities in the portfolio, asset quality was weaker compared with banks.

However, with NBFCs growing faster than banks, CRISIL MI&A Research expects the former to increase theirmarket share further in this fiscal and remain stable in fiscal 2025.

NBFCs to corner more market share this fiscal

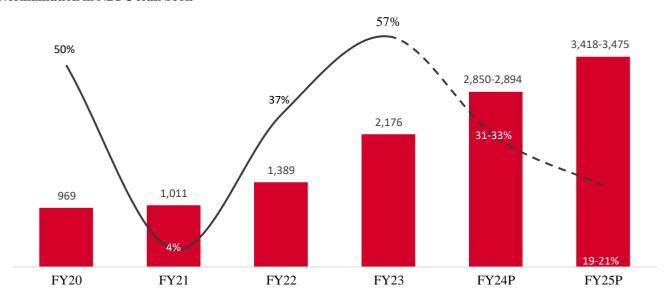


P: Projected

Source: CRISIL MI&A Research, Credit bureau

The market share of NBFCs has risen sharply over a low base on account of an aggressive strategy. CRISIL MI&AResearch expects NBFCs to sustain the pace and capture share from banks in the near term. Fintechs and NBFCscompete fiercely with banks, even though they cater to different consumer segments.

Normalisation in NBFC loan book



P: Projected

Source: CRISIL MI&A Research, Credit bureau

Between fiscals 2019 and 2023, personal loan disbursement by NBFCs increased at a 35% compound annualgrowth rate (CAGR). It rose a sharper 57% on-year in fiscal 2023, with loan outstanding at ~Rs 2.2 trillion.

NBFCs have exhibited an aggressive strategy, with disbursements to a riskier segment of borrowers, albeit having a granular portfolio with smaller-ticket-size loans. As per CRISIL MI&A Research, NBFCs' loan book is expected togrow 31-33% on-year to ~Rs 2.9 trillion this fiscal and 19-21% to ~Rs 3.4 trillion next fiscal.

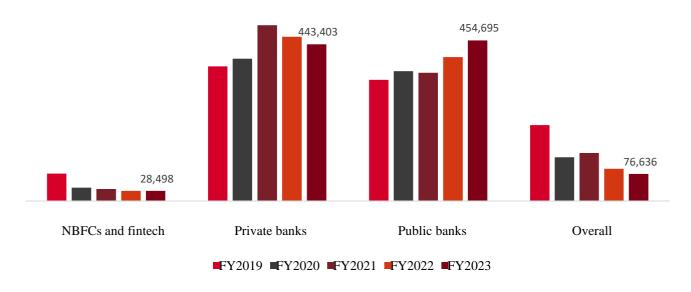
NBFCs and fintechs focus on small-ticket loans

With NBFCs and fintechs deepening their market penetration, the share of small-ticket personal loans, i.e., loansbelow Rs 100,000 in value, has gradually increased over the past few years.

The overall average ticket size, however, has declined since NBFCs and fintechs are focusing more on this bucket of personal loans. As of fiscal 2023, the average ticket size in the small-ticket segment was ~Rs 28,000 for NBFCs and Rs 400,000 for banks vis-à-vis an overall average of Rs 76,000-77,000.

Fintechs, on their part, have been rapidly expanding their base in the personal loan segment by offering smaller-ticket and short-tenure loans to younger, low-income and digital-savvy customers with insufficient credit history. The loans disbursed are now as low as Rs 5,000-20,000 for aspirational customers.

Average ticket size by lender type



Source: CRISIL MI&A Research, Credit Bureau

In fiscal 2023, the transactions of NBFCs grew to 86% of overall transactions by volume from 83% in fiscal 2022, and to 12% of total disbursements by value from 10%. It is no surprise, therefore, that while NBFCs have a marketshare of 88% in volume terms, their share in value terms is considerably lower at 29%.

Fintechs provide the advantage of better customer experience and lower turnaround time (TAT) for disbursements. They focus on the scorecard-based lending model based on a borrower's cash flow. Fintechs primarily rely on non-conventional alternative sources of information, such as a customer's mobile phone data, for underwriting loans.

Algorithms track and analyse mobile phone data for specific insights on a customer's liquid cash flow andrepayment history, along with spending habits. Third-party applications and databases are used for KYC

authentication, credit history checks and fraud detection. This, along with the government's focus on digitalisation by way of the National Financial Reporting Authority, DigiLocker, etc., has enabled quicker TAT for disbursements and lowered operating costs.

Indeed, the risk management processes and data analytics capabilities of NBFCs and fintechs have evolved overthe years, along with underwriting norms and monitoring mechanisms.

Evolution of personal loans from exuberance to caution

The exuberant growth and entailing risks: At the borrower end, consumption remained muted during the pandemic (fiscals 2021 and 2022). The savings rate of Indian households peaked at 11.5% (net financial assets adjusted for net financial liabilities as a percentage of gross domestic product) in fiscal 2021 from the pre-pandemic rate of 7.6% in fiscal 2020. Post the lifting of lockdown, as consumption picked up, the savings rate declined to 7.2% in fiscal 2022. This further declined to a decadal low of 5.1% in fiscal 2023, largely due to consumers spending on consumption the savings accreted during the pandemic years, leading to a strong consumption demand. A portion of the savings would also have been diverted to physical savings. The decline in savings was also driven by the increase in financial liabilities. Hence, the consumption-led recovery after the pandemic was driven in large part by debt.

Ease of borrowing, innovative products such as travel now, pay later (TNPL), no-cost equated monthly instalments, burgeoning lifestyle expenses, etc., have contributed significantly to the rise in demand for personal loans. Broader factors also include demographic shifts, especially the younger demographic, formalisation of economy, evolution offintechs, adoption of digital payment systems, influence of India stack and digital footprints, along with broader coverage of credit bureaus.

On the supply side, banks and NBFCs have put an aggressive focus on the retail segment, including housing, retail, auto and unsecured personal loans. For personal loans, improved underwriting capabilities of banks and NBFCs (including fintechs), due to better availability of information and technology, have been the primary growth driver. Unsecured loans (credit cards and other personal loans) at banks grew 26% on-year as of March 2023, and the trendcontinued with 28% on-year growth as of August 2023. The share of gross banking credit increased from 8.2% as ofMarch 2021 to 9.6% as of August 2023. This is in addition to the NBFCs increasing the book by over 2 times over the past two fiscals.

Personal loans are inherently riskier due to the absence of collateral, which means in cases of borrower default, thelender's ability to recover the outstanding amount is compromised.

From an asset-quality perspective, higher caution is required for non-bank lenders since gross non-performing assets(GNPAs) continue to be elevated at 7-8%. Further, loans in the days past due (DPD) 1-30 bucket increased during fiscal 2023. However, lenders are able to contain the flow to stronger buckets. Additionally, with focused high double-digit growth in unsecured loans, lenders need to be cautious when onboarding loans with a weaker credit profile to prevent asset quality deterioration or higher write-offs.

Higher inflation, coupled with stagnant income, could also cramp a borrower's repayment capability. On top of that, the rise in personal loans was also driven by overleveraging of borrower in addition to tapping new customers. This overleveraging at the borrower end could augment asset quality vulnerability. Further, any macro event impacting the income levels of households would lead to a sharp increase in GNPAs across lenders and would continue to bea key monitorable. That said, the granularity of loans provides comfort.

Central bank follows up with the risk weight circular post striking a cautious note

Noting the exuberant growth of unsecured lending against the backdrop of a rising interest rate environment, the RBIstarted cautioning the lenders since the end of fiscal 2023 regarding the potential risks associated with the rapid growth in unsecured lending by NBFCs.

In November 2023, the RBI introduced the risk weight circular as a deterrent to the growth of unsecured loans. As per the circular, the risk weight of all consumer loans for both banks and NBFCs (including credit card receivables) was increased by 25%, excluding housing, vehicle, education and gold loans. Additionally, the risk weight for exposure by banks to NBFCs where the extant risk weight of the NBFC is below 100% was also increased by 25%.

Banks faced an ~85 bp impact on capital adequacy due to the circular, whereas for key NBFCs operating in the consumer lending segment, the impact was as high as 200-400 bps. Larger NBFCs rated A- and above and operating in these segments will also face an additional impact on their borrowing cost from bank funding as capital cost for the same increases for banks. These higher lending rates by banks to NBFCs could also spill over to corporate bondsthrough higher yields via widening of credit spreads for

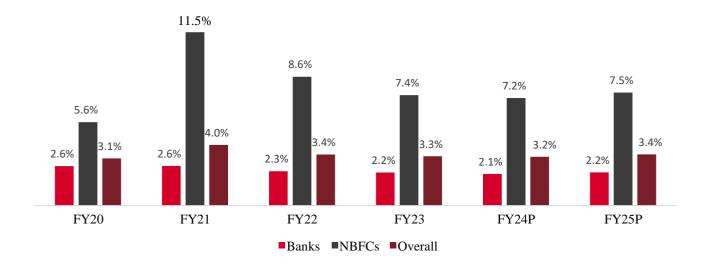
NBFCs. Such an increase in the cost of funds for these NBFCs could drive demand for securitisation and co-lending. This could accelerate capital raises by entities for managing loan book growth while ensuring adequate capital buffers are maintained. Hence, on an overall basis, this could lead to higher capital requirements by lenders and increased lending rates for borrowers, thus impacting loanbook growth to some extent.

Asset quality to improve further this fiscal

GNPAs of NBFCs are expected to improve further to 7.10-7.20% this fiscal, led by a continuing recovery in collection efficiency and high write-offs driven by healthy capital buffers, along with healthy growth in the loan book. A marginal uptick is expected in fiscal 2025 as the loan book undergoes some seasoning after a period of supernormal loan book growth in previous fiscals.

In fiscal 2022, GNPAs of major players increased on account of the second pandemic wave, which disrupted the cash flow of borrowers with already weak credit profiles. Collection efficiency, though, improved in the second half of the fiscal and stabilised in fiscal 2023. Alleviation of income-related risks post-pandemic pushed lenders to increasedisbursements. In line with this, GNPAs of NBFCs stood at 7.35% as of March 2023, an improvement from 8.57% as of March 2022.

GNPAs to improve in fiscal 2024 before inching up in fiscal 2025



P: Projected Source: CRISIL MI&A Research, company reports, Credit Bureau

MSME FINANCE

Review and outlook

Credit to micro, small and medium enterprises (MSMEs) stood at Rs 29,090 billion in fiscal 2023. Banks held a dominant market share of 76%, while non-banking financial companies (NBFCs) accounted for the remaining 24%.

Banks dominate MSME lending, trend to persist

Туре	Share in book FY23	Book (Rs billion) FY23	CAGR (FY19- 23)	Growth inFY23	Growth outlook forFY24P	Growth outlook forFY25P
NBFCs	24%	6,935	16.9%	22.1%	25-27%	23-25%
Banks	76%	22,155	17.0%	25.8%	15-17%	14-16%
Overall	100%	29,090	17.0%	22.1%	17-19%	16- 18%

Notes:

- 1. P: Projected
- 2. Credit deployment data published by the Reserve Bank of India (RBI) has undergone revision so were the comparable numbers for the previous fiscals.
- 3. Companies with <Rs 5 crore turnover and <Rs 1 crore investment are classified as micro; turnover between Rs 5 crore and Rs 25 crore and investment between Rs 1 crore and Rs 10 crore as small; and turnover between Rs 25 crore and Rs 250 crore and investment between Rs 10 crore and Rs 50 crore as medium

Source: CRISIL MI&A Research

The first and second waves of the Covid-19 pandemic were particularly tough on MSMEs. The segment is fundamentally linked to economic activity. The pandemic-led frequent lockdowns and restrictions interrupted supply, demand and subsequently, profitability in most industries, significantly impacting the segment.

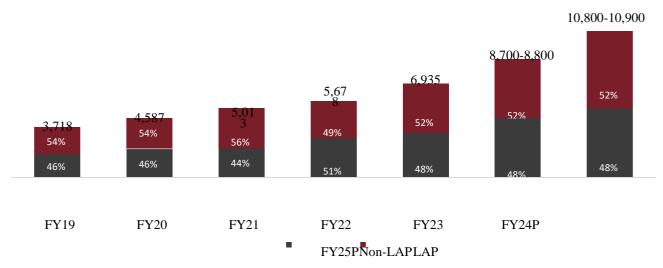
The government of India launched the Emergency Credit Line Guarantee Scheme (ECLGS) in May 2020 to help MSMEs fulfil operational liabilities in the early stages of the pandemic and resume operations as the economy stabilised by supporting their liquidity needs and promoting loan activity. The amount under the scheme was raised from Rs 4.5 trillion to Rs 5 trillion in the Union budget 2023 and the deadline for sanctions was extended to March 2023. The Rs 500 billion increase was reserved only for businesses in the hospitality and associated industries. There was no further extension of timeline post March 2023. Hence, basis the latest data available as of January 2023, the loan approval under ECLGS stood at Rs 3.61 trillion (~72% utilisation of the total scheme amount). According to the Reserve Bank of India (RBI) data, the percentage of the total non-performing assets (NPAs) for loans obtained under the programme was 4.5% in value terms and 16.9% in volume, with micro enterprises contributing the majority share. More than 85% of the loan accounts disbursed under the scheme went to micro firmswith smaller ticket sizes, which resulted in higher NPAs in volume terms.

During fiscal 2023, the Indian economy normalised, with industrialisation and urbanisation picking up pace. As a result, revenue increased 19-21% for corporate India, while SMEs grew 11-13%. In line with the overall growth, aggregate MSME credit grew 22% in fiscal 2023.

CRISIL Market Intelligence and Analytics (MI&A) Research projects MSME credit growth to be healthy at 17-19% and 16-18% in fiscals 2024 and 2025, respectively — bank lending is expected to grow 15-17% and 14-16% in fiscals 2024 and 2025, respectively, while NBFC lending is likely to outpace the overall MSME credit growth with 25-27% increase in fiscal 2024 and 23-25% in 2025.

Loan against property (LAP) to maintain its market share under NBFCs MSME financing

MSMEs' credit outstanding with NBFCs (Rs bn) and segmental share



Note:

1. P: Projected

2. Non-LAP segment includes secured and unsecured loans

Source: Company reports, CRISIL MI&A Research

In fiscal 2022, the segmental share of the non-loan against property (LAP) portfolio of the NBFCs grew to 51%, on the back of global and domestic uncertainties wherein the MSME industry desperately needed cash for day-to-day operations. The NBFCs moved towards niche credit assessments without the requirement of property collateral to help provide credit and meet demand. However, in fiscal 2023, the share of the LAP portfolio increased to 52% as economic activity normalised, support from RBI and the Centre's promotion of Aatmanirbhar Bharat actualised. CRISIL MI&A Research expects the trend to continue, with the LAP portfolio share projected to remain a stable 52% in fiscals 2024 and 2025.

Rapid industrialisation and steady economic expansion to propel MSME credit



Share of NBFCs in overall MSME segment

Note:

1. P: Projected

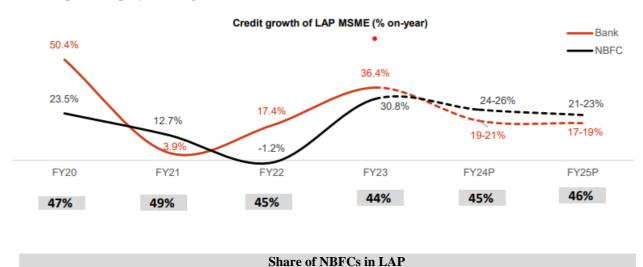
2. Credit deployment data published by the RBI was revised and so were the comparable numbers for the previous fiscals.

Source: Company reports, CRISIL MI&A Research

Faster-than-expected revival in economic activity and pent-up demand led to a growth spurt in MSME lending sincethe plummet in fiscal 2021. In fiscal 2023, healthcare, consumption and construction sectors drove growth. Robust gross domestic product (GDP) growth is linked closely to the sector as MSMEs form ~33% of the total GDP, further translated as the GDP growth in fiscal 2023 was a robust 7%. However, due to slow GDP growth in foreign marketssuch as the United Kingdom and United States (US), export related MSMEs grew slower. Information Technology Enabled Services, however, is one of the outliers among the export-led sectors that is still expected to grow at a healthy pace in fiscal 2024. Pharmaceutical companies are also likely to grow, backed by strong domestic demand and export increase, owing to easing of pricing pressures in the US this fiscal.

Registrations on the Udyam portal showed a significant portion of MSME companies from the services sector formingthe majority. MSMEs under the commodity-led manufacturing sector logged a slow growth and formed the remainingshare of registrations. The bank credit growth based on RBI's sectoral deployment is faster towards micro and smallindustries and overall services related companies, but slower towards medium-sized MSMEs and overall manufacturing sector. A robust growth is expected in fiscal 2024 and 2025. With the GDP estimated to have grownat 7.6% in 2024, growth in the overall SME is projected at 7-8% and corporate revenue 9-12%, giving a push to MSME credit increase this year. Another factor that will contribute to credit demand will be the migration of populationtowards urban centres as rapid urbanisation will cause a higher demand for domestic products and services, creatingopportunities for MSMEs to grow and increase credit demand for expansion.

CRISIL MI&A Research projects NBFCs to grow 25-27% in fiscal 2024 and moderate 23-25% in 2025, banks to grow15-17% and 14-16% in fiscals 2024 and 2025, respectively; and the overall MSME segment to grow 17-19% and 16-18% in fiscals 2024 and 2025, respectively.



NBFCs' LAP portfolio projected to grow 24-26% in fiscal 2024

Note:

2. Credit deployment data published by the RBI was revised with effect from January 2021 and so were the comparable numbers for the previous fiscals.

Source: Company reports, CRISIL MI&A Research

LAP can be obtained by mortgaging residential and commercial real estate with the lender. The loan can be used forpersonal or business objectives, and both salaried and self-employed individuals are eligible to apply. The main purpose of the loan is not strictly regulated and as it offers the financier security in the form of real estate, LAP is a secured offering with a lower interest rate than a personal or corporate loan.

NBFCs' LAP grew 30.8% on-year in fiscal 2023 in absolute numbers to ~Rs 3.6 trillion, due to lower interest rates, astable economy and increased credit penetration. In fiscal 2024, credit growth is expected to moderate 24-26%.

^{1.} P: Projected

CRISIL MI&A Research expects the MSME LAP segment to grow 24-26% for NBFCs and 19-21% for banks in fiscal 2024. Similarly, moderate growth is anticipated in fiscal 2025, with banks likely to grow at a rate of 17-19% and NBFCs at 21-23%.

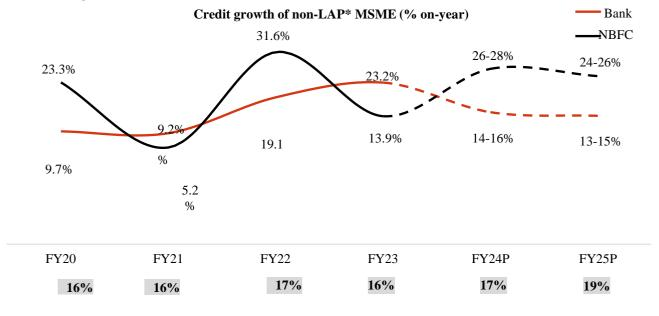
Non-LAP segment to grow 16-18% in fiscal 2024 and 15-17% in 2025

Loans with security and those without it make up the non-LAP sector. Working capital products, such as cash credit, overdraft facilities and bill discounting, as well as other term loan products (asset-backed or hypothecated loans), are examples of non-LAP secured MSME loans. Hypothecated loans are term-based where the offered collateral is a combination of real estate, stock and so on.

Self-employed borrowers are provided unsecured MSME loans in the absence of a collateral. Instead of being dependent on a collateral, this type of lending is cash flow-based. Unsecured loans are reviewed based on a variety of factors, including scorecards, bureau checks, bank accounts, financial statements and returns from the goods andservices tax. When a bank's cash credit limit is reached, an unsecured small business loan is typically taken to expand a business, take advantage of short-term possibilities or get through a cash flow crisis. Many lenders offer these loans, in addition to the secured loans they already possess.

Due to the non-availability of collateral, underwriting plays a key role in maintaining the asset quality of unsecured business loans. Underwriting these loans requires relevant expertise and is powered by new financial technology and the increasing availability of data on customers' credit history. Competition in the secured loans market (especially retail loans) has compelled NBFCs and a few private banks to gain expertise in niche lending and build robust digital platforms to cash in on fresh opportunities in the unsecured business loans space, while maximising profitability.

Non-LAP credit growth of NBFCs to rise in fiscal 2024 and moderate in 2025



Share of NBFCs in non - LAP*

Note:

1. P: Projected

Source: Company reports, CRISIL MI&A Research

Banks registered strong growth in the non-LAP segment with aggressive strategies, higher market penetration, lowercost of funds and adequate liquidity support in fiscal 2023, growing 23.2%, while NBFCs only grew ~14%. CRISIL MI&A Research projects NBFCs to grow 26-28% in fiscal 2024 and subsequently moderate 24-26% in fiscal 2025; banks are expected to log a slower growth of 14-16% and 13-15% in fiscals 2024 and 2025, respectively. The overallnon-LAP segment is projected to grow 16-18% and 15-17% in fiscals 2024 and 2025, respectively.

^{2.} Credit deployment data published by the RBI was revised with effect from January 2021 and so were the comparable numbers for the previous fiscals have been revised accordingly.

^{3. *}Non-LAP segment includes secured and unsecured loans

Asset quality

MSME asset quality improves, may get better in fiscal 2024

Asset quality of NBFCs improved to 3.6% in March 2023 from 5% in March 2022, with continued pickup in economicactivity, better collection efficiency and faster credit growth. CRISIL MI&A Research projects asset quality to be in the range of 3-4% this fiscal.

MICRO FINANCE

Review and outlook

NBFC MFIs credit grew at a robust CAGR of 25% between fiscal 2019-23

In India, microfinance plays an important role in delivering credit to the bottom of the economic pyramid. As a result, microfinance lends support to income-generating activities and livelihoods in both rural and urban geographies. Microfinance loans are of small amount, have short tenures, are extended without collateral, and have a higher frequency of loan repayments compared with traditional commercial loans. These loans are generally taken for income-generating activities, but are also provided for consumption, housing, and other purposes. Thus, MFI operations have traditionally been cash-intensive and have become very aggressive in the rural areas especially after demonetisation.

Overall micro finance credit outstanding stood at Rs. 3.5 trillion as of March 2023 of which NBFC MFI had the highestmarket share at 40% (Rs. 1.38 trillion) followed by banks at 34% (Rs. 1.19 trillion) and balance 26% being small finance banks, other NBFC and non-profit NBFCs.

Share of NBFC-MFIs in overall MFI credit to grow to ~43% by end of fiscal 2025

Туре	Share (FY23)	Outstanding book (Rs billion) FY23	CAGR (FY19 - FY23)	Growt hin FY23	Growth outlookfor FY24P	Growth outlookfor FY25P
NBFC – MFIs	40%	1,383	25%	37.7%	28-30%	23-25%
Banks	34%	1,191	11%	4.5%	9-11%	10-12%
Others	26%	909	15%	28.1%	15-18%	13-16%
Total	100%	3,483	17%	22.0%	20- 25%	15-20%

P: Projected

Source: CRISIL MI&A Research, Microfinance Institutions Network (MFIN)

Overall microfinance industry has grown at a CAGR of 17% between fiscal 2019-23 with NBFC-MFIs growing at thefast pace of 25% CAGR and capturing the market share of banks which witnessed a growth of 11% during the sameperiod. Over the last decade micro finance industry has been affected by multiple macro events which has impacted the stability of the segment. This includes, Andhra Pradesh (AP) crisis (2010), and Andhra Pradesh farm loan waiver(2014), small finance banks (SFB) licenses issued to MFIs (in-principal approval in 2015), demonetisation (2016), farm loan waiver across some states (2017 and 2019) and nationwide impact of pandemic (2021 and 2022).

Post a moderation during fiscal 2021 and first half of fiscal 2022, with pick-up in economic activities and improved collection efficiency NBFC MFI sector grew at 24% on year for fiscal 2022. Further, with revised MFI guidelines announced by RBI in March 2022 leading to raise in the total household income threshold for collateral-free loans tofuelled growth.

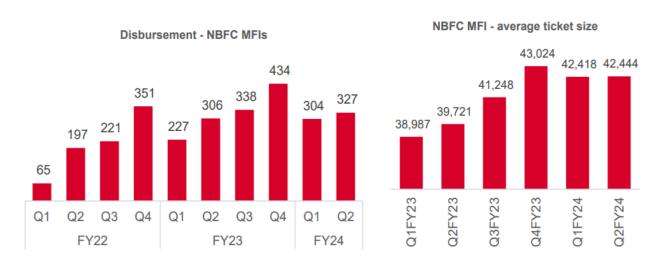
According to RBI's revised regulatory framework, any collateral-free loan given to a household with an annual income of up to Rs 3 lakh would be considered an MFI loan. The framework also provides the boards of financial institutionsflexibility in terms of repayment frequency and income assessment of borrowers. Hence, the risk management system of NBFC-MFIs needs to be robust to maintain asset quality in newer segments/geographies.

Gross non-performing assets (GNPAs) declined to 2.9% as of March 2023 from 6% as of March 2022 owing to improvement in

collections. GNPAs have recovered from the pandemic's impact in fiscal 2023 and are expected to decline further in fiscal 2024 and 2025, driven by improved collection efficiency, cautious credit underwriting and recovery in rural demand.

NBFC MFI's disbursements during clocks 57% growth during fiscal 2023

Increasing average ticket size supports disbursements

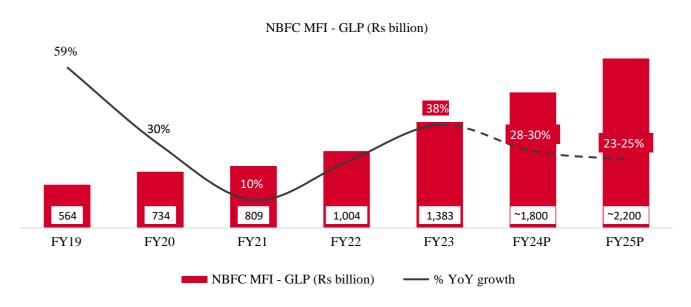


Source: CRISIL MI&A Research, MFIN

The first quarter of fiscal 2022 was affected by the second wave of pandemic leading to localised lockdowns. The growth rebounded in the second half and pace continued during fiscal 2023 with aggregated disbursement for FY23standing at Rs. 1,306 billion (57% yoy growth). During the first half of fiscal 2024, NBFC-MFIs witnessed disbursement growth of 18% with disbursements aggregating Rs 631 billion as compared to Rs. 533 billion during H1FY24. The growth trend is expected to continue during the second half of fiscal 2024 and next in fiscal 2025.

Overall growth was supported by resumption of economy in rural areas, improved collection efficiency, implementation of RBI's new regulatory framework, increased penetration and by increased average ticket size of disbursement which grew by 7% from Rs. 39,721 during Q4FY23 to Rs 42,444 during Q2FY24.

NBFC-MFIs estimated to grow in range of 28-30% on-year in fiscal 2024

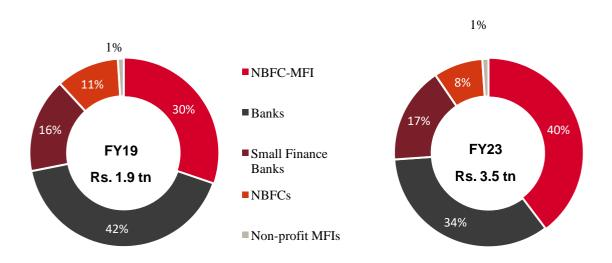


Source: CRISIL MI&A Research, MFIN, company reports

NBFC MFIs grew at a healthy CAGR of 25% between fiscal 2019-23 with a slack witnessed during fiscal 2021 onaccount of pandemic related disruptions. Post which with recovery in rural economic, pent-up demand for credit and increase in ticket size of disbursements supported by new MFI regulations aided in credit growth during fiscal 2022 and 2023. During fiscal 2023, the disbursement for NBFC-MFIs grew at 57% on year with gross loan portfolio growingat 38%.

Going ahead CRISIL MI&A Research expects that NBFC-MFIs will continue to outplace other MFI lender and gain market share in medium term with healthy double-digit growth in range of 28-30% during fiscal 2024. The growth trend is expected to moderate marginally, however, would continue to be in healthy doubt digit in range of 23-25% during fiscal 2025. Growth in MFIs is primarily supported by increased penetration of NBFC MFIs into new geographies along with increased ticket size of existing borrower for new cycle loans.

NBFC-MFIs share increased by 10% between fiscal 2019-23 at cost of bank's



Source: CRISIL MI&A Research, MFIN

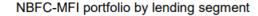
Banks had the largest share in the MFI industry during fiscal 2019 as they lend under priority sector lending (PSL) norms. However, NBFC-MFIs have been growing aggressive over past five fiscals, with their loan book growing at aCAGR of 25% between 2019-23 compared with ~18% for banks. The focused lending approach for NBFC MFIs along with support from investor (impact and PE funds) has been a critical in growth post pandemic.

Moreover, the average ticket size of banks and NBFCs has been changing over the past few years. The average ticket size of NBFCs has been increasing, while that of banks has witnessed a decline until first half of fiscal 2023. This trend has led to a shift in market share from banks to NBFCs. CRISIL MI&A expects the trend to continue in themedium term with NBFC-MFIs continue to growth at a healthy pace outpacing banks and gaining market share.

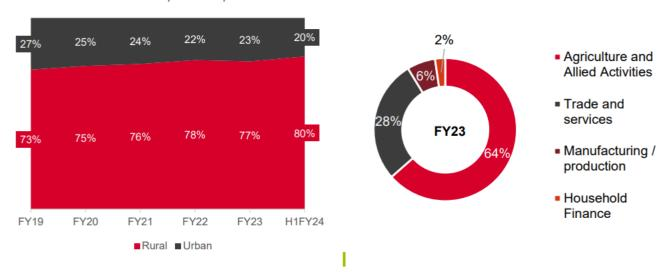
Average ticket size	Q4FY21	Q4FY22	Q1FY23	Q2FY23	Q3FY23	Q4FY23	Q1FY24	Q2FY24
NBFC-MFI	35,262	38,647	38,987	39,721	41,248	43,024	42,418	42,444
NBFCs	41,306	42,882	44,204	43,438	44,485	46,561	51,254	53,118
Banks (JLG)	43,699	39,514	37,342	37,231	38,458	42,000	40,975	44,966
SFBs	37,037	45,238	45,281	44,631	47,162	49,174	48,107	47,699

Source: CRISIL MI&A Research, MFIN

Rural segment dominates in NBFC-MFI portfolio







Source: CRISIL MI&A Research, MFIN, company reports

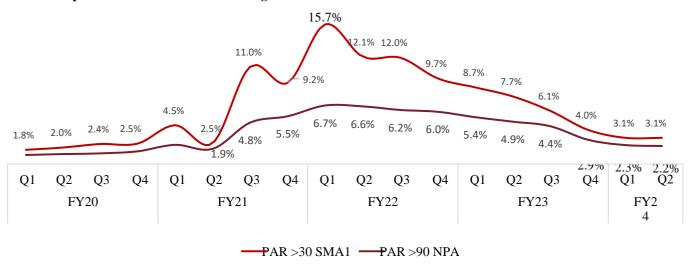
Share of rural areas increased to 80% of the total NBFC-MFI book during H1FY24. The penetration of digital infrastructure in these areas is low and internet connectivity is poor. Lack of access is accentuated by low literacy levels among microfinance borrowers, who are generally daily wage earners and tend to transact in cash. Focus of NBFC-MFIs is to add more and more population under formal mode of financing and increase financial literacy alongwith continued credit growth.

The main objective of microfinance lending is to support capital formation in agriculture and allied sectors. With disbursements being more focused on the rural parts of the country, NBFC-MFIs promote alternative employment opportunities by supporting farm and manufacturing sectors.

A state wise split of the portfolio indicates that the top five states contribute to ~50% of the overall NBFC MFI outstanding with highest being Bihar (13%) followed by Tamil Nadu (10%), Uttar Pradesh (10%), Karnataka (10%) and Madhya Pradesh (7%). Lowest PAR 90+ amongst the key states was of Karnataka at 0.80% followed by Bihar at 1.10% vis-à-vis overall PAR 90+ at 2.2% as of September 2023.

Restructured portfolio of MFI reduce to sub 2% level as of March 2023 from ~10% as of March 2022

GNPAs are expected to moderate further during fiscal 2024

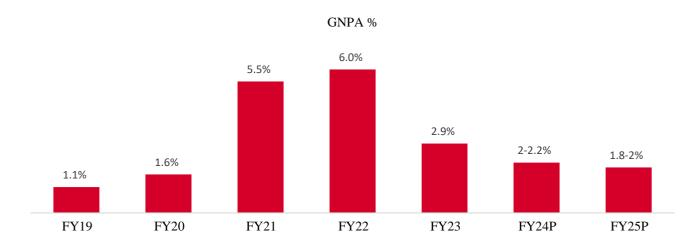


Source: CRISIL MI&A Research, MFIN

Typically, in times of stress, GNPA tends to remain high for a couple of years, as players try to spread the credit cost. The asset quality witnessed improved towards end of fiscal 2023 along with reduction in the restructured portfolio. PAT 90+ peaked at

6.7% during first quarter of fiscal 2022 with second wave impacting the economic activities along with slippages from the moratorium book during first half of fiscal 2021. MFI witnessed double digit restructured bookwhich has significantly reduced during fiscal 2023 as loans move out of moratorium and started regular repayment of fall into GNPA. The PAR 90+ reduced at 2.20% during first half of fiscal 2024, however, it continues to be above the pre-covid levels. CRISIL MI&A Research expects the GNPA to moderate further with continue healthy collectionefficiency and high double digit credit growth during fiscal 2024 and 2025.

GNPA slashed to half post a peak during fiscal 2022; GNPAs to stabilise at ~2% level during fiscal 2024 and 2025



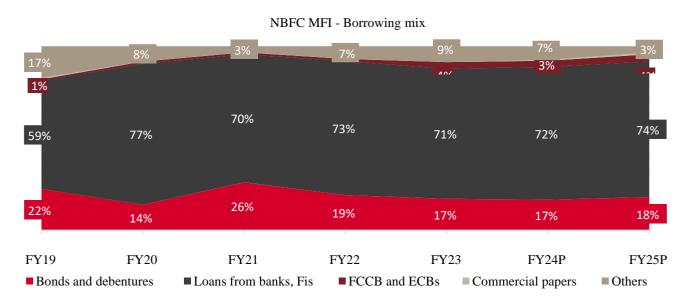
Source: CRISIL MI&A Research

Banks continue to be an integral source of funds for NBFC-MFIs

Banks have traditionally been the key lenders to NBFC-MFIs. Smaller players would resort to portfolio sell-outs tochannel growth.

However, in fiscal 2021, funds raised by NBFC-MFIs through non-convertible debenture (NCD) issuances increased substantially, mainly due to the targeted long-term repo operations (TLTRO) announced by the RBI. TLTRO enables lower-rated entities to issue bonds at a low interest rate. It also enables banks to invest in specific sectors through debt instruments to boost credit flow in the economy. The scheme aims at providing adequate system-level liquidity and targeted liquidity to sectors and entities facing difficulties in raising funds from the markets. Under the RBI's on-tap TLTRO scheme, liquidity availed by banks had to be deployed in corporate bonds, commercial papers and NCDsissued by entities in sectors such as MFIs and construction.

Share of term loans to increase by 300 bps to 74% till fiscal 2025



Source: CRISIL MI&A Research, MFIN

NBFC-MFIs also raised funds through the partial credit guarantee scheme under which the RBI extended a special liquidity facility to NABARD, SIDBI and National Housing Bank to the tune of Rs 25,000 crore, Rs 15,000 crore and Rs 10,000 crore, respectively, to be further lent to sectors such as construction, small and medium enterprises and micro lending. The borrowing from term loans witnessed a dip during fiscal 2021 due to risk averseness of lenders such as banks and financial institutions due to increased stress in unsecured lending segments includes micro finance loans. During the period MFIs resorted to borrowings from capital market in form of NCDs leading to a shareof 26% during fiscal 2021. With improvement in economic activities in rural areas and increased demand for MFI loans the share of term loan lending and foreign currency borrowing increased during fiscal 2023.

Going forward, with increased interest rates in the global markets and domestic bond markets, the share of externalborrowings and capital market borrowing is expected to decline during fiscals 2024 and a marginal uptick is expectedduring fiscal 2025 on account of expectation on decline in repo rate during first quarter of fiscal 2025 and inturn improvement in cost of funds form debt market. Further the share of term loans share is expected to increase by 300bps to 74% until fiscal 2025.

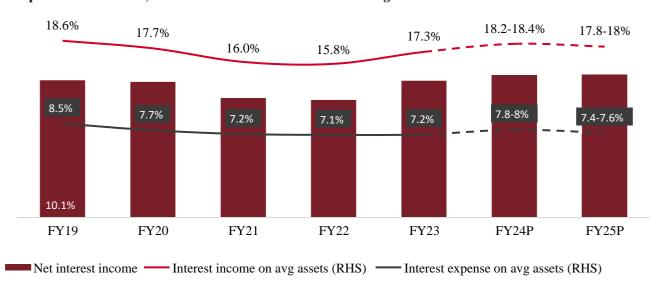
Credit cost to stabilise after heavy provisioning during previous fiscals

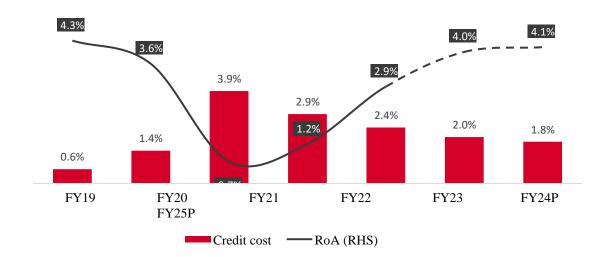
Yields in the segment have historically been high due to their high borrowing cost and riskier borrower profiles. Borrowers are small businesses and household manufacturing entities with weak payment profiles. Any disruption in normal business environment impacts their cash flows, weakening their repayment ability. As a result, players factorin this risk in terms of higher yields. Typically, large players in this segment have yields of 18-23%.

Since almost 100% of borrowers are charged fixed rate of interest, due to the shorter span of loan, any change in reportate will be immediately passed on to borrowers. After an aggressive hike of 250 bps during fiscal 2023, the Central Bank has been on a pause and is monitoring the movement in inflation and the impacted of pass on of rates on the economy.

The monetary policy typically impacts the real economy with a lag of 3-4 quarters. Hence, the rate hikes so far are expected to slow growth and moderate inflation this fiscal. With these yields increased at similar rate during fiscal 2023 and going ahead the yields are expected to remain healthy supported by the revised MFI guidelines. In fiscal 2023, the net interest margin was healthy on account of lag in pass on of borrowing cost. Further, during fiscal 2024interest expense to average asset is expected to increase by 70-80 bps with pass-on of interest rate hikes. In term of credit costs, post heavy provisioning witnessed in fiscal 2021 and 2022, fiscal 2023 witnessed stabilisation in credit costs resulting into improved profitability. The trend is expected to continue with credit costs being in range of 2% levels during fiscal 2024 and 2025. With this CRISIL MI&A Research expects overall return on assets (RoA) will improve 100-110 bps to ~4% in fiscal 2024 and ~4.1% in fiscal 2025.

With pass-on of rate hikes, interest income to increase further during fiscal 2024





P: Projected

Source: Company reports, CRISIL MI&A Research

MICROFINANCE INDUSTRY OVERVIEW

NBFC-MFI regulatory guidelines

Potential harmonisation of regulations for MFI lending announced in 2021

In February 2021, the RBI outlined the need to harmonise regulations governing the MFI lending industry and proposed a revamped framework. A potential harmonisation of regulations for MFI lending will positively impact NBFC-MFIs as banks and SFBs will also be governed by the same regulations, hence eliminating the competitive edge they currently enjoy. The key proposals include,

- (i) a common definition of microfinance loans for all regulated entities,
- (ii) a Board-approved policy for household income assessment,
- (iii) capping the outflow on account of repayment of loan obligations of a household to 50% of thehousehold income,
- (iv) greater flexibility of repayment frequency for all microfinance loans,
- (v) no pre-payment penalty or requirement of collateral,
- (vi) introduction of a standard simplified fact sheet on pricing of microfinance loans for better transparency,
- (vii) alignment of pricing guidelines for NBFC-MFIs with guidelines for NBFCs, and
- (viii) withdrawal of guidelines currently applicable to only NBFC-MFIs, including withdrawal of the twolendernorm for lending by NBFC-MFIs and withdrawal of all pricing-related instructions applicable to NBFC- MFIs.

The new regulatory regime ensures a level playing field and benefits NBFC-MFIs

In its master directions on microfinance loans released in March 2022, the RBI has done away with the interest ratecap applicable on loans given by NBFC-MFIs. Entities providing microfinance loans will have to put in place a Board-approved

policy for the pricing of loans. The policy should include the interest rate model, the range of spread of each component for various categories of borrowers, and the interest rate ceiling and all other charges on MFI loans.

With microfinance loans provided by NBFC-MFIs and banks/SFBs now being subject to the same rules unlike theearlier regime, the RBI has ensured a level playing field for both NBFC-MFIs and banks/SFBs.

The increase in annual household income cap for microfinance borrowers (to Rs 3,00,000 in both urban and rural areas), removal of the two-lender norm for lending by NBFC-MFIs, and providing NBFC-MFIs greater flexibility to offer non-MFI loans (MFI loans should account for 75% of total assets for NBFC-MFIs, as per the new regulations) will increase market opportunities and enable NBFC-MFIs to achieve a more balanced portfolio.

On the flip side, the increase in annual household income threshold could increase the maximum permissible indebtedness limit of borrowers from Rs 1,25,000. While the limit on the loan repayment obligation will act as a safeguard against excessive leveraging, the increased permissible debt limit and possibility of divergences in household income assessment criteria across lenders still pose risks. Proper data infrastructure would be required analyse and estimate household income, especially in rural areas.

Following RBI's revised regulations for MFI loans effective October 1, 2022, some MFIs have increased interestrates for borrowers by 150-200 bps, especially for customers with untested credit behaviour.

The key changes in the regulatory framework and their potential impact on NBFC-MFIs are captured below:

Area of regulation	Earlie	er regulations	New regulations (effective April 1, 2022)			
	For NBFC- MFIs	For banks and SFBs	For all regulated entities*			
Loan pricing	Margin cap at 10% for large MFIs (loan portfolios > Rs 1 billion) 12% for small MFIs (loan portfolios < Rs 1 billion)	No restrictions forbanks and SFBs	No pricing cap. Underwriting of loans to be done on risk-based analysis, and a risk premium to be chargedbased on the borrower. A Board-approved policy for pricing of loans to be putin place. The policy should include the interest rate model, the range of spread of each component for various			
Processing fees	Not more than 1% of the gross loan amount		categories of borrowers, and the interest rateceiling and all other charges on MFI loans.			
Qualifying criteria	85% loans unsecured	Have to meet the target set for prioritysector loans	The minimum requirement of microfinance loans hasbeen revised to 75% of an NBFC-MFI's total assets. The maximum limit on microfinance loans for NBFCs other than NBFC-MFIs has been revised to 25% of thetotal assets from 10% previously.			
Household income	Rural areas: Rs 125,000 per annum Urban areas: Rs 200,000 per annum		Annual household income: Up to Rs 300,000 for urbanas well as rural areas. (higher than the amount stated in the consultation paper			

Ticket size of loans	Rs 75,000 in the first cycle and Rs 125,000in the subsequent cycles	No restrictions forbanks and SFBs	issued in June 2021 – up to Rs 125,000 for rural areas and Rs 200,000 for urban and semi-urban areas) Board-approved policy for the assessment ofhousehold income.
Tenure of loans	Not less than 24 months for loan amounts in excess ofRs 30,000		
Lending to the same borrower	Not more than two lenders allowed per borrower	More than two bankscan lend to the same borrower	Limit on maximum loan repayment obligation of ahousehold towards all loans: 50% of monthly household
Overall borrower indebtedness	Should not exceed Rs 125,000	No restrictions forbanks and SFBs	income.

^{*}Regulated entities include all commercial banks (including SFBs, local area banks and regional rural banks), excluding payments banks; all primary (urban) co-operative banks, state co-operative banks and district central co-operative banks; and all NBFCs (including MFIs and housing finance companies)

Source: RBI, CRISIL MI&A Research

Key success factors

• Ability to attract funds/raise capital and maintain healthy capital position

The microfinance industry has seen rapid growth over the past few years owing to small ticket sizes and doorstep disbursement. Despite this, a large portion of the market remains underpenetrated, making it necessary for MFIs to raise funds at regular intervals to sustain growth. This remains a challenge for several MFIs owing to perceived riskof the borrower segment, their susceptibility to socio-political issues, and volatility in asset quality. The ability of MFIsto raise funding from diverse sources and maintain a capital position much higher than the prescribed regulatory minimum is vital for long-term sustainability.

• Geographically diversified portfolio helps MFIs mitigate risks

A large, well-diversified portfolio in different geographies enables players to mitigate risks associated with a concentrated portfolio. Apart from this, a wider scale of operation helps them reduce operating expenses as a percentage of outstanding loans. Rural areas are still under-penetrated in India; hence, players operating in/focussedon these areas are likely to see faster growth in their portfolios.

• Ability to control asset quality and ageing of NPAs

The vulnerability of MFI portfolios to local issues and events that impact the repayment ability of borrower householdsmakes it critical for them to have a strong hold on asset quality and regularly engage with borrowers to control ageing NPAs. MFIs, thus, need to put in place methods and use analytics to understand and predict the quality of the portfolio, and minimise the frequency and size of asset quality-related risks.

• Competitive dynamics

CRISIL MI&A Research expects NBFC-MFIs to grow at a much faster rate vis-a-vis SFBs, on account of increasing focus of the latter towards product suites beyond the MFI loan portfolio and improving liquidity for NBFCs in the system.

OUR BUSINESS

In this section, any reference to "we," "us" or "our" refers to KLM Axiva Finvest Limited. Unless otherwise stated or the context otherwise requires, the financial information used in this section is derived from our Audited Financial Statements set forth elsewhere in this Draft Prospectus.

We have included various operational and financial performance indicators in this section, some of which may not have been derived from our Audited Financial Statements and which may not have been subject to an audit or review of the Statutory Auditor. The manner in which such operational and financial indicators are calculated and presented, and the assumptions and estimates used in the calculation, may vary from that used by other entities in the business similar to ours. You should consult your own advisors and evaluate such information in the context of the Audited Financial Statements and other information relating to our business and operations included in this Draft Prospectus.

Some of the information contained in the following discussion, including information with respect to our plans and strategies, contain forward-looking statements that involve risks and uncertainties. You should read "Forward Looking Statements" on page 15 for a discussion of the risks and uncertainties related to such statements and also "Risk Factors" on page 17 for a discussion of certain factors that may affect our business, financial condition or results of operations. Our actual results may differ materially from those expressed in or implied by these forward-looking statements.

The industry-related information contained in this section is derived from the CRISIL Report, which has been exclusively commissioned and paid for by our Company only for the purposes of confirming our understanding of the industry in connection with the Issue.

Overview

We are a non-deposit taking systemically important non-banking finance company ("NBFC – Middle Layer") primarily serving low- and middle-income individuals and businesses that have limited or no access to formal banking and finance channels. We had originally obtained a Certificate of Registration in the name of Needs Finvest Limited dated December 13, 1997, bearing registration no. 09.00006 issued by the RBI to commence the business of non-banking financial institution without accepting public deposits subject to the conditions mentioned in the Certificate of Registration under Section 45 IA of the RBI Act. Subsequently, the name of our Company was changed to KLM Axiva Finvest Limited, and we have obtained fresh Certificate of Registration dated March 15, 2016 bearing registration no. 09.00006 from RBI. We operate primarily in four business verticals: (i) gold loan business, lending money against the pledge of household jewellery, (ii) micro, small and medium enterprises loan, (iii) personal loan and (iv) microfinance loan. As on March 31, 2024, we operate through 670 branches across six states namely Kerala, Karnataka, Tamil Nadu, Telangana, Andhra Pradesh and Maharashtra managed through our corporate office located at Kochi.

As of March 31, 2024, March 31, 2023, and March 31, 2022, our AUM was ₹1,72,095.82 lakhs, ₹1,46,032.97 lakhs, and 1,07,296.71 lakhs, respectively. Our AUM increased at a CAGR of 26.65% from ₹ 1,07,296.71 lakhs as of March 31, 2022, to ₹ 1,72,095.82 lakhs as of March 31, 2024.

Our product portfolio:

Our loan customers are typically businessmen, vendors, traders, farmers, salaried individuals and families, who for reasons of convenience, accessibility or necessity, avail of our credit facilities.

Gold Loans:

Our gold loan business is typically loans against pledge of household gold jewellery by individuals. We provide loans against gold jewellery with a tenure ranging up to 12 months. We offer variety of gold loan schemes to our customers to suit their individual needs. The schemes differ in relation to the amount advanced per gram of gold, tenure, interest rate chargeable and amount of loan. As of March 31, 2024, March 31, 2023, and March 31, 2022, we had an aggregate principal balance of ₹1,06,750.72 lakhs, ₹93,796.18 lakhs, and ₹ 62,546.94 lakhs of outstanding gold loans. For the financial years ended March 31, 2024, March 31, 2023, and March 31, 2022, our

gold loan portfolio yield representing interest income on gold loans as a percentage of average outstanding gold loans, for the same period were 22.00%, 23.04%, and 23.32%, respectively. For March 31, 2024, March 31, 2023, and March 31, 2022, income from interest earned on our gold loans constituted 69.81%, 64.60%, and 62.99%, of our total income, respectively.

Micro, small and medium enterprises loans and other loans:

We provide loans up to ₹ 1,000 Lakhs to micro, small and medium enterprises ("MSME") customers, a category which primarily includes small and medium size enterprises, including businessmen, traders, manufacturers and self-employed professionals. The MSME loan segment includes working capital loans against residential and commercial property with a tenure ranging up to 40 months. Other loans include personal loans and vehicle loans. We provide personal loans up to ₹ 20 lakhs to our individual customers for their personal needs against tangible collateral as well as security in other forms with a tenure ranging up to 40 months. We also provide two-wheeler loans to women customers. As of March 31, 2024, March 31, 2023, and March 31, 2022, we had an aggregate principal balance of ₹46,080.21 lakhs, ₹ 37,840.92 lakhs, and ₹ 35,898.97 lakhs of outstanding MSME loan respectively. For the financial years ended March 31, 2024, March 31, 2023, March 31, 2022, our MSME loan portfolio yield representing interest income on MSME loans and other loans as a percentage of average outstanding of MSME loans and other loans, for the same period were 12.68%, 15.41% and 12.81%, respectively. For the financial years ended March 31, 2024, March 31, 2023 and March 31, 2022, income from interest earned on our MSME loans and other loans constituted 16.85%, 20.38%, and 22.72%, of our total income, respectively.

Microfinance loans:

We also provide micro finance loans to women customers. We provide microfinance loans up to ₹ 0.50 lakhs each to a group of 10 – 15 women customers for their business and personal needs. These loans are provided essentially for use in their small businesses or other income generating activities. As of March 31, 2024, March 31, 2023 and March 31, 2022, we had an aggregate principal in our microfinance loan segment of ₹19,264.89, ₹ 14,395.87 lakhs, and ₹ 8,850.80 lakhs of outstanding Microfinance loan. For the financial years ended March 31, 2024, March 31, 2023, and March 31, 2022, our microfinance loan portfolio yield representing interest income on microfinance loans as a percentage of average outstanding of microfinance loans, for the same period were 17.26%, 28.88%, and 24.18%, respectively. For the financial years ended March 31, 2024, March 31, 2023 and March 31, 2022, income from interest earned on our microfinance loans constituted 9.19%, 12.04%, and 10.20%, of our total income, respectively.

The following table sets forth certain information relating to our operations and financial performance in the periods specified:

(₹ in Lakhs)

			(\tan Lakits)
Particulars	Financial Years ended		
	March 31, 2024	March 31, 2023	March 31, 2022
Gold Loan	1,06,750.72	93,796.18	62,546.94
MSME Loan	46,080.20	36,648.70	34,700.25
Personal Loan	-	1,191.77	1,197.27
Microfinance Loan	19,264.89	14,395.87	8,850.80
Vehicle Loan		0.45	1.46
Total AUM	1,72,095.82	1,46,032.97	1,07,296.71
Gross NPA	2,753.14	2,692.13	4,292.53
Gross NPA/AUM%	1.60%	1.84%	4.00%
Net NPA	1,144.16	1,190.55	2,898.48
Net NPA/AUM%	0.66%	0.82%	2.70%
Equity/ Net worth	26,506.20	26,149.93	15,059.46
Return on net worth %	8.69%	7.01%	7.56%
Revenue from Operations	30,562.49	27,540.07	17,943.43
Profit after Tax (before OCI)	2,302.87	1,833.10	1,138.34

As of March 31, 2024, March 31, 2023 and March 31, 2022, our total outstanding debt including interest (excluding unamortised expenses of public issue) was ₹1,67,764.62 lakhs, ₹1,45,456.18 lakhs, and ₹1,31,452.16

lakhs, respectively, and our finance cost was ₹15,476.76, ₹ 14,336.45 lakhs, and ₹ 10,450.40 lakhs, respectively.

Our AUM in Gold loan, MSME loan, and Micro Finance loan has increased at a CAGR of 30.59%,13.28%, and 47.46%, from March 31, 2022 to March 31, 2024, respectively.

Key Operational and Financial indicators of our Company

A summary of our key operational and financial parameters for the last three completed financial years are as given below:

Based on the Audited Financial Statements

Net cash from / used in (-) operating activities
Net cash from / used in (-) investing activities

Net cash from / used in (-) financing activities

Net increase/decrease (-) in cash and cash equivalents

Parameters	Fiscal 2024	Fiscal 2023	(in ₹ lakhs
Balance Sheet	1150012021	1 19041 2020	1 15041 2022
Property, Plant and Equipment	13,987.50	12,014.32	5,577.35
Financial Assets	1,78,985.10	1,57,395.47	1,39,188.05
Non-financial Assets excluding property, plant and equipment	3,061.83	2,519.86	2,452.98
Total Assets	1,96,034.43	1,71,929.65	1,47,218.39
Liabilities			
Financial Liabilities			
- Derivative financial instruments	-	-	-
- Trade Payables	-	-	-
- Debt Securities	67,667.92	81,079.39	66,411.39
- Borrowings (other than Debt Securities)	15,777.25	7,562.82	6,369.67
- Subordinated liabilities	77,159.75	50,289.45	53,331.54
- Other financial liabilities	6,872.53	6,613.26	4,863.66
Non-Financial Liabilities			
- Current tax liabilities (net)	772.58	694.86	488.84
- Provisions	-	-	-
- Deferred tax liabilities (net)	-	-	-
- Other non-financial liabilities	586.96	233.10	72.03
Equity (Equity Share Capital and Other Equity)	27,197.44	25,456.78	15,681.24
Total Liabilities and Equity	1,96,034.43	1,71,929.65	1,47,218.39
Profit and Loss			
Revenue from operations	30,562.49	27,540.07	17,943.43
Other income	1,029.83	334.91	647.83
Total Income	31,592.32	27,874.98	18,591.26
Total Expenses	29,289.45	26,041.88	17,452.92
Profit after tax for the year	2,302.87	1,833.10	1,138.34
Other comprehensive income	-	-	=
Total Comprehensive Income	2,302.87	1,833.10	1,138.34
Earnings per equity share (Basic)	1.14	1.33	2.16
Earnings per equity share (Diluted)	1.14	1.33	2.16
Cash Flow			
	(= 100.00)	(20.00.10.1)	

(7,109.80)

(4,224.51)

5,636.21

(5,698.10)

(20,086.81)

(22,319.36)

(8,586.22)

6,353.67

(19,812.94)

(3,706.22)

52,127.46

28,608.30

Parameters	Fiscal 2024	Fiscal 2023	Fiscal 2022
Cash and cash equivalents as per Cash Flow Statement as at	3,721.99	9,420.09	31,739.44
end of Year			
Additional information			
Net worth	26,506.20	24,763.63	15,059.46
Cash and Cash Equivalents	3,721.99	9,420.09	31,739.44
Loans	1,70,486.83	1,44,464.58	1,05,800.30
Loans (Principal Amount)	1,55,297.16	1,36,512.12	96,289.19
Total Debts to Total Assets	0.82	0.81	0.86
Interest Income	30,562.49	27,540.07	17,943.43
Interest Expense	15,476.76	14,336.45	10,450.40
Impairment on Financial Instruments	40.60	71.98	63.37
Bad Debts to Loans	-	-	-
% Stage 3 Loans on Loans (Principal Amount)	1.77%	1.97%	4.46%
% Net Stage 3 Loans on Loans (Principal Amount)	0.74%	0.87%	3.01%
Tier I Capital Adequacy Ratio (%)	15.61%	16.66%	13.71%
Tier II Capital Adequacy Ratio (%)	8.01%	8.61%	7.24%

Notes:

- 1. Total Debts to Total assets= Debt Securities + Borrowings (other than debt securities) + Subordinated Debts/ Total Assets.
- 2. *Net worth = Equity Share Capital + Other equity excluding revaluation reserve*
- 3. Bad debts to loan = Bad Debts written off/Loans and Advances Outstanding
- 4. Debt / Equity Ratio = Total Debt outstanding / Net worth

Our Strengths

Diversified product offerings presenting significant growth opportunities

We offer a diverse range of financial products and services targeted at the low and middle income customer segments. Our gold loan/personal loan segment extends loan to individuals for their personal needs. Our MSME loan segments extend loans to dealers, retailers and related service providers in various industries. Our vehicle loans are two-wheeler loans targeted towards women customers. Our microfinance loans are targeted for income generation for women entrepreneurs. We cover a diversified customer demographic through our various financing products. As of March 31,2024, March 31, 2023, and March 31, 2022, gold loan segment represented 62.03%, 64.23%, and 58.29%, MSME loan and other loans segment represented 26.78%, 25.91%, and 33.46%, Microfinance loan segment represented 11.19%, 9.86%, and 8.25% respectively of the total AUM of the Company. We believe that our diversified product portfolio and customer base aligned with increasing market demand is a key component of our growth and success. Our diverse revenue stream reduces our dependence on any particular product line thus enabling us to spread and mitigate our risk exposure to any particular industry, business, and geography or customer segment.

Growing distribution network

As on March 31, 2024, we had a distribution network of 670 branches spread across Kerala, Karnataka, Tamil Nadu, Telangana, Andhra Pradesh and Maharashtra. We believe that our presence allows us to continue to capitalise on opportunities to grow our loan portfolio and our in house ability to appraise credit quality is a key to our efficient credit decisions. With our growing network and dedicated distribution and operations teams, we seek to ensure that our credit assessment processes are robust and we provide financial facilities to creditworthy customers. Below data shows our growth in distribution network. The branch details of our company as on March 31, 2024, March 31, 2023 and March 31, 2022, is as given below:

States	As at March 31, 2024	As at March 31, 2023	As at March 31, 2022
Kerala	327	338	306
Karnataka	133	133	63
Tamil Nadu	125	125	41
Telangana	44	43	16
Andhra Pradesh	34	33	-
Maharashtra	7	6	-
Total	670	678	426

Satisfactory customer service

We have established an effective process for origination, monitoring and collecting receivables which enable us to generate stable growth with control over the asset quality. We adhere to a strict set of market survey and location guidelines while selecting branch sites to ensure that our branches are set up close to our customers. We believe that our customers appreciate this convenience, as well as extended operating hours that we typically offer, which are often more compatible with our customers' work schedules.

Our target customers mainly hail from rural/semi-urban area. Under such customer segment, the knowledge of local culture and long relationship with the customers play a key role for growth in our operation. We have adopted distinguished and cost effective business origination policy, where we originate the business through our branch networks in association with marketing officers termed as customer service points. These customer service points are local residents of the area and have the domain knowledge of that area. They identify potential customers in defined area and maintain long term relationship with the existing customers. Each of our branches is staffed with persons who possess local knowledge and understanding of customers' needs and who are trained to appraise collateral and disburse loans within a short span of time. Although disbursement time may vary depending on the loan ticket size and the security pledged. We believe our customer service and response time are our key competitive strengths that differentiate our services and products from those provided by commercial banks.

Effective risk management system including appraisal, internal audit and inspections.

Risk management forms an integral part of our business as we are exposed to various risks relating to our business. The objective of our risk management system is to measure and monitor the various risks we are subject to and to implement policies and procedures to address such risks. We have an internal audit system which consists of audit and inspection, for risk assessment and internal controls. The audit system comprises of accounts audit and loan appraisal. In accordance with our internal audit policy, our branches are subject to surprise audit every month on random basis. We have designed stringent evaluation process and credit policies to ensure the asset quality of our loans and the security provided for such loans. Our credit policy comprises classification of target customers in terms of track record, classification of assets, differentiated loan to value ratio for different class of customers and assets, limits on customer exposure etc. Further, in order to build quality assets and reduce NPA level, we have developed a culture of accountability by making our marketing officers responsible for loan administration, monitoring as well as recovery of the loans they originate.

For effective and timely portfolio management, we have put in place a centralized risk analytics team publishing credit and portfolio performance reports for management's review. We utilise advance statistical tools like customer behaviour scorecards for early identification of potential risks in our portfolios and to take corrective actions accordingly as required. The reports provide detailed information on various portfolio segments and ascertain the risk. In addition, periodic collection reviews are conducted on delinquent customers and segments to identify and evaluate any problem areas, to drive collection efficiencies and future acquisitions.

Experienced management team and skilled personnel

We believe that the expertise and industry knowledge of our senior management team has enabled us to accelerate the growth in our business. Although we have a relatively brief operating history, our senior management team has experience in gold loan, micro finance and consumer finance businesses with a track record of successfully growing businesses. Our board of directors has experience across a broad range of disciplines. Our Whole time Director Shibu Theckumpurath Varghese has over two decades of experience in the financing business and have

developed a good understanding of the local area dynamics. This has enabled our Company to grow our loans portfolios. We have an experienced management team, which is supported by a capable and motivated pool of employees. Our senior managers have diverse experience in various functions, related to our business. Our senior managers have an in-depth understanding of the specific industry, products and geographic regions they cover, which enables them to appropriately support and provide guidance to our employees. For further details, refer to "Our Management" on page 114.

Our Strategies

Our business strategy is designed to capitalize on our competitive strengths and enhance our market standing. Key elements of our strategy include:

Growth of the business through increasing geographical presence in rural and semi-urban areas

We intend to continue to grow our loan portfolio by expanding our network through the addition of new branches. In order to optimize our expansion, we carefully assess potential markets by analyzing demographic, competitive and regulatory factors, site selection and availability, and growth potential. A good reach to customers is very important in our business. Increased revenue, profitability and visibility are the factors that drive the branch network. Currently, we are present in key locations which are predominantly in South India for sourcing business namely Kerala, Karnataka, Tamil Nadu, Telangana, Andhra Pradesh and Maharashtra. Our strategy for branch expansion includes further strengthening our presence in South Indian states by providing higher accessibility to customers as well as leveraging our expertise and presence in southern Indian states. We also seek to expand our business through branch expansion in non-southern states. As a strategy, we will continue to leverage on the infrastructure provided by entities operating under the 'KLM' brand name. We expect that our diverse revenue stream will reduce our dependence on any particular product line thus enabling us to spread and mitigate our risk exposure to any particular industry, business, geography or customer segment. Offering a wide range of products helps us attract more customers thereby increasing our scale of operations. At the core of our branch expansion strategy, we expect to penetrate new markets and expand our customer base in rural and semi-urban markets where a large portion of the population has limited access to credit either because they do not meet the eligibility requirements of banks or financial institutions, or because credit is not available in a timely manner at reasonable rates of interest, or at all. A typical loan customer expects rapid and accurate appraisals, easy access, quick approval and disbursement. We believe that we meet these criteria when compared to other money lenders, and thus our focus is to expand our loan financing business. At the core of our branch expansion strategy, we expect to penetrate new markets and expand our customer base to include customers who otherwise would rely on the unorganized sector.

Further strengthen and grow our gold loan and microfinance business

Our Company started offering customized loans to small enterprises finance segment in 2013-14 and has continually focused on expanding our customer base for this product since then. We see a significant opportunity for our Company to expand our customer base in small enterprise finance segment. We intend to focus on the industry opportunity and leverage our established presence to further grow our gold loan and microfinance business. As per CRISIL report dated January 2024, on the "Industry report on gold loans, personal loans, MSME loans, and microfinance loans - released in Mumbai in January 2024", overall gold loan AUM is stood at ₹5.1 trillion in Fiscal 2022 and is expected to reach ₹6.1 trillion in fiscal 2023 followed by expectation of ₹7.0 trillion in Fiscal 2024. AUM of gold loan NBFCs, which clocked a compound annual rate (CAGR) of 15% between fiscals 2018 and 2022, reported moderation in growth to 11% on-year in fiscal 2022. Southern states have a dominant share in the total AUM. It is observed that 50-55% of the total AUM is contributed by the southern region in the top two NBFCs in past five years.

We intend to focus on the industry opportunity and leverage our established presence to further grow our gold loan and microfinance business,

To implement advanced processes and systems

We intend to invest in our existing technology systems and processes to create a stronger organization and ensure good management of customer credit quality. We also intend to invest in our technology-enabled operating

procedures to increase operational and management efficiencies as well as ensure strong customer credit quality. Our focus on the effective use of technology is aimed at allowing employees across our branch network to collect and enter data to a centralized management system, providing our senior management real-time access to credit processing and decision making. We continue to implement technology led processing systems to make our appraisal and collection processes more efficient, facilitate rapid delivery of credit to our customers and augment the benefits of our relationship based approach. We also believe that deploying strong technology systems will enable us to respond to market opportunities and challenges swiftly, improve the quality of services to our customers, and improve our risk management capabilities. Our Company has implemented ERP system across all branches from February 29, 2020. We believe that the accurate and timely collection of such data gives us the ability to operate our business in a centralized manner and develop better credit procedures and risk management. As we continue to expand our geographic reach and scale of operations, we intend to further develop and invest in our technology to support our growth, improve the quality of our services and achieve superior turnaround time in our operations.

Further strengthen our risk management and loan appraisal

We believe risk management is a crucial element for further expansion of our Loan business. We therefore continually focus on improving our integrated risk management framework with processes for identifying, measuring, monitoring, reporting and mitigating key risks, including credit risk, appraisal risk, custodial risk, market risk and operational risk. We plan to continue to adapt our risk management procedures, to take account of trends we have identified. We believe that prudent risk management policies and development of tailored credit procedures will allow us to expand our Loan financing business without significantly increasing our non-performing assets. Since we plan to expand our geographic reach as well as our scale of operations, we intend to further develop and strengthen our technology platform to support our growth and improve the quality of our services. We are focused on improving our comprehensive knowledge base and customer profile and support systems, which in turn will assist us in the expansion of our business.

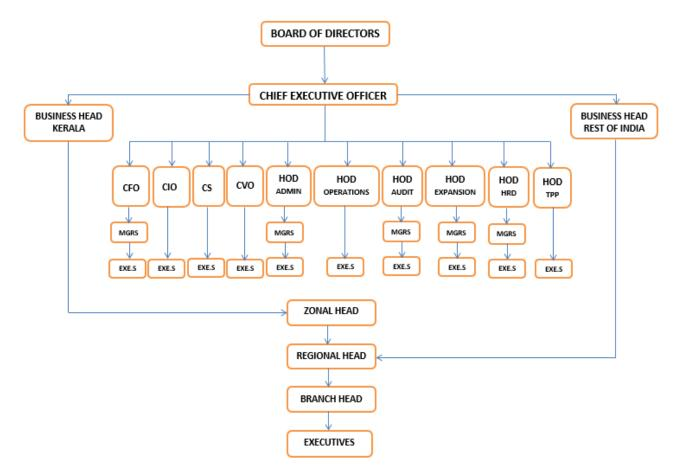
Description of our business line

We primarily operate four principal lines of business, namely gold loan business, micro, small and medium enterprises loan, personal loan and microfinance. The table below sets forth details in relation to our total credit exposure as of the dates indicated:

(₹ In lakhs) **Particulars** March 31, 2024 March 31, 2023 March 31, 2022 62,546.94 Gold loan 1,06,750.72 93,796.18 46,080.21 36,648.70 34,700.25 MSME loan Other loans Personal loan 1,191.77 1,197.27 Microfinance loan 19,264.89 14,395.87 8,850.80 Vehicle loan 0.45 1.46 Total AUM 1,72,095.82 1,46,032.97 1,07,296.72

CORPORATE STRUCTURE

The following chart presents the corporate structure of our Company:



Our Business Operations

Gold Loan

One of our primary business is disbursement of gold loans, which are typically small ticket loans collateralized by gold jewellery. For the financial years ended March 31, 2024, March 31,2023 and March 31,2022 the assets under management for gold loan was $\stackrel{?}{_{\sim}}$ 1,06,750.72 lakhs, $\stackrel{?}{_{\sim}}$ 93,796.18 lakhs and $\stackrel{?}{_{\sim}}$ 62,546.94 lakhs which represented 62.03%, 64.23% and 58.29% of our total assets under management. For the financial years ended March 31, 2024, March 31, 2023, and March 31, 2022, income from interest earned on our gold Loans constituted 69.81%, 64.60%, and 62.99%, respectively, of our total income.

Loan disbursement process

The principal form of collateral accepted by us is gold jewellery. The amount that we finance against the security of gold jewellery is typically based on the value of the jewellery. We value the gold jewellery brought by our Gold Loan customers based on our centralized policies and guidelines, including policy on interest rate fixation. We currently lend up to 75% of the value of the jewellery. We appraise the jewellery collateral solely based on the weight of its gold content, excluding weight and value of the stone studded in the jewellery. Our gold loans are therefore well collateralized because the actual value of the collateral in all cases are generally higher than our appraised value.

The amount we lend against an item and the total value of the collaterals we hold fluctuates according to the gold prices but not exceeding the LTV ratio as prescribed by RBI from time to time. However, an increase in gold price will not result automatically in an increase in our gold loan portfolio unless the per gram rate are revised by our corporate office. Similarly, since adequate margins are kept at the time of disbursement of loan, a decrease in the price of gold has little impact on our interest income. However, a sustained decrease in the market price of gold may decrease in the size of our subsequent loan portfolio and our interest income.

We rely on the disposition of collateral to recover the principal amount of an overdue gold loan and the interest due thereon. We also have recourse against the customer for the loan. Since the disbursement of loans is primarily based on the value of collateral, the customer's creditworthiness is not a factor in the loan decision. However, we comply with 'know your customer' norms adopted by the Board and require proof of identification and address proof. We also photograph customers with web-cameras installed in our branches.

All our gold loans have terms of up to 12 months. However, our customers have the option to redeem the loan at any time during the period of loan tenure. In the event that a loan is not repaid on time and after providing due notice to the customer, the unredeemed collateral is disposed of on behalf of the customer in satisfaction of the principal and all interest charges. In general, collateral is disposed of only when the recoverable amount is equal to or more than the realizable value of the collateral.

Loan appraisal process

Our gold loan approval process is generally linked with the appraisal of gold jewellery that serves as collateral, which takes only a few minutes. Each of our branches is staffed with persons who have been trained and have experience in appraising the gold content of jewellery. The appraisal process begins with weighing the jewellery using calibrated weighing machines. Jewellery is then subject to prescribed primary tests for the quality of gold, including stone tests and acid tests, followed by additional tests, if required, such as salt tests, sound tests, weight tests, pointed scratching tests, flexibility tests, color tests, smell tests, usability tests, magnifying glass tests and finishing tests. Once the jewellery passes these tests, loans are disbursed based on the rates per gram of gold approved by the corporate office.

Our customers are provided the option to accept loan disbursements in cash or by cheque, as permissible under RBI guidelines. At the time of disbursement, an undertaking is signed by the customer. It states the name and address of our Company's relevant branch office and the customer, a detailed description of the gold jewellery provided as collateral, the amount of the loan, the interest rate, the date of the loan, and other terms and conditions.

The pledged gold jewellery are separately packed by staff of the branch, and then placed in a polythene pouch with the relevant documents on the loan and the customer and stored in the safe or strong room of the branch. The safes and strong rooms in which the gold jewellery is kept are built as per industry standards and practices. The strong rooms are vaults with reinforced concrete cement structures. Currently, almost all of our branches are using strong rooms or safe vaults.

We monitor our loan accounts and recovery of dues on an ongoing basis. Once a loan is fully repaid, the pledged gold jewellery is returned to the customer. When a customer does not repay a loan on or before its maturity, we initiate the recovery process and dispose of the collateral to satisfy the amount owed to us, including both the principal and the accrued interests. Before starting the recovery process, we inform the customer through registered letters or legal notices.

When a loan is repaid, we give the customer an option to pledge the security again and obtain another loan. The procedure of re-pledging entails the same procedure as that of a pledge and is accompanied by the same mode of documentation that a pledge entails. If the loan is not repaid when the loan falls due, we are able to sell the gold collateral in satisfaction of the amount due to us. We also reserve the right to sell the collateral even before a loan becomes past due in the event the market value of the underlying collateral is less than amounts outstanding on the loan, after serving notice to the customer.

Micro, small and medium enterprises loan ("MSME and Other Loans"):

Currently, we offer business loans to the micro, small and medium enterprises segment for a tenor of up to 40 months. Our target customers in the micro, small and medium enterprises segment typically comprises self-employed professionals, wholesale and retail dealers, merchants, small and medium scale manufacturing concerns etc. Our MSME Loan segment is typically customized to suit the requirements of our customers after having assessed and understood their business model. We provide personal loan to our existing and new customers. Our officials reach out directly to our personal loan customers and visit them at their doorstep to carry out loan origination and credit evaluation, so as to ensure speedy processing of loans. We target customer segments who do not have easy access to bank or other modes of financing for immediate short or medium term funding

requirements, within reasonable time. The average tenor for such loans is typically up to 20 months. For the financial years ended March 31, 2024, March 31,2023 and March 31,2022 the assets under management for MSME loans and other loans was ₹46,080.21 lakhs, ₹37,840.92 lakhs and ₹35,898.97 lakhs which represented 26.78%, 25.91% and 33.46% of our total assets under management.

We believe that the MSME Loan segment is still under banked to a large extent and barring certain public financial institutions and public sector banks, lending in this sector has traditionally been addressed by the unorganized players in most regions in India. Accordingly, we see a significant opportunity for our Company to expand our customer base in MSME segment.

Microfinance

In the Fiscal 2017, we have introduced microfinance operations entail providing micro credit lending to our women customers who are predominantly located in rural and semi-urban areas and the purpose of loans sanctioned to them is mainly for utilisation in small businesses or for other income generating activities but not for personal consumption. Primarily, we utilise a clustered group lending model to provide unsecured loans to our customers. This model relies on a form of 'social collateral' and ensures credit discipline through peer support within the group. This model presupposes our members being prudent in conducting their financial affairs and prompt in repaying their outstanding borrowings.

We provide microfinance loans up to $\stackrel{?}{_{\sim}}$ 0.50 lakhs each to a group of 10-15 women customers for their business needs. A customer is eligible for a subsequent cycle of the loan if their track record of repayment is good and meets certain other requirements relating to their conduct within the group. In addition, we also extend midterm loans to certain eligible microfinance customers, based on their requirements. All our microfinance loans are offered at fixed interest rates, with principal and interest typically payable in weekly instalments. Interest rates for our microfinance product offerings are a function of our operating and funding costs, in particular our personnel and administrative costs, as well as the RBI limits on microfinance loan interest rates. For the financial years ended March 31, 2024, March 31,2023 and March 31,2022, the assets under management for microfinance loans were $\stackrel{?}{\sim}$ 19,264.89 lakhs, $\stackrel{?}{\sim}$ 14,395.87 lakhs and $\stackrel{?}{\sim}$ 8,850.80 lakhs which represented 11.19%,9.86% and 8.25% of our total assets under management.

Interest Rate Model

All of our loans (a) are offered at fixed or variable interest rates, and (b) have principal and interest payable in weekly, fortnightly or monthly instalments and sometimes the loans are repaid at one go. The interest rates we charge our borrowers are principally based on our operating and funding costs, particularly our personnel and administrative costs, which we believe are significantly higher than those of most commercial banks and traditional non-banking finance companies. We have in the past progressively reduced the interest rates we charge to our borrowers whenever our costs have reduced, either as a result of economies of scale or lowered funding costs. We may continue to reduce our interest rates in the future as we achieve such economies of scale in other markets or further economies of scale in existing regions.

Loan Evaluation, Credit Appraisal and Disbursement

Loan evaluation

Due to our customer profile, in addition to a credit evaluation of the borrower, we rely on guarantor arrangements, the availability of security, referrals from existing relationships and close client relationships in order to manage our asset quality. All customer origination and evaluation, loan disbursement, loan administration and monitoring as well as loan recovery processes are carried out by our executives at each branch, who are responsible for (i) loan origination, (ii) credit evaluation, (iii) pre-lending field investigations and (iv) post lending credit appraisal. The team of officials responsible for origination of a loan is also responsible for the timely servicing of loans, recoveries, and monitoring performance of each loan from origination to closure of the loan. We offer incentivized salary structures to such officials where their incentives are directly linked to recovery of instalments of the principal amount and interest on the loans. We do not utilize or engage direct selling or other marketing and distribution agents or appraisers to carry out these processes. We follow certain procedures for the evaluation of the creditworthiness of potential borrowers. Our credit appraisal process is as follows:

When a customer is identified and the requisite information for a financing proposal is received, a branch manager or our branch executive personally visits such customer at their homes and/or place of business to assess the loan requirements and creditworthiness of such customer. We also require an applicant to provide appropriate references from existing or former customers. The proposal form requires the customer to provide information on the age, address, employment details and annual income of the customer, as well as information on outstanding loans.

Credit Appraisal

We undertake various credit control checks, diligence and field investigations on a prospective customer which inter-alia includes an internal data de-duplication check, CIBIL database check, fraud verification, asset verification and valuation, trade credit reference checks and other legal and technical verification procedures which also includes detailed analysis of financial statements, bank statements and other documents put together constitute the credit file for all customers. From time to time, our management lays down loan approval parameters which are linked to the value of the underlying security and/or collateral. The borrower is charged prepayment charges in the event of termination of the loan by prepayment. Security received from the borrower, including unutilized post-dated cheques, if any, is released on repayment of all dues or on collection of the entire outstanding loan amount, provided no other existing right or lien for any other claim exists against the borrower. After having completed our internal verification procedures all documents submitted by the prospective customer are checked and verified as required and any discrepancies and/or gaps in such documentation are highlighted and sent to the prospective customer for corrections, explanations and resubmissions as required.

The files provided are at length reviewed by the credit managers for evaluation using credit evaluation tool. Based on the document review the credit managers conduct personal discussions with the customers at their workplace. The discussion is intended to gather information about the business model of the customer, his positioning in the value chain, dependence of suppliers and/or customers and to ascertain any business risks like export dependence, raw-material supplies, etc. which might adversely impact the business cash flows and hence diminish repayment capacity. Based on the all the information gathered, and assessment of customer's business risks, debt servicing ability and collateral risks, the credit manager puts the transaction proposal to appropriate approving committee in the hierarchy for decision.

Approval and Disbursement Process

Once the credit history, credentials, information and documents have been submitted by the prospective customer and verified to our satisfaction, the applications are approved at the appropriate credit approval level.

There are four progressive levels of approvals which a proposal can be put to which are based on loan product, loan amount and identified risks. All proposals require minimum of two approvals and up to four approvals for larger ticker size loans. For gold loan, the branch manager is authorized to approve a loan if the proposal meets the criteria established for the approval of a loan. For MSME loan, personal loan and microfinance, our corporate office is authorised to provide final approval in consultation with the branch. The applicant is intimated of the outcome of the approval process, as well as the amount of loan approved, the terms and conditions of such financing, including the rate of interest (annualized) and the application of such interest during the tenure of the loan. With due sanctioning of the loan, we execute agreements in connection with the loan and creation of security in relation thereto, if any, with the customer. Margin money and other charges, if any, are collected prior to loan disbursements. The disbursing officer retains evidence of the applicant's acceptance of the terms and conditions of the loan as part of the loan documentation.

Prior to the loan disbursement, our concerned officer ensures that a Know Your Customer, ("KYC"), checklist is completed by the applicant. The concerned officer verifies such information provided and includes the records in the relevant loan file. The officer is also required to ensure that the contents of the loan documents are explained in detail to the customer either in English or in the local language of the customer. The customer is provided with a copy of the loan documents executed by him. Further although our customers have the option of making payments by cash or cheque, we may require the applicant to submit post-dated cheques covering an initial period prior to any loan disbursement.

Loan administration and monitoring

The customer (and guarantor, if any) execute(s) the security creation documents and the loan agreement setting out the terms of the loan. A loan repayment schedule is attached as a schedule to the loan agreement, which generally sets out periodical repayment terms. Repayments are made in periodical instalments. Loans disbursed are recovered from the customer in accordance with the loan terms and conditions agreed with the customer. We track loan repayment schedules of our customers on a monthly basis, based on the outstanding tenure of the loans, the number of instalments due and defaults committed, if any. This data is analysed based on the loans disbursed and location of the customer. All recovery of amounts due on loans is managed internally by us. We ensure complete focus on all stages of the collections process. We monitor the completeness of documentation, creation of security etc. through regular visits to the business outlets by our regional as well as corporate office executives and internal auditors. All customer accounts are reviewed on a regular basis.

We monitor the completeness of documentation, creation of security etc. through regular visits to our branches by the regional as well as corporate office executives and internal auditors. All borrower accounts are reviewed at least once a year, with a higher frequency of reviews for the larger exposures and delinquent borrowers. The branch managers review collections regularly and personally contact borrowers that have defaulted on their loan payments. Branch managers are assisted by the officers responsible for loan origination, who are also responsible for the collection of instalments from each borrower serviced by them. We believe that close monitoring of debt servicing efficiency enables us to maintain high recovery ratios.

Collection and Recovery

We believe that our loan recovery procedure is particularly well-suited to our target market for each of our products. The entire collection operation is administered in-house through our branch officials and we do not outsource loan recovery and collection operations. In case of default, the reasons for the default are identified by the officer responsible for each loan and appropriate action is initiated, such as requiring partial repayment and/or seeking additional guarantees or collateral.

In the event of a default on three loan instalments, the relevant officer is required to make a personal visit to the borrower to determine the gravity of the loan recovery problem. We may initiate the process for repossession of the underlying asset and/or enforcement of the charge if required. Our officers are trained to repossess assets and/or enforce the security interest and no external agency is involved in such processes. Repossessed assets are held at designated secured facilities for eventual disposal. The notice to the customer specifies the outstanding amount to be paid within a specified period, failing which the asset may be disposed of and/or the charge enforced. In the event there is a short fall in the recovery of the outstanding amount from enforcement of the charge, legal proceedings against the customer may be initiated.

Branch Network

As on March 31, 2024 we had 670 branches in the states of Kerala, Karnataka, Tamil Nadu, Telangana, Andhra Pradesh and Maharashtra. We propose to target establishing our operations through new branch network in cities and towns where we historically had relatively limited operations. We typically introduce our products in a particular location only after having evaluated the regional market and the demand for each individual product. Currently, not all of our branch offer our full range of products. As a part of our strategy we target to gradually introduce our entire range of product offerings at each of our existing branch network.

A typical our branch comprises 3 to 6 employees, including the branch manager. The branch details of our company during the financial years ended March 31, 2024, March 31, 2023 and March 31, 2022 is as given below:

States	As at March 31, 2024	As at March 31, 2023	As at March 31, 2022
Kerala	327	338	306
Karnataka	133	133	63
Tamil Nadu	125	125	41
Telangana	44	43	16
Andhra Pradesh	34	33	0
Maharashtra	7	6	0

States	As at March 31, 2024	As at March 31, 2023	As at March 31, 2022
Total	670	678	426

Marketing, Sales and Customer Care

Our Company undertakes publicity through media, both print and electronic to increase the visibility of our brand. Our media plan ensures the visibility and reach of our KLM brand within the desired budget. These advertisements are carried out across various states wherever our Company has presence. This helps individual branches to target the public and thereby generate business from the locality. For the financial years ended March 31, 2024, March 31, 2023, and March 31, 2022, our total advertisement expenditure was ₹ 268.91 lakhs, ₹ 184.31 lakhs, and ₹ 511.81 lakhs, respectively.

Risk Management

Risk management forms an integral part of our business as we are exposed to various risks relating to the Loan business. The objective of our risk management systems is to review the operations of the organization followed by identifying potential threats to the organization and the likelihood of their occurrence, and then taking appropriate actions to address the most likely threats and to provide a framework that enables future activities to take place in a consistent & controlled manner and to improve the decision making, planning and prioritization by comprehensive and structured understanding of business activities, volatility and opportunities/ threats. Our Risk Management Committee assists the Board in addressing various risk such as operational risk, credit risk, liquidity risk, interest rate risk compliance risk, strategic risk.

Asset and Liability Management ("ALM")

Our business operations require steady flow of working capital and hence managing the day to day liquidity becomes a critical function. The ALM, amongst other functions, is concerned with risk management, providing a comprehensive as well as a dynamic framework for measuring, monitoring and managing liquidity, market risk and interest rate risk. The ALM ensures proper balance of assets and liabilities of the company as per guidelines issued by Reserve Bank of India from time to time. The ALM also computes and monitors monitor periodically the maturity pattern of the various liabilities and assets of the company.

Credit Risk

Credit risk is the possibility of loss due to the failure of any counterparty abiding by the terms and conditions of any financial contract with us. We aim to reduce the aforesaid credit risk through a rigorous loan approval and collateral appraisal process, as well as a strong NPA monitoring and collection strategy. Our Company has established separate department for customer relation to ensure the quality of customers acquired. Team of Credit Manager, Branch Manager and Customer Relation Executive is responsible for customer acquisition, maintenance, follow up, credit recovery etc. Before each disbursement the aforesaid team carries out proper check on customer's identity through KYC documentation, customer visit, back ground verification etc. The loan application is processed only after the approval of Credit Manager who approves the customer upon physically verifying the customer's address and documents provided.

Operational Risk

Operational risk is broadly defined as the risk of direct or indirect loss due to the failure of systems, people or processes, or due to certain other external events. We have instituted a series of checks and balances, including an operating manual, and both internal and external audit reviews. Although we disburse loans in a relatively short period of time, we have clearly defined appraisal methods as well as KYC compliance procedures in place to mitigate operational risks. Any loss on account of failure by employees to comply with defined appraisal mechanism is recovered out of their variable incentive. We also have detailed guidelines on movement and security measures of cash or gold. We are in the process of completing the installation of a centralised software which automates inter branch transactions, enabling branches to be monitored centrally and thus reducing the risk of un-reconciled entries. In addition, we are in the process of installing surveillance cameras across our various branches, and subscribe to insurance to cover employee theft or fraud and burglary. Our internal audit department and our centralised monitoring systems assist in the management of operational risk.

We regularly conduct internal audit at all the branches of the Company on a concurrent basis by a team of internal auditors. Internal audit team identifies and resolves failure in procedure implementation, identifying manipulations, malpractices, fraud, security issues etc. Internal auditor conducts regular checking ensures that all branch activities are carried out as per norms/procedures as mentioned in the operational policy. All our branches are reviewed monthly and were ranked based on their performance. The scope of these audits is reviewed periodically and modified to keep pace with a dynamic business environment.

Financial Risk

Our business is cash intensive and requires substantial funds, on an on-going basis to finance the loan portfolio and to grow it. Any disruption in the funding sources might have an adverse effect on our liquidity and financial condition. Our Company is proactively pursuing a system of identifying and accessing newer and cheaper sources of funds, to finance the loan book and to grow the business. Our Asset Liability Committee meets regularly and reviews the liquidity position of our Company and ensures availability of sufficient funding in advance.

Market Risk

Market risk refers to potential losses arising from the movement in market values of interest rates in our business. The objective of market risk management is to avoid excessive exposure of our earnings to loss. The majority of our borrowings, and all the loans we make, are at fixed rates of interest. Thus, presently, our interest rate risk is minimal.

Internal Audit Department

Our internal audit department assists in the management of operational risk using our centralised monitoring systems. Separate divisions of our internal audit department are in place to handle the audit of the departments of the corporate office and those of the branch offices. The audits of our branches are divided into two categories: (i) Audit and (ii) Inspection. Branch audit is carried out quarterly with the focus on the verification of documents, accounts, performance and compliance. In addition, an incremental high value loan check is carried out by regional managers as part of their periodical branch inspection.

Risk Management Audit

Our branch auditors also carry out a system driven risk audit on certain identified key risk parameters. These are keyed into the system and alerts are sent to branch controllers and top management in case the risk weight given under a specific parameter goes beyond the prefixed tolerance levels. In all such cases, the concerned branches are inspected by the branch controllers or top management personnel depending on the severity of risk and immediate remedial actions are initiated.

ALM Management Policy

The Asset - Liability Committee (ALCO) is responsible for ensuring adherence to the limits set by the Board as well as for deciding the business strategy of our Company (on the assets and liabilities sides) in line with our Company's budget and decided risk management objectives.

The business and risk management strategy of our Company will ensure that our Company operates within the limits/parameters set by the Board. The business issues that an ALCO would consider, inter alia, includes product pricing, desired maturity profile and mix of the incremental assets and liabilities, prevailing interest rates offered by other peer NBFCs for the similar services/product, etc. In addition to monitoring the risk levels of our Company, the ALCO reviews the results of and progress in implementation of the decisions made in the previous meetings. The ALCO would also articulate the current interest rate view of our Company and base its decisions for future business strategy on this view.

The frequency of holding ALCO meetings is quarterly.

Liquidity Risk Management

Liquidity risk is the non-availability of cash to pay a liability that falls due. A company deemed to be financially sound if it is in a position to carry on its business smoothly and meet all the obligations – both long term as well as short term – without strain. Liquidity Risk arises largely due to maturity mismatch associated with assets and liabilities of the Company. Liquidity risk stems from the inability of the Company to fund increase in assets, manage unplanned changes in funding sources and meet financial commitments when required. Our Company has implemented liquidity management policy for reducing the risk relating to liquidity issues.

The major funding source for the Company is by way of equity share, capital, debentures and subordinated debts. Though these are external sources of funds the Company is exposed to following risks:

- Interest Rate risk arises because of increase in cost of funds due to an overall increase in the interest rates
 economy.
- Asset-Liability Mismatch can lead to severe liquidity shortfall and result in significantly higher costs of funds.
- A high degree of leverage risk can severely impact the liquidity profile of the Company and lead to default in meeting its liabilities.

Company has implemented liquidity management policy for reducing the risk relating to liquidity issues. Currently the policies relating to liquidity are as follows:

- The Company is maintaining high capital adequacy ratio over and above limits prescribed by regulators.
- The Company ensures to keep liquidity to cover unexpected repayment obligation.
- Promoting fund infusion by way of Non-Convertible debentures and subordinated debts so that due date for interest and maturity can be pre known.
- Funding from long terms sources and lending as short term loans.
- Reducing the percentage of unsecured lending so that repayment up to a level is not affected.

Interest Rate Risk (IRR)

Interest rate risk is the risk where changes in the market interest rates might adversely affect an NBFC's financial condition. The changes in the interest rates affect the NBFCs in a larger way. The immediate impact of changes in the interest rates is on NBFCs earnings by changing its Net Interest Income. The interest rate risks are viewed from earning perspective and economic value perspective, respectively. It is the intention of the RBI to move over to the modern techniques of Interest Rate Risk Measurement like Duration Gap Analysis, Simulation and Value at Risk over time when NBFCs acquire sufficient expertise and sophistication in acquiring and handling MIS.

Over the last several years, the Government of India has substantially deregulated the financial sector. As a result, interest rates are now primarily determined by the market, which has increased the interest rate risk exposure.

Our results of operations are substantially dependent upon the level of our net interest margins. Interest rates are sensitive to many factors beyond our control, including the RBI's monetary policies, domestic and international economic and political conditions and other factors. Rise in inflation, and consequent changes in the bank rates, repo rates and reserve repo rates by the RBI has led to an increase in interest rates on loans provided by banks and financial institutions.

Compliance Risk

We are regulated principally by and have reporting obligations to the RBI. We are also subject to the corporate, taxation and other laws in effect in India. The regulatory and legal framework governing us may continue to change as India's economy and commercial and financial markets evolve. We ensure compliance with regulatory and statutory requirements. We have dedicated departments working together for monitoring, review and compliance of the applicable provisions reporting to Board of Directors.

Asset Classification

Non-performing Assets (NPA)

Based on the RBI Scale Based Master Directions, the norms for asset classification, details of the classification of our gross NPAs for significant classes of our assets for the financial years ending on March 31, 2024, March 31, 2023, and March 31, 2022, are as furnished below:

(₹ in lakh)

Asset Type	March 31, 2024^	March 31, 2023^	March 31, 2022^
Standard	169,342.67	1,43,340.83	1,03,004.17
Sub-standard	1,108.55	993.95	1,470.50
Doubtful	1,644.60	1,698.18	2,822.03
Loss	=	-	=
Gross NPA	2,753.15	2,692.14	4,292.53
Total Loans & Advances	1,72,095.82	1,46,032.97	1,07,296.71
Gross NPA % of Total	1.60%	1.84%	4.00%
Loans & Advances			
Less Provisions	1,604.43	1,501.58	1,394.05
Net NPA	1,148.72	1,190.55	2,898.48
Net NPA % of Total Loans	0.67%	0.82%	2.70%
& Advances			

[^]based on Audited Ind AS Financial Statements.

Secured loans are classified or provided for, as per management estimates, subject to the minimum provision required as per RBI SI Master Directions.

NPA Management Policy

Our Company has put in place NPA Policy. Every NBFC is required to have a policy in accordance with RBI guidelines for managing the Non-performing assets of the Company. The Board of Directors of every NBFC granting loans shall frame a policy for the company and implement the same in term of RBI Circular no. DNBS. 157/CGM(CSM)-2002 dated April 12, 2002.

As per the circular NPA policy of the Company shall, inter alia, stipulate the following:

- a. A cut off date within which the repayment of demand or call loan shall be demanded or called up;
- b. The sanctioning authority shall, record specific reasons in writing at the time of sanctioning demand or call loan, if the cut off date from demanding or calling up such loan is stipulated beyond a period of one year from the date of sanction:
- c. The rate of interest which shall be payable on such loans;
- d. Interest on such loans, as stipulated shall be payable either at monthly or quarterly rests;
- e. The sanctioning authority shall record specific reasons in writing at the time of sanctioning;
- f. A cut off date for review of performance of the loan, not exceeding six months commencing from the date of sanction;
- g. Such demand or call loans shall not be renewed unless the periodical review has shown satisfactory compliance with the terms of sanction.

A demand or call loan, which remained overdue for six months from the date of demand or call or on which interest amount remained past due for a period of six months, will be considered as non-performing (NPA) loan and suitable provisions as envisaged by RBI from time to time is provided for by the Company.

Normal tenor of a gold loan can be up to a period of 12 months from the date of advance. Interest is payable at the time of maturity date. To be categorised as NPA, the loan shall have remained overdue (inclusive of unpaid interest), for a period of six months or more or on which interest amount remained overdue for a period of six months or more from the due date. Effectively, a gold loan qualifies to be categorised as NPA from the 19th month, when it remains un paid or interest has not been serviced for 18 months from the date of advance or for 6 months

[#] based on Audited Standalone Ind AS Financial Statements.

from the due date. In the case of non-repayment, i.e., within a period of nine or 12 months, as applicable, from the date of pledging, the asset will be disposed of by our Company after the expiry of either nine or twelve months and 15 days of grace, by sale through public auction. Our Company may also consider settlement of loan dues by way of concessions in interest as a one –time settlement on a case to case basis only with the approval of corporate office.

The auction procedure shall be transparent. And prior notice will be given to customer by registered post/courier informing about the auction. The auction shall be announced to the public by issuing advertisements in at least two newspapers, two in vernacular language describing the date of auction, venue of auction, and the details of gold etc. Auction will be conducted by an approved auctioneer appointed by our Company. The Company will provide full list of articles to be auctioned, the auction proceeds should be credited to the company's account within a maximum period of 30 days from the date of auctions, the auctioneer and the Company will enter into a written agreement for conducting the auction. The auctioneers tenure will be one year with reappointment every year and the fees payable is pre-fixed subject to a ceiling 5% of the auction proceeds. Our Company or its promoters concerns will not participate in the auction.

Capital Adequacy Ratio

As per the Master Directions, every NBFC-ND-SI including us are subject to capital adequacy requirements. Currently, we are required to maintain a minimum capital ratio consisting of Tier I and Tier II capital which shall not be less than 15% of its aggregate risk weighted assets on balance sheet and of risk adjusted value of off balance sheet items. Also, the total of Tier II capital, at any point of time, shall not exceed one hundred percent of Tier I capital. Additionally, we are required to transfer up to 20% of our net profit to a reserve fund and make provisions for NPAs. We had a capital adequacy ratio of 23.62 %, 25.27%, and 20.95% on March 31, 2024, March 31, 2023, and March 31, 2022, respectively. We have satisfied the minimum capital adequacy ratios prescribed by the RBI for the financial years ended March 31, 2024, March 31, 2023, and March 31, 2022.

Technology

We use information technology as a strategic tool for our business operations to improve our overall productivity and efficiency. We believe that through our information systems which are currently in place, we are able to manage our operations efficiently, market effectively to our target customers, and effectively monitor and control risks. We believe that this system has improved customer service by reducing transaction time and has allowed us to manage loan collection efforts better and to comply with regulatory record-keeping and reporting requirements. All our branches are computerised. A need was felt for a centralised IT platform for our continued aggressive growth along with risk management. Accordingly, we have implemented centralised IT platform and are streamlining the past records to improve the operational efficiency. Further, our Company has implemented the ERP system across all branches from February 29, 2020.

Our Company has also constituted an Information Technology Strategy Committee to direct and manage information security governance for our Company's enterprise. Information Technology Strategy Committee is responsible for policy maintenance activities including reviews and revisions and for monitoring compliance with Information Technology Policy ("IT Policy") approved by the Information Technology Strategy Committee and to assist in the enforcement of the IT Policy. The Information Technology Strategy Committee also conducts annual risk assessments in order to determine the level of security risk and the efficacy of security controls within the Company.

Our Borrowings and Credit Ratings

Source of funding

We have expanded our sources of funds in order to reduce our funding costs, protect interest margins and maintain a diverse funding portfolio. This will enable us to achieve funding stability and liquidity. We have depended on issuance of equity shares & secured non-convertible debentures through private placement & public issues and subordinate debt as primary source of funding.

Please refer to sections titled "Financial Statements" and "Financial Indebtedness" on pages 133 and 135.

Credit Ratings:

Credit Rating Agencies	Instrument	Date	Ratings	Rated amount in ₹ lakhs
Acuité Ratings	Proposed Issue of	Rating letter	ACUITE BBB	₹ 15,000 Lakhs
& Research	Non-Convertible	dated June 11,		
Limited	Debentures	2024		
India Ratings &	Proposed Issue of	Rating letter	IND BBB-/Stable	₹ 15,000 Lakhs
Research	Non-Convertible	dated April 08,		
Private Limited	Debentures	2024		

Security threats and measures taken to mitigate them

The principal security risks to our operations are robbery and employee theft or fraud. We have extensive security and surveillance systems to counter external security threats. To mitigate internal threats, we undertake careful pre-employment screening, including obtaining references before appointment. We have also installed surveillance cameras across our branches to protect against robbery, all branch employees work behind wooden, glass and steel counters, and the back office, strong room/safe and computer areas are locked and closed to customers. We also keep the pledged gold in joint custody stored securely in strong rooms. Since we handle high volumes of cash and gold jewellery at our locations, daily monitoring, spot audits and immediate responses to irregularities are critical to our operations. We have an internal auditing program that includes unannounced branch audits and cash counts at randomly selected branches.

Competition

We face competition from banks, NBFCs and other unregulated/unorganised money lenders. Our Board believes that we can achieve economies of scale and increased operating efficiencies by increasing the number of branches under operation and proven operating methods. We believe that the primary elements of competition are the quality of customer service and relationship management, branch location and the ability to lend competitive amounts at competitive rates. In addition, we believe the ability to compete effectively will be based increasingly on strong management, regional market focus, automated management information systems and access to capital.

Insurance

We believe that we maintain all material insurance policies that are customary for companies operating in similar businesses. These include a money insurance policy in respect of cash-in-safe and in-transit. We also maintain insurance coverage against losses occasioned by burglary for the gold and cash-in-safe.

Property

Our registered office is at Door No. 8-13, Plot No. 39, First Floor, Ashoka Complex, Above Indian Bank, Mythripuram Colony, Gayathrinagar X Road, Vaishalinagar P.O., Hyderabad, Telangana - 500 079. Our corporate office is at KLM Grand Estate, Bypass Road, Edappally, Ernakulam, Kerala-682024. As at March 31, 2024, we had 670 branches. We enter into lease and/or leave and license agreements in connection with the premises required for our business outlet. Except our branch located in Kothamangalam, Kerala, and our Corporate Office, all of our branches, registered office are located on leased premises.

Intellectual Property

Our corporate logo "KLM AXIVA" and trade name are registered with the Trade Marks Registry under class 36 and received a Certificate of Registration of Trademark bearing number 3270689 dated March 30, 2017. Additionally,

we have also registered the logo for 'KLM Axiva Finvest' with the Trade Marks Registry under class 36 and received Certificate of Registration of Trademark bearing number 3899321 on January 26, 2019.

Human Resource

As of March 31, 2024, we have 2,455 full-time employees. In addition, we have temporary sales, marketing and recovery personnel who work on a commission basis. We adhere to a policy of nurturing dedicated talent by conducting regular training programmes. We provide training to our employees both as a commitment to their career development and also to ensure quality service to our customers. These trainings are conducted on joining as part of employee initiation and include additional on-the-job trainings.

HISTORY AND CERTAIN OTHER CORPORATE MATTERS

Our Company was incorporated on April 28, 1997, as 'Needs Finvest Limited', a public limited company under the Companies Act, 1956 with a certificate of incorporation issued by the Registrar of Companies, Andhra Pradesh at Hyderabad. Our Company also obtained the certificate of commencement of business dated May 6, 1997 from the Registrar of Companies, Andhra Pradesh at Hyderabad. The name of our Company was changed to 'KLM Axiva Finvest Limited' pursuant to a resolution passed by the shareholders of our Company at the EGM held on January 25, 2016 and a fresh certificate of incorporation dated February 29, 2016 issued by the RoC. The Corporate Identity Number of our Company is U65910TG1997PLC026983.

Our Company had originally obtained a Certificate of Registration in the name of Needs Finvest Limited dated December 30, 1997 bearing registration no. 09.00006 issued by the RBI to commence the business of non-banking financial institution without accepting public deposits subject to the conditions mentioned in the Certificate of Registration under Section 45 IA of the RBI Act. Subsequently, the name of our Company was changed to KLM Axiva Finvest Limited and we had obtained fresh Certificate of Registration dated March 15, 2016 bearing registration no. 09.00006 from RBI.

Our erstwhile Promoter Princy Josekutty has disassociated herself from the Company with effect from June 18, 2021 and had transferred 47,000 Equity Shares to Shibu Theckumpurath Varghese.

As on date of this Draft Prospectus, list of our Group Companies are as follows:

- 1. KLM Tiana Gold & Diamonds Private Limited;
- 2. Carbomix Polymers (India) Private Limited
- 3. Payyoli Granites Private Limited; and
- 4. Ente Naadu Nidhi Limited.

Registered office of our Company

The registered office of our Company is located at Door No. 8-13, Plot No. 39, First Floor, Ashoka Complex, Above Indian Bank, Mythripuram Colony, Gayathrinagar X Road, Vaishalinagar P.O., Hyderabad, Telangana – 500 079.

Change in Registered Office of our Company

Date	Details of registered office	Reason for Change
At Incorporation	Flat No.12, 3 rd Floor, Krishna Complex, D. No. 4-	-
	1-938, Tilak Road, Abids, Hyderabad – 500001	
April 8, 2009	D.No.3-4-186, Tobacco Bazar, Lane Behind	For effective and efficient business
	Mahankali Temple, Secunderabad, Telangana -	
	500003	
January 22, 2017	Subodh Business Centre, 408, Malik Chambers,	For effective and efficient business
	Hyderguda, Hyderabad, Telengana – 500029	
August 31, 2020	Door No. 3-3-408/1, First Floor, RTC Colony,	For administrative and operational
	Opposite SBI Bank, LB Nagar, Mansoorabad,	convenience
	Rangareddi, Hyderabad - 500 074, Telangana,	
	India	
August 13, 2022	Door No. 8-13, Plot No. 39, First Floor, Ashoka	For administrative and operational
	Complex, Above Indian Bank, Mythripuram	convenience
	Colony, Gayathrinagar X Road, Vaishalinagar	
	P.O., Hyderabad, Telangana-500 079	

Change in Corporate Office of our Company

Date	Details of corporate office	Reason for Change
May 14, 2024	KLM Grand Estate, Bypass Road, Edappally,	For administrative and operational
	Ernakulam, Kerala-682024	convenience

Main objects of our Company

The main objects of our Company as contained in our Memorandum of Association are:

- 1. To carry on and undertake the business of finance, whether by making loans or advances or otherwise, gold loan, hire purchase, leasing and to finance lease operations of all kinds, purchasing, selling, hiring or letting on hire all kinds of Plant and Machinery and equipment that the Company may think fit to any Company, body corporate, firm, society, trust, association or individual and to assist in financing of all and every kind and description of hire purchase or deferred payment or similar transactions and to subsidise, finance or assist in subsidising or financing the sale and maintenance of any goods, articles or commodities of all and every kind and description upon any terms whatsoever and for the purpose to purchase or otherwise deal in all forms of immovable and movable property including lands and buildings, plant and machinery, equipment, ships, aircrafts, automobiles, such as motor vehicles, motor cars, two wheelers, computers, and all consumer, commercial and industrial items and to lease or otherwise deal with them in any manner whatsoever including resale thereof, regardless of whether the property purchased and leased be new and/ or used to carry on finance against shares, securities and any other valuable articles.
- 2. To invest, lend, advance, deposit or deal with the money belonging to, entrusted to or at the disposal or Company, or to give credit to any Company, Companies, Firms or persons, and in particular to the customers of the Company, with or without security and on such terms as may seem expedient and to give guarantees or securities for any such persons, firms, or Companies.
- 3. To subscribe, purchase, acquire, hold, sell, invest, dispose off or otherwise deal, for self and on behalf of others in shares, stocks, debentures, bonds, units, mortgages, obligations and securities issued to or guaranteed by Company or Mutual Fund and Government, Trust, Municipal. Local or other authority, and to invest by original subscription, syndicate participation, tender, purchase or otherwise out of the funds of the Company obtained either by subscription of capital, borrowings or by receipt of income from any trust which may be discretionary or otherwise or by gift of money received by the company from any person and also to invest in Badia finance and fiancé against shares and securities.
- 4. To become a corporate member of Stock Exchange, Security Exchange, OTC Exchange, any other recognized stock exchanges with trading privileges and to act as brokers and dealers for shares, securities, stocks, financial instruments, bonds, debentures, foreign exchanges and render consultancy services to their clientele whether in India and in abroad for investment in shares, debentures, bonds and all kinds of securities and to act as underwriters, issue managers, Lead Managers, Co-Managers, Portfolio Managers for all public issues including euro issues or otherwise.
- 5. To carry on the business as full-fledged money changers subject to the rules and regulations prescribed in this behalf by the Reserve Bank of India, from time to time.
- 6. To carry on the business of sub-agency of Money Transfer Companies, to solicit and procure Insurance Business, such as Life, General and Health Insurance as a Corporate Agent /Sub Agent.

Key milestones and major events

Financial year	Particulars	
2012-2013	Present management acquired KLM Axiva Finvest Limited formerly known as Needs	
	Finvest Limited and got permission for management change from RBI in 2013	
2015-2016	Company extended the area of business to states of Tamil Nadu and Karnataka	
2016-2017	Company raised fund through issue of non-convertible debentures through private	
	placements and issue of subordinated debts	
2017-2018	Our Company had started a Microfinance division in September 2017.	
2019-2020	Our Company, by virtue of our total assets exceeding ₹ 50,000 lakhs, became a	
	systemically important non-deposit taking NBFC with effect from March 9, 2020. Further	

RBI, on October 16, 2020, intimated our Company that it will fall under the category of Non-Banking Financial Company - Systemically Important Non-Deposit Taking company.

Key Agreements

Share purchase agreement dated March 9, 2013 entered into amongst Varalakshmi Kanapala, Satyanarayana Konapala, Konapala Rajasekhar, Balla Ramalingeswara Rao, Uppu Nagaratnam, K V L Narayana, Vatti Satyavathi, Vatti Arjuna Rao and Sri Lakshmi K (collectively referred as "Sellers"), Biji Shibu, Jijo M Varghese, Simi Gijo, Princy Josekutty, Ann Jose, Bindu Peeyus, Chinnamma Kuriakose, John J Pullan and Aleyamma Varghese (collectively referred as "Purchasers"), and our Company.

Our Company, Sellers and Purchasers entered into a share purchase agreement dated March 9, 2013 ("SPA"), pursuant to which Sellers agreed to sell and Purchasers agreed to purchase, 100% of the issued and paid up equity share capital of the Company. The consideration of ₹85,34,588 (Rupees Eighty Five Lakhs Thirty Four Thousands Five Hundred and Eighty Eight only) was discharged by the Purchasers for transfer of 758,300 Equity Shares of our Company at a price of ₹11.25 per Equity Shares.

Holding Company

Our Company does not have a holding company.

Subsidiary

As on the date of this Draft Prospectus, our Company does not have a subsidiary.

OUR MANAGEMENT

In compliance with the Companies Act, 2013, our Company requires us to have not less than three Directors and not more than fifteen Directors. As on the date of this Draft Prospectus, we have six Directors on the Board which include one Executive Director and five Non-Executive Directors.

Board of Directors

The general superintendence, direction and management of our affairs and business are vested in the Board of Directors. Currently, we have six Directors on the Board of Directors.

Details relating to Directors

S. No.	Name, designation, DIN, nationality, occupation, date of appointment, term and address	Age (years)	Other Directorships
1.	Sreenivasan Thettalil Parameswaran Pillai	80	Nil
	Designation: Chairman and Non-Executive Director		
	DIN: 03048551		
	Nationality: Indian		
	Occupation: Business		
	Date of appointment/reappointment: May 23, 2023		
	Term: Liable to retire by rotation		
	Address: Sreelekha, J3, Jawahar Nagar, Thiruvananthapuram, Kerala – 695 003, India		
2.	Shibu Theckumpurath Varghese	59	 Payyoli Granites Private Limited; and Ente Naadu Nidhi Limited.
	Designation: Whole-Time Director		
	DIN: 02079917		
	Nationality: Indian		
	Occupation: Business		
	Date of appointment/reappointment: July 27, 2016		
	Term: Re-appointed for a further period of 5 years with effect from August 30, 2019.		
	Address: Theckumpuram, Padamamali Road, Chelad, Pindimana, Chelad Junction, Ernakulam, Kerala – 686 681, India.		
		114	

S. No.	Name, designation, DIN, nationality, occupation, date of appointment, term and address	Age (years)	Other Directorships		
3.	Biji Shibu Designation: Non-Executive Director (Non-Independent) DIN: 06484566 Nationality: Indian	54	 Carbomix Polymers (India) Private Limited; KLM Tiana Gold & Diamonds Private Limited; and Ente Naadu Nidhi Limited. 		
	Occupation: Business Date of appointment/reappointment: March 9, 2013				
	Term: Liable to retire by rotation Address: Theckempuram, Padammali Road Chelad, Pindimana, Chelad Junction, Ernakulam, Kerala – 686 681, India.				
4.	K.M. Kuriakose Designation: Additional Director (Non-Executive and Independent Director) DIN: 08924909 Nationality: Indian Occupation: Service Date of appointment/reappointment: May 23, 2024 Term: From May 23, 2024 till date of ensuing Annual General Meeting	69	Astoria Nidhi Limited Ente Naadu Nidhi Limited		
	Address: Kaippillil, Vaikkara, Asamannoor, Ernakulam, Kerala – 683 549, India				
5.	Joseph Paul Menacherry Designation: Additional Director (Non-Executive and Independent Director) DIN: 06540233 Nationality: Indian Occupation: Service Date of appointment/reappointment: June 8, 2024	70	M P Joseph's Jgnana Kendra (OPC) Private Limited		

S. No.	Name, designation, DIN, nationality, occupation, date of appointment, term and address	Age (years)	Other Directorships
	Term: From June 8, 2024 till date of ensuing Annual General Meeting		
	Address: Villa No. 40, Choice Village, Near Choice School, Tripunithura P.O, Ernakulam, Kerala – 682 301		
6.	Abraham Thariyan	72	ESAF Financial Holdings Private Limited
	Designation: Additional Director (Non-Executive and Independent Director)		
	DIN: 07132831		
	Nationality: Indian		
	Occupation: Service		
	Date of appointment/reappointment: June 21, 2024		
	Term: 1 year with effect from June 21, 2024 till date of ensuing Annual General Meeting		
	Address: Flat No.37, Kairali Apartment, Panampilly Nagar Avenue, Ernakulam, Kerala – 682 036		

Our Company confirms that the, permanent account number, aadhar number, driving license number, bank account number and passport number of the Directors shall be submitted to the Stock Exchange at the time of filing of the Draft Prospectus.

Brief Profile of Directors

Sreenivasan Thettalil Parameswaran Pillai: aged 80 years is the Chairman and Non-Executive Director of our Company. He holds a Bachelor of Arts Degree in English and Masters of Arts Degree in English from the University of Kerela.

Shibu Theckumpurath Varghese: aged 59 years is the Whole-Time Director of our Company. He holds a bachelor's degree in arts from Gandhiji University. He is also a director in Payyoli Granites Private Limited and Ente Naadu Nidhi Limited. He has been associated with our Company since July 27, 2016.

Biji Shibu: aged 54 years is the Promoter and Non-Executive Director of our Company. She holds a bachelor's degree in arts from Mahatma Gandhi University. She is serving as a director in Carbomix Polymers (India) Private Limited, KLM Tiana Gold & Diamonds Private Limited and Ente Naadu Nidhi Limited. She has been associated with our Company since March 9, 2013.

K.M. Kuriakose: aged 69 years old is the Additional (Non Executive and Non-Independent Director). He holds a Masters Degree in philosophy from University of Kerela and Masters of Arts Degree from Vikaram University.

Joseph Paul Menacherry: aged 70 years is the Additional Director of the Company. He is a Masters Holder in Human Resources Development from Victoria University of Manchester, UK, Masters degree holder in Solid State Physics from The Cochin University of Science and Technology and Pre-University Course from Loyola College Nugumbakkam, Chennai.

Abraham Thariyan: aged 72 years is an Additional Director (Non-Executive and Independent Director) of the Company. He holds a Bachelor of Science Degree in Chemistry, Post Graduate Degree in Socialogy, Master of Business Administration from Cochin University and is a Certified Associate of the Indian Institute of Bankers.

Confirmations

None of our Directors have been restrained or prohibited or debarred by SEBI from accessing the securities market or dealing in securities.

None of our directors is a promoter or director of another company which is debarred from accessing the securities market or dealing in securities by the SEBI.

None of our Directors have been identified as a 'wilful defaulter', as defined under SEBI NCS Regulations.

None of the whole time directors of our Company is a promoter or whole time director of another company that is a wilful defaulter.

None of the Directors of our Company interested in the appointment of or acting as lead manager, credit rating agency(ies), underwriter, registrar, debenture trustee, advertising agency, printers, banker to the Issue or any other such intermediary appointed in connection with the Issue.

None of our Directors was a promoter, director or person in control of any company which was delisted within a period of ten years preceding the date of this Draft Prospectus, in accordance with the SEBI Delisting Regulations, as amended.

Relationship between Directors

Except as stated below, none of our Directors are related to each other.

Name of Director	Designation	Relationship with other Directors
Shibu Theckumpurath Varghese	Whole time Director	Husband of Biji Shibu
Biji Shibu	Non-Executive Director	Wife of Shibu Theckumpurath
		Varghese

Remuneration and terms of appointment of the Directors

Executive Directors

The present remuneration structure of Executive Directors consists of fixed salary, commission and other perquisites. The following table sets forth all compensation paid to the Executive Directors:

Shibu Theckumpurath Varghese

Shibu Theckumpurath Varghese was appointed for a period of 3 years, with effect from August 30, 2016 as the Whole-Time Director of our Company by a resolution of the Board of Directors dated August 30, 2016 and the approval of the members pursuant to an EGM held on September 26, 2016. Further, Shibu Theckumpurath Varghese was re-appointed for a further period of 5 years with effect from August 30, 2024 with the approval of the members pursuant to an EGM held on June 21, 2024.

Pursuant to the EGM held on June 21, 2024, the remuneration payable to Shibu Theckumpurath Varghese is been increased from ₹8,00,000 per month to ₹15,00,000 per month subject to any statutory modifications or reenactment of the Companies Act, 2013 w.e.f. September 01, 2024.

Non-Executive Directors

The Board of Directors *vide* resolutions dated March 26, 2024 approved payment of sitting fees of ₹80,000/- for attending meeting of the Board and ₹40,000/- for attending meeting of Committees subject to Rs. 1,20,000 per quarter to each of the Independent Directors namely K.M. Kuriakose, Joseph Paul Menacherry, and Abraham Thariyan.

Except for Sreenivasan Thettalil Parameswaran Pillai and Biji Shibu, none of the Non-Executive Directors including the Independent Director of our Company have been paid remuneration during the financial year 2023-2024.

The shareholders of the Company in their meeting held on June 21, 2024 has approved an annual remuneration of Rs 13,33,332/- and 36,00,000/-by way of monthly payment to Sreenivasan Thettalil Parameswaran Pillai and Biji Shibu respectively.

Remuneration paid to our Directors

The following table sets forth the remuneration (which includes sitting fees) paid by our Company to our Directors during the last three financial years ended March 31, 2024, March 31, 2023 and March 31, 2022:

Name of Directors	Designation	As on March 31, 2024	As on March 31, 2023	As on March 31, 2022
Shibu Theckumpurath Varghese	Whole Time Director	81,00,000	54,00,000	35,00,000
Dr Alexander John Joseph ¹	Non-Executive (Independent) Chairman	Nil	Nil	4,50,000
Biji Shibu	Non- Executive Director	7,00,000	Nil	50,000
Issac Jacob ²	Independent Director	Nil	Nil	Nil
Ambramoli Purushothaman ³	Independent Director	20,000	2,20,000	Nil
Sivadas Chettoor ⁴	Independent Director	40,000	2,80,000	Nil
Mr. Sreenivasan Thettalil Parameswaran Pillai ⁵	Chairman and Non Executive Director	11,00,000	Nil	Nil
Mr. K. M. Kuriakose ⁶	Independent Director	2,00,000	Nil	Nil
Mr. Joseph Paul Menacherry ⁷	Independent Director	1,80,000	Nil	Nil
Mr. Abraham Thariyan ⁸	Independent Director	1,80,000	Nil	Nil

¹ Expired on January 14, 2022

²Vacation of office w.e.f November 8, 2023

³Independent Directorship Tenure completed on April 12, 2023

⁴Resigned with effect from May 19, 2023

⁵ Appointed with effect from May 23, 2023

⁶Appointed with effect from May 23, 2023

⁷ Appointed with effect from June 08, 2023

⁸ Appointed with effect from June 21, 2023

Borrowing Powers of the Board

Pursuant to the resolution passed by the shareholders of our Company at their EGM held on January 05, 2022 and in accordance with provisions of Section 180(1)(c) of the Companies Act, 2013 and all other applicable provisions of the Companies Act, 2013 and the Articles of Association of our Company, the Board has been authorised to borrow money on and behalf of the Company from time to time as deemed by the Company to be requisite and proper for the business of the Company, notwithstanding that the monies to be borrowed together with the monies already borrowed by the Company as per the latest annual audited financial statements (apart from temporary loans obtained from the company's bankers in the ordinary course of business) shall not exceed an amount of ₹ 2.50.000 lakhs.

Interest of the Directors

K.M. Kuriakose, Joseph Paul Menacherry and Abraham Thariyan, our Independent Directors may be deemed to be interested to the extent of sitting fees payable to them for attending meetings of the Board and its committees. Our Executive Director may be deemed to be interested to the extent of remuneration payable to them. All of our Directors are interested to the extent of reimbursement of expenses payable to them by our Company.

Further, Shibu Theckumpurath Varghese and Biji Shibu may also be regarded as interested to the extent of any Equity Shares held by them and also to the extent of any dividend payable to them and other distributions in respect of such Equity Shares held by them. The Directors of our Company, may also be deemed to be interested to the extent of Equity Shares, if any, held by companies, firms and trusts in which they are interested as directors, partners, members or trustees and also to the extent of any dividend payable to them and other distributions in respect of the said Equity Shares.

None of the Directors have any interest in immovable property acquired or proposed to be acquired by the Company in the preceding two years as of the date of this Draft Prospectus.

As on date of this Draft Prospectus, none of the Directors are interested in any contracts, agreements/ arrangements entered into or to be entered into by our Company with any company in which they hold directorships or any partnership firm in which they are partners as declared in their respective declarations, except as disclosed in the section titled "*Related Party Transactions*" on page 132.

For further details regarding the interest of our Directors, refer to "Related Party Transactions" on page 132.

Our Directors have not taken any loan from our Company. Further, except as provided in "Debenture holding of Directors", none of our Directors hold any debentures/subordinated debt/perpetual debt instrument in our Company.

Except Biji Shibu, none of the other Directors are interested in the promotion of our Company.

None of our Directors are interested in their capacity as a member of any firm or company and no sums have been paid or are proposed to be paid to any Director or to such firm of company in which he is interested, by any person, in cash or shares or otherwise, either to induce them or to help them qualify as a director or for services rendered by him or by such firm or company, in connection with the promotion or formation of our Company.

For the details of securities purchased or sold by our Directors or their relatives have not in the six month preceding the date of this Draft Prospectus, refer "Capital Structure" on page 47.

None of the directors, have made any contribution as part of this Draft Prospectus or separately.

No regulatory action is pending against any of the Directors of our Company before the SEBI or Reserve Bank of India or any other regulatory or statutory body in India or overseas.

None of the Directors of our Company are interested in the benefits / interests arising out of the objects of the issue.

Appointment of Relatives of Directors to an office of profit

As on date, none of the relatives of Directors are appointed to an office or place of profit.

Debenture holding of Directors

As on date, none of our Directors hold any debentures issued by our Company.

Changes in the Directors of the company during the last three years

The changes in the Board of Directors of our Company in the three years preceding the date of this Draft Prospectus are as follows:

Name, Designation and DIN	Date of Appointment	Date of Cessation, if applicable	Date of Resignation, if applicable	Remarks
Alexander John Joseph Designation: Non- Executive (Independent) Director DIN: 00485766	-	January 14, 2022	-	Due to death
Sivadas Chettoor Designation: Independent Director DIN: 01773249	January 28, 2022	-	May 19, 2023	-
Ambramoli Purushothaman Designation: Independent Director DIN: 07706484	April 12, 2022	April 12, 2023	-	Expiry of Tenure
Sreenivasan Thettalil Parameswaran Pillai Designation : Chairman and Non-Executive Director DIN: 03048551	May 23, 2023			
K.M. Kuriakose Designation: Additional Director (Non-Executive and Independent Director) DIN: 08924909	May 23, 2023			
Joseph Paul Menacherry Designation: Additional Director (Non-Executive and Independent Director) DIN: 06540233	June 8, 2023			
Abraham Thariyan Designation: Additional Director (Non-Executive and Independent Director) DIN: 07132831	June 21, 2023			
Issac Jacob Designation: Non-	March 17, 2023	November 8, 2023		Vacation under 167 of

Name, Designation		Date of	Date of Cessation,	Date of Resignation,	Remarks
and DIN		Appointment	if applicable	if applicable	
Executive	and				Companies Act,
Independent Directo	r				2013
DIN: 02078308					

Note: This does not include changes such as regularisations or change in designations

Shareholding of Directors

Details of the Equity Shares held in our Company by our Directors, as on the date March 31, 2024, is provided in the table given below:

Name of Director	Number of Equity Shares held	Percentage of the total paid-up capital (%)
Shibu Theckumpurath Varghese	3,49,78,109	17.03%
Biji Shibu	2,39,55,314	11.66%
Total	5,89,33,423	28.69%

Key Managerial Personnel

Our Company's Key Managerial Personnel are as follows:

- 1. *Manoj Raveendran Nair*, aged 47 years, is the Chief Executive Officer of our Company. He holds a degree of Master of Business Administration from Bharathiar University. He was appointed as the Chief Executive Officer of our Company on January 12, 2022.
- Thanish Dalee, aged 41 years, is the Chief Financial Officer of our Company. He holds a bachelor's degree
 in commerce from the Mahatma Gandhi University, Kottayam and he is also a certified chartered accountant
 from the Institute of Chartered Accountants of India. He was appointed as the Chief Financial Officer of our
 Company on August 8, 2017.
- 3. *Naveena P. Thampi*, aged 30 years, is the Company Secretary of our Company. She holds a master's degree in commerce from the Mahatma Gandhi University, Kottayam and she is also a fellow member of the Institute of Company Secretary of India. She was appointed as the Company Secretary of our Company with effect from March 11, 2024.

For details about our Whole Time Director, please refer to "Our Management – Brief profile of our Directors" on page 116.

All our Key Managerial Personnel are permanent employees of our Company.

Except for the remuneration drawn from our Company, our Key Managerial Personnels do not have any other financial or material interest in the Issue.

Senior Management

Our Company's Senior Management are as follows:

- 1. V. C. Georgekutty: aged 52years is the Vice President Sales & Marketing of our company. He has been associated with our company since January 15, 2020.
- 2. Srikanth Nair: aged 44 years is the Business Head Rest of India (ROI) of our company. He has been associated with our company since May 12, 2022.
- **3. Minni Sajan:** aged 49 years is the General Manager of our company. She has been associated with our company since February 10, 2004.

- 4. **Tom Jyothis K.:** aged 45 years is the Chief Information Officer (CIO) of our company. He has been associated with our company since May 03, 2021.
- 5. **P. C. Dean:** aged 58 years is the Chief Compliance Officer (CCO) of our company. He has been associated with our company since May 06, 2024.
- 6. **K. B. Venugopal**: aged 64 years is the Chief Vigilance Officer (CVO) of our company. He has been associated with our company since December 12, 2022.
- 7. **Prakash K.** aged 41 years is the AGM Human Resources of our company. He has been associated with our company since May 11, 2020.
- **8. Jayakrishnan P.** aged 41 years is the AGM Human Resources of our company. He has been associated with our company since August 24, 2015.
- **9. Anil Kumar A K:** aged 57 years is the AGM Audit of our company. He has been associated with our company since June 16, 2022.
- **10. Jersy Murukesh:** aged 46 years is the Chief Manager-Accounts & Finance of our company. She has been associated with our company since December 12, 2007.
- 11. **Jasmine M. P.:** aged 42 years is the Senior Manager Accounts & Finance of our company. She has been associated with our company since December 01, 2022.
- **12. Radhakrishnan Nayar:** aged 63 years is the Senior Manager-Operations of our company. He has been associated with our company since February 14, 2022.
- **13. Anto K A:** aged 40 years is the Senior Manager Internal Audit of our company. He has been associated with our company since July 23, 2019.
- **14. Nisha Deepak:** aged 41 years is the Head Branding & Corporate Communication of our company. She has been associated with our company since March 01, 2018.
- 15. **Ratheesh P Menon**: aged 36 years is the Manager Learning and Development of our company. He has been associated with our company since February 14, 2022.
- 16. **Elezabeth Mathew:** aged 39 years is Senior Manager CRM of our company. She has been associated with our company since March 03, 2014.
- **17. Dhanesh K. S.:** aged 45 years is the Deputy Manager Legal & Recovery of our company. He has been associated with our company since October 10, 2019.
- **18. Shibu K K:** aged 46 years is the Manager Third Party Products of our company. He has been associated with our company for the past November 11, 20221.

Except for the remuneration drawn from our Company, our Senior Management do not have any other financial or material interest in the Issue.

Details of various Committees of the Board

1. Audit Committee

Audit committee was constituted by the Board of directors through its resolution dated August 14, 2015 and was last reconstituted on April 1, 2024. It currently comprises of the following directors:

- a. K M Kuriakose (Chairman)
- b. Biji Shibu
- c. Abraham Thariyan

The scope and functions of the Audit committee are approved by the Board vide resolution dated July 7, 2023 are in accordance with Section 177 of the Companies Act, 2013 and its terms of reference are as follows:

- 1. Oversight of the Company's financial reporting process and the disclosure of its financial information to ensure that the financial statement is correct, sufficient and credible;
- 2. Recommend appointment, remuneration and terms of appointment of auditors, of the Company;
- 3. Approval of payment to statutory auditors, for any other services rendered by them;
- 4. Review with the management, the annual financial statements and auditor's report thereon before submission to the Board for its approval, with particular reference to:
 - a) matters required to be included in the Directors' responsibility statement to be included in the Board's report in terms of clause (c) of sub-section (3) of Section 134 of the Companies Act, 2013;
 - b) changes, if any, in accounting policies and practices and reasons for the same;
 - c) major accounting entries involving estimates based on the exercise of judgement by management;
 - d) significant adjustments made in the financial statements arising out of audit findings;
 - e) compliance with listing and other legal requirements relating to financial statements;
 - f) disclosure of any related party transactions;
 - g) modified opinion(s) in the draft audit report.
- 5. Review with the management, the quarterly financial statements before submission to the Board for approval;
- 6. Review with the management, the statement of uses/ application of funds raised through an issue (public issue, rights issue, preferential issue, etc.), the statement of funds utilised for the purposes other than those stated in the offer document/prospectus/notice and the report submitted by the monitoring agency monitoring the utilisation of proceeds of a public issue or rights issue or preferential issue or qualified institutions placement, and making appropriate recommendations to the Board to take up steps in this matter;
- 7. Review and monitor the auditor's independence and performance, and effectiveness of audit process;
- 8. Approval or any subsequent modification of transactions with related parties of the Company;
- 9. Scrutiny of inter-corporate loans and investments;
- 10. Valuation of undertakings or assets of the Company, wherever it is necessary;
- 11. Evaluation of internal financial controls and risk management systems;
- 12. Review with the management, performance of statutory and internal auditors, adequacy of the internal control systems.
- 13. Review the adequacy of internal audit function, if any, including the structure of the internal audit department, staffing and seniority of the official heading the department, reporting structure coverage and frequency of internal audit;
- 14. Discuss with internal auditors of any significant findings and follow-up thereon;
- 15. Review the findings of any internal investigations by the internal auditors into matters where there is suspected fraud or irregularity or a failure of internal control systems of a material nature and reporting the matter to the Board;
- 16. Discuss with statutory auditors before the audit commences, about the nature and scope of audit as well as post audit discussion to ascertain any area of concern;
- 17. Look into the reasons for substantial defaults, in the payment to the depositors, debenture holders, shareholders (in case of non-payment of declared dividends) and creditors;
- 18. Review the functioning of the Whistle Blower mechanism / oversee the vigil mechanism;
- 19. Approval of appointment of Chief Financial Officer after assessing qualifications, experience and background, etc. of the candidate;
- 20. Review the utilisation of loans and / or advances from / investment by the holding company in the subsidiary exceeding Rs.100 crore or 10% of the asset size of the subsidiary, whichever is lower including existing loans

/ advances / investments;

- 21. Consider and comment on rationale, cost-benefits and impact of schemes involving merger, demerger, amalgamation etc., on the Company and its shareholders.
- 22. The Audit Committee shall mandatorily review the following:
 - a. Management Discussion and Analysis of financial condition and results of operations;
 - b. Management letters / letters of internal control weaknesses issued by the statutory auditors;
 - c. Internal audit reports relating to internal control weaknesses;
 - d. Appointment, removal and terms of remuneration of the chief internal auditor
 - e. Statement of deviations:
 - i. quarterly statement of deviation(s) including report of monitoring agency, if applicable, submitted to stock exchange(s) in terms of the Securities and Exchange Board of India (Listing Obligations and Disclosure Requirements) Regulations, 2015 (Listing Regulations);
 - ii. annual statement of funds utilised for purpose other than those stated in the offer document / prospectus in terms of the Listing Regulations;
- 23. Monitor the end use of funds raised through public offers and related matters;
- 24. Examine the financial statements and the auditor's report thereon;
- 25. Review financial statements of the Company's subsidiaries if any, in particular the investments made by the subsidiaries;
- 26. Guidance on implementation of Indian Accounting Standards (Ind As);
- 27. Formulate the scope, functioning, periodicity of and methodology for conducting the internal audit;
- 28. Shall lay down the criteria for granting the omnibus approval in line with the policy on related party transactions of the listed entity and such approval shall be applicable in respect of transactions which are repetitive in nature;
- 29. The Committee shall have powers to investigate any activity within its terms of reference, seek information from any employee, obtain outside legal or other professional advice and secure attendance of outsiders with relevant expertise, if it considers necessary;
- 30. All related party transactions and subsequent material modifications shall require prior approval of the audit committee of the Company;
- 31. The Audit Committee must ensure that an Information System Audit of the internal systems and processes is conducted to assess operational risks faced by the Company;
- 32. The rationale and justification for any change in the Expected Credit Losses (ECL) model and any adjustments to the ECL model output shall be approved by the Audit Committee;
- 33. Approval of the classification of accounts that are past due beyond 90 days but not treated as impaired, with the rationale for the same;
- 34. Carry out any other role as mandated by the Board from time to time and / or enforced by any statutory laws, notifications, circulars, RBI master directions, or amendments as may be applicable.

2. Nomination and Remuneration Committee

The Nomination Committee was constituted by a board resolution dated August 14, 2015 and reconstituted as on April 1, 2024. It currently comprises the following Directors:

The Committee currently comprises:

- a. K M Kuriakose (Chairman)
- b. Biji Shibu
- c. Abraham Thariyan

The scope and function of the Nomination and Remuneration Committee are approved by the Board vide Resolution dated July 7, 2023 is in accordance with Section 178 of the Companies Act and its terms of reference are as follows:

- 1. Identify persons who are qualified to become Directors and who may be appointed in senior management in accordance with the criteria laid down, recommend to the Board their appointment and removal
- 2. Specify the manner for effective evaluation of performance of Board, its Committees and Individual Directors to be carried out either by the Board, by the Nomination and Remuneration Committee or by an independent external agency and review its implementation and compliance;

- 3. Formulate the criteria for determining qualifications, positive attributes and independence of a Director, and recommend to the Board a policy, relating to the remuneration of the Directors, Key Managerial Personnel and other employees;
- 4. For every appointment of an independent director, the Committee shall evaluate the balance of skills, knowledge and experience on the Board and on the basis of such evaluation, prepare a description of the role and capabilities required of an independent director. The person recommended to the Board for appointment as an independent director shall have the capabilities identified in such description. For the purpose of identifying suitable candidates, the Committee may:
 - a. use the services of an external agencies, if required;
 - b. consider candidates from a wide range of backgrounds, having due regard to diversity; and
 - c. consider the time commitments of the candidates.
- 5. Formulate the criteria for evaluation of performance of Independent Directors and the Board of Directors:
- 6. Devise a policy on Board diversity;
- 7. Identify persons who are qualified to become Directors and who may be appointed in senior management in accordance with the criteria laid down and to recommend to the Board their appointment and / or removal:
- 8. Consider extension or continue the term of appointment of the Independent Directors on the basis of the report of performance evaluation of Independent Directors;
- 9. Recommend to the Board, all remuneration, in whatever form, payable to senior management;
- 10. to ensure 'fit and proper' status of proposed/ existing directors as per RBI Master Direction DNBR.PD.008/03.10.119/2016-17;
- 11. Carry out any other role as mandated by the Board from time to time and / or enforced by any statutory laws, notifications, circulars, RBI master directions, or amendments as may be applicable.

3. Finance Committee

The Finance Committee was constituted by a Board Resolution dated March 31, 2016 and was last reconstituted on April 09, 2021 and it currently comprises:

- a. Shibu Theckumpurath Varghese (Chairman)
- b. Biji Shibu

The scope, function of the Finance Committee and its terms of references are altered by the Board of Directors of the Company *vide* board resolution dated July 7, 2023 to as follows:

- 1. To oversee annual audit process;
- 2. To allot, transfer, transmit, dematerialize, re-materialise, split and consolidate equity shares and other securities issued by the Company;
- 3. Review company's financial policies, working capital and cash flow management and make such reports and recommendations to the Board with respect thereto as it may deem advisable;
- 4. Borrow monies from banks/financial institutions by way of short term/long term loans, cash credit requirements, overdraft facility, commercial papers (CP) and/or by way of other instruments (other than Debentures), securitization/assignment or receivables and exercise all powers for taking necessary actions connected therewith upto a limit of ₹ 500 crores.
- 5. Approval/Review of banking arrangements, cash management and arrangements with other financial institutions;
- 6. Opening and closing of accounts with Banks, change in authorised signatories and perform such other actions connected with Bank accounts of the Company;
- 7. Carry out any other functions as mandated by the Board from time to time and/or enforced by any statutory notification, amendment or modification as may be applicable;
- 8. Regularly review and make recommendations about the changes to the Charter of the Committee;
- 9. *Invest the funds of the Company up to a limit of ₹ 100 crore;*
- 10. Other transactions or financial issues that the Board may desire to have them reviewed by the Committee.

4. Asset Liability Management Committee

The Asset Liability Management Committee was constituted by a Board Resolution dated November 15, 2017 and was last reconstituted on April 17, 2024 and it currently comprises:

- a. Shibu Theckumpurath Varghese (Chairman)
- b. Biji Shibu
- c. Manoj Raveendran Nair
- d. Thanish Dalee
- e. Naveena P. Thampi

The scope and function of the Asset Liability Committee and its terms of reference are approved by the Board vide resolution dated July 7, 2023 as follows:

- 1. Ensuring adherence to the risk tolerance/limits set by the Board as well as implementing the liquidity risk management strategy of the Company.
- 2. The role of the ALCO with respect to liquidity risk should include, inter alia, decision on desired maturity profile and mix of incremental assets and liabilities, sale of assets as a source of funding, the structure, responsibilities and controls for managing liquidity risk, and overseeing the liquidity positions of all branches.
- 3. The ALM Support Group consisting of the operating staff shall be responsible for analysing, monitoring and reporting the liquidity risk profile to the ALCO
- 4. To create an institutional mechanism to compute and monitor periodically the maturity pattern of the various liabilities and assets of the company.
- 5. To ensure proper balance of assets and liabilities of the company as per guidelines issued by Reserve Bank of India from time to time.
- 6. The objectives of the committee are as follows:
 - a. Liquidity risk management;
 - b. Management of market risks;
 - c. Funding and capital planning;
 - d. Profit planning and growth projection.
- 7. Carry out any other function as is mandated by the Board from time to time and / or enforced by any statutory notification, amendment or modification as may be applicable.

5. Risk Management Committee

The Risk Management Committee was constituted by a Board Resolution dated November 15, 2017 and was last reconstituted on April 17, 2024 and it currently comprises:

- a. K M Kuriakose (Chairman)
- b. Biji Shibu
- c. Shibu Theckumpurath Varghese
- d. Manoj Raveendran Nair (Chief Executive Officer
- e. Thanish Dalee (Chief Financial Officer
- f. Mr. Anilkumar A. K. (Head- Internal Audit)

The scope and function of the Risk Management Committee and its terms of reference are approved by the Board vide resolution dated July 7, 2023 as follows:

- 1. To review the operations of the Company followed by identifying potential threats to the Company and the likelihood of their occurrence, and taking appropriate actions to address the most likely threats;
- 2. To identify the risks, the Company is subject to, deciding how to manage it, implementing the management technique, measuring the ongoing effectiveness of management and taking appropriate correction action;
- 3. To provide a framework that enables future activities to take place in a consistent & controlled manner
- 4. To improve the decision making, planning and prioritization by comprehensive and structured understanding of business activities, volatility and opportunities/threats.
- 5. To contribute towards more efficient use/allocation of the resources within the organization.

- 6. To optimize operational efficiency in the organization
- 7. To formulate a detailed risk management policy which shall include:
 - (a) A framework for identification of internal and external risks specifically faced by the Company, in particular including financial, operational, sectoral, sustainability (particularly, ESG related risks), information, cyber security risks or any other risk as may be determined by the Committee.
 - (b) Measures for risk mitigation including systems and processes for internal control of identified risks.
 - (c) Business continuity plan.
- 8. To ensure that appropriate methodology, processes and systems are in place to monitor and evaluate risks associated with the business of the Company;
- 9. To monitor and oversee implementation of the risk management policy, including evaluating the adequacy of risk management systems;
- 10. To periodically review the risk management policy, including by considering the changing industry dynamics and evolving complexity;
- 11. To keep the board of directors informed about the nature and content of its discussions, recommendations and actions to be taken;
- 12. The appointment, removal and terms of remuneration of the Chief Risk Officer (if any) shall be subject to review by the Risk Management Committee.
- 13. The Committee shall be responsible for evaluating the overall risks faced by the Company including liquidity risk.
- 14. The Risk Management Committee shall coordinate its activities with other committees, in instances where there is any overlap with activities of such committees, as per the framework laid down by the board of directors.
- 15. Carry out any other function as is mandated by the Board from time to time and / or enforced by any statutory notification, amendment or modification as may be applicable.

6. Stakeholder Relationship Committee

Stakeholders Relationship Committee was constituted in compliance with the provisions of Section 178 of Companies Act, 2013 by a Board Resolution dated April 4, 2017 and was last reconstituted on July 21, 2023 and it currently comprises:

- a. Biji Shibu (Chairman)
- b. Shibu Theckumpurath Varghese
- c. K M Kuriakose

The scope and function of the Stakeholder Relationship Committee are in accordance with Section 178 (6) of the Companies Act and its terms of reference are approved by the Board vide resolution dated July 7, 2023 and include the following:

- 1. Resolving the grievances of the security holders of the Company including complaints related to transfer/transmission of shares, non-receipt of annual report, non-receipt of declared dividends, issue of new/duplicate certificates, general meetings;
- 2. Review of measures taken for effective exercise of voting rights by shareholders.
- 3. Review of adherence to the service standards adopted by the Company in respect of various services being rendered by the Registrar & Share Transfer Agent;
- 4. Review of the various measures and initiatives taken by the Company for reducing the quantum of unclaimed dividends and ensuring timely receipt of dividend warrants/annual reports/statutory notices by the shareholders of the company;
- 5. To monitor transfers, transmissions, dematerialization, re-materialization, splitting and consolidation and all matters connected therewith, of Equity Shares and other securities issued by the Company;
- 6. To coordinate with the statutory and regulatory authorities regarding investor grievances;
- 7. Carry out any other role as mandated by the Board from time to time and / or enforced by any statutory laws, notifications, circulars, RBI master directions, or amendments as may be applicable.

7. Debenture Committee

The Debenture Committee was re-constituted by the Board of Directors through its resolution dated March 20, 2018 and was last reconstituted on April 09, 2021. The Debenture Committee comprises of the following persons:

- a. Shibu Theckumpurath Varghese; (Chairman)
- b. Biji Shibu;

The terms of reference of the Debenture Committee are approved by the Board vide resolution dated July 7, 2023 and includes the following:

- 1. To determine and approve, the terms and conditions and number of the debentures to be issued, the timing, nature, type, pricing and such other terms and conditions of the issue including coupon rate, minimum subscription, retention of oversubscription, if any, etc.,
- 2. to approve and make changes to the draft prospectus, prospectus abridged prospectus, applications forms including any corrigendum, amendments supplements thereto, and the issue thereof;
- 3. to issue and allot the debentures and to approve all other matters relating to the issue;
- 4. to do all such acts, deeds, matters and things including execution of all such deeds, documents, instruments, applications and writings as it may, at its discretion, deem necessary and desirable for such purpose including without limitation the utilisation of the issue proceeds, modify or alter any of the terms and conditions, including size of the Issue, as it may deem expedient, extension of issue and/or early closure of the issue in accordance with applicable laws;

Other transactions or financial issues that the Board may desire to have them reviewed by the Committee.

8. Corporate Social Responsibility (CSR) Committee:

The CSR Committee constituted by the Board of Directors through its resolution dated April 3, 2018 and was last reconstituted on June 21, 2023. The CSR Committee comprises of the following persons:

- a. K M Kuriakose (Chairman);
- b. Shibu Theckumpurath Varghese
- c. Biji Shibu;

The terms of reference of the CSR Committee are approved by the Board vide resolution dated July 7, 2023 and includes the following:

- 1. To formulate and recommend to the Board, a CSR policy which shall indicate the activities to be undertaken by the Company as per the Companies Act, 2013;
- 2. To review and recommend the amount of expenditure to be incurred on the activities to be undertaken by the company;
- 3. To monitor the CSR policy of the Company from time to time;
- 4. To formulate and recommend to the Board, an annual action plan which shall include the following, namely:
 - a. the list of CSR projects or programmes that are approved to be undertaken in areas or subjects specified in Schedule VII of the Act;
 - b. the manner of execution of such projects or programmes as specified in sub-rule (1) of rule 4 of the Companies (CSR) Rules, 2014;
 - c. the modalities of utilisation of funds and implementation schedules for the projects or programmes;
 - d. monitoring and reporting mechanism for the projects or programmes; and
 - e. details of need and impact assessment, if any, for the projects undertaken by the company.
- 5. Carry out any other role as mandated by the Board from time to time and / or enforced by any statutory laws, notifications, circulars, RBI master directions, or amendments as may be applicable.

9. Information Technology (IT) Strategy Committee

The IT Strategy Committee was constituted by the Board of Directors through its resolution dated August 26,

2021 and was last reconstituted on April 17, 2024. The IT Strategy Committee comprises of the following persons:

K M Kuriakose (Chairman)
Biji Shibhu (Non-Executive Director)
Joseph Paul Menacherry (Director)
Manoj Raveendran Nair (Chief Executive Officer)
Tom Jyothis K (Chief Information Officer)
Thanish Dalee (Chief Financial Officer)

The terms of reference approved vide board resolution dated April 17, 2024 of the IT Strategy Committee includes the following:

- 1. Approving IT strategy and policy documents and ensuring that the management has put an effective strategic planning process in place;
- 2. Ascertaining that management has implemented processes and practices that ensure that the IT delivers value to the business;
- 3. Ensuring IT investments represent a balance of risks and benefits and that budgets are acceptable;
- 4. Monitoring the method that management uses to determine the IT resources needed to achieve strategic goals and provide high-level direction for sourcing and use of IT resources;
- 5. Ensuring proper balance of IT investments for sustaining NBFC's growth and becoming aware about exposure towards IT risks and controls.
- 6. Review and amend the IT strategies in line with the corporate strategies
- 7. Institute an effective governance mechanism and risk management process for all IT outsourced operations

10. Information Technology (IT) Steering Committee

The IT Steering Committee was constituted by the Board of Directors through its resolution dated April 17, 2024. The IT Steering Committee comprises of the following persons:

Biji Shibhu (Chairman) Manoj Raveendran Nair (Member) Tom Jyothis K (Member) Thanish Dalee (Member)

The terms of reference approved vide board resolution dated April 17, 2024 of the IT Steering Committee includes the following:

- 1. Assist the ITSC in strategic IT planning, oversight of IT performance, and aligning IT activities with business needs;
- 2. Oversee the processes put in place for business continuity and disaster recovery;
- 3. Ensure implementation of a robust IT architecture meeting statutory and regulatory compliance; and
- 4. Update ITSC and CEO periodically on the activities of IT Steering Committee.

OUR PROMOTER

As on the date of this Draft Prospectus, the Promoter of our Company is Biji Shibu and she holds 2,39,55,314 Equity Shares aggregating to 11.66% of the share capital of our Company as on March 31, 2024. Further our erstwhile Promoter Princy Josekutty has disassociated herself from the Company with effect from June 18, 2021 and had transferred 47,000 Equity Shares to Shibu Theckumpurath Varghese.

Profile of our Promoter



Biji Shibu

Biji Shibu, aged 53 years, is the Promoter and Non-Executive Director of our Company

Permanent Account Number: AFAPS5916A

Date of Birth: May 21, 1970

Address: Theckumpuram, Padamalli Road, Chelad, Pindimana, Chelad Junction, Ernakulam, Kerela – 686 681, India.

Education: She holds a bachelor's degree in arts from Mahatma Gandhi University.

Experience: She is associated with our Company from March 9, 2013

Achievements: NIL

She is serving as a director in Carbomix Polymers (India) Private Limited, Ente Naadu Nidhi Limited and KLM Tiana Gold & Diamonds Private Limited. For further details, see "Our Management" on page 114.

Our Company confirms that the permanent account number, aadhar number, driving license number, bank account number(s) and the passport number of the Promoter shall be submitted to the Stock Exchange at the time of filing of the Draft Prospectus.

There have been no changes in the Promoter's holding in our Company during last financial year beyond the threshold prescribed by RBI.

Interest of our Promoter in our Company

Except as stated under "Our Management" beginning on page 114 and as stated above, to the extent of their shareholding and debenture holding in our Company and to the extent of remuneration received by them in their capacity as Biji Shibu as Director, our Promoter do not have any other interest in our Company's business. Further, our Promoter have no interest in any property acquired by our Company in the last two years from the date of this Draft Prospectus, or proposed to be acquired by our Company, or in any transaction with respect to the acquisition of land, construction of building or supply of machinery.

Our Promoter does not propose to subscribe to the Issue and none of our Promoter have any interest in the promotion of the Issue.

Our Promoter's equity shareholding in our Company, as on March 31, 2024, is as set forth below:

S. No.	Name of Promoter	Total number of Equity Shares	Number of shares held in dematerialised Form	Percentage of issued Equity Share capital	Equity Shares pledged or otherwise encumbered	% of Equity Shares pledged
1.	Biji Shibu	2,39,55,314	2,39,55,314	11.66%	NIL	NIL

Other Confirmations

Our Promoter has not been identified as Wilful Defaulters by any financial institution or bank or a consortium thereof in accordance with the guidelines on identification of Wilful Defaulters prescribed by the RBI.

Our Promoter, was not a promoter, director, or person in control of any company which was delisted within a period of ten years preceding the date of this Draft Prospectus, in accordance with the SEBI Delisting Regulations, as amended.

No violations of securities laws have been committed by our Promoter in the past or no proceedings are currently pending against them.

None of the promoter of our Company is promoter of another company that is wilful defaulter.

Our Promoter has not been restrained or debarred or prohibited from accessing the capital markets or restrained or debarred or prohibited from buying, selling or dealing in securities under any order or directions passed for any reasons by SEBI or any other authority or refused listing of any of the securities issued by any stock exchange in India or abroad. Further, our Promoter is a not a promoter of another company which is debarred from accessing the securities market or dealing in securities under any order or directions passed for any reasons by SEBI.

None of the member forming part of our Promoter Group have been restrained or debarred or prohibited from accessing the capital markets or restrained or debarred or prohibited from buying, selling or dealing in securities under any order or directions passed for any reasons by SEBI or any other authority or refused listing of any of the securities issued by any stock exchange in India or abroad.

RELATED PARTY TRANSACTION

Related party transactions entered during the last three Fiscals i.e. 2022, 2023 and 2024, with regard to loans made or, guarantees given or securities provided:

(₹ in lakh)

Name of Related Party	Fiscal	Loans Made	Guarantees given	Securities provided
NIL	2022	NIL	NIL	NIL
NIL	2023	NIL	NIL	NIL
NIL	2024	NIL	NIL	NIL

Related party transactions entered during the current financial year for the period from April 01, 2024, till Cut-off date, with regard to loans made or, guarantees given or securities provided

(₹ in lakh)

Name of Related Party	Loans Made	Guarantees given	Securities provided
NIL	NIL	NIL	NIL

SECTION V - FINANCIAL INFORMATION

FINANCIAL STATEMENTS

Sr. No.	Particulars	Page No.
1.	Audited Financial Statements as at and for the Financial Year ended March 31, 2022	F-1 to F-62
2.	Audited Financial Statements as at and for the Financial Year ended March 31, 2023	F-63 to F-121
3.	Audited Financial Statements as at and for the Financial Year ended March 31, 2024	F-122 to F-179



CIVIL LANE ROAD, PALARIVATTOM, COCHIN -25

INDEPENDENT AUDITORS' REPORT

To the Members of KLM AXIVA FINVEST LIMITED

Report on the Audit of Standalone Financial Results

Opinion

We have audited the accompanying standalone annual financial results of **KLM Axiva Finvest Limited** for the quarter and year ended March 31,2024 ('the statement') being submitted by the Company pursuant to the requirement of regulation 52 of the SEBI (Listing Obligations and Disclosure Requirements) Regulations, 2015, as amended ('Listing Regulations'),

In our opinion and to the best of our information and according to the explanations given to us, these standalone financial results:

- a. are presented in accordance with the requirements of regulation 52 of the Listing Regulations in this regard and
- b. give a true and fair view in conformity with the recognition and measurement principles laid down in the applicable Indian Accounting Standards prescribed under section 133 of the Companies Act, 2013 ("the Act") read with Companies (Indian Accounting Standards) Rules, 2015 as amended to the extent applicable, and other accounting principles generally accepted in India, of standalone net profit and standalone other comprehensive income and other financial information of the Company for the quarter and year ended March 31, 2024.

COCHINASCO ACCOUNTING



CHARTERED ACCOUNTANTS
CIVIL LANE ROAD, PALARIVATTOM, COCHIN -25

Basis for Opinion

We have conducted our audit in accordance with the Standards on Auditing (SAs) specified under section 143(10) of the Companies Act, 2013. Our responsibilities under those Standards are further described in the Auditor's Responsibilities for the Audit of the Financial Statement section of our report. We are independent of the Company in accordance with the Code of Ethics issued by the Institute of Chartered Accountants of India together with the ethical requirements that are relevant to our audit of the standalone financial results, and we have fulfilled our other ethical responsibilities in accordance with these requirements and the Code of Ethics. We believe that the audit evidence we have obtained is sufficient and appropriate to provide a basis for our opinion.

Emphasis of Matter

We draw attention to Note 3 to the Financial Statement, which describes that the Company has recognised impairment on financial assets to reflect the adverse business impact and uncertainties arising from the COVID-19 pandemic. Such estimates are based on current facts and circumstances and may not necessarily reflect the future uncertainties and events arising from the full impact of the COVID-19 pandemic.

Our opinion is not modified in respect of these matters.





CHARTERED ACCOUNTANTS CIVIL LANE ROAD, PALARIVATTOM, COCHIN -25

Key Audit Matters

Key audit matters are those matters that, in our professional judgment, were of most significance in our audit of the financial statement of the current period. These matters were addressed in the context of our audit of the financial statement as a whole, and in forming our opinion thereon, and we do not provide a separate opinion on these matters.

Key Audit Matter Provision for Expected Credit Losses (ECL) on Loans

As against the provisioning norms earlier prescribed by Reserve Bank of India and adopted by the Company in prior years, Ind-AS (Financial Instruments) requires the Company to recognise Expected Credit Loss (ECL) and impairment loss allowances on financial assets. ECL involves an estimation of probability weighted loss on financial instruments over their life, considering reasonable and supportable information about past events, current conditions, and forecasts of future economic conditions which could impact the credit quality of the Company's loans and advances.

In the process, a significant degree of judgment has been applied by the Management for:

Timely identification and classification of the impaired

How the matter was addressed in our audit

We examined methodologies for computation of ECL that address policies, procedures and controls for assessing and measuring credit risk on all lending exposures, commensurate with the size, complexity and risk profile specific to the Company.

We evaluated the design and operating effectiveness of controls across the processes relevant to ECL, including the judgements and estimates.

These controls included, among others, controls over the allocation of assets into stages including management's monitoring of stage effectiveness, model monitoring including the need for post model adjustments and disclosures.

We assessed the criteria for staging of loans based on their past-due status to check compliance with requirement of Ind AS 109. Tested a sample of performing (stage I) loans to assess whether any SICR or loss indicators were present requiring them to be classified under stage 2 or 3.

WAND ICA

COCHINE25



CHARTERED ACCOUNTANTS CIVIL LANE ROAD, PALARIVATTOM, COCHIN -25

loans.

- Staging of loans [i.e. classification in 'significant increase in credit risk' ('SICR') and 'default' categories].
- Determination and calculation of probability of default / Loss given default.
- Consideration of probability weighted scenarios and forward looking macroeconomic factors for determining credit quality of receivables.
- Estimation of losses for loan products with no/minimal historical defaults

The outbreak of the COVID – 19 pandemic during the year has necessitated a high degree of Management's judgement to consider the possible impact of uncertainties associated with the same and the Management's judgement involved in estimation of ECL.

We tested the appropriateness of determining the Exposure At Default (EAD), Probability of Default (PD) and Loss Given Default (LGD) for a samples of exposure.

We performed an overall assessment of the ECL provision levels at each stage including management's assessment on Covid-19 impact to determine if they were reasonable in considering the Company's portfolio, risk profile, credit risk management practices and the macroeconomic environment.

We assessed disclosures included in the financial statement in respect of expected credit losses including the specific disclosures made with regards to the impact of COVID-19 on ECL estimation.

Company has started providing for higher of provisions as per IND AS and IRAC norms.

Information technology

Financial accounting and reporting processes, are fundamentally reliant on IT systems and IT controls to process significant volumes of

We obtained an understanding of the Company's IT control environment and changes during the audit period that may be relevant to the audit.

We tested a sample of key controls operating over the information technology in relation to





CHARTERED ACCOUNTANTS CIVIL LANE ROAD, PALARIVATTOM, COCHIN -25

transaction. The Company's financial accounting and reporting processes are so highly dependent on the automated controls in information systems, that there exists a risk that gaps in the IT control environment could result in the financial accounting and reporting records being materially misstated.

In the month of Feb 2020 company implemented a new IT Software, and most of the post live fine tuning was during the F.Y 2020-21. The outbreak of the COVID – 19 pandemic during the year; subsequent lockdown and travel restrictions affected the speed of IT Software implementation related work.

From a financial reporting perspective the Company uses and we have tested the financial accounting and reporting system and loan management systems and other tools for its overall financial reporting.

financial accounting and reporting systems, including system access and system change management.

We evaluated the design, implementation and operating effectiveness of the significant accounts-related IT automated controls which are relevant to the accuracy of system calculation, and the consistency of data transmission.

We obtained an understanding of the Company's Internal control environment and check available IT set up, to counter the shortfalls if any in the IT infrastructure.





CHARTERED ACCOUNTANTS CIVIL LANE ROAD, PALARIVATTOM, COCHIN -25

Information Other than the Financial Statement and Auditor's Report Thereon

The Company's Board of Directors are responsible for the other information. The other information comprises the information included in the Annual Report, but does not include the financial statement and our auditor's report thereon.

Our opinion on the financial statement does not cover the other information and we do not express any form of assurance conclusion thereon.

In connection with our audit of the financial statement, our responsibility is to read the other information and, in doing so, consider whether the other information is materially inconsistent with the financial statement or our knowledge obtained in the audit or otherwise appears to be materially misstated. If, based on the work we have performed, we conclude that there is a material misstatement of this other information; we are required to report that fact.

Management's Responsibility for the Standalone Financial Results

These standalone financial results have been compiled from the interim standalone financial statements. The Company's Board of Directors are responsible for the preparation of these standalone Financial Results that give a true and fair view of the net

profit/ loss and other financial information in accordance with the recognition and measurement principles laid down in Indian Accounting Standard 34 (Ind AS 34) "Interim Financial Reporting" specified under section 133 of the Act/ issued by the Institute of Chartered Accountants of India, the relevant provisions of the Banking Regulation Act, 1949, the circulars, guidelines and directions issued by the Reserve Bank of India (RBI) from time to time ('RBI Guidelines') and other accounting principles generally accepted in India and in compliance with regulation 52 of the Listing Regulations. This responsibility also includes maintenance of adequate accounting records in accordance with the provisions of the Act/ Banking Regulation Act, 1949/non – banking financial company – systematically important non – deposit taking company and deposit taking company (Reserve Bank) directions, 2016 for safeguarding of the assets of the company and for preventing and detecting frauds and other irregularities; selection and application of appropriate accounting policies; making judgments and estimates that are reasonable and prudent; and design, implementation and maintenance of adequate internal financial controls that were operating effectively for ensuring the accuracy and completeness of the accounting records, relevant to the preparation and presentation of the standalone financial results



COCHINA25

CHARTERED ACCOUNTANTS CIVIL LANE ROAD, PALARIVATTOM, COCHIN -25

that give a true and fair view and are free from material misstatement, whether due to fraud or error.

In preparing the standalone financial results, the Board of Directors are responsible for assessing the Company's ability to continue as a going concern, disclosing, as applicable, matters related to going concern and using the going concern basis of accounting unless the Board of Directors either intends to liquidate the Company or to cease operations, or has no realistic alternative but to do so.

The Board of Directors are also responsible for overseeing the Company's financial reporting process.

Auditor's Responsibilities for the Audit of the Financial Statement

Our objectives are to obtain reasonable assurance about whether the standalone financial results as a whole are free from material misstatement, whether due to fraud or error, and to issue an auditor's report that includes our opinion. Reasonable assurance is a high level of assurance, but is not a guarantee that an audit conducted in accordance with SAs will always detect a material misstatement when it exists. Misstatements can arise from fraud or error and are considered material if, individually or in the aggregate, they could reasonably be expected to influence the economic decisions of users taken on the basis of these financial statement.

As part of an audit in accordance with SAs, we exercise professional judgment and maintain professional skepticism throughout the audit. We also:

- Identify and assess the risks of material misstatement of the standalone financial results, whether due to fraud or error, design and perform audit procedures responsive to those risks, and obtain audit evidence that is sufficient and appropriate to provide a basis for our opinion. The risk of not detecting a material misstatement resulting from fraud is higher than for one resulting from error, as fraud may involve collusion, forgery, intentional omissions, misrepresentations, or the override of internal control.
- Obtain an understanding of internal control relevant to the audit in order to design audit procedures that are appropriate in the circumstances, but not for the purpose of expressing an opinion on the effectiveness of the company's internal control.

E-Mail:kjtassociates@gmail.com

Mobile: 8891537093, 09349254789, 8075768988



CHARTERED ACCOUNTANTS CIVIL LANE ROAD, PALARIVATTOM, COCHIN -25

- Evaluate the appropriateness of accounting policies used and the reasonableness of accounting estimates and related disclosures made by the Board of Directors.
- Conclude on the appropriateness of Board of Directors use of the going concern basis of accounting and, based on the audit evidence obtained, whether a material uncertainty exists related to events or conditions that may cast significant doubt on the Company's ability to continue as a going concern. If we conclude that a material uncertainty exists, we are required to draw attention in our auditor's report to the related disclosures in the financial statement or, if such disclosures are inadequate, to modify our opinion. Our conclusions are based on the audit evidence obtained up to the date of our auditor's report. However, future events or conditions may cause the Company to cease to continue as a going concern.
- Evaluate the overall presentation, structure and content of the financial statement, including the disclosures, and whether the financial statements represent the underlying transactions and events in a manner that achieves fair presentation.

We communicate with those charged with governance of the Company of which we are independent auditors regarding, among other matters, the planned scope and timing of the audit and significant audit findings, including any significant deficiencies in internal control that we identify during our audit.

We also provide those charged with governance with a statement that we have complied with relevant ethical requirements regarding independence, and to communicate with them all relationships and other matters that may reasonably be thought to bear on our independence, and where applicable, related safeguards.





CHARTERED ACCOUNTANTS CIVIL LANE ROAD, PALARIVATTOM, COCHIN -25

Report on Other Legal and Regulatory Requirements

- 1. As required by the Companies (Auditor's Report) Order, 2020 ("the Order"), issued by the Central Government of India in terms of sub-section (11) of section 143 of the Companies Act, 2013, we give in the "Annexure A" a statement on the matters specified in paragraphs 3 and 4 of the Order, to the extent applicable.
- 2. As required by Section 143(3) of the Act, we report that:
 - (a) We have sought and obtained all the information and explanations which to the best of our knowledge and belief were necessary for the purposes of our audit.
 - (b) In our opinion, proper books of account as required by law have been kept by the Company so far as it appears from our examination of those books.
 - (c) The Balance Sheet, the Statement of Profit and Loss (including Other Comprehensive Income), the Cash Flow Statement and the Statement of Changes in Equity dealt with by this Report are in agreement with the books of account.
 - (d) In our opinion, the aforesaid financial statements comply with the Indian Accounting Standards specified under Section 133 of the Act, read with relevant rules issued there under.
 - (e) On the basis of the written representations received from the directors and taken on record by the Board of Directors, none of the directors is disqualified during the reporting period from being appointed as a director in terms of Section 164(2) of the Act.
 - (f) With respect to the adequacy of the internal financial controls over financial reporting of the Company and the operating effectiveness of such controls, refer to our separate Report in "Annexure B".
 - (g) With respect to the other matters to be included in the Auditor's Report in accordance with Rule 11 of the Companies (Audit and Auditors) Rules, 2014, in our opinion and to the best of our information and according to the explanations given to us:



CHARTERED ACCOUNTANTS CIVIL LANE ROAD, PALARIVATTOM, COCHIN -25

- i. The Company does not have any pending litigations against the company which would impact its financial position.
- ii. The Company did not have any long-term contracts including derivative contracts for which there were any material foreseeable losses.
- iii. There were no amounts which were required to be transferred to the Investor Education and Protection Fund by the Company.
- (h) In our opinion the remuneration paid by the company to its wholetime director is in accordance with the provisions of section 197 and rules framed there under read with schedule V of Companies Act 2013.

For R.B Jain and Associates, Chartered Accountants

(FRN: 103951W)

K.J Thomas BSc, FCA Partner (M. No. 019454)

UDIN: 24019454BKAHTG3999

Palarivattom 14-05-2024

COCHIN-25 *

Mobile: 8891537093, 09349254789, 8075768988



CHARTERED ACCOUNTANTS CIVIL LANE ROAD, PALARIVATTOM, COCHIN -25

"Annexure A" to the Independent Auditors' Report

Referred to in paragraph 1 under the heading 'Report on Other Legal & Regulatory Requirement' of our report of even date to the financial statements of the Company for the year ended March 31, 2024:

- 1) (a) (A) The Company has maintained proper records showing full particulars, including quantitative details and situation of fixed assets.
 - (B)The Company has maintained proper records showing full particulars of lntangible assets.
 - (b) The Property, Plant and Equipment have been physically verified by the management in a phased manner, designed to cover all the items over a period of three years, which in our opinion, is reasonable having regard to the size of the Company and nature of its business. Pursuant to the program, a portion of the Property, Plant and Equipment has been physically verified by the management during the year and no material discrepancies between the book's records and the physical Property, Plant and Equipment have been noticed.
 - (c) According to the information and explanations given to us, the records examined by us and based on the examination of the registered sale deed provided to us by the Company, the title deeds of immovable properties are held in the name of the company;
 - (d) According to the information and explanations given to us and based on the valuation report issued by a registered valuer, the value of some of the property has been enhanced from Rs. 113.09 Lakhs to 146.18 Lakhs. The Purchase value accounts to 77.36% of its revalued figure. A change up to 0.50% in net carrying value of class of asset is affected by such enhancement.
 - (e) According to the information and explanations given to us, there are no proceedings initiated or are pending against the company for holding any benami property under the Benami Transactions (Prohibition) Act, 1988 (45 of 1988) and rules made thereunder.

COCHIL



CHARTERED ACCOUNTANTS CIVIL LANE ROAD, PALARIVATTOM, COCHIN -25

- 2) (a) In our opinion and according to the information and explanations given to us, the nature of the Company's business is such that it is not required to hold any inventories. Accordingly, reporting under clause 3 (ii) of the Order is not applicable to the Company.
 - (b)Based upon the audit procedures performed and the information and explanations given by the management, the company has been sanctioned working capital limits in excess of five crore rupees from banking institution on the basis of security of current assets. The quarterly returns filed by the company with bank are in agreement with the books of the company.
- 3) (a) The company being an NBFC whose principle business is to give loans is exempt from clause 3(iii)(a)
 - (b) According to the information and explanations given to us and based on the audit procedures performed by us, we are of the opinion that the investments made, guarantees provided, security given and the terms and conditions of the grant of all loans and advances in the nature of loans and guarantees are, prima facie, not prejudicial to the company's interest.
 - (c) In respect of loans granted by the company, the schedule of repayment of principal and payment of interest has been stipulated and repayments of principal amounts and receipts of interest are generally been regular except in few cases.
 - (d) According to the information and explanations given to us and based on the audit procedures performed by us, there is an overdue amount of Rs. 2,753.14/- lakhs for more than ninety days. Reasonable steps have been taken by the company for the recovery of principle and interest.
 - (e) The company being an NBFC whose principle business is to give loans is exempt from clause 3(iii) (e).
 - (f) The company has not granted any loans or advances in the nature of loans either repayable on demand or without specifying the terms or period of repayment during the year. Hence, reporting under clause 3(iii)(f) is not applicable.



CHARTERED ACCOUNTANTS CIVIL LANE ROAD, PALARIVATTOM, COCHIN -25

- In our opinion and according to the information and explanations given to us, the Company has complied with the provisions of section 185 and 186 of the Companies Act, 2013 in respect of loans, investments, guarantees, and security.
- According to the information and explanations given to us, the Company has not accepted any public deposit from the public within the meaning of section 73 to 76 of the Companies Act, 2013 and the Rules framed there under to the extent notified. Thus reporting under clause 3(v) of the order is not applicable to the Company.
- As informed to us, the maintenance of Cost Records has not been specified by the Central Government under sub-section (1) of Section 148 of the Act, in respect of the activities carried on by the company. Thus reporting under clause 3(vi) of the order is not applicable to the Company.
- 7) (a) According to information and explanations given to us and on the basis of our examination of the books of account, and records, the Company has been generally regular in depositing undisputed statutory dues including Provident Fund, Employees State Insurance, Income-Tax, Sales tax, Goods and Service Tax, Duty of Customs, Duty of Excise, Value added Tax, Cess and any other statutory dues with the appropriate authorities. According to the information and explanations given to us, no undisputed amounts payable in respect of the above were in arrears as at March 31, 2024 for a period of more than six months from the date on when they become payable.
 - (b) According to the information and explanation given to us, there are no dues of income tax, sales tax, goods and service tax, duty of customs, duty of excise, value added tax outstanding on account of any dispute.
 - 8) According to information and explanations given to us and on the basis of our examination of the books of account, there are no transactions surrendered or disclosed as income during the year in the tax assessments under Income Tax Act, 1961 (43 of 1961) which are not recorded in the books of account.

CONTRACTOR ACCOUNTS



CHARTERED ACCOUNTANTS CIVIL LANE ROAD, PALARIVATTOM, COCHIN -25

- 9) (a) In our opinion and according to the information and explanations given to us, the Company has not defaulted in the repayment of loans or other borrowings or in the payment of interest thereon to any lender.
 - (b) According to the information and explanation given to us, the company has not declared as willful defaulter by any bank or financial institution or other lender.
 - (c)Based upon the audit procedures performed and the information and explanations given by the management, the loans are applied by the company for the purpose for which the same has obtained.
 - (d) The company has not raised any funds on short term basis from any lender. Accordingly, clause 3 (ix) (d) of the order is not applicable for the company.
 - (e) The company has not taken any funds from any entity or person on account of or to meet the obligations of its subsidiaries, associates or joint ventures hence clause 3 (ix) (e) does not apply to company.
 - (f) The company does not have subsidiaries, joint ventures, or associate companies. Accordingly, the provisions of clause 3 (ix) (f) of the Order are not applicable to the Company and hence not commented upon.
- 10)(a) Based upon the audit procedures performed and the information and explanations given by the management, the Company has raised money by way of public issue of debt instruments and the money raised has been applied for the purpose for which they have been raised.
 - (b)Based upon the audit procedures performed and the information and explanations given by the management, the Company has complied with the requirements of section 42 and 62 of the Companies Act, 2013 and the amount raised by preferential allotment or private placement of shares during the year under review have been used for the purposes for which the funds were raised. During the year, the Company has not made any preferential allotment or private placement of fully, partially or optionally convertible debentures.



CHARTERED ACCOUNTANTS CIVIL LANE ROAD, PALARIVATTOM, COCHIN -25

- 11)(a)Based upon the audit procedures performed and the information and explanations given by the management, an amount aggregating to Rs. 119.95 lakhs resulting from various fraud cases on the company has been reported during the year. The same are intimated by the company with Reserve Bank of India.
 - (b)Based upon the audit procedures performed and the information and explanations given by the management, no offence involving fraud is being or has been committed against the company by officers or employees of the company. Accordingly, clause 3 (xi) (c) doesn't apply to the company.
 - (c) According to the information and explanation given to us, the company has not received any whistle blower complaints during the year.
- 12) In our opinion, the Company is not a Nidhi Company. Therefore, the provisions of clause 3 (xii) of the Order are not applicable to the Company.
- In our opinion, all transactions with the related parties are in compliance with section 177 of the Companies Act 2013 and there was no transactions falling under the purview of section 188 during the year. The transactions with related parties have been disclosed in the Financial Statement as required by the applicable accounting standards.
- 14)(a)The company has an adequate internal audit system commensurate with the size and nature of its business.
 - (b)To ensure the robustness of internal audit system and internal control system in the company we have reviewed the reports made by internal auditors of the company for the period of auditing and found that the internal control systems implemented by management are effective and internal audit procedures are adequate for the company.
- Based upon the audit procedures performed and the information and explanations given by the management, the Company has not entered into any non-cash transactions with directors or persons connected with him. Accordingly, the provisions of clause 3 (xv) of the Order are not applicable to the Company and hence not commented upon.



CHARTERED ACCOUNTANTS CIVIL LANE ROAD, PALARIVATTOM, COCHIN -25

- 16) (a) The Company is required to be registered under Section 45-IA of the Reserve Bank of India Act, 1934 and has obtained the registration.
 - (b) The company has not conducted any Non-Banking Financial or Housing Finance activities without a valid Certificate of Registration (CoR) from the Reserve Bank of India as per the Reserve Bank of India Act, 1934.
 - (c) In our opinion, the Company is not a Core Investment Company (CIC) Company. Therefore, the provisions of clause 3 (xvi)(c) of the Order are not applicable to the Company.
 - (d) In our opinion, there is no core investment company with in the group and accordingly reporting under clause 3(xvi)(d) of the order is not applicable.
- 17) Based upon the audit procedures performed and the information and explanations given by the management, the company has not incurred cash, losses in the financial year and in the immediately preceding financial year.
- 18) During the year there was no resignation of Statutory Auditor.
- On the basis of financial ratios, ageing and expected dates of realisation of financial assets and payment of financial liabilities, other information accompanying the financial statements and our knowledge of the Board of Directors and Management plans and based on our examination of the evidence supporting the assumptions, nothing has come to our attention, which causes us to believe that any material uncertainty exists as on the date of audit report indicating that company is not capable of meeting its liabilities existing at the date of balance sheet as and when they fall due within a period of one year from the balance sheet date. We, however, state that this is not an assurance as to the future viability of the company. We further state that our reporting is based on the facts up to the date of the audit report and we neither give any guarantee nor any assurance that all liabilities falling due within a period of one year from the balance sheet date will get discharged by the company and when they fall due.

20)(a)There are no unspent amount towards Corporate Social responsibility (CSR) on other than ongoing projects requiring a transfer to a Fund specified in Schedule VII to the Companies Act in compliance with second proviso to



CHARTERED ACCOUNTANTS CIVIL LANE ROAD, PALARIVATTOM, COCHIN -25

sub – section (5) of section 135 of the said Act. Accordingly, reporting under clause 3(xx)(a) of the Order is not applicable for the year.

(b) There are no unspent amount on ongoing projects which requires to be transferred to special account in compliance with 135(6) of the Companies Act. Accordingly, reporting under clause 3(xx)(b) of the order is not applicable for the year.

For R.B Jain and Associates, Chartered Accountants (FRN: 103951W)

K.J Thomas BSc, FCA Partner (M.No.019454)

UDIN: 24019454BKAHTG3999

Palarivattom 14-05-2024



CHARTERED ACCOUNTANTS CIVIL LANE ROAD, PALARIVATTOM, COCHIN -25

"Annexure B" to the Independent Auditor's Report of even date on the Financial Statement of KLM Axiva Finvest Limited

Report on the Internal Financial Controls under Clause (i) of Sub-section 3 of Section 143 of the Companies Act, 2013 ("the Act")

We have audited the internal financial controls over financial reporting of KLM Axiva Finvest Limited ("the Company") as of March 31, 2024 in conjunction with our audit of the financial statement of the Company for the year ended on that date.

Management's Responsibility for Internal Financial Controls

The Company's management is responsible for establishing and maintaining internal financial controls based on the internal control over financial reporting criteria established by the Company considering the essential components of internal control stated in the Guidance Note on Audit of Internal Financial Controls Over Financial Reporting issued by the Institute of Chartered Accountants of India. These responsibilities include the design, implementation and maintenance of adequate internal financial controls that were operating effectively for ensuring the orderly and efficient conduct of its business, including adherence to Company's policies, the safeguarding of its assets, the prevention and detection of frauds and errors, the accuracy and completeness of the accounting records, and the timely preparation of reliable financial information, as required under the Companies Act, 2013.

Auditors' Responsibility

Our responsibility is to express an opinion on the Company's internal financial controls over financial reporting based on our audit. We conducted our audit in accordance with the Guidance Note on Audit of Internal Financial Controls Over Financial Reporting (the "Guidance Note") and the Standards on Auditing, issued by ICAl and deemed to be prescribed under section 143(10) of the Companies Act, 2013, to the extent applicable to an audit of internal financial controls, both applicable to an audit of Internal Financial Controls and, both issued by the Institute of Chartered Accountants of India. Those Standards and the Guidance Note require that we comply with ethical requirements and plan and perform the audit to obtain reasonable assurance about whether adequate internal financial controls over financial reporting was established and maintained and if such controls operated effectively in all material respects.

E-Mail:kjtassociates@gmail.com

Mobile: 8891537093, 09349254789, 8075768988



CHARTERED ACCOUNTANTS CIVIL LANE ROAD, PALARIVATTOM, COCHIN -25

Our audit involves performing procedures to obtain audit evidence about the adequacy of the internal financial controls system over financial reporting and their operating effectiveness. Our audit of internal financial controls over financial reporting included obtaining an understanding of internal financial controls over financial reporting, assessing the risk that a material weakness exists, and testing and evaluating the design and operating effectiveness of internal control based on the assessed risk. The procedures selected depend on the auditor's judgment, including the assessment of the risks of material misstatement of the financial statements, whether due to fraud or error.

We believe that the audit evidence we have obtained is sufficient and appropriate to provide a basis for our audit opinion on the Company's internal financial controls system over financial reporting.

Meaning of Internal Financial Controls Over Financial Reporting

A Company's internal financial control over financial reporting is a process designed to provide reasonable assurance regarding the reliability of financial reporting and the preparation of financial statements for external purposes in accordance with generally accepted accounting principles. A Company's internal financial control over financial reporting includes those policies and procedures that (1) pertain to the maintenance of records that, in reasonable detail, accurately and fairly reflect the transactions and dispositions of the assets of the company; (2) provide reasonable assurance that transactions are recorded as necessary to permit preparation of financial statements in accordance with generally accepted accounting principles, and that receipts and expenditures of the company are being made only in accordance with authorisations of management and directors of the company; and (3) provide reasonable assurance regarding prevention or timely detection of unauthorised acquisition, use, or disposition of the company's assets that could have a material effect on the financial statements.

Inherent Limitations of Internal Financial Controls Over Financial Reporting

Because of the inherent limitations of internal financial controls over financial reporting, including the possibility of collusion or improper management override of controls, material misstatements due to error or fraud may occur and not be detected. Also, projections of any evaluation of the internal financial controls over financial reporting to future periods are subject to the risk that the internal financial control



CHARTERED ACCOUNTANTS CIVIL LANE ROAD, PALARIVATTOM, COCHIN -25

over financial reporting may become inadequate because of changes in conditions, or that the degree of compliance with the policies or procedures may deteriorate.

Opinion

In our opinion, the Company has, in all material respects, an adequate internal financial controls system over financial reporting and such internal financial controls over financial reporting were operating effectively as at March 31, 2024, based on the internal control over financial reporting criteria established by the Company considering the essential components of internal control stated in the Guidance Note on Audit of Internal Financial Controls Over Financial Reporting issued by the Institute of Chartered Accountants of India.

For **R.B Jain and Associates**, Chartered Accountants

(FRN 103951W)-

K.J Thomas, BSc, FCA Partner (M.No.019454)

UDIN: 24019454BKAHTG3999

Palarivattom 14-05-2024

* COCHIN-25 *

Balance Sheet as at March 31, 2024

				(Rs in Lakhs
SI. No.	Particulars	Note No.	As at March 31,2024	As at March 31,2023
	ASSETS			
1	Financial Assets			
(a)	Cash and Cash Equivalents	6	2.724.00	
(b)	Bank Balance Other than (a) above	7	3,721.98	9,420.0
(c)	Loans & Advances	8	3,086.45 1,70,486.83	1,755.4
(d)	Investments	9	1,70,466.83	1,44,464.5
(e)	Other Financial Assets	10	1,689.84	1,755.3
2	Non-Financial Assets			17. 30.0
(a)	Current Tax Assets (Net)	11	1.049.12	
(b)	Deferred Tax Assets (Net)	12	475.85	1,486.93
(c)	Property	- "	6,610.03	417.82
(d)	Plant and Equipment	13	5,769,16	6,396.33
(e)	Capital work- in- progress		1,608.30	5,062.8
(f)	Other Intangible Assets	14	116.67	555.18
(g)	Other Non-Financial Assets	15	1,420.18	90.98 524.13
	TOTAL		1,96,034.43	1,71,929.65
	LIABILITIES AND EQUITY			
1	Financial Liabilities			
(a)	Payables			
(b)	Debt Securities	16	67,667.92	81.079.39
(c)	Borrowings (Other than Debt Securities)	17	15,777.25	7,562.82
(d)	Subordinated Liablities	18	77,159,75	50,289,45
(e)	Other Financial liabilities	19	6,872.53	6.613.26
2	Non-Financial Liabilities			
(a)	Current Tax Liabilities (Net)	20	772.58	694.86
(b)	Other Non-Financial Liabilities	21	586.96	233.10
3	EQUITY			
(a)	Equity Share Capital	22	20,540.09	18,672.91
(b)	Other Equity	23	6,657.36	6,783.97
	TOTAL		1,96,034.43	1,71,929,65

AND ASSOR

COCHIN-25

See accompanying notes forming part of the financial statements

As per our report of even date attached

For R.B Jain and Associates., Chartered Accountants

(FRN: 103951W)

K.J Thomas, BSc, FCA Partner (M. No. 019454)

Partner (M. No. 019454)

UDIN: 24019454BKAHTG3999

Place:Palarivattom Date:14-05-2024 For and on behalf of the board of directors

Shibu Theckumpurath Varghese Whole-time Director (DIN: 02079917)

(1))

Director (DIN-06484566)

Manoj Raveend an Nair Chief Executive Officer

Thanish Datee Chief Financial Officer

Naveena P Thampi Company Secretary

KLM AXIVA FINVEST LIMITED Hyderabad

Statement of Profit and Loss for the Period ended March 31, 2024

	Particulars	Note No.	Year ended March 31, 2024	Year ended March 31, 2023
1	Revenue From Operations	140.		
	Interest Income	24	30,562.49	27,540.07
П	Other Income	25	1,029.83	334.91
111	Total income (I+iI)		31,592.32	27,874.96
	EXPENSES			
	Finance Costs Impairment on Financial Instruments	26 27	15,476.76 40.60	14.336.45
	Employee benefits expenses	28	6,730.63	71.98 5,232.07
	Depreciation, amortization and impairment	29	892.73	1,094.76
	Other expenses	30	5,434.18	4,676.94
IV	Total expenses		28,574.90	25,412,20
V VI	Profit/(Loss) before Tax (III-IV)		3,017.42	2,462,78
VI	Tax Expense: 1. Current Tax	31		
	2. Deferred Tax		772.58 -58.03	694.86 -65.18
VII	Profit /(Loss) for the Period (V-VI)	_	2,302,87	
	, (000), 101 11101 (1 7 1)	-	2,302.87	1,833.10
VIII	Other Comprehensive Income			
IX	Total Comprehensive Income (VII+VIII)		2,302.87	1,833,10
x	Earnings per Equity Share	32		
	Basic & Diluted (Rs.)		1.14	1.33

See accompanying notes forming part of the financial statements

As per our report of even date attached

For R.B Jain and Associates., Chartered Accountants (FRN: 103951W)

K.J Thomas, BSc, FCA Partner (M. No. 019454) * COCHIN-25 *

AND ASS

For and on behalf of the board of directors

Shibu Theckumpurath Varghese Whole-time Director (DIN 02079917)

Bijî Shibu Director (DDF 06484566)

Manoj Raveendran Nair Chief Executive Officer

Thantsti Datee Chief Financial Officer

Naveena P Thampi Company Secretary

UDIN: 24019454BKAHTG3999

Place:Palarivatiom Date:14-05-2024

KLM AXIVA FINVEST LIMITED

Hyderabad

Statement of changes in Equity for the year ended March 31, 2024

A. Equity Share Capital

Equity Shares of (10 each issued, subscribed and fully paid		
Particulars		(Ks in Lakhs)
As at March 31 2023	Nos.	Amount
seried during the year	18,67,28,078	18,672.81
As at March 31 2024	1,86,72,779	1,867.28
	20,54,00,857	20,540.09

B. Other Equity

ParticularsReserves and SurplusParticularsStatutory Reserve PremiumSecurities PremiumRedemption ReserveGeneral Reserve 4.08Retained EarningsRevaluation Reserve1,078.133,165.954.081,842.66693.15ained Earnings460.57-560.30-560.30tuctions during the year evalued during the year tof taxes)-1,867.28-1,867.28-1,867.28				p					(AS III LAKES)
ParticularsStatutory Reserve Premium 1,078.13Securities Premium 1,078.13Securities Premium 3,165.95Debenture Redemption AsserveRedemption 4.08General Reserve EarningsRevaluation FarningsRetained Earnings Retained Earnings Abouctions during the year ets revalued during the year (net of taxes)4.081,842.66693.15				Keserves a	and Surplus				
1,078.13 3,165.95 4.08 1,842.66 6.560.30 1,842.66 6.660.30 1,842.66 6.	Particulars	Statutory Reserve	. Securities Premium	Debenture Redemption Reserve	General Reserve	Retained	Revaluation Reserve	Other comprehensive	Total
Retained Earnings 460.57 Cheductions during the year urities premium during the year ets revalued during the year (net of taxes) 2,303	As at March 31, 2023	1 078 13	3 165 05		00 8			Income	
Retained Earnings 460.57560.30 Cheductions during the year urities premium during the year ets revalued during the year - 1,867.282,303		2101011	0,100.70	4	4.08	1,842.66	693.15	1	6 783 07
Retained Earnings A60.57 Cheductions during the year urities premium during the year ets revalued during the year (net of taxes) 2,303	Dividends		,		,	05.035			0.000
Deductions during the year urities premium during the year ets revalued during the year (net of taxes)	Transfer to / from Retained Farnings	460 67				00.000	1	-	
The ductions during the year urities premium during the year ets revalued during the year ets revalued during the year 2,303	יומויזורו אל וומויו וארושוויא דמווויוגם	76.004		1		460.57	1		
**Cheductions during the year urities premium during the year ets revalued during the year ets revalued during the year (net of taxes)	Specific Purpose			1					
uring the year -1,867.28 uring the year -2,303							1		
un during the year -1,867.28 -2,303	Other Additions/Deductions during the year								
uring the year 2,303	Not transfer of County of County of the state of the								
uring the year 2,303	the unipact of permines premining the year		-1,86/.28)	,	,			
2,303	Net impact of accete revalued during the year							,	
2,303	יייי יווייייי לייייי מספרים ובאמותרים מתוחוף חוב אכתו		1	1	1	1	(191)		
	Profit for the year (net of taxes)					000000000000000000000000000000000000000	(17:11)		
	(1		2,303			
1,538.70	As at March 31, 2024	1,538.70	1,298.68		4 08	317466	70107		

As per our report of even date attached

For R.B Jain and Associates., Chartered Accountagts

(FRN: 1039524W

Partner (M. No. 019454) K.J Thomas, BSc, FCA

UDIN: 24019454BKAHTG3999 Place:Palarivattom

Date:14-05-2024

For and on behalf of the Board of Directors

Whole-time Director (DIN: 02079917) Shibu Theckumpurath Varghese

Manoj Raveendran Nair Chief Executive Officer

Naveena P Thampi Company Secretary 3

Director (DIN: 06484566)

Chief Financial Officer

Cash Flow Statement for the Period ended M.

PARTICULARS	For the Period ended	(Rs in Lakhs
A. CASH FLOW FROM OPERATING ACTIVITIES:	March 31, 2024	31, 2023
Net profit Before Taxation	2000.0	
Adjustments for:	3,017.42	2,462.7
Depreciation and Amortisation	800 50	
Finance costs	892.73	1,094.7
Interest on income tax	15,476.76	14,336.4
Impairment on financial instruments	40.60	
Operating Profit before Working Capital Changes	19,427.51	71.9
(Increase)/Decrease in Loans & Advances -Financial Assets		17,965.93
(Increase)/Decrease in Other Financial Assets	-26,062.85	-38,736.20
(Increase)/Decrease in Other non Financial Assets	65.52	-785.55
Increase/(Decrease) in Other Financial Liabilities	-896.04	761.09
Increase/(Decrease) in Other Non financial Liabilities	259.27	1,749.60
Cash from operations	353.86	161.06
Net income tax paid	-6,852.75	-18,884.08
Net Cash From Operating Activities	-257.05	1,202.73
CASH FLOW FROM INVESTING ACTIVITIES:	-7,109.80	-20,086.81
Capital Expenditure		
Purchase of investments	-2,893.51	-7,509.27
	-	
Bank balances not considered as cash and cash equivalents Net Cash From Investing Activities	-1,331.00	-1,076.95
	-4,224.51	-8,586.22
CASH FLOW FROM FINANCING ACTIVITIES:		
Proceeds from issuance of equity shares	1,867.28	7 105 20
Share Premium on issue of equity shares	-1,867.28	7,185.30
Additions/Deductions in Specific Reserve	-1,007.20	767.11 -81.33
Proceeds from issue of Debentures	-13,411.47	14,668.00
Proceeds from issue of Subordinate debts	26,870.30	-3,042.09
(Repayment)/ Increase in long-term borrowings	8,214.44	1,193.14
Dividend Paid	-560.30	1,170,11
Finance cost	-15,476.76	-14,336.45
Net Cash From Financing Activities	5,636.21	6,353.67
NET INCREASE/DECREASE IN CASH AND CASH EQUIVALENTS (A+B+C)	-5,698.10	-22,319.36
OPENING CASH AND CASH EQUIVALENTS	9,420.09	31,739.44
CLOSING CASH AND CASH EQUIVALENTS	3,721.99	9,420.09

AND ASS

COCHIN-25

PED ACCO

As per our report of even date attached

For R.B Jain and Associates.,

Chartered Accountants

(FRN: 103951W)

K.J Thomas, BSc, FCA

Partner (M. No. 019454)

UDIN: 24019454BKAHTG3999

Place:Palarivattom

Date:14-05-2024

For and on behalf of the board of directors

Shibu Theckumpurath Varghese Whole-time Director (DIN: 02079917)

Biji Shibu

Director (DIN: 06484566)

Manoj Raveendran Nair Chief Executive Officer

Thanish Dalee Chief Financial Officer

Naveena P Thampi Company Secretary

1. CORPORATE INFORMATION

KLM Axiva Finvest Limited, (the Company), is a Public limited company, incorporated on 28 April 1997. The Company was registered with the Reserve Bank of India (RBI) under section 45-IA of the Reserve Bank of India Act, 1934 and primarily engaged in lending and related activities. The Company has received the certificate of registration 09.00006 on 13th December, 1997 enabling the Company to carry on business as Non-Banking Financial Company.

The Company offers broad suite of lending and other financial products such as gold loan, mortgage loan, loan against securities, micro finance loans etc.

The registered office of the Company is at Plot No. 39, Door No. 8-13, 1st Floor, Ashoka Complex, Mythripuram Colony, Gayathri Nagar X Road, Vaishalinagar PO. Hyderabad, Rangareddi, Telangana, 500079.

2. BASIS OF PREPARATION AND PRESENTATION

The financial statements of the company have been prepared in accordance with Indian Accounting Standards (Ind AS) notified under the Companies (Indian Accounting Standards) Rules, 2015 (as amended from time to time). The financial statements have been prepared under the historical cost convention, as modified by the application of fair value measurements required or allowed by relevant Accounting Standards. Accounting policies have been consistently applied to all periods presented, unless otherwise stated.

The above financial statements have been prepared in accordance with the Indian Accounting Standards prescribed read with relevant rules issued there under and other accounting principles generally accepted in India mainly considering the Master Directions issued by the Reserve Bank of India ('RBI') as applicable to Non-Banking Financial Company - Systemically Important Non-Deposit taking Company.

The preparation of financial statements requires the use of certain critical accounting estimates and assumptions that affect the reported amounts of assets, liabilities, revenues and expenses and the disclosed amount of contingent liabilities. Areas involving a higher degree of judgement or complexity, or areas where assumptions are significant to the Company are discussed in Note 5 - Significant accounting judgements, estimates and assumptions.

The financial statements are presented in Indian Rupees (INR).

PRESENTATION OF FINANCIAL STATEMENT

The financial statements of the Company are presented as per Schedule III (Division III) of the Companies Act, 2013 applicable to NBFCs, as notified by the Ministry of Corporate Affairs (MCA). Financial assets and financial liabilities are generally reported on a gross basis except when, there is an unconditional legally enforceable right to offset the recognised amounts without being contingent on a future event and the parties intend to settle on a net basis.

STATEMENT OF COMPLIANCE

These separate financial statements of the Company have been prepared in accordance with Indian Accounting Standards as per the Companies (Indian Accounting Standards) Rules, 2015 as amended and notified under Section 133 of the Companies Act, 2013 and the generally accepted accounting principles as referred to above.

3. IMPACT OF COVID-19

The COVID-19 outbreak is on-going and the actual extent of its impact on the economy globally in general and in India, in particular remains uncertain. The outbreak has contributed to a significant decline and volatility in the global and Indian financial markets and slowdown in the economic activities. The Reserve Bank of India (RBI) has issued guidelines relating to COVID-19 Regulatory Package dated March 27, 2020, April 17, 2020 and May 23, 2020 and in accordance therewith, the Company has offered an optional moratorium of six months on the payment of all principal instalments and/or interest, as applicable, for the loans disbursed up to covid period and during the year 2020-21. For all such accounts where the moratorium is granted, the asset classification shall remain stand still during the moratorium period.

A lot of requests were received during the year 2022-23 from customers under stress and concerned branches seeking extension in repayment period. The board noted that the RBI has given a total period of 2 years (including already given moratorium period, if any) for FITL, vide its circular dated May 5, 2021 and granted additional time of eighteen months.

Further, the Company has, based on current available information and based on the policy approved by the board, determined the prudential estimate of provision for impairment of financial asset as at March 31, 2024. Based on the current indicators of future economic conditions, the Company considers this provision to be adequate.

4. SIGNIFICANT ACCOUNTING POLICIES

4.1. Financial Instruments

(I) Financial Assets

a) Initial recognition

All financial assets are recognised initially at fair value. In case of financial assets which are not recorded at fair value through profit or loss, transaction costs that are directly attributable to the acquisition or issue of the financial assets, are adjusted to the fair value on initial recognition.

b) Subsequent measurement

The Company classifies its financial assets into the following measurement categories depending on the contractual terms of the financial assets' cash flows and the Company's business model for managing financial assets:

- a. Financial assets measured at amortised cost- A financial asset is measured at Amortised Cost if it is held within a business model whose objective is to hold the asset in order to collect contractual cash flows and the contractual terms of the Financial Asset give rise on specified dates to cash flows that are solely payments of principal and interest on the principal amount outstanding.
- b. Financial assets measured at fair value through other comprehensive income (FVOCI) - A financial asset is measured at FVOCI if it is held within a business model whose objective is achieved by both collecting contractual cash flows and selling financial assets and contractual terms of financial asset give rise on specified dates to cash flows that are solely payments of principal and interest on the principal amount outstanding.
- c. Financial assets measured at fair value through profit or loss (FVTPL) A financial asset which is not classified in any of the above categories is measured at FVTPL.



c) Other Equity Investments

All other equity investments are measured at fair value, with value changes recognised in Statement of Profit and Loss, except for those equity investments for which the Company has elected to present the changes in fair value through other comprehensive income (FVOCI).

d) Direct Assignment of Loans

The company has assigned some gold loans to other parties. The assigned portfolio is reduced from the total gold loan asset under management.

Particulars	Amount
Gold Loan Asset Under Management (AUM)	(In Lakhs)
Less : Assigned portfolio	1,08,348.78
Gold Loan (As per Note 8)	1,598.06
dold Loan (As per Note 8)	1,06,750.72

(II) Financial Liabilities

a) Initial recognition

All financial liabilities are recognized initially at fair value and, in the case of borrowings and payables, net of directly attributable transaction costs. The company's financial liabilities include trade and other payables, non-convertible debentures, loans and borrowings including bank overdrafts.

b) Subsequent measurement

Financial liabilities are subsequently carried at amortized cost using the effective interest method.

4.2. Derecognition of financial assets and liabilities

(I) Financial Assets

The Company derecognizes a financial asset when the contractual cash flows from the asset expire or it transfers its rights to receive contractual cash flows from the financial asset in a transaction in which substantially all the risks and rewards of ownership are transferred. Any interest in transferred financial assets that is created or retained by the Company is recognized as a separate asset or liability.

(II) Financial Liability

A financial liability is derecognised when the obligation under the liability is discharged, cancelled or expires. Where an existing financial liability is replaced by another from the same lender on substantially different terms, or the terms of an existing liability are substantially modified, such an exchange or modification is treated as de-recognition of the original liability and the recognition of a new liability. The difference between the carrying value of the original financial liability and the consideration paid is recognised in profit or loss.



4.3. Impairment of financial assets

I. Overview of the Expected Credit Loss (ECL) model

The Company recognises impairment allowance for expected credit loss on financial assets held at amortised cost. The Company recognises loss allowances (provisions) for expected credit losses on its financial assets (including non-fund exposures) that are measured at amortised costs or at fair value through other comprehensive income account.

The ECL provision is based on the credit losses expected to arise over the life of the asset (the lifetime expected credit loss), unless there has been no significant increase in credit risk since origination, in which case, the allowance is based on the 12 months' expected credit loss. The 12-month ECL is the portion of the lifetime ECL that represent the ECLs that result from default events on financial assets that are possible within 12 months after the reporting date.

The Company performs an assessment, at the end of each reporting period, of whether a financial instrument's credit risk has increased significantly since initial recognition, by considering the change in the risk of default occurring over the remaining life of the financial instrument.

The Company applies a three-stage approach to measuring expected credit losses (ECLs).

Stage 1: 12-months ECL

For financial assets where there has not been a significant increase in credit risk since initial recognition and that are not credit impaired upon origination, the portion of the lifetime ECL associated with the probability of default events occurring within the next 12 months is recognised.

Stage 2: Lifetime ECL - not credit impaired

For financial assets where there has been a significant increase in credit risk since initial recognition but are not credit impaired, a lifetime ECL (i.e. reflecting the remaining life time of the financial asset) is recognised.

Stage 3: Lifetime ECL - credit impaired

Financial assets are assessed as credit impaired when one or more events that have a detrimental impact on the estimated future cash flows of that asset have occurred. For financial assets that have become credit impaired, a lifetime ECL is recognised and interest revenue is calculated by applying the effective interest rate to the amortised cost (net of provision) rather than the gross carrying amount.

The Company has identified a zero bucket for financial assets that are not overdue.

II. Estimation of Expected Credit Loss

The Company has calculated ECL using three main components: a probability of default (PD), a loss given default (LGD) and the exposure at default (EAD). ECL is calculated by multiplying the PD, LGD and EAD and adjusted for time value of money using a rate which is a reasonable approximation of EIR.

Probability of Default (PD) - The Probability of Default is an estimate of the likelihood of default over a given time horizon. The Company uses historical information where available to determine PD.

Exposure at Default (EAD) - The Exposure at Default is an estimate of the exposure at a future default date, considering expected changes in the exposure after the reporting date, whether scheduled by contract or otherwise, expected draw downs on committed facilities.

Loss Given Default (LGD) – The Loss Given Default is an estimate of the loss arising in the case where a default occurs at a given time. It is based on the difference between the contractual cash flows due and those that the lender would expect to receive, including from the realisation of any collateral.

4.4. Offsetting of financial instruments

Financial assets and financial liabilities are generally reported gross in the balance sheet. Financial assets and financial liabilities are offset and the net amount is reported in the Balance Sheet only if there is an enforceable legal right to offset the recognised amounts with an intention to settle on a net basis or to realise the assets and settle the liabilities simultaneously.

4.5. Cash and cash equivalents

Cash and cash equivalents include cash on hand and other short term, highly liquid investments with original maturities of three months or less that are readily convertible to known amounts of cash and which are subject to an insignificant risk of changes in value.

For the purpose of the statement of cash flows, cash and cash equivalents consist of cash and short-term deposits, as defined above.

4.6. Property, Plant and Equipment

Items of property, plant and equipment are measured at cost less accumulated depreciation and accumulated impairment losses, if any. The cost of an item of property, plant and equipment comprises the cost of materials and direct labour, any other costs directly attributable to bringing the item to working condition for its intended use, and estimated costs of dismantling and removing the item and restoring the site on which it is located.

If significant parts of an item of property, plant and equipment have different useful lives, then they are accounted for as separate items (major components) of property, plant and equipment.

Advances paid towards the acquisition of fixed assets, outstanding at each reporting date are shown under other non-financial assets. The cost of property, plant and equipment not ready for its intended use at each reporting date are disclosed as capital work-in-progress.

Subsequent expenditure is capitalised only if it is probable that the future economic benefits associated with the expenditure will flow to the Company.

Property plant and equipment is derecognised on disposal or when no future economic benefits are expected from its use. Any gain or loss arising on de-recognition of the asset (calculated as the difference between the net disposal proceeds and the carrying amount of the asset) is recognised in other income /expense in the statement of profit and loss in the year the asset is derecognised. The date of disposal of an item of property, plant and equipment is the date the recipient obtains control of that item in accordance with the requirements for determining when a performance obligation is satisfied in Ind AS 115.

4.7. Intangible assets

Intangible assets acquired separately are measured on initial recognition at cost. The cost of an intangible asset comprises its purchase price including import duties and non-refundable purchase taxes, after deducting trade discounts and rebates, any directly attributable cost of bringing the item to its working condition for its intended use. Following initial recognition, intangible assets are

Notes to the Financial Statements for the year ended March 31, 2024

carried at cost less accumulated amortization and accumulated impairment losses, if any. Intangible assets are amortized on a straight line basis over the estimated useful economic life.

Gains or losses from de-recognition of intangible assets are measured as the difference between the net disposal proceeds and the carrying amount of the asset are recognised in the Statement of Profit or Loss when the asset is derecognised.

4.8. Depreciation and Amortisation

Depreciation is calculated on cost of items of property, plant and equipment less their estimated residual values over their estimated useful lives using the written down value method. Freehold land is not depreciated.

The estimated useful lives of items of property, plant and equipment for the current period are as follows:

Asset
Building
Computers and servers
Office equipment
Furniture and fixtures
Vehicles
Useful life
30-60Years
3-6 Years
5 Years
10 Years
8-10 Years

* Depreciation on additions (disposals) is provided on a pro-rata basis i.e. from (upto) the date on which asset is ready for use (disposed of).

Intangible Assets are amortised on a Straight Line basis over the estimated useful economic life. Computer Software which is not an integral part of the related hardware is classified as an intangible asset, and amortised over a period of five years, being its estimated useful life.

4.9. Impairment of non-financial assets

At Balance Sheet date, an assessment is done to determine whether there is any indication of impairment in the carrying amount of the Company's assets. If any such indication exists, the asset's recoverable amount is estimated. An impairment loss is recognised whenever the carrying amount of an asset exceeds its recoverable amount.

An assessment is also done at each Balance Sheet date whether there is any indication that an impairment loss recognised for an asset in prior accounting periods may no longer exist or may have decreased. If any such indication exists, the asset's recoverable amount is estimated. The carrying amount of the fixed asset is increased to the revised estimate of its recoverable amount but so that the increased carrying amount does not exceed the carrying amount that would have been determined had no impairment loss been recognised for the asset in prior years. A reversal of impairment loss is recognised in the Statement of Profit and Loss for the year.

After recognition of impairment loss or reversal of impairment loss as applicable, the depreciation charge for the fixed asset is adjusted in future periods to allocate the asset's revised carrying amount, less its residual value (if any), on written down value basis over its remaining useful life.

4.10. Revenue recognition

Revenue is recognized to the extent that it is probable that the economic benefits will flow to the Company and the revenue can be reliably measured. The following specific recognition criteria must also be met before revenue is recognised.



(I) Interest Income

The Company recognises Interest income by applying the effective interest rate (EIR) to the gross carrying amount of a financial asset except for purchased or originated credit-impaired financial assets and other credit-impaired financial assets. For purchased or originated credit-impaired financial assets, the Company applies the

credit-adjusted effective interest rate to the amortised cost of the financial asset from initial recognition. Such interests, where instalments are overdue in respect of non-performing assets are recognised on realization basis.

The EIR in case of a financial asset is computed

- a) As the rate that exactly discounts estimated future cash receipts through the expected life of the financial asset to the gross carrying amount of a financial asset.
- b) By considering all the contractual terms of the financial instrument in estimating the cash flows
- c) Including all fees received between parties to the contract that are an integral part of the effective interest rate, transaction costs, and all other premiums or discounts.

Interest income on all trading assets and financial assets required to be measured at FVTPL is recognised using the contractual interest rate as net gain on fair value changes.

Other Income: In respect of the other heads of income, the Company accounts the same on accrual basis.

(II) Recognition of revenue from sale of goods or services

Revenue (other than for Financial Instruments within the scope of Ind AS 109) is measured at an amount that reflects the considerations, to which an entity expects to be entitled in exchange for transferring goods or services to customer, excluding amounts collected on behalf of third parties. The Company recognises revenue from contracts with customers based on a five-step model as set out in Ind AS 115:

Step 1: Identify contract(s) with a customer: A contract is defined as an agreement between two or more parties that creates enforceable rights and obligations and sets out the criteria for every contract that must be met.

Step 2: Identify performance obligations in the contract: A performance obligation is a promise in a contract with a customer to transfer a good or service to the customer.

Step 3: Determine the transaction price: The transaction price is the amount of consideration to which the Company expects to be entitled in exchange for transferring promised goods or services to a customer, excluding amounts collected on behalf of third parties.

Step 4: Allocate the transaction price to the performance obligations in the contract: For a contract that has more than one performance obligation, the Company allocates the transaction price to each performance obligation in an amount that depicts the amount of consideration to which the Company expects to be entitled in exchange for satisfying each performance obligation.

Step 5: Recognise revenue when (or as) the Company satisfies a performance obligation

Processing fee which is not form part of effective interest rate has been recognised as and when it is accrued.

(III) Dividend Income

Dividend income is recognised when the Company's right to receive the payment is established. This is established when it is prohable that the economic benefits associated with the dividend will flow to the entity and the amount of the dividend can be measured reliably.

4.11.Finance cost

Finance costs represents Interest expense recognised by applying the Effective Interest Rate (EIR) to the gross carrying amount of financial liabilities other than financial liabilities classified as FVTPL.

The EIR in case of a financial liability is computed

- a) As the rate that exactly discounts estimated future cash payments through the expected life of the financial liability to the gross carrying amount of the amortised cost of a financial liability.
- b) By considering all the contractual terms of the financial instrument in estimating the cash flows
- c) Including all fees paid between parties to the contract that are an integral part of the effective interest rate, transaction costs, and all other premiums or discounts.

Interest expense includes issue costs that are initially recognised as part of the carrying value of the financial liability and amortised over the expected life using the effective interest method. These include fees and commissions payable to advisers and other expenses such as external legal costs, Rating Fee etc, provided these are incremental costs that are directly related to the issue of a financial liability.

4.12.Employee Benefits

Short Term Employee Benefits: All employee benefits payable wholly within twelve months of rendering the service are classified as short term employee benefits and they are recognized in the period in which the employee renders the related service. The Company recognizes the undiscounted amount of short-term employee benefits expected to be paid in exchange for services rendered as a liability (accrued expense)

Defined Contribution Plan

Eligible employees of the Company receive benefits from provident fund, which is a defined contribution plan. Both the eligible employees and the Company make monthly contributions to the Government administered provident fund scheme equal to a specified percentage of the eligible employee's salary. Amounts collected under the provident fund plan are deposited with in a government administered provident fund.

The Company's contribution to employee state insurance scheme is considered as defined contribution plans and is charged as an expense in the Statement of Profit and Loss based on the amount of contribution required to be made and when services are rendered by the employees.

4.13.Income taxes

Income tax comprises current and deferred income tax.

Current income tax for current year and prior periods is recognised at the amount expected to be paid or recovered from the tax authorities, using the tax rates and laws that have been enacted or substantively enacted by the balance sheet date.

Current income tax relating to items recognised outside profit or loss is recognised outside profit or loss i.e., either in other comprehensive income or in equity. Current tax items are recognised in correlation to the underlying transaction either in other comprehensive income or directly in equity. Management periodically evaluates positions taken in the tax returns with respect to situations in which applicable tax regulations are subject to interpretation and establishes provisions where appropriate.

Deferred income tax assets and liabilities are recognised for all temporary differences arising between the tax bases of assets and liabilities and their carrying amounts in the financial statements.

Deferred tax assets are reviewed at each reporting date and are reduced to the extent that it is no longer probable that the related tax benefit will be realised.

Deferred income tax assets and liabilities are measured using the tax rates and laws that have been enacted or substantively enacted by the balance sheet date and are expected to apply to taxable income in the years in which those temporary differences are expected to be recovered or settled. The effect of changes in tax rates on deferred income tax assets and liabilities is recognised as income or expense in the period that includes the enactment or substantive enactment date. A deferred income tax asset is recognised to the extent it is probable that future taxable income will be available against which the deductible temporary timing differences and tax losses can be utilised. The Company offsets income-tax assets and liabilities, where it has a legally enforceable right to set off the recognised amounts and where it intends either to settle on a net basis, or to realise the asset and settle the liability simultaneously.

4.14.Earnings per share

The Company reports basic and diluted earnings per share in accordance with Ind AS 33 on Earnings per share. Basic EPS is calculated by dividing the net profit or loss for the year attributable to equity shareholders (after attributable taxes) by the weighted average number of equities shares outstanding during the year.

For the purpose of calculating diluted earnings per share, the net profit or loss for the year attributable to equity shareholders and the weighted average number of shares outstanding during the year are adjusted for the effects of all dilutive potential equity shares. Dilutive potential equity shares are deemed converted as of the beginning of the period, unless they have been issued at a later date. In computing the dilutive earnings per share, only potential equity shares that are dilutive and that either reduces the earnings per share or increases loss per share are included.

4.15.Provisions

Provisions are recognised when there is a present obligation as a result of a past event, it is probable that an outflow of resources embodying economic benefits will be required to settle the obligation and there is a reliable estimate of the amount of the obligation.

When the effect of the time value of money is material, the enterprise determines the level of provision by discounting the expected cash flows at a pre-tax rate reflecting the current rates specific to the liability. The expense relating to any provision is presented in the statement of profit and loss net of any reimbursement.

4.16.Contingent liabilities

A contingent liability is a possible obligation that arises from past events whose existence will be confirmed by the occurrence or non-occurrence of one or more uncertain future events beyond the control of the Company or a present obligation that is not recognized because it is not probable that an outflow of resources will be required to settle the obligation. A contingent liability also arises in extremely rare cases where there is a liability that cannot be recognized because it cannot be measured reliably. The Company does not recognize a contingent liability but discloses its existence in the financial statements.

4.17.Cash flow statement

Cash flows are reported using the indirect method, whereby profit before tax is adjusted for the effects of transactions of a non-cash nature and any deferrals or accruals of past or future cash receipts or payments. The cash flows from regular revenue generating, investing and financing activities of the Company are segregated.

4.18.Segment Reporting

The Company is engaged in the business segment of Financing, whose operating results are regularly reviewed by the Board of Directors, which has been identified as being the chief operating decision maker, to make decisions about resources to be allocated and to assess its performance, and for which discrete financial information is available. The Company has concluded that the business of lending finance is the only reportable segment.

4.19.Leases

With effect from April 1, 2019, the Company has applied Ind AS 116 'Leases' to all lease contracts existing on April 01, 2019 by adopting the modified retrospective approach. Accordingly, the comparative information is not required to be restated.

The Company evaluates each contract or arrangement, whether it qualifies as lease as defined under Ind AS 116. A contract is, or contains, a lease if the contract conveys the right to control the use of an identified asset.

The Company as a lessee

The Company has elected not to recognise right-of use assets and lease liabilities for short term leases that have a lease term of less than or equal to 12 months and leases with low value assets. The Company determines the lease term as the non-cancellable period of a lease, together with periods covered by an option to extend the lease, where the Company is reasonably certain to exercise that option.

The Company recognises the lease payments associated with these leases as an expense in Statement of Profit and Loss on a straight-line basis over the lease term or another systematic basis if that basis is more representative of the pattern of the lessee's benefit. The related cash flows are classified as operating activities.

Wherever the above exception permitted under Ind AS 116 is not applicable, the Company at the time of initial recognition:

- measures lease liability as present value of all lease payments discounted using the Company's
 incremental cost of borrowing and directly attributable costs. Subsequently, the lease liability is
 increased by interest on lease liability, reduced by lease payments made and remeasured to reflect
 any reassessment or lease modifications specified in Ind AS 116 'Leases', or to reflect revised fixed
 lease payments.
- measures 'Right-of-use assets' as present value of all lease payments discounted using the Company's incremental cost of borrowing and any initial direct costs. Subsequently, 'Right-of-use assets' is measured using cost model i.e., at cost less any accumulated depreciation (depreciated on straight line basis over the lease period) and any accumulated impairment losses adjusted for any remeasurement of the lease liability specified in Ind AS 116 'Leases'

5. SIGNIFICANT ACCOUNTING JUDGEMENTS, ESTIMATES AND ASSUMPTIONS

The preparation of financial statements in conformity with the Ind AS requires the management to make judgments, estimates and assumptions that affect the reported amounts of revenues, expenses, assets and liabilities and the accompanying disclosure and the disclosure of contingent liabilities, at the end of the reporting period. Estimates and underlying assumptions are reviewed on an on-going basis. Revisions to accounting estimates are recognised in the period in which the estimates are revised and future periods are affected. Although these estimates are based on the management's best knowledge of current events and actions, uncertainty about these assumptions and estimates could result in the outcomes requiring a material adjustment to the carrying amounts of assets or liabilities in future periods.

Notes to the Financial Statements for the year ended March 31, 2024

In particular, information about significant areas of estimation, uncertainty and critical judgments in applying accounting policies that have the most significant effect on the amounts recognized in the financial statements is included in the following notes:

5.1. Business Model Assessment

Classification and measurement of financial assets depends on the results of the SPPI and the business model test. The Company determines the business model at a level that reflects how groups of financial assets are managed together to achieve a particular business objective. This assessment includes judgement reflecting all relevant evidence including how the performance of the assets is evaluated and their performance measured, the risks that affect the performance of the assets and how these are managed and how the managers of the assets are compensated. The Company monitors financial assets measured at amortised cost or fair value through other comprehensive income that are derecognised prior to their maturity to understand the reason for their disposal and whether the reasons are consistent with the objective of the business for which the asset was held. Monitoring is part of the Company's continuous assessment of whether the business model for which the remaining financial assets are held continues to be appropriate and if it is not appropriate whether there has been a change in business model and so a prospective change to the classification of those assets.

5.2. Fair value measurement

When the fair values of financial assets and financial liabilities recorded in the balance sheet cannot be measured based on quoted prices in active markets, their fair value is measured using various valuation techniques. The inputs to these models are taken from observable markets where possible, but where this is not feasible, a degree of judgment is required in establishing fair values. Judgments include considerations of inputs such as liquidity risk, credit risk and volatility. Changes in assumptions about these factors could affect the reported fair value of financial instruments.

5.3. Impairment of loans portfolio

The measurement of impairment losses across all categories of financial assets requires judgement, in particular, the estimation of the amount and timing of future cash flows and collateral values when determining impairment losses and the assessment of a significant increase in credit risk. These estimates are driven by a number of factors, changes in which can result in different levels of allowances.

It has been the Company's policy to regularly review its models in the context of actual loss experience and adjust when necessary.

5.4. Effective Interest Rate (EIR) method

The Company's EIR methodology recognises interest income using a rate of return that represents the best estimate of a constant rate of return over the expected behavioural life of loans given and recognises the effect of potentially different interest rates at various stages and other characteristics of the product life cycle (including prepayments and penalty interest and charges).

This estimation, by nature, requires an element of judgement regarding the expected behaviour and life-cycle of the instruments, probable fluctuations in collateral value as well as expected changes to India's base rate and other fee income/expense that are integral parts of the instrument.

5.5. Other estimates

These include contingent liabilities, useful lives of tangible and intangible assets etc.

KLM AXIVA FINVEST LIMITED Hyderabad

Notes on Financial Statements for the period ended March 31,2024

Rs in Lakhs

Note 6 - Cash and Cash Equivalents

Particulars (a) Cash on hand	As at March 31 , 2024	As at March 31, 2023
(b) Balance with banks	722.35	1,366.80
In current accounts In fixed deposits (with maturity of less than 3 months)	2,999,63	3,992,29 4,061.00
101116	3,721.98	9,420.0

Note 7 - Bank Balance Other Than Above

Particulars	As at March 31 , 2024	As at March 31 , 2023
(a) Balance deposits with maturity more than 3 months (b) On Escrow Accounts Unpaid Dividend account	3,086.45	1,755.4
TOTAL	3,086,45	1,755.49

Note 8 - Loans & Advances

		As at Mar	ch 31, 2024		
Particulars		At Fair Value			
	Amortised Cost	Through other Comprehensive Income	Through profit/loss	Designated at fair value through	Total
Loans			prorigioss	profit or loss	
(A) Gold Loan					
	1,06,750.72	Frank Land Land			
MSMF & Other Receivables Microtinance Loan	46.080,21				1,06,750,7
Microtulance Loan	19,264.89		-	-	46,080.2
Total (A) - Gross					19,264.89
(A) - G(035	1,72,095.82				
Less: Impairment loss allowance					1,72,095.83
ress turban ment loss attomance	1,608.99				
Total (A) - Net					1,608.99
10181 (21) - 1461	1,70,486.83				
(8)					1,70,186.83
(i) Secured by tangible assets					
(ii) Covered by Bank/Government guarantees	1,52,830.93				1.50.000.00
this Unsecured					1.52.830.93
1007 1 FER 1 1551 (J	19,264.89	-			19,264,89
Total (B) - Gross	-				19,264,89
(2)	1,72,095.82				1,72,095.82
Less: Impairment loss allowance	*				1,72,073.02
The state of the s	1,608 99				1,608 99
Total (B) - Net					Titled F
1-7	1,70,486.83				1,70,486.83
C					1,70,700.03
parts in India	-				
ti) Public Sector					
(ii) Olhers	1 22 000 00			2	
	1,72,095.82		1.14		1.72.095.82
lotal (C) - Gross	1 70 00 00				
	1,72,095.82		-		1,72,095.82
ess: Impairment loss allowance	1,608.99				
	1,608.99			16	1,608 99
otal (C) - Net	1,70,486.83				
	1,70,400.03				1,70,486.83



KLM AXIVA FINVEST LIMITED Hyderabad

Notes on Financial Statements for the period ended March 31,2024

Note 8 - Loans & Advances

Particulars			ch 31, 2023 It Fair Value		
	Amortised Cost	Through other			
		Comprehensive Income	Through profit/loss	value through	Total
(A)				profit or loss	
Gold Loan					
MSME & Other Receivables	93,796.18				
Microfinance Loan	37,840.92	-			93,796 [1
Total (A) - Gross .	14,395.87				37,840.93 14,395.83
l ess, Impairment loss allowance	1,46,032,97				
Total (A) - Net	1,568.39		- 1		1,46,032.93
	1,44,464.58		-	-	1,568.39
(6)				-	1,44,464.58
(i) Secured by tangible assets	1,31,637.10				
(ii) Covered by Bank/Government guarantees (ii) Unsecured				-	1.31.637 10
	14,395.87		- 1		
Total (B) - Gross	1,46,032.97		•		14,395,87
less: Impairment loss allowance	1,20,002.57	-			1,46,032.97
inflamment toss autowance	1,568.39				
Total (B) - Net	-			-	14,96,40,480 05
C)	1,44,464.58				10,58,00,30,469.77
oans in India					10,30,00,30,409.77
(i) Public Sector					
ii) Others					
otal (C) - Gross	1.46,032.97	-	-		1,46,032,97
	1,46,032.97		-		
ess Impairment loss allowance	1,568.39				1,46,032.97
olat (C) - Net	1,44,464.58		-	-	1,508.39
	3/11/102.50				1,44,461.58

Summary of ECL provisions

'articulars		F.Y. 2023-24		
Cold Loan	Stage I	Stage 2	Stage 3	Total
MSME & Other Receivables	0.52	3.14	278.82	282.
Alicrotinance Loan			891.73	891
Total Closing ECL provision	0.13	0.77	433 88	434.3
	0.65	3.91	1,604.43	1.608.9

Summary of ECL provisions

Particulars		F.Y. 2022-23		
Gold Loan	Stage 1	Stage 2	Stage 3	Total
MSML & Other Receivables	3.28	18.29	16.04	124.4
Microfinance Loan	0.06	25,90	1,040.84	618.
Total Closing ECL provision	14.06	5.22	444,70	384.7
Total Closing ECC provisibil	17.40	49.41	1,501.58	1,568.3

Note 10 - Other Financial Assets

Particulars (a) Interest accrued on fixed deposits	As at March 31, 2024	As at March 31, 2023
(b) Security Deposits (c) Other Receivables	180.46 L476.89 32.49	43.02 1,450.40 261.93
TOTAL	1,689.84	1,755,36

Note 11 - Current Tax Assets (Net)

Particulars	As at March 31, 2024	As at March 31, 2023
Advance fax and tax deducted at source	1,049.12	1,486.93
TOTAL		
TOTAL	1,049.12	1.486.93



Hyderabad

Notes on Financial Statements for the period ended March 31,2024

Rs in Lakhs

Note 12 - Deferred Tax

Deferred Tax Assets/(Liabilitles) Fixed Asset: Fiming difference on account of depreciation and	As at March 31 , 2024	As at March 31, 2023
amortisation Impairment of financial instruments Amortisation of expenses & income under effective interest rate me	169.30 404.95 -98.39	156.14 394.73 -133.04
Net deferred tax asset	475.85	417.82
	475.85	417.82

Note 15 - Other Non-Financial Assets

Particulars (a) Balance with revenue Authorities	As at March 31, 2024	As at March 31, 2023
GST receivable Income Tax Refund (b) Advances for land (c) Other Advances (d) Stock of Stationary	189.19 968.66 259.70 2.63	438.23 2.63
TOTAL	1,420.18	524.13

Note 16 - Debt Securities

Particulars	As at March 31, 2024	As at March 31, 2023
At Amortised Cost:		
(a) Secured Non-Convertible Debentures - Privately Placed	727.08	225 44
(b) Secured Non-Convertible Debentures - Public Issue		235.10
Total (A)	66,940.84	80,844.29
	67,667.92	81,079.39
Borrowings in India		
Borrowings outside India	67,667.92	81,079.39
example of the party of the par		
Tion		
TOTAL	67,667,92	81,079,39

Nature of Security:

Secured by way of first ranking pari passu charge on all movable assets and fixed assets, including book debts and receivables, cash and bank balances, loans and advances, both present and future of the Company and first ranking pari passu charge on the immovable property situated at Malligai Nagar, Kombai Village, Uthampalayam Taluk, Theni District, Tamil Nadu.

Extend of Security:

Equal to the value of one time (one hundred percentage) of the NCDs outstanding plus interest accrued thereon.

16.1 - Secured Non Convertible Debentures - Private Placement

Series wise classification of secured non convertible debentures

As at March 31 , 2024	As at March 31 , 2023
727.98	158.10
	62.70
	12.10
	2.20
727.00	2.20
	As at March 31 , 2024 727.08

Interest unse classification of secured non convertible debentures

Particulars	As at March 31 , 2024	As at March 31, 2023
Non Convertible Debentures - 12.5%		29,30
Non Convertible Debentures - 12%		155.30
Non Convertible Debentures - < 12%	727.08	50.50
TOTAL	727.08	235.10

Maturity wise classification of secured non-convertible debeutures

Particulars	As at March 31, 2024	As at March 31, 2023
Non Convertible Debeutures - 18 months maturity	678.08	
Non Convertible Debentures - 60 months maturity		220.80
Non Convertible Debentures - 36 months maturity	49.00	14.30
TOTAL	727.08	235.10



Less: EIR impact of transaction cost

TOTAL

Rs in Laklis

456.18

66,940.84

81,398.44 554.15

80,844.29

16.2 - Secured Non Convertible Debentures - Public Issue Series wise classification of secured non commertiale deb

Particulars	As at March 31 , 2024	4
Non Convertible Debentures 2023 - 24 Series (Public Issue IX)	1000	As at March 31, 2023
Non Convertible Debentures 2022 - 23 Series (Public Issue VIII)	8,678.38	
Non Convertible Debentures 2022 - 23 Series (Public Issue VIII)	13,612.96	73,612.96
Non Convertible Debentures 2022 - 23 Series (Public Issue VII)	14,688.09	18,798.56
Non Convertible Debentures 2021 - 22 Series (Public Issue VI)	8,036.82	15,551.43
Non Convertible Debentures 2021 - 22 Series (Public Issue V)	6,983.02	10,525.35
Non Convertible Debentures 2021 - 22 Series (Public Issue IV)	7,053.13	
Non Convertible Debentures 2020 - 21 Series (Public Issue III)	3,938.33	8,892.45
Non Convertible Debentures 2019 - 20 Series (Public Issue II)	2,982.19	6,306.99
Non Convertible Debentures 2018 - 19 Series (Public Issue I)		3,184.62
Sub Total	1,424.10	4,526.08
Less: EIR impact of transaction cost	67,397.02	81,398.44

Interest torse classification of secured non convertible debentures

Particulars	As at March 31, 2024	As at March 31, 2023
Non Convertible Debentures - > 12% Non Convertible Debentures - 12% Non Convertible Debentures - > 11.5% to 11.86% Non Convertible Debentures - > 11.25% to 11.5% Non Convertible Debentures - 11% to 11.25% Non Convertible Debentures - < 11% Sub Total Less EIR impact of transaction cost TOTAL	1,424,10 599.47 6,321.05 363.08 15,429.93 43,259.39 67,397.02 456.18	2,274.99 2,850.56 6,810.64 2,444.58 15,990.60 51,027.07 81,398.44 554.15

Maturity wise classification of secured non convertible debentures

Particulars	As at March 31, 2024	As at March 31, 2023
Non Convertible Debenfures - 82 months maturity	1,996.30	1,551.65
Non Convertible Debentures - 80 months maturity	1,709.46	948.53
Non Convertible Debentures - 78 months maturity	1,076.26	1,837.19
Non Convertible Debentures - 75 months maturity	2,177.35	,
Non Convertible Debentures - 72 months maturity	1,424.10	2,177.35
Non Convertible Debentures - 60 months muturity	27,646.31	1,424.10
Non Convertible Debentures - 45 months maturity	27,040.31	28,710.95
Non Convertible Debentures - 36 months maturity	12.040.54	202.43
Non Convertible Debentures - 24 months maturity	13,040.54	13,948.93
Ion Convertible Debentures - 18 months maturity	7,407.60	12,324.96
Non Convertible Debentures - 16 months maturity	3.131.54	6,892.49
	5,310.20	6,030.00
Non Convertible Debentures - 13 months maturity	2,477.36	2,525.53
ion Convertible Debentures - 12 months maturity		2,824.29
ub Total	67,397.02	81,398.44
Less: EIR impact of transaction cost	456.18	554,15
TOTAL.	66,940.84	80,844.29

Note 17 - Borrowings (Other than Debt Securities)

Particulars	As at March 31 , 2024	As at March 31, 2023
At Amortised Cost:	110000000000000000000000000000000000000	A9 at 191a(11 51 , 2023
(a) Term Loan		
Indian Rupee Loans from Banks (Secured)	10,646.12	3,941.88
(b) Loans repayable on demand		
Cash credit / overdraft facilities from banks (Secured) Less: EIR impact of transaction cost	5,131.13	3,660.66 39.72
Total (A)	15,777.25	7,562,82
Borrowings in India	15,777,25	7,562.82
Borrowings outside India		7,302.02
TOTAL	15,777.25	7,562.82



Notes on Financial Statements for the period ended March 31,2024

Rs in Lakhs

Nature of Security:

(a) Term Ivan Irom bank -

rtículars	Primary	Cultural	
	The loans are secured by	Colfateral	Guarantors
(Release Order No. (CF/2220/069 dated 25-08-2023)	hypotheration of respective vehicles against which the loans have been availed	Nif	Nil

(iselease Order No :CF/22360034 dated 26-09-2023)	loans have been availed			
ticulars	Primary	Calledon		
		Collateral	Guarantors	
		a. Exclusive Equitable Mortage charge over the commerical plot bearing survey number:Sy.no 549,570/3-2,570 /3-3, Situated at door no 5/699, nuringoor Thekkummuri, Chalakkudy. 680308, Admeasuring total Area. 4.09 Acres, Belonging to KLM Axiva Finvest Limited(Sale Deed No.561/2019).	1. Shibu 1 Varghese 2.Biji Shibu	
State Bank of India -Term Loan of Rs 125.00Crs	Hypothecation of Book Debts, Loan Receivables and other	b. Exclusive Equitable Mortgage charge over the Commercial Plot bearing Survey Number: Sy. No 379 / 12 and 379 / 2, situated near Vallakkunnu junction, Oppo Two Pole Structure No. IIKU/RS/207, R S Road, Vallakkunnu, Uringlakuda, Thrissur 680683 Admeasuring Total Area: 2.93 Acres, Belonging to KLM Axiva Finvest Limited [Sale Deed No 12911/2022).		
(Sanction Letter dated 29-12-2023)	Current Assets on First Pari Passu basis with Debenture Tzustees of the Company and other Banks in MBA. Ar. No d.E bea Eda Adt Lim Surr Nor	c. Exclusive Equitable Mortgage charge over the Commercial plot bearing Survey Number: 5y. No L267/g-z,with a commercial building hearing Door No 30/564 of Kothamangalam Municipality, in Kothamingalam Village,Kothamangalam Taluh Ernakulam District, Admeasuring Total Ar." 7.78 Ares,Belonging to KLM Axiva Finvest Limited (sare Deed No836/2022).		
		d. Exclusive Equitable Mortgage Charge over the commercial building bearing Survey number: Re-Sy. No 26/2, all in block no 280, situated in Edappally North Village, Kanayannur Taluk, Ernakulam District, Admeasuring Total Area: 3.24 Ares, Beforging to KLM Axiva Finvest Limited (Sale Deed No 1854/2019) and commercial building bearing survey. Number: Re-sy. No 26, all in block no 280, situated in Edappally North Village, Kanayatmur Talulq Ernakulam District Admeasuring Total-Area: 1.75 Ares, Belonging to Shibu T. V. (Sale Deed No 5327 / 2014).		
		e. Exclusive Charge(Lien) Over the Fixed Deposit of Rs 21.85 Crs (Rs. 11.85 Crs + Rs 10.00 Cr) held in the name of the company with SBI		
Indian Overseas Bank - Term Luan of Rs. 20.00 Crores (Sanction Letter Dated 08-11-2023)	Exclusive first charge by way of assignment/hypothecation of Book Debts (principal amount pertains to Standard / regular underlying Assets) with asset coverage of 1.4.3 times of the Loan component at any point of time during the currency of the Loan.	30% of the exposure by way of fixed deposits.	1 Shibu Theckumpurat Varghese 2 Biji Shibu	

articulars	Primary	Collateral	Guarantors
		EM of Property admeasuring to 7.92 ares of land situated under Sy No 1160/6B of village Kothamangalam, Taluk Kothamangalam, District Ernakulam, in the name of M/s KLM Axiva Finvest Limited together with all buildings, existing and / or to be constructed thereon in future.	1. Shibu T. Varghes 2. Biji Shibu
	Hypothecation of Book debts, Loan Receivables and other	2. EM of property admeasuring to 9.27 Ares of land situated under Sy No 1160/6A, 1160/6B of village Kothamangalam, Taluk Kothamangalam, District Ernakulam, in the name of M/s KLM Axiva Pinvest Limited logether with all buildings, existing and / or to be constructed thereon in future.	
South Indian Bank (Limit - Rs 10.00 Crores) current assets on first pari passu basis with Debenture Trustees of the company and (Sanction Letter dated 13-02-2024) other banks on MBA Asset	passu basis with Debenture Trustees of the company and other banks on MBA Asset coverage ratio of not less than	3. EM of property admeasuring to 8.75 Ares of land situated under Sy No 1159/9 village Kothamangalam, Taluk Kothamangalam, District Ernakulam, in the name of M/s KLM Axiva Finvest Limited together with aff buildings, existing and / or to be constructed thereon in future.	
	4. EM of property admeasuring to 63.94 arcs (61.92 Arcs + 2.02 Arcs) situated under Sy No 571/3-20 (61.92 Arcs) and 571/4-4 (2.02 Arcs) of village Muringoor Thekkummuri, Tafuk Chafakudy, District Thrissur, in the name of M/s KLM Axiva Finvest Limited together with all buildings, existing and / or to be constructed thereon in future.		
		5. EM of property adneasuring to 22.80 Ares of land situated under old Sy No 269/1C/2 & 269/1B/1; Re Sy No: 136/7 of village patrimation, Taluk Kumathunadu, District Ernakulani, in the name of M/s KLM Axiva Finvest Limited together with all buildings, existing and / or to be constructed thereon in future.	

	First ranking pari passu charg	1. EM of 54.73 Ares (135.18 cents) of dry residential vacant land under Sy no 322/4 of 8.90 ares & Sy No 322/5 of 45.83 ares under TP No 18468, of Valakam Village, Valakam GP, Kunnakkat Desom, Muvattupuzha SRO, Muvattupuzha Taluk, Ernakulani District, Kerala standing in the name of M/s. KLM Axiva Finvest Limited.		
Dhanalakshi Bank (Limit - Rs 9.00 Crores) (Sanction Letter dated 12-07-2023)	with existing secured creditors including debenture trustees on all movable assets inclusing book debts and receivables, cash and bank halances, Loans & advances both present and future of the company at a margin of 30%. (For DP calculation only gold loan portifolfo to be reckoned at the	residential building standing thereon bearing. Door Nos 5-173 & 5-174 under Re Sy no. 470/11-3-3 of 21.22 Ares, Re Sy no. 470/11-3-2 of 22.54 Ares, Re Sy 470/11-3-2 of 22.54 Ares, Re Sy 470/11-3-2 of 22.54 Ares, Re Sy 470/11-1-2 of 19.95 Ares, Re Sy 470/11-3 of 3.24 Ares, Re Sy 470/2 of 8.44 Ares and Re Sy 470/15 of 4.70 Ares at Block 32, Ward No. V, TP No. 6822 of Mazhuvannur Village, Mazhuvannur GP, Veettoor Desom, Puthencruz SRO, Kunnathunadu Taluk, Ernakulam (Dist), kerafa standing in the name of M/s. KLM Axiva Finvest Limited.	1. Shibu T Varghe 2. Biji Shibu	
	stipulatedmargin level of 30%, cover period upto 60 days	3. EM of 19.94 Ares (49.25 cents) of dry residental vacant land under Re Sy No 385/2-2-4 of 6.07 Ares, Re Sy No 385/2-2-5 of 7.80 Ares and Re Sy No 385/2-2-6 of 6.07 Ares (Combined Old Sy No. 100/10) at Block 6, TP No. 1957, Koovappady village, Koovappady GP, Imuri Desoni, Perumbavoor SRO, Kunnathunad Taluk, Ernakulam (Dist) Kerala, in the name of M/s. KLM Axiva Finvest Limited.		
		1. Exclusive Equitable Mortage charge over the commercial plot bearing survey number: Sy.no 549,570/3-2,570/3-3, Situated at door no 5/699, muringoor Thekkummuri, Chalakkudy, 680308, Admeasuring total Areast.09 Arnes, Belonging to KLM Axiva Finvest Limited (Sale Deed No.561/2019).	I. Shibu T Varghese 2.Biji Shibu	
State Bank of India (Limit- Rs 25 00 Crores) (Sanction Letter dated 29-12-2023) Loan Re Current Passu b. Trustees	Hypothecalion of Book Debts	Hypothecalion of Book Debts ,	2 Exclusive Equitable Mortgage charge over the Commercial Plot bearing. Survey Number Sy. No 379 / 1,-2 and 379 / 2, situated near Vallakkunnu junction, Oppo. Two Pole Structure No. IfKU/RS/207, R.S. Road, Vallakkunnu, Irinjalakuda, Thrissur 680683 Admeasuring Total Area: 2.93 Acres, Belonging to KLM Axiva Pinvest Limited [Sale Deed No 1291/2022).	
	Loan Receivables and other Current Assets on First Pari Passu basis with Debenure Trustees of the Company and other Banks in MBA	3.Exclusive Equitable Mortgage charge over the Commercial plot bearing Survey Number: Sy. No L267/g-z.with a commercial building bearing Door No 30/564 of Kothamangalam Municipality, in Kothamingalam Village.Kothamangalam Taluh Ernakulum District, Admeasuring Total Ar.** 7.78 Ares,Belonging to KLM Axiva Finvest Limited (sale Deed No 836/2022).		
		4. Exclusive Equitable Mortgage Charge over the commercial building bearing Survey number: Re-Sy, No 26/2, all in block no.280, situated in Edappally North Village, Kanayannur Taluk, Ernakulam District. Admeasuring Total Area: 3.24 Ares, Belonging to KLM Axiva Finvest Limited (Sale Deed No 1854/2019) and commercial building bearing survey Number: Re-sy. No 26. all in block no.280, situated in Edappally North Village, Kanayannur Talulq Ernakulam District Admeasuring Total Area: 1.75 Ares, Beronging to Shibu T.V. Sale Deed No 5327. / 2014)		
		5. Exclusive Charge(Lien) Over the Fixed Deposit of Rs 21.85. Crs (Rs. 11.85. Crs + Rs 10.00 Cr) held in the name of the company with 5Bf		

Note 18 - Subordinated Liabilities

Particulars	As at March 31, 2024	As at March 31, 2023
At Amortised Cost:		110 45 1/1000
(a) Subordinated Debts	73.621.22	47.845.5
(b)Tier- 1 Capital - Perpectual Debt Instruments	3,538.53	2,443.9
Iotal (A)	77,159.75	50,289.4
Subordinated liability in India Subordinated liability outside India	77.159.75	50.289.4
TOTAL	77,159,75	50,289.4



Notes on Financial Statements for the period ended March 31,2024

Rs in Lakhs

Note 18 -	Subordinated	Liabilities
-----------	--------------	-------------

Particulars At Amortised Cost:	As at March 31, 2024	As at March 31, 2023
(a) Subordinated Debts (b) Fier- 1 Capital - Perpectual Debt Instruments Total (A)	73,621.22 3,538.53 77,159.75	47,845.52 2,443.93
Subordinated fiability in India Subordinated fiability outside India	77,159.75	50,289.45 50,289.45
TOTAL	77,159.75	50,289,45

18.1 - Unsecured Subordinated Debt - Private Placement

Series wise classification of unsecured subordinated debt

Particulars Unsecured Subordinated Debt 2020 - 22,2022-23 and 2023-24 Series	As at March 31, 2024	As at March 31, 2023
Unsecured Subordinated Debt 2019 - 20 Series	60,761.83	27,632.67
Unsecured Subordinated Debt 2018 - 19 Series	11,593.33	11.593.33
Insecured Subordinated Debt 2017 - 18 Series Insecured Subordinated Debt 2016 - 17 Series	213.08	8,354.2 265.3
TOTAL	73,621.22	47,845.5.

Interest wise classification of unsecured subordinated debt

Particulars Unsecured Subordinated Debt - >12.5%	As at March 31, 2024	As at March 31, 2023
Unsecured Subordinated Debt - 12.5%	1,015.26	1,284.57
Unsecured Subordinated Debt - 12,25%	174.20	201.21
Unsecured Subordinated Debt - 12%	388.63	376.13
Unsecured Subordinated Debt < 12%	5,160.78	3,369.15
TOTAL.	66,882.35	42,614.46
	73,621.22	47,845.52

Maturity wise classification of unsecured subordinated debt

Particulars Unsecured Subordinated Debt - 5 to 6 years maturity	As at March 31, 2024	As at March 31, 2023
	4,265.07	4,351.23
Unsecured Subordinated Debt - 5 years maturity TOTAL	69,356.15	43,494.29
TOTAL	73,621.22	47.845.52

Note 19 - Other Financial Liabilities

Particulars (2) Interest a wall and the	As at March 31, 2024	As at March 31, 2023
(a) Interest payable on debt securities	4,193.17	3,594,98
(b) Interest payable on subordinated debts (c) Interest payable on PDI	2,440.24	2,346.61
d) Others	70.11	28.79
TOTAL	169.01	642.89
TOTAL	6,872.53	6,613.26

Note 20 - Current Tax Liabilities (Net)

Particulars	As at March 31 , 2024	As at March 31 , 2023
(a) Income tax provision	772.58	694.86
	772.58	694.86

Particulars	As at March 31, 2024	As at March 31, 2023
(a) Statutory remittances (b) Gratuity Payable	80.59	108.59
(c) Other Payables	183.81	124.51
	322.56	
TOTAL		_
TOTAL	586.96	233.10



Notes on Financial Statements for the period ended March 31,2024

Rs in Lakhs

Note 22 - Equity Share Capital

The reconciliation of equity shares outstanding at the beginning and

Particulars Authorised	As at March 31, 2024	As at March 31, 2023
250,000,000 (March 31, 2023, 250,000,000) equity Shares of ₹10/- each	25,000.00	25,000.00
Issued, Subscribed & Fully Paid Up	25,000.00	25,000.0
0.54.00.857(March 31, 2023-20,54.00.857) equity Shares of €107-each	20,540.09	18,672.8
OTAL,	20,540.09	18.672.8

i. Reconciliation of the number of shares and amount outstanding at the beginning and at the end of the

Particulars	and at the end of the year		
As at March 31, 2023	In Numbers	Amount	
Shares Issued during the Year	18,67,28,078	18,672.81	
As at March 31, 2024	1,86,72,779	1,867,28	
	20 54 00 857	20.540.00	

ii. Terms / Rights attached to equity shares
The Company has only one class of equity shares having a par value of ₹10/- per share. Each holder of equity shares is entitled to one vote per share.

In the event of liquidation of the Company, the holders of equity shares will be entitled to receive remaining assets of the Company, after distribution of

all preferential amounts, if any. The distribution will be in proportion to the number of equity shares held by the shareholders.

iii. Details of equity shareholders holding more than 5% Shares

Name of shareholder	As at March 3	1,2024	As	
tibu T Varghese	No: of shares	% of Holding	No: of shares	1. 2023 % of Holding
fevamma Varghese iji Shibu	3,49,78,109.00 1,15,48,127.00	17.03 5.62	3,17,98,281 1,04,98,298	17.0
en Elu Shiba	2,39,55.314.00 97,61,489.00	11,66	2,21,96,740	5.63

Note 23 - Other Equity	Top specific (1)
Particulars	
Securities Premium	Amount
As at March 31, 2023	
Add: Additions upon share issue	3,165.95
As at March 31, 2024	-1,867.28
Statutory Reserve	1,298.68
As at March 31, 2023	
Add: Additions/(Deductions) during the year	4 000 10
As at March 31, 2024	1,078.13
Ca. of Printers 21, 2024	460.57
General Reserve	1,538.70
As at March 31, 2024	
Utilised during the year	4.08
Revaluation reserve	
As at March 31, 2023	
Add: Additions/(Deductions) during the year	693.15
As at March 31, 2024	10.1-
	691.24
Retained Earnings	
As at March 31, 2023	4.040.44
Add: Profit for the year	1,842.66
Less: Dividend	2,302.87
less: Transfer to statutory reserve	-560,30
	-460.57
l'otal Other Equity	3,124.66
As at March 31, 2023	
As at March 31, 2024	6,783.97
	6,657,36



Nature and purpose of Reserves

Securities premium

This Reserve represents the premium on issue of equity shares. The reserve can be utilised only for the purposes in accordance with the provisions of the Companies Act. 2013.

Statutory reserve

Statutory Reserve is created as per the terms of section 45-IC(1) of the Reserve Bank of India Act, 1934. It requires every non-banking finance institution which is a Company to create a reserve fund and transfer therein a sum not less than twenty percent of its net profit every year as disclosed in the statement of profit and loss before any dividend is declared. The Company has appropriated 20% of the Profit After Tax to the fund for the year.

General reserve

Under the erstwhile Companies Act 1956, general reserve was created through an annual transfer of profit for the period at a specified percentage in accordance with applicable regulations. After the introduction of Companies Act 2013, the requirement to mandatorily transfer a specified percentage of the net profit to general reserve has been withdrawn. However, the amount previously transferred to the general reserve can be utilised only in accordance with the specific requirements of the Companies Act, 2013.

The revaluation reserves represents the gain/ loss attained by the company while revaluing its assets to fair market value. During the year, the company revalued some of its landed property and the gain/loss has been transerred to revaluation reserve.

Retained earnings

This reserve represents the cumulative profits of the Company.

Note 24 - Interest two

Particulars		
On financial assets measured at amortised cost: (i) Interest on Loans	March 31, 2024	March 31, 2023
Gold Loan MSME & Other Loans Microfinance Loans (ii) Interest on deposit with banks (iii) Other interest income	22,055,95 5,321.87 2,904.20 277.05 3,42	18,008.5 5,680.4 3,356.2 488.7 6.0
TOTAL	30,562.49	27,540.0

Note 25 - Other Income

Particulars		
Commission Income	March 31, 2024	March 31, 2023
Processing Fee	469.76	175.68
Notice Charge	i61.18	
Miscellaneous Income	20.02	12.2
Dosing Charges	2.09	142.1
Documentation charges	167.52	
Profit on Investment	209.25	
TOTAL		4.83
	1,029.83	334.91

Note 26 - Finance Cost

Particulars			
On financial liabilities measured at amortised cost:	March 31, 2024	March 31, 2023	
Interest on Borrowings (other than debt securities) Interest on Subordinate Debt Interest on Debenture Interest on PD) Others Interest on delayed payment of income tax	1,066.32 6,125.95 7,903.59 380.09	496.99 6,137.10 7,455.10 247.20	
TOTAL	15,476.76	14,336,49	

Note 27 - Impairment on Financial Instruments

Particulars		
In financial assets measured at amortised cost:	March 31, 2024	March 31, 2023
Loan Assets	40.60	71.98
FOTAL	40.60	71.98



Notes on Financial Statements for the period ended March 31,2024

Rs in Lakhs

Note 28 - Employee henefits expenses

	March 31, 2024	
alaries & Wages	March 31, 2024	March 31, 2023
Contributions to provident and other funds	6,266.16	4,877.0
cratuity content and other fullus	391.41	293.8
TOTAL	73.05	
IUTAL	6,730.63	5.232

Note 29 - Depreciation, amortisation and impairment

epreciation of tangible assets	March 31, 2024	March 31, 2023
mortisation of intangible assets	878.50	1,080.39
0.000	14.23	14,37

Particulars		
Advertisement	March 31, 2024	March 31, 2023
Audit Expenses	268.91	184.3
Audit Fee	0.40	0.4
Bank Charges	11.50	11.5
Business Promotion	67.53	39.0
Celebration Expense	132,34	129.9
	12.51	9.1
Collection Expenses	1,25	3.:
Computer & Software Expenses	14.39	
Corporate social responsibility expenditure	37.57	17.1
Crisil rating expenses	0.99	24.3
Customer Meet expenses	12.56	2.7
Cibil Charges		5.1
Debenture Trustee Remuneration	3.15	4.7
Discount Given	1,21 120,32	1.2
Electricity Charges	170.64	70.9
Fuel Expenses		126.5
naugural Expense	15,44	14.2
incentive	5.59	21.1
asurance Charges	770.56 172,28	957.5
nternet Charges	39.32	21.8
.egal Expense		31,6
oss on Auction Gold	52.86	30.9
loss on sale of Fixed Assets	J7.55	68.7
Marketing Expenses	11,53	
deeting Expenses	4.63	5.5
tembership Fee	22.22	36.6
liscellaneous Expense	1.09	2.0
Vewspaper & Periodicals		0.10
Hice Expense	1.41	1.78
Ostage	39.89	162.53
rinting & Stationery	105.58	36.11
rofessional Fee	65.61	107.33
oblic Isaue	147.62	97.33
lates & Taxes	33,30	246.07
ent		42,10
epairs and Maintenance	2,140.49	1,636.20
epairs and Maintenance-Bulkling	20.76	12.40
OC Filing Charge	4.03	6.31
itting Fees	8.10	14.67
aff Training Expense	91.47	6.00
elephone charges	83,79	99.88
avelling expenses	370.16	73.87
ST & flood cess Paid	157,97	299.07
ehicle Maintenance	5 97	
ater Charges	10.40	6.99
OTAL	5,434.18	7.31 4,676.94

Note - 30.1 Payment to the auditors of

Particulars	For the year end	For the year ended		
As auditors - statutory audit	March 31, 2024	March 31, 2023		
For taxation matters	9.20	9.2		
OTAL	2.30	2.3		
	11.50	11.50		



Notes on Financial Statements for the period ended March 31,2024

Rs in Lakhs

Designation Whole-time Director Director

Chief Executive Officer

Chief Fluuncial Officer

Company Secretary

Independent Director

Independent Director

Independent Director

Director

Note 31 - Income Tax

The components of income tax expense for the year ended March 31, 2024 and year ended March 31, 202

Varticulars Varticulars		
	For the year er	ded
Current lax	March 31, 2024	March 31, 2023
Deferred Tax	772.58	694.86
Income tax expense reported in statement of profit and loss	-58.03	-65.18
25 A THINK HAS	714.55	629.68

Note 32 - Earnings per share

	For the year en	ded
Net profit for calculation of basic earnings per share	March 31, 2024	March 31, 2023
Weighted average number of shares used as denominator for calculating basic and diluted earning per share	2,302.87	1,833.10
Basic and diluted earnings per share (Rs.)	2,023,40	1,376.54
	1.14	1,33

Note 35 - Related party disclosures

Names of Related Parties

(A) Key Management Personnel

l) Shibu Thekkumpurathu Varghese

2) Biji Shibu

3) Manoj Raveendran Nair

4) Thanish Dalee

5) Naveena P Thampi

6) Kaippillil Mathew Kuriakose

7) Joseph Paul Menacherry

8) Abraham Thariyan

9) Sreemvasan Thettalil Parameswaran Pillai

(iii) Sivadas Chelloor

11) Ambramoti Puroshothaman

12) Issac Jacob

13) Srikanth G Menon

(B) Entities in which KMP / Relatives of KMP / Director can exercise significant influence

I) KLM Tiana Gold & Diamonds Private Limited

2) Payyoti Granites Private Limited

3) Ente Naadu Nidhi Limited

4) Axiva Mfin Limited - Strike Off

5)Carbomix Polymers (India) Private Limited

6) FSAT Financial Holdings Private Limited

7) M P Joseph's IGNANA Kendra (OPC) Private Limited

8) Astoria Nidhi Limited

(C) Relatives of Key Management Personnel

Elen Ela Shibo Erm Lizbeth Shibu

Aleyamına Varghese Vithya Mothew

Aswathy R

Lalgin C Kurian

Lakshini P.S

d/o Shibu Thekkumpurathu Varghese d/o Shibu Thekkumpurathu Varghese Mother of Shibu Thekkumpurathu Varghese

Independent Director (Resigned on 19-05-2023)

Independent Director (Ceased due to vacation on 08-11-2023)

Company Secretary (Resigned on November 10, 2023)

Independent Director (Retired on 12-04-2023)

w/o Thanish Dalee

w/o Manoj Raveendran Nair

h /o Navecna P Thampi w/o Srikanth G Menon

Particulars	Related P	Relatives of Related Party		
	A5 at March 31, 2024	As at March 31, 2023	As at March 31, 2024	As at March 31, 2023
shares subscribed including share premium		2,315.71		2,315.71
Purchase of listed NCD of the Company				
Purchase of sub-debts of the Company			2.50	-
Interest paid on listed NCD	1.10		0.48	0.17
Bonus Shares issued	54.00		22.51	0.17
Remuneration paid	233,33	166.57	22.31	
Dividend paid	145.79	100.57		
sitting Fees	6.20		68.56	2



Hyderabad

Notes on Financial Statements for the period ended March 31, 2024

Rs in Laklis

Balance outstanding as at the year end: Asset/ (Liability)

Particulars	Related P	arty	Relatives of I	Palaton Darte
Investment in Subsidiary Company	As at March 31, 2024	As at March 31, 2023	As at March 31, 2024	As at March 31, 2023
Equity shares subscribed NCD - Listed	5,893,34	3,179,83	2,793.18	4,758.9
ubordinate debt		2.50	2.00	
nterest payable on NCD			4.00	
		0.26	0.09	

Note:

Related parties have been identified on the basis of the declaration received by the management and other records available and the same has been relied upon by the auditors

Note 36 - Capital

Capital Management

The Company's objective is to maintain appropriate levels of capital to support its business strategy taking into account the regulatory, economic and commercial environment. The Company aims to maintain a strong capital base to support the risks inherent to its business and growth strategies. The Company endeavours to maintain a higher capital base than the mandated regulatory capital at all times.

The Company's assessment of capital requirement is aligned to its planned growth which forms part of an annual operating plan which is approved by the Board and also a long range strategy. These growth plans are aligned to assessment of risks- which include credit, liquidity and interest rate. The Company monitors its capital to risk-weighted assets ratio (CRAR) on a regular basis through its Assets Liability Management Committee (ALCO).

Regui	lator	y Ca	pital

l'articulars Tier I Capital	As at March 31, 2024	As at March 31, 2023
Tier II Capital	29,452.20	26,698,76
Total capital	15,110.84	13,797.42
Risk Weighted Assets	44,563.05	40,496.18
Tier I CRAR	1,68,633.47	1,60,245.31
Fier II CRAR	15.61%	16.66%
Fotal capital ratio	6.01%	8.619
Assert Manager and Color of the	23.62%	25.27%

Regulatory capital consists of Tier Lyapital, which comprises share capital, share premium, Perpectual Debt Instructment, statutory reserve and retained earnings including current year profit. The other component of regulatory capital is other Tier 2 Capital Instruments.



Hyderabad

Notes on Financial Statements for the year ended march 31, 2024

Note 13 - Property, Plant and Equipment

Particulars	Land	Computers and data processing	Electrical Installations and	Furniture and	Building	Office	Motor	Capital Work in	Total
		units	Equipment	0		shandinha	Vehicles	brogress	
Cost:									
Deemed cost as at 1st April 2023	6,396.33	399.67	247.04	2,889.10	592.48	904.18	3033	855	
Additions	213.71	98.80	38.68	1,214.87		156.69	75.81	00000	12,014,32
Dispusals	1	1	,	,		- 1		71.660,1	89.1097
									1
Depreciation:									
Disposals	1		,						
Depreciation charge for the year		170.98	5.23	518.75	56.29	116.48	10.78		878.50
Сапуing Amount:									
As at 31st March 2023	6,396.33	399.67	247.04	2,889.10	592.48	90/4 16	00.00		
As at 31st March 2024"	6,610.03	327.49	280.50	3,585.22	536.20	04.70	30.33	555.18	12,014.32

Lakhs
4.90
09'9
RS
2
amounts
asset
Repossessed
16

Note 14 - Other Intangible Assets

Particulars	Computer
Cost:	Southair
Deemed cost as at 1st April 2023	86-06
Additions	30 60
Dispresals	
Accumulated Amortisation:	
Disposals	
Amortisation charge for the year	14.23
Carrying Amount:	
As at 31st March 2023	89 06
As at 31st March 2024	\$ 7 7 FF





KLM AXIVA FINVEST LIMITED Hyderabad

Notes on Financial Statements for the year ended march 31, 2024

Note 33 - Maturity analysis of assets and liabilities

The table below shows an analysis of assets and liabilities analysed according to when they are expected to be recovered or settled and considering contractual terms. For Loans and advances to customers, maturity analysis is based on expected repayment behaviour.

Particulars		As at March 31, 2024			As at March 31 2022	
	2		Total	Within 12		
ASSETS	TOTAL	Arrer 12 months		months	After 12 months	1014
Financial Assets						
Cash and Cash Equivalents						
Bank Balance Other than above	3,721.98	-	3,721,98	9,420,09	•	00 0010
Coans	3,086.45		3,086,45	1,755.45		1 755 45
	1,23,868,22	48,227.60	1,72,095,82	11062074	00 404 00	1,722.45
- Adjustment on account of ETK/ ECL		-1 608 90	1 200 000	4,10,020,14	35,404.23	1,46,032,97
Investments		100001	-1,000,39		-1,568,39	-1,568,39
Other Financial Assets		1		,		1
Non-Financial Assets	212.95	1,476.89	1,689,84	304.95	1,450,40	1 755 36
Current Tax Assers (New		,	,			
Deffered Tax Accese (New)	1,049.12	,	1,049.12	1.486.93		1 402 03
December Direct and Tourisment		475.85	475.85		41700	1,400.93
Foresty, Flant and Equipment		13 087 50	12 007 20		41/.02	417.82
Other Intangible Assets		230000	06.797.61		12,014.32	12,014.32
Other Non-Financial Assets	001	10.011	116.67	4	86.06	86.06
Total Assets	61.60	1,230.99	1,420.18	524.13		57413
LIABILITIES	1,32,127.92	63,906.51	1,96,034.43	1,24,120.29	47,809.36	171 929 65
Financial Liabilities						
Payables						
Debt Securities					4	1
- Adjustment on account of FIR	78,192.60	39,931.50	68,124.10	22,914,90	58,719.64	83,634.54
Borrowings (Other than Debt Servicines)		456.18	-456.18		-554.15	554 15
Subordinated Liabilities	7,886.57	7,890.68	15,777,25	4,740.27	2822.55	7 562 83
Other Tingacial Habilities	68.688.63	67,269.92	77,159,75	8,901.31	41 388 14	50 300 4E
Non-Financial Liabilities	3,020,41	3,852.12	6,872,53	2,211.02	4.402.24	6 613 36
(Ingentias liabilities (Net)		*				07'010'0
Other Non-Financial Lambras	772.58	•	772.58	694.85		20 707
Total Tabilities	586.96	•	586.96	233.10		038.00
TOTAL CHARACTERS	50,348.95	1,18,488.04	1 68 836 99	20 405 44	- Oc. 1999	233.10
Net	81.778.97	.54 581 53	27 107 AA	37,070,4%	75///001	1,46,472,87
	100000	Con Townson	Z/ W/ 24	10 VCV VO	PO 000 AC	



Hyderabad

Notes on Financial Statements for the year ended march 31, 2024

Note 34 - Risk Management

Risk is an integral part of the Company's business and sound risk management is critical to the success. As a financial lending institution, the Company is exposed to risks that are particular to its lending and the environment within which it operates. The Company has a risk management policy which covers risk associated with the financial assets and liabilities. The principal objective in Company's risk management processes is to measure and monitor the various risks that Company is subject to and to follow policies and procedures to address such risks.

The Company's Risk Management Committee of the Board of Directors constituted is responsible for the overall risk management approach, approving risk management strategies and principles.

The Risk Management Committee shall be responsible for the following:

- I. Reviewing the operations of the organization followed by identifying potential threats to the organization and the likelihood of their occurrence, and then taking appropriate actions to address the most likely threats.
- 2. Identifying the risks an organization is subject to, deciding how to manage it, implementing the management technique, measuring the ongoing effectiveness of management and taking appropriate correction action and provide a framework that enables future activities to take place in a consistent & controlled manner.

The Company is generally exposed to credit risk, liquidity risk, market risk and operational risk.

I. Credit risk

Credit risk is the possibility of loss due to the failure of any counterparty abiding by the terms and conditions of any financial contract obligations resulting in financial loss to the Company's main income generating activity is lending to customers and therefore credit risk is a principal risk. Credit risk mainly arises from loans and advances.

The Company addresses credit risk through following processes:

- 1. Through a rigorous loan approval and collateral appraisal process, as well as a strong NPA monitoring and collection strategy.
- 2. Minimise losses due to defaults or untimely payments by borrowers
- 3. Credit risk on Gold loan is considerably reduced as collateral is in the form of Gold ornaments which can be easily liquidated and adequate margin of 25% or more is retained while disbursing the loan.

Classification of financial assets under various stages

The Company classifies its financial assets in three stages having the following characteristics:

Stage I: unimpaired and without significant increase in credit risk since initial recognition on which a 12 month allowance for ECL is recognised;

Stage 2: a significant increase in credit risk since initial recognition on which a lifetime ECL is recognised;

Stage 3: objective evidence of impairment, and are therefore considered to be in default or otherwise credit impaired on which a lifetime ECL is recognised.

The Company considers a financial instrument as defaulted and therefore Stage 3 (credit-impaired) for Expected Credit Loss (ECL) calculations in all cases when the borrower becomes 90 days past due (DPD) on its contractual payments. All financial assets are deemed to have suffered a significant increase in credit risk when they are 30 DPD and are accordingly transferred from stage 1 to stage 2.

The Company has calculated ECL using three main components: a probability of default (PD), a loss given default (LGD) and the exposure at default (EAD).



Hyderabad

Notes on Financial Statements for the year ended march 31, 2024

Exposure at Default (EAD)

The Exposure at Default is an estimate of the exposure at a future default date, considering expected changes in the exposure after the reporting date, whether scheduled by contract or otherwise.

Probability of default (PD)

The Probability of Default is an estimate of the likelihood of default over a given time horizon.

To calculate the ECL for a Stage 1 and Stage 2, the Company assesses whether any abnormal reasons occured for a possible default.

To calculate the ECL for Stage 3 financial assets, the exposure at default is considered for events over the lifetime of the instruments. The Company uses historical information wherever available, expertise of the management team to determine PD.

Loss Given Default (LGD)

LGD is the estimated loss that the Company might bear if the borrower defaults. The Company determines its recovery by analysing the recovery trends, borrower rating, collateral value and expected proceeds from sale of asset. In estimating LGD, the company reviews macro-economic developments taking place in the economy.

II. Liquidity risk

Liquidity risk is the non-availability of cash to pay a liability that falls due. A company is deemed to be financially sound if it is in a position to carry on its business smoothly and meet all the obligations – both long term as well as short term – without strain. Liquidity Risk arises largely due to maturity mismatch associated with assets and liabilities of the Company. Liquidity risk stems from the inability of the Company to fund increase in assets, manage unplanned changes in funding sources and meet financial commitments when required.

Company has implemented liquidity management policy for reducing the risk relating to liquidity issues. Currently the policies relating to liquidity are as follows:

- 1. The Company is maintaining high capital adequacy ratio over and above limits prescribed by regulators.
- 2. The Company ensures to keep liquidity to cover unexpected repayment obligation.
- 3. Promoting fund infusion by way of Non-Convertible debentures and subordinated debts so that due date for interest and maturity can be pre known.
- 4. Funding from long terms sources and lending as short term loans.
- 5 Reducing the percentage of unsecured lending so that repayment up to a level is not affected.

Asset Liability Management (ALM)

The table below shows the maturity pattern of significant financial assets and financial liabilities. In the case of loans, contracted tenor of gold loan is maximum of 12 months. However, on account of high incidence of prepayment before contracted maturity, the below maturity profile has been prepared by the management on the basis of historical pattern of repayments. In case of loans other than gold loan, the maturity profile is based on contracted maturity.



Hyderabad

Notes on Financial Statements for the year ended march 31, 2024

Maturity pattern of assets and liabilities as on March 31, 2024;

Particulars	1 day to 7 days	8 days to 14 days	15 days to 30 / 31 days	Over 1 month upto 2 months	Over 2 months upto 3 months	Over 3 months & upto 6 months	Over 6 months &r upto 1 year	Over 1 year & upto 3 years	Over 3 years & upto 5 years	Over 5 years	Not sensitive to ALM*	Total
Deposits	_											
Advances	4.077.00	200.40		-	-		3,086.45			-		3,086.45
Investments	4,977.89	308.42	647.54	3,337.16	4,331.89	17,878.79	92,386.53	30,745.09	6,886.23	10,596,29	-1,608.99	1,70,486.83
	-		-	-		-			-	-	-	-
Borrowings												
a) Debt Securities		1,358.17	1,613.54			7.596.76	17,624 13	23,913.92	14,021.28	1,996.30	456.18	67,667.92
o)Borrowings(other							***************************************	25,715.72	17,021.20	1,770.37	-130.16	07,007.92
han debt securities) :)Subordinated	57,58		262.91	320.50	320.52	961.65	5,963.42	6,375.35	1,515.33			15,777.26
abilities	543.99	146.29	216.47	717.10	900.50	1,029,69	6,335.79	44,297.17	17,658.57	F 27.170		
oreign Currency Assets		-	-			2,023.07	0,330.77	44,277.17	17,008.07	5,314.18	-	77,159.75
oreign Currency Liabilities represents adjustments on account			-					-			-	

Maturity pattern of assets and liabilities as on March 31, 2023:

Paniculars	1 day to 7 days	8 days to 14 days	15 days to 30 / 31 days	Over 1 month upto 2 months	Over 2 months upto 3 months	Over 3 months & upto 6 months	Over 6 months & upto 1 year	Over 1 year & upto 3 years	Over 3 years & upto 5 years	Over 5 years	Not sensitive to ALM*	Total
Deposits	+		-		4,061.00	1,755.45						F.014.15
Advances Investments	15,111.53	2,078,70	2,250.60	2,213 09	2,829,24	8,132,50	78,013.08	26,872.89	7,282.26	1,249.08	-1,568.39	5,816.45 1,44,464.58
			-		-			-	-		-	
Berowings a) Debt Securities			4,098.78	28.50	26.00	9,073.45	9,688.17	45,183.01	13,535.63	-	-554.15	81,079,39
b)Borrowings(other than debt securities) c)Subordinated	-	-	90.16	90.17	90.18	270.58	4,199.18	2,862.26			-39.72	7,562.81
liabilities Foreign Currency Assets	-	7	336.13	573.53	227.42	1,240.41	6,523.82	22,120.92	16,823.29	2,443.93		50,289,45
Foreign Currency Liabilities			-		-	-		-	-	49787777		30,407.90
represents adjustments on account	of FIR/FC1				-		-			-	2	



Hyderabad

Notes on Financial Statements for the year ended march 31, 2024

III. Market risk

Market risk refers to potential losses arising from the movement in market values of interest rates in the Company's line of business. The objective of market risk management is to avoid excessive exposure of our earnings to loss.

Interest rate risk

Interest rate risk is the risk where changes in the market interest rates might adversely affect the Company's financial condition. The interest rate risks are viewed from earning perspective and economic value perspective, respectively. Over the last several years, the Government of India has substantially deregulated the financial sector. As a result, interest rates are now primarily determined by the market, which has increased the interest rate risk exposure.

The results of the Company's operations are substantially dependent upon the level of the net interest margins. Interest rates are sensitive to many factors beyond the Company's control, including the RBI's monetary policies, domestic and international economic and political conditions and other factors. Rise in inflation, and consequent changes in the bank rates, reportates and reserve reportates by the RBI has led to an increase in interest rates on loans provided by banks and financial institutions.

In order to manage interest rate risk, the company seek to optimize borrowing profile between short-term and long-term loans and the company adopts funding strategies to ensure diversified resource-raising options to minimize cost and maximize stability of funds. The Company has Board Approved Asset Lability Management (ALM) policy for managing interest rate risk and policy for determining the interest rate to be charged on the loans given.

IV. Operational risk

Operational risk is broadly defined as the risk of direct or indirect loss due to the failure of systems, people or processes, or due to certain other external events. The Company has instituted a series of checks and balances, including an operating manual, and both internal and external audit reviews. Any loss on account of failure by employees to comply with defined appraisal mechanism is recovered out of their variable incentive. The Company also has detailed guidelines on movement and security measures of cash or gold. The Company cannot expect to eliminate all operational risks, but it endeavours to manage these risks through a control framework and by monitoring and responding to potential risks. Company also have a strong internal audit department which checks the level of operational compliances of branches.

V. Price risk

In recent years the company have become a gold loan NBFC. The variations in market price of gold can affect the business of the company. Gold price is affected by large number of macro economic scenarios and not predictable.

Any sharp decrease in price can adversely affect the business of the company.



Notes on Financial Statements for the year ended march 31, 2024

Note 38 - Disclosure with regard to dues to Micro Enterprises and Small Enterprises

Based on the Information available with the Company and has been relied upon by the auditors, none of the suppliers have confirmed to be registered under "The Micro, Small and" Medium Enterprises Development ('MSMED') Act, 2006". Accordingly, no disclosures relating to principal amounts unpaid as at the period ended March 31, 2022 together with interest paid / payable are required to be furnished.

Note 39 - Details of the Auctions conducted with respect to Gold Loan

Year	Number of Loan	Amount due as on	Value Fetched
	Accounts	the date of auction	
31/03/2024	8,922	6,914.10	6,896.55
31/03/2023	16,078	17,290.33	17,221.55

Note 40 - Disclosures required as per Reserve Bank of India Master Direction - Non-Banking Financial Company - Systemically Important Non-Deposit taking Company and Deposit taking Company (Reserve Bank) Directions, 2016

	in		
τ.	136	Car.	ï

SL No.		Particulars	As at March	31, 2024	As at March	31, 2023
140.		<u>Liabilities side</u> :	Amount out-standing	Amount overdue	Amount out-standing	Amount
1	Loans	and advances availed by the NBICs inclusive of interest accrued thereon but				
	not pa	aid:				
	(a)	Debentures : Secured	67,667.92			
		: Unsecured	07,007.42		81,079.39	
		(other than falling within the meaning of public deposits)		-		
-	(b)	Deferred Credits				
	(c)	Term Loans	10.546.121			
	(d)	Inter-corporate loans and borrowing	10,646.12		3,941.88	-
	(e)	Commercial Paper				-
	(f)	Public Deposits			-	
	(2)	Other Loans -				
		Subordinated debt				
		Perpectual Debt Instruments	73,621,22	-	47.845.52	
		Cash credit / overdraft facilities from banks	3,538.53		2,443.93	
2	Break	-up of (1)(f) above (Outstanding public deposits inclusive of interest accrued	5,131.13	•	3,660.66	-
		on but not paid):				
	(b)	In the form of Unsecured detentures In the form of partly secured debentures i.e. debentures where there is a shortfall in the value of security Other public deposits				
		Assets side :		Amount ou	t standism	
3	Break-	up of Loans and Advances including bills receivables Jother than those		ATHOUR QU	rstanding	
	includ	ied in (4) below]:	As at March :	31, 2024	As at March 3	1, 2023
		Secured		1,52,830.93		1,31,637.1
_		Unsecured		19,264.89		
		up of Leased Assets and stock on hire and other assets counting towards				14,395.8
ı		Lease assets including lease rentals under sundry debtors :				
		(a) Financial lease				
		(b) Operating lease				
ŀ	(ii)	Stock on hire including hire charges under sundry debtors:				
		(a) Assets on hire				
		(b) Repossessed Assets				
-	(iii)	Other loans counting towards asset tinancing activities				
		(a) Loans where assets have been repossessed				
		(b) Loans other than (a) above	,			
		(b) Loans other than (a) above				



	k-up of Investments					
Curr	rent Investments:		As at Ma	rch 31, 2024	As at Ma	rch 31, 2023
1	Onoted:					
(i)	Shares					
	(a) Equity					
	(b) Preference					
(ii)	Debentures and Bonds					
(iii)	Units of mutual funds					
(îv)						
{v}	Others (please specify)					
2	Unquoted:					
(i)						
107						
	(a) Equity					
	(b) Preference					
(11)	Debentures and Bonds					
(jii)	Units of mutual funds					
(iv)	Government Securities					
(v)				•		*
				*		
-	Z Territ investments :		As at Ma	rch 31, 2024	As at Ma	rch 31, 2023
1	Quoted:					
(i)	Shares					
	(a) Equity					
	(b) Preference					
1555						
(ii)				*		1
(ili)				-		
(iv)	Government Securities					
(v)	Others (please specify)					
2	Unquoted ·					
(i)						
(17						
	(a) Equity					
	(b) Preference					
(11)	Debentures and Bonds					
(iii)						
			1	*		
1 1 2 2 7 1 2						
(iv)				~		
(v)	Others (please specify)					
(v)	Others (please specify)	and (4) above :				
(v)	Others (please specify) ower group-wise classification of assets financed as in (3) a		t of provisions as as			
(v)	Others (please specify)	Amount ne	t of provisions as at l			f provisions as at Marcl
(v)	Others (please specify) ower group-wise classification of assets financed as in (3) a		t of provisions as at l	March 31, 2024	Amount net of	provisions as at Marcl
(v) Borro	Others (please specify) ower group-wise classification of assets financed as in (3) a Category Related Parties	Amount ne				
(v) Borro	Others (please specify) ower group-wise classification of assets financed as in (3) a Category Related Parties (a) Substitiaties	Amount ne				
(v) Borro	Others (please specify) ower group-wise classification of assets financed as in (3) a Category Related Parties (a) Subsidiaries (b) Companies in the same group	Amount ne				
(v) Borro	Others (please specify) ower group-wise classification of assets financed as in (3) a Category Related Parties	Amount ne				
(v) Borro	Others (please specify) ower group-wise classification of assets financed as in (3) a Category Related Parties (a) Subsidiaries (b) Companies in the same group (c) Other related parties	Amount ne Secured	Unsecured	Total -	Secured	Unsecured
Borro	Others (please specify) ower group-wise classification of assets financed as in (3) a Category Related Parties (a) Substituties (b) Companies in the same group (c) Other related parties Other than related parties	Amount ne Secured	Unsecured	Total	Secured	
Borro	Others (please specify) ower group-wise classification of assets financed as in (3) a Category Related Parties (a) Subsidiaries (b) Companies in the same group (c) Other related parties	Amount ne Secured	Unsecured	Total	Secured	Unsecured
Borro	Others (please specify) ower group-wise classification of assets financed as in (3) a Category Related Parties (a) Substituties (b) Companies in the same group (c) Other related parties Other than related parties	Amount ne Secured	18,830.11 es and securities (bo	1,70,486.83 th quoted and unquote	1,30,532,69 As at Mai	Unsecured
Borro	Others (please specify) ower group-wise classification of assets financed as in (3) a Category Related Parties (a) Substituties (b) Companies in the same group (c) Other related parties Other than related parties	Amount ne Secured	18,830.11 es and securities (bo	1,70,486.83 th quoted and unquote	1,30,532,69 As at Mai	Unsecured 13,931.89
Borro	Others (please specify) ower group-wise classification of assets financed as in (3) a Category Related Parties (a) Substituties (b) Companies in the same group (c) Other related parties Other than related parties	Amount ne Secured	18,830.11 es and securities (bo As at Mai	I,70,486.83 th quoted and unquote och 31, 2024 thook Vaine (Net of	I,30,532,69 As at Mai	Unsecured 13,931.89 13,931.89 13,931.89
Borro	Others (please specify) ower group-wise classification of assets financed as in (3) a Category Related Parties (a) Substituaries (b) Companies in the same group (c) Other related parties Other than related parties stor group-wise classification of all investments (current an	Amount ne Secured	18,830.11 es and securities (bo As at Mai Market Value / Break up or fair	1,70,486.83 th quoted and unquote	1,30,532,69 As at Mar Market Value / Break up or fair	Unsecured 13,931.89
Borro	Others (please specify) ower group-wise classification of assets financed as in (3) a Category Related Parties (a) Substituities (b) Companies in the same group (c) Other related parties Other than related parties stor group-wise classification of all investments (current an	Amount ne Secured	18,830.11 es and securities (bo As at Mai	I,70,486.83 th quoted and unquote och 31, 2024 thook Vaine (Net of	I,30,532,69 As at Mai	Unsecured 13,931.89 13,931.89 13,931.89
Borro	Others (please specify) ower group-wise classification of assets financed as in (3) a Category Related Parties (a) Substituries (b) Companies in the same group (c) Other related parties Other than related parties stor group-wise classification of all investments (current and Category Related Parties	Amount ne Secured	18,830.11 es and securities (bo As at Mai Market Value / Break up or fair	I,70,486.83 th quoted and unquote och 31, 2024 thook Vaine (Net of	1,30,532,69 As at Mar Market Value / Break up or fair	Unsecured 13,931.89 13,931.89 13,931.89
Borro	Others (please specify) Ower group-wise classification of assets financed as in (3) a Category Related Parties (a) Subsidiaries (b) Companies in the same group (c) Other related parties Other than related parties stor group-wise classification of all investments (current and category) Related Parties (a) Subsidiaries	Amount ne Secured	18,830.11 es and securities (bo As at Mai Market Value / Break up or fair	I,70,486.83 th quoted and unquote och 31, 2024 thook Vaine (Net of	1,30,532,69 As at Mar Market Value / Break up or fair	Unsecured 13,931.89 13,931.89 13,931.89
Borro	Others (please specify) Ower group-wise classification of assets financed as in (3) a Category Related Parties (a) Subsidiaries (b) Companies in the same group (c) Other related parties Other than related parties stor group-wise classification of all investments (current and category) Related Parties (a) Subsidiaries	Amount ne Secured	18,830.11 es and securities (bo As at Mai Market Value / Break up or fair	I,70,486.83 th quoted and unquote och 31, 2024 thook Vaine (Net of	1,30,532,69 As at Mar Market Value / Break up or fair	Unsecured 13,931.89 13,931.89 13,931.89
Borro	Others (please specify) ower group-wise classification of assets financed as in (3) a Category Related Parties (a) Subsidiaries (b) Companies in the same group (c) Other related parties Other than related parties stor group-wise classification of all investments (current and category) Related Parties (a) Subsidiaries (b) Companies in the same group	Amount ne Secured	18,830.11 es and securities (bo As at Mai Market Value / Break up or fair	I,70,486.83 th quoted and unquote och 31, 2024 thook Vaine (Net of	1,30,532,69 As at Mar Market Value / Break up or fair	Unsecured 13,931.89 13,931.89 13,931.89
(v) Borro	Others (please specify) Ower group-wise classification of assets financed as in (3) a Category Related Parties (a) Subsidiaries (b) Companies in the same group (c) Other related parties Other than related parties stor group-wise classification of all investments (current and category) Related Parties (a) Subsidiaries (b) Companies in the same group (c) Other related parties	Amount ne Secured	18,830.11 es and securities (bo As at Mai Market Value / Break up or fair	I,70,486.83 th quoted and unquote och 31, 2024 thook Vaine (Net of	1,30,532,69 As at Mar Market Value / Break up or fair	Unsecured 13,931.89 13,931.89 13,931.89
Borro	Others (please specify) ower group-wise classification of assets financed as in (3) a Category Related Parties (a) Subsidiaries (b) Companies in the same group (c) Other related parties Other than related parties stor group-wise classification of all investments (current and category) Related Parties (a) Subsidiaries (b) Companies in the same group	Amount ne Secured	18,830.11 es and securities (bo As at Mai Market Value / Break up or fair	I,70,486.83 th quoted and unquote och 31, 2024 thook Vaine (Net of	1,30,532,69 As at Mar Market Value / Break up or fair	Unsecured 13,931.89 13,931.89 13,931.89
l l 2 lnves	Others (please specify) Ower group-wise classification of assets financed as in (3) a Category Related Parties (a) Subsidiaries (b) Companies in the same group (c) Other related parties Other than related parties stor group-wise classification of all investments (current and category) Related Parties (a) Subsidiaries (b) Companies in the same group (c) Other related parties Other than related parties Other than related parties	Amount ne Secured	18,830.11 es and securities (bo As at Mai Market Value / Break up or Jair value or NAV	1,70,486.83 th quoted and unquote the 31, 2024 thook Value (Net of Provisions)	1,30,532,69 As at Mar Market Value / Break up or fair	Unsecured 13,931.89 13,931.89 13,931.89
l l 2 lnves	Others (please specify) Ower group-wise classification of assets financed as in (3) a Category Related Parties (a) Subsidiaries (b) Companies in the same group (c) Other related parties Stor group-wise classification of all investments (current and category) Related Parties (a) Subsidiaries (b) Companies in the same group (c) Other related parties Other than related parties Other than related parties	Amount ne Secured	18,830.11 es and securities (bo As at Mai Market Value / Break up or fair	I,70,486.83 th quoted and unquote och 31, 2024 thook Vaine (Net of	1,30,532,69 As at Mar Market Value / Break up or fair	Unsecured 13,931.89 13,931.89 13,931.89
l l 2 lnves	Others (please specify) Ower group-wise classification of assets financed as in (3) a Category Related Parties (a) Subsidiaries (b) Companies in the same group (c) Other related parties Other than related parties stor group-wise classification of all investments (current and category) Related Parties (a) Subsidiaries (b) Companies in the same group (c) Other related parties Other than related parties Other than related parties	Amount ne Secured	18,830.11 es and securities (bo As at Mai Market Value / Break up or fair value or NAV	I,70,486.83 th quoted and unquote sch 31, 2024 thook Value (Net of Provisions)	As at Mai Market Value / Break up or fair value or NAV	Unsecured 13,931.89 13,931.89 Sch 31, 2023 Book Value (Net a) Provisions)
(v) Borro 1 2 Inves	Others (please specify) Ower group-wise classification of assets financed as in (3) a Category Related Parties (a) Subsidiaries (b) Companies in the same group (c) Other related parties Other than related parties stor group-wise classification of all investments (current and category) Related Parties (a) Subsidiaries (b) Companies in the same group (c) Other related parties Other than related parties Other than related parties Total r information Particulars	Amount ne Secured	18,830.11 es and securities (bo As at Mai Market Value / Break up or fair value or NAV	1,70,486.83 th quoted and unquote the 31, 2024 thook Value (Net of Provisions)	As at Mai Market Value / Break up or fair value or NAV	Unsecured 13,931.89 13,931.89 13,931.89
l l 2 lnves	Others (please specify) ower group-wise classification of assets financed as in (3) a Category Related Parties (a) Subsidiaries (b) Companies in the same group (c) Other related parties Other than related parties stor group-wise classification of all investments (current and acceptable of the companies in the same group (c) Other related parties (d) Subsidiaries (e) Companies in the same group (c) Other related parties Other than related parties Other than related parties Total r information Particulars Gross Non-Performing Assets	Amount ne Secured	18,830.11 es and securities (bo As at Mai Market Value / Break up or fair value or NAV	I,70,486.83 th quoted and unquote sch 31, 2024 thook Value (Net of Provisions)	As at Mai Market Value / Break up or fair value or NAV	Unsecured 13,931.89 13,931.89 Sch 31, 2023 Book Value (Net a) Provisions)
(v) Borro 1 2 Inves	Others (please specify) Ower group-wise classification of assets financed as in (3) a Category Related Parties (a) Subsidiaries (b) Companies in the same group (c) Other related parties (ther than related parties (a) Subsidiaries (b) Companies in the same group (c) Other related parties (d) Subsidiaries (e) Companies in the same group (c) Other related parties Other than related parties Other than related parties Total r information Particulars Gross Non-Performing Assets* (a) Related parties	Amount ne Secured	18,830.11 es and securities (bo As at Mai Market Value / Break up or fair value or NAV	I,70,486.83 th quoted and unquote sch 31, 2024 thook Value (Net of Provisions)	As at Mai Market Value / Break up or fair value or NAV	Unsecured 13,931.89 13,931.89 Sch 31, 2023 Book Value (Net a) Provisions)
(v) Borro 1 2 Inves	Others (please specify) Ower group-wise classification of assets financed as in (3) a Category Related Parties (a) Subsidiaries (b) Companies in the same group (c) Other related parties (ther than related parties (a) Subsidiaries (b) Companies in the same group (c) Other related parties (d) Subsidiaries (e) Companies in the same group (c) Other related parties Other than related parties Other than related parties Total r information Particulars Gross Non-Performing Assets* (a) Related parties	Amount ne Secured	18,830.11 es and securities (bo As at Mai Market Value / Break up or fair value or NAV	I,70,486.83 th quoted and unquote tch 31, 2024 tbook Value (Net of Provisions)	As at Mai Market Value / Break up or fair value or NAV	Unsecured 13,931.89 13,931.89 Sch 31, 2023 Book Value (Net a) Provisions)
(v) Borro 1 2 Inves (i)	Others (please specify) Ower group-wise classification of assets financed as in (3) a Category Related Parties (a) Subsidiaries (b) Companies in the same group (c) Other related parties Other than related parties stor group-wise classification of all investments (current and category) Related Parties (a) Subsidiaries (b) Companies in the same group (c) Other related parties Other than related parties Other than related parties Total r information Particulars Gross Non-Performing Assets* (a) Related parties (b) Other than related parties (d) Other than related parties (d) Other than related parties	Amount ne Secured	18,830.11 es and securities (bo As at Mai Market Value / Break up or fair value or NAV	I,70,486.83 th quoted and unquote sch 31, 2024 thook Value (Net of Provisions)	As at Mai Market Value / Break up or fair value or NAV	Unsecured 13,931.89 13,931.89 Sch 31, 2023 Book Value (Net a) Provisions)
(v) Borro 1 2 Inves	Others (please specify) Ower group-wise classification of assets financed as in (3) a Category Related Parties (a) Subsidiaries (b) Companies in the same group (c) Other related parties (other than related parties stor group-wise classification of all investments (current and subsidiaries (b) Companies in the same group (c) Other related parties Other than related parties Other than related parties Total r information Particulars Gross Non-Performing Assets* (a) Related parties (b) Other than related porties (c) Other than related parties (d) Related parties (d) Related parties (d) Other than related parties	Amount ne Secured	18,830.11 es and securities (bo As at Mai Market Value / Break up or fair value or NAV	I,70,486.83 th quoted and unquote tch 31, 2024 tbook Value (Net of Provisions)	As at Mai Market Value / Break up or fair value or NAV	Unsecured 13,931.89 13,931.89 Book Value (Net of Provisions)
(v) Borro 1 2 Inves (i)	Others (please specify) Ower group-wise classification of assets financed as in (3) a Category Related Parties (a) Subsidiaries (b) Companies in the same group (c) Other related parties Stor group-wise classification of all investments (current and story) Related Parties (a) Subsidiaries (b) Companies in the same group (c) Other related parties Other than related parties Other than related parties Total r information Particulars Gross Non-Performing Assets* (a) Related parties (b) Other than related parties (b) Other than related parties (c) Other than related parties (d) Related parties	Amount ne Secured	18,830.11 es and securities (bo As at Mai Market Value / Break up or fair value or NAV	I,70,486.83 th quoted and unquote tch 31, 2024 tbook Value (Net of Provisions)	As at Mai Market Value / Break up or fair value or NAV	Unsecured 13,931.89 13,931.89 Book Value (Net or Provisions) ch 31, 2023
(v) Borro 1 2 Inves (f) (ii)	Others (please specify) Ower group-wise classification of assets financed as in (3) a Category Related Parties (a) Subsidiaries (b) Companies in the same group (c) Other related parties Other than related parties stor group-wise classification of all investments (current and subsidiaries) (b) Companies in the same group (c) Other related parties Other than related parties Total r information Particulars Gross Non-Performing Assets* (a) Related parties (b) Other than related parties (a) Related parties (b) Other than related parties (c) Related parties (d) Other than related parties (d) Related parties (d) Related parties (d) Other than related parties (d) Other than related parties	Amount ne Secured	18,830.11 es and securities (bo As at Mai Market Value / Break up or fair value or NAV	Total 1,70,486.83 th quoted and unquote th 31, 2024 Book Value (Net of Provisions) ch 31, 2024	As at Mai Market Value / Break up or fair value or NAV	Unsecured 13,931.89 13,931.89 13,931.89 13,931.89 13,931.89 13,931.89
(v) Borro 1 2 Inves (f) (ii)	Others (please specify) Ower group-wise classification of assets financed as in (3) a Category Related Parties (a) Subsidiaries (b) Companies in the same group (c) Other related parties Stor group-wise classification of all investments (current and story) Related Parties (a) Subsidiaries (b) Companies in the same group (c) Other related parties Other than related parties Other than related parties Total r information Particulars Gross Non-Performing Assets* (a) Related parties (b) Other than related parties (b) Other than related parties (c) Other than related parties (d) Related parties	Amount ne Secured	18,830.11 es and securities (bo As at Mai Market Value / Break up or fair value or NAV	I,70,486.83 th quoted and unquote tch 31, 2024 tbook Value (Net of Provisions)	As at Mai Market Value / Break up or fair value or NAV	Unsecured 13,931.89 13,931.89 Book Value (Net or Provisions) ch 31, 2023



1,44,464.58

SJ. No.	Particulars	As at March 31, 2024	As at March 31, 2023
1	CRAR (%)	23.62%	25.27
2	CRAR - Tier (Capital (%)	15.61%	16.66
3	CRAR - Tier If Capital (%)	8.01%	8.61*
4	Amount of subordinated debt raised as Tier - Il capital	14,726.10	13,349,38
5	Amount raised by issue of perpetual dobt instruments	3,538,53	2,443,93

Note 40.3 - Investments	(# in tabel
1704 245 1117 30416 410	(₹ in loklis)

SI, No.	Particulars		Particulars		Particulars		As at March 31, 2023
1	Value of investme	ents					
	(1)	Gross Value	e of Investments				
		(a)	In India				
		(b)	Outside India				
	(II)	Provisions I	or Depreciation				
		(a)	lu India				
		(b)	Outside India				
	(iii)	Net Value o	fluvestments				
		(a)	In India				
		(b)	Outside India				
2	Movement of pro	visions held tow	ards depreciation on investments				
	(i)	Opening ba	lance				
	(11)	Add . Provis	sions made during the year				
	(111)	Less : Write	off / write back of excess provisions during the year				
	(iv)	Closing bala	nce				

Note 40.4 - Ratings assigned by Credit rating Agencies

Sl. No.	Particulars	As at March 31, 2024	As at March 31, 2023
	Hank Loans - Cash Credit/overdraft	IND 888-/Stable: ACUTTE B88 / Stable	CARE BBB-/Stable; IND BBB-/Stable; BW BBB-/ Stable
2	Non Convertible Debentures - Public issue	CARE BBB-/Stable; IND BBB-/Stable;	

ting for bank loans during the year by the company from BWR BBB-/ Stable and CARE BBB-/ Stable Assigned rating for bank loans during the year from Acuste BBB.

Note 40.5 - Provisions and Contingencies

St. No. Break up of Provisions and Conti

	(4 in mans)
П	Asat
	March 31, 2023
	. 1

and Loss	As at March 31, 2024	As at March 31, 2023
Provisions for depreciation on Investment		
Provision towards NPA (Expected Credit Loss)		
Provision made towards Income Tax	772 58	694.86
Other Provision and Contingencies (with details)	776.50	(194,00
Provision for Standard Assets		
	and Loss Provisions for depreciation on Investment Provision lowards NPA (Expected Credit Loss) Provision made towards Income Tax Other Provision and Contingencies (with details)	Provisions for depreciation on Investment Provision lowards NPA (Expected Credit Loss) Provision made lowards Income Tax Other Provision and Contingencies (with details)

Note 40.6 - Concentration of Advances

Sl. No.	Particulars	As at March 31, 2024	As at March 31, 2023
1	Total Advances to twenty largest borrowers	17,100.25	15,234,,
	Percentage of Advances to twenty largest borrowers to Total Advances of the NBFC	9,94%	10.43

Note 40.7 - Concentration of Exposures

(Tur liktis)

SI. No.	Particulars	As at March 31, 2024	As at March 31, 2023
2	Total Exposures to twenty largest horrowers/customers	17,100.25	15.234.74
	Percentage of Exposures to twenty largest burrowers/Customers to Total Exposures of the NBFC on horrowers/Customers.	9.94%	10.433

Note 40.8 - Concentration of NPAs

	Sl. No.	Particulars	As at	As at
		Cotal European In Land Allia	March 31, 2024	March 31, 2023
-		Cotal Exposures to top four NPA accounts	161.98	134.76

e 40.9 · Sector wise	NPAs .	Percentage of NPAs to Tot	Percentage of NPAs to Total Advances in that sector		
Sl. No. Sector		As at March 31, 2024	As at		
1	Agriculture & albed activities	March 51, 2024	March 31, 2023		
2	MSME				
3	Corporate borrowers	2.07%	3.64		
4	Servaes				
5	Unsecured personal loans				
6	Auto loans (vehicle toan)				
7	Other loans	ASSO			
	a) Gold Loans	A. I			
	b) Microfinance Loans	0.52%	0.05		
		0.43%	8.83		

Note 40.10	· Movement of	NPAs .
------------	---------------	--------

1 37	i- 6	akhs	L

40-10 · INDVERSE	1			(₹ in lakh)
Sl. No.			As at March 31, 2024	As at March 31, 2023
(1)	Net NPAs* to Ne	LAdvances (%)	0.67%	0.78
(ii)	(ii) Movement of NPAs* (Gross)			W-7 GP
	(4)	Opening balance	2,692.14	4,292.5
	(b)	Net additions during the year	61.01	(1,600,4)
	(c)	Closing balance	2,753.14	2,692.
(iii)	Movement of Net NPAs*			-747
	(d)	Opening balance	1,123.75	2.898.
	(b)	Net additions during the year	20.41	(1.774.7
	(c)	Closing balance	1,144.16	1,123.
(iv)	Movement of pro	visions for NPAs* (excluding Provisions on Standard Assets)		1,12.7.
	(a)	Opening balance	1,501,58	1,394.
	(b)	Provisions made during the year	102.85	107.
	(c)	Write-off/ write-back of excess provisions		107.
	(d)	Closing balance	1,604.43	1,501.3

*Stage 3 loan assets under Ind AS.

Note 43 - Customer complaints

St. No.	Particulars	As at March 31, 2024	As at March 31, 2023
1	No. of complaints pending as at the beginning of the year	Nil	Nil
2	No. of complaints received during the year	45	INII
- 3	No. of complaints redressed during the year	40	ь
4	No. of complaints pending as at the end of the year	45	6
	1 con as compliantes bendung as at the outrof the year	Ich	Nil

Note 43.01 - Fop Five grounds of complaints received

Grounds of complaints, (i.e. complaints relating to)	Number of complaints pending at the beginning of the year	Number of complain ts received during the year	decrease in the number of complaints received over the previous year	Number of complaints pending at the end of the year	Of 5, number of complaints pending beyond 30 days
			Current Year		
STAFF MISCONDUCT		5	400%		-
AUCTRON	17.0	4	300%		
INTREST ISSUE	-	2			
TECHNICAL ISSUE		1	100%		
INVESTMENT INTREST			-100%		
Ground - 6			100.4		
OTHERS		33			
TOTAL		45			
			Previous Year		
STAFF MISCONDUCT		I	1007%		
ADCTION		1	100%		-
NTREST ISSUE		2	200%		
TECHNICAL ISSUE			250 %		*
NVISTMENT INTREST		3	200%		1
OTHERS			2001		•
IOTAL		6			



-114	on Divide. 11 Diotyber 15.001/2016-17 dated September 29, 2016	ti.		(₹m lakhs)
51. No.	Particulars		As at	As at
	1 Amount related to fraud reported		119.95	164.59

Note 45 - Percentage of Loans granted against collateral of gold jewellery to total assets

SI, No.	Particulars	As at March 31, 2024	As at March 31, 2023
1	Gold Loans granted against collateral of gold jewellery	1,06,750,72	93,796,18
2	Total Financial assets of the Company	1,72,176.67	1,46,219,93
3	Percentage of Gold Loans to Total Assets	62.00%	64 15%

AND ASS

COCHIN-25

RED ACC

Note 46 - Previous year's figures have been regrouped/rearranged, wherever necessary to conform to current year's classifications/disclosure.

As per our report of even date attached

For and on behalf of the Board of Directors

For R.B Jain and Associates., Chartered Accountants

(FRN: 103951W)

Shibu Theckumpurath Varghese Whole-time Director (DIN: 02079917)

Biji Shihu Director (DIN: 06484566)

Manoj Raveendran Natr

Chief Executive Officer

Chief Financial Officer

Navcena P Thampi Company Secretary

K.J Thomas, BSc, FCA Partner (M. No 019454)

UDIN: 24019454BKAHTG3999

Place:Palarivattom Date:14-05-2024

Hyderabad

Notes on Financial Statements for the year ended march 31, 2024

As at March 31, 2024

Note 41 - Disclosure required as per Reserve Bank of India Notification No. DOR (NBFC). CC. PD. No.109/ 22.10.106 /2019-20 dated March 13,2020
A comparison between provisions required under Income recognition, asset classification and provisioning (IRACP) and impairment allowances as per Ind AS 109 - Financial instruments.

Asset Classification as per RBI Norms (1)	Asset Classification as per IND AS 109 (2)	Gross Carrying Amount as per IND AS (3)	Loss Allowances (Provisions) as required under IND AS 109 (4)	Net carrying Amount	Provisions required as per IRACP norms	Difference between IND AS 109 provisions and IRACP norms
Performing Assets		(3)	(9)	(5)=(3)-(4)	(6)	(7)=(4)-(6)
Standard Assets	Zero overdue Stage 1	1,68,933.37 185.97	0.65	1,68,933.37 185.32	675.73 0.74	-675.73 -0.09
Subtotal	Stage 2	223.34	3.91	219.43	0.89	3.02
		1,69,342.68	4.56	1,69,338.12	677.37	-672.81
Non-Performing Assets Sub Standard	Stage 3	1,108.55	249.61	858.94	110.86	138.76
Doubtful- up to I year 1 to 3 years	Stage 3	391.46	195.73	195.73	78.29	117.44
More than 3 years	Stage 3	376.21	282.16	94.05	112.86	169.29
Subtotal for doubtful	Stage 3	876.93	876.93	-	438.47	438.47
o work and the coupling		1,644.60	1,354.82	289.78	629.62	725.20
Loss Subtotal for NPA	Stage 3	2,753.15	1,604.43	1,148.72	540.40	7
Other items such as guarantees, loan commitments, etc. which are in the scope	Stage 1 Stage 2	-	-	1,140.72	740.48	863.95
of Ind AS 109 but not covered under current Income Recognition, Asset Classification and Provisioning (IRACP)	Stage 3			7/25/5/5/		VV-
norms						
Subtotal			-			
ntal	Zero overdue	1,68,933.37		1,68,933.37	675.73	-675.73
201			The state of the s			-0.09
	-	1/				3.02
	Total	A/	1,604.43			863.95 191.14
Total	Stage 1 Stage 2 Stage 3 Total	185.97 223.34 2,753.15 1,72,095.83	0.65 3.91 1.604.43 1.608.99	185.32 219.43 1,148.72 1,70,486.84	0.74 0.89 740.48 1,417.85	

Note 41 - Disclosure required as per Reserve Bank of India Notification No. DOR (NBFC). CC. PD. No.109/22.10.106/2019-20 dated March 13,2020
A comparison between provisions required under Income recognition, asset classification and provisioning (IRACP) and impairment allowances as per Ind AS 109 - Financial instruments.

Asset Classification as per RBI Norms (1)	Asset Classification as per IND AS 109 (2)	Gross Carrying Amount as per IND AS (3)	Loss Allowances (Provisions) as required under IND AS 109 (4)	Net carrying Amount (5)=(3)-(4)	Provisions required as per IRACP norms (6)	Difference between IND AS 109 provisions and IRACP norms (7)=(4)-(6)
Doufoursi A						
Performing Assets	7					
Standard Assets	Zero overdue	1,35,547.33		1,35,547.33	542.19	(542.19)
Juneary Assets	Stage 1	4,970.02	17.40	4,952.63	19.88	(2.49)
Subtotal	Stage 2	2,823.48	49.41	2,774.07	11.29	38.12
Subtotal		1,43,340.83	66.81	1,43,274.02	573.36	(506.55)
Non-Performing Assets				and the part of		
Sub Standard	Stage 3	993.95	115 20	270 54		
	Suge	77.0.70	115.39	878.56	99.40	16.00
Doubtful- up to 1 year	Stage 3	313.21	156.60	156.60	62.64	93.96
1 to 3 years	Stage 3	621.55	466.16	155.39	186.46	279.70
More than 3 years	Stage 3	763.43	763.43	-	381.71	381.71
Subtotal for doubtful	1 S & T T	1,698.18	1,386.19	311.99	630.82	755.37
		- N			000102	700.07
Loss	Stage 3					
Subtotal for NPA		2,692.14	1,501.58	1,190.55	730.21	771.37
Other items such as guarantees, loan						
commitments, etc. which are in the scope	Stage 1			×		
of Ind AS 109 but not covered under	Stage 2	-				
current Income Recognition, Asset	Stage 3		3 (5)			
Classification and Provisioning (IRACP)	Stage 5		*			
norms						
Subtotal						
			1//			
	Zero overdue	1,35,547.33		1,35,547.33	542.19	(542.19)
otal	Stage 1	4,970.02	17.40	4,952.63	19.88	(2.49)
	Stage 2	2,823.48	MO ASSOCI 49.41	2,774.07	11.29	38.12
	Stage 3	2,692.14	1,501.58	1,190.55	730.21	771.37
	Total	1,46,032.97	1,568,39	1,44,464.58	1,303.58	264.80

As at March 31, 2024

Note 42 - Disclosure required as per Reserve Bank of India Notification No. DoR.FIN.REC.No.45/03.10.119/2023-24 dated October 19, 2023

(i) Funding Concentration based on significant counterparty (both deposits and borrowings):

Sr No.	Number of Significan t Counterpa		Total deposits	% of Total Liabilities
	rties			
1	2	13,867.00	NA	8.21%

(ii) Top 20 large deposits (amount in Rs. Lakhs and % of total deposits): Not Applicable

(iii)Top 10 borrowings (amount in Rs. Lakhs and % of total borrowings):

Amount to D. Y. L.Y.	- or total bollowings).
Amount in Rs. Lakhs	18,794.89
% of total borrowings	

(iv) Funding Concentration based on significant instrument/product:

Sr No.	Name of the instrument/product	Amount (Rs. Lakhs)	% of Total Liabilities
1	Secured NCD	67,667.92	40.08%
2	Borrowings from Banks & FI's	15,777.25	
3	Subordinated Liabilities	77,159.75	
	Total	1,60,604.92	

- (v) Stock Ratios:
- (a) Commercial papers as a % of total public funds, total liabilities, and total assets: Not Applicable
- (b) Non-convertible debentures (original maturity of less than one year) as a % of total public funds, total liabilities, and total asset: Not Applicable
- (c) Other short-term liabilities, if any as a % of total public funds, total liabilities, and total assets:

Particulars	Weightage	
Other short-term liabilities as % of Total Public funds	31.35%	
Other short-term liabilities as % of Total Liabilities	29.82%	
Other short-term liabilities as % of Total Assets	25.68%	



(vi) Institutional set-up for liquidity risk management:

The Board of Directors of the Company has an overall responsibility and oversight for the management of all the risks, including liquidity risk. The Board approves the governance structure, policies, strategy, and the risk tolerance limit for the management of liquidity risk.

The Board of Directors approves the constitution of Risk Management Committee (RMC) for the effective supervision and management of various aspects including liquidity risks faced by the company. The meetings of RMC are held periodically.

The Board of Directors also approves constitution of Asset Liability Committee (ALCO), consisting of the Company's top management which functions as the strategic decision-making body for the asset-liability management of the Company from risk-return perspective and within the risk appetite and tolerance limits approved by the Board. The role of the ALCO also includes periodic revision of interest rates, diversification of source of funding and its mix, maintenance of enough liquidity and investment of surplus funds. ALCO meetings are held periodically.

Note:

- 1) Significant counterparty is as defined in RBI Circular RBI/2019-20/88 DOR.NBFC (PD) CC.No.102/03.10.001/2019-20 dated November 4, 2019 on Liquidity Risk Management Framework for Non-
- 2) Significant instrument/product is as defined in RBI Circular RBI/2019-20/88 DOR.NBFC (PD) CC.No.102/03.10.001/2019-20 dated November 4, 2019 on Liquidity Risk Management That I is a substant of the Companies and Core Investment Companies.
- 3) Total Liabilities has been computed as sum of all liabilities (Balance Sheet figure) less Equities and Reserves/Surplus.
- 4) Public funds are as defined in Master Direction Non-Banking Financial Company Systemically Important Non-Deposit taking Company and Deposit taking Company (Reserve Bank) Direction, 2016.



RB JAIN AND ASSOCIATES CHARTERED ACCOUNTANTS



CIVIL LANE ROAD, PALARIVATTOM, COCHIN -25

INDEPENDENT AUDITORS' REPORT

To the Members of KLM AXIVA FINVEST LIMITED

Report on the Audit of Standalone Financial Results

Opinion

We have audited the accompanying standalone annual financial results of **KLM Axiva Finvest Limited** for the year ended March 31,2023 ('the statement') being submitted by the Company pursuant to the requirement of regulation 52 of the SEBI (Listing Obligations and Disclosure Requirements) Regulations, 2015, as amended ('Listing Regulations'),

In our opinion and to the best of our information and according to the explanations given to us, these standalone financial results:

- a. are presented in accordance with the requirements of regulation 52 of the Listing Regulations in this regard and
- b. give a true and fair view in conformity with the recognition and measurement principles laid down in the applicable Indian Accounting Standards prescribed under section 133 of the Companies Act, 2013 ("the Act") read with Companies (Indian Accounting Standards) Rules, 2015 as amended to the extent applicable, and other accounting principles generally accepted in India, of standalone net profit and standalone other comprehensive income and other financial information of the Company for the year ended March 31, 2023.

E-Mail:kjtassociates@gmail.com

RB JAIN AND ASSOCIATES CHARTERED ACCOUNTANTS



CIVIL LANE ROAD, PALARIVATTOM, COCHIN -25

Basis for Opinion

We have conducted our audit in accordance with the Standards on Auditing (SAs) specified under section 143(10) of the Companies Act, 2013. Our responsibilities under those Standards are further described in the Auditor's Responsibilities for the Audit of the Financial Statement section of our report. We are independent of the Company in accordance with the Code of Ethics issued by the Institute of Chartered Accountants of India together with the ethical requirements that are relevant to our audit of the standalone financial results, and we have fulfilled our other ethical responsibilities in accordance with these requirements and the Code of Ethics. We believe that the audit evidence we have obtained is sufficient and appropriate to provide a basis for our opinion.

Emphasis of Matter

We draw attention to Note 3 to the Financial Statement, which describes that the Company has recognised impairment on financial assets to reflect the adverse business impact and uncertainties arising from the COVID-19 pandemic. Such estimates are based on current facts and circumstances and may not necessarily reflect the future uncertainties and events arising from the full impact of the COVID-19 pandemic.

Our opinion is not modified in respect of these matters.

ASSOCIATION ASSOCI

E-Mail:kjtassociates@gmail.com

RB JAIN AND ASSOCIATES CHARTERED ACCOUNTANTS



CIVIL LANE ROAD, PALARIVATTOM, COCHIN -25

Key Audit Matters

Key audit matters are those matters that, in our professional judgment, were of most significance in our audit of the financial statement of the current period. These matters were addressed in the context of our audit of the financial statement as a whole, and in forming our opinion thereon, and we do not provide a separate opinion on these matters.

Key Audit Matter Provision for Expected Credit Losses (ECL) on Loans

As against the provisioning norms earlier prescribed by Reserve Bank of India and adopted by the Company in prior years, Ind-AS 109 (Financial Instruments) requires the Company to recognise Expected Credit Loss (ECL) and impairment loss allowances on financial assets. ECL involves an estimation of probability weighted loss financial instruments over their life. considering reasonable and supportable information about past events, current conditions. and forecasts of future economic conditions which could impact the credit quality of the Company's loans and advances.

In the process, a significant degree of judgment has been applied by the Management for:

How the matter was addressed in our audit

We examined methodologies for computation of ECL that address policies, procedures and controls for assessing and measuring credit risk on all lending exposures, commensurate with the size, complexity and risk profile specific to the Company.

We evaluated the design and operating effectiveness of controls across the processes relevant to ECL, including the judgements and estimates.

These controls included, among others, controls over the allocation of assets into stages including management's monitoring of stage effectiveness, model monitoring including the need for post model adjustments and disclosures.

We assessed the criteria for staging of loans based on their past-due status to check compliance with requirement of Ind AS 109. Tested a sample of performing (stage 1) loans to assess whether any SICR or loss indicators were present requiring them to be classified under

E-Mail:kjtassociates@gmail.com



RB JAIN AND ASSOCIATES CHARTERED ACCOUNTANTS



CIVIL LANE ROAD, PALARIVATTOM, COCHIN -25

- Timely identification and classification of the impaired loans.
- Staging of loans [i.e. classification in 'significant increase in credit risk' ('SICR') and 'default' categories].
- Determination and calculation of probability of default / Loss given default.
- Consideration of probability weighted scenarios and forward looking macro-economic factors for determining credit quality of receivables.
- Estimation of losses for loan products with no/minimal historical defaults

The outbreak of the COVID – 19 pandemic during the year has necessitated a high degree of Management's judgement to consider the possible impact of uncertainties associated with the same and the Management's judgement involved in estimation of ECL.

stage 2 or 3.

We tested the appropriateness of determining the Exposure At Default (EAD), Probability of Default (PD) and Loss Given Default (LGD) for a samples of exposure.

We performed an overall assessment of the ECL provision levels at each stage including management's assessment on Covid-19 impact to determine if they were reasonable in considering the Company's portfolio, risk profile, credit risk management practices and the macroeconomic environment.

We assessed disclosures included in the financial statement in respect of expected credit losses including the specific disclosures made with regards to the impact of COVID-19 on ECL estimation.

Company has started providing for higher of provisions as per IND AS and IRAC norms.

Information technology

We obtained an understanding of the Company's IT control environment and changes during the audit period that may be relevant to the audit.

E-Mail:kjtassociates@gmail.com





CIVIL LANE ROAD, PALARIVATTOM, COCHIN -25

Financial accounting and reporting processes, are fundamentally reliant on IT systems and IT controls to process significant volumes of transaction. The Company's financial accounting and reporting processes are so highly dependent on automated controls information systems, that there exists a risk that gaps in the IT control environment could result in the financial accounting and reporting records being materially misstated.

In the month of Feb 2020 company implemented a new IT Software, and most of the post live fine tuning was during the F.Y 2020-21. The outbreak of the COVID – 19 pandemic during the year; subsequent lockdown and travel restrictions affected the speed of IT Software implementation related work.

From a financial reporting perspective the Company uses and we have tested the financial accounting and reporting system and loan management systems and other tools for its overall financial reporting.

We tested a sample of key controls operating over the information technology in relation to financial accounting and reporting systems, including system access and system change management.

We evaluated the design, implementation and operating effectiveness of the significant accounts-related IT automated controls which are relevant to the accuracy of system calculation, and the consistency of data transmission.

We obtained an understanding of the Company's Internal control environment and check available IT set up, to counter the shortfalls if any in the IT infrastructure.

E-Mail:kjtassociates@gmail.com



CA

CIVIL LANE ROAD, PALARIVATTOM, COCHIN -25

Information Other than the Financial Statement and Auditor's Report Thereon

The Company's Board of Directors are responsible for the other information. The other information comprises the information included in the Annual Report, but does not include the financial statement and our auditor's report thereon.

Our opinion on the financial statement does not cover the other information and we do not express any form of assurance conclusion thereon.

In connection with our audit of the financial statement, our responsibility is to read the other information and, in doing so, consider whether the other information is materially inconsistent with the financial statement or our knowledge obtained in the audit or otherwise appears to be materially misstated. If, based on the work we have performed, we conclude that there is a material misstatement of this other information; we are required to report that fact.

Board of Directors' Responsibility for the Standalone Financial Results

These standalone financial results have been compiled from the interim standalone financial statements. The Company's Board of Directors are responsible for the preparation of these standalone Financial Results that give a true and fair view of the net profit/ loss and other financial information in accordance with the recognition and measurement principles laid down in Indian Accounting Standard 34 (Ind AS 34) "Interim Financial Reporting" specified under section 133 of the Act/ issued by the Institute of Chartered Accountants of India, the relevant provisions of the Banking Regulation Act, 1949, the circulars, guidelines and directions issued by the Reserve Bank of India (RBI) from time to time ('RBI Guidelines') and other accounting principles generally accepted in India and in compliance with regulation 52 of the Listing Regulations. This responsibility also includes maintenance of adequate accounting records in accordance with the provisions of the Act/ Banking Regulation Act, 1949/non – banking financial company – systematically important non – deposit taking company and deposit taking company (Reserve Bank) directions, 2016 for safeguarding of the assets of the company and for preventing and detecting frauds and other irregularities;

E-Mail:kjtassociates@gmail.com





CIVIL LANE ROAD, PALARIVATTOM, COCHIN -25

selection and application of appropriate accounting policies; making judgments and estimates that are reasonable and prudent; and design, implementation and maintenance of adequate internal financial controls that were operating effectively for ensuring the accuracy and completeness of the accounting records, relevant to the preparation and presentation of the standalone financial results that give a true and fair view and are free from material misstatement, whether due to fraud or error.

In preparing the standalone financial results, the Board of Directors are responsible for assessing the Company's ability to continue as a going concern, disclosing, as applicable, matters related to going concern and using the going concern basis of accounting unless the Board of Directors either intends to liquidate the Company or to cease operations, or has no realistic alternative but to do so.

The Board of Directors are also responsible for overseeing the Company's financial reporting process.

Auditor's Responsibilities for the Audit of the Financial Statement

Our objectives are to obtain reasonable assurance about whether the standalone financial results as a whole are free from material misstatement, whether due to fraud or error, and to issue an auditor's report that includes our opinion. Reasonable assurance is a high level of assurance, but is not a guarantee that an audit conducted in accordance with SAs will always detect a material misstatement when it exists. Misstatements can arise from fraud or error and are considered material if, individually or in the aggregate, they could reasonably be expected to influence the economic decisions of users taken on the basis of these financial statement.

As part of an audit in accordance with SAs, we exercise professional judgment and maintain professional skepticism throughout the audit. We also:

 Identify and assess the risks of material misstatement of the standalone financial results, whether due to fraud or error, design and perform audit procedures responsive to those risks, and obtain audit evidence that is sufficient and appropriate to provide a basis for our opinion. The risk of not detecting a material misstatement resulting from

E-Mail:kjtassociates@gmail.com





CIVIL LANE ROAD, PALARIVATTOM, COCHIN -25

fraud is higher than for one resulting from error, as fraud may involve collusion, forgery, intentional omissions, misrepresentations, or the override of internal control.

- Obtain an understanding of internal control relevant to the audit in order to design audit procedures that are appropriate in the circumstances, but not for the purpose of expressing an opinion on the effectiveness of the company's internal control.
- Evaluate the appropriateness of accounting policies used and the reasonableness of accounting estimates and related disclosures made by the Board of Directors.
- Conclude on the appropriateness of Board of Directors use of the going concern basis of accounting and, based on the audit evidence obtained, whether a material uncertainty exists related to events or conditions that may cast significant doubt on the Company's ability to continue as a going concern. If we conclude that a material uncertainty exists, we are required to draw attention in our auditor's report to the related disclosures in the financial statement or, if such disclosures are inadequate, to modify our opinion. Our conclusions are based on the audit evidence obtained up to the date of our auditor's report. However, future events or conditions may cause the Company to cease to continue as a going concern.
- Evaluate the overall presentation, structure and content of the financial statement, including the disclosures, and whether the financial statements represent the underlying transactions and events in a manner that achieves fair presentation.

We communicate with those charged with governance of the Company of which we are independent auditors regarding, among other matters, the planned scope and timing of the audit and significant audit findings, including any significant deficiencies in internal control that we identify during our audit.

We also provide those charged with governance with a statement that we have complied with relevant ethical requirements regarding independence, and to communicate with

E-Mail:kjtassociates@gmail.com



CIVIL LANE ROAD, PALARIVATTOM, COCHIN -25

them all relationships and other matters that may reasonably be thought to bear on our independence, and where applicable, related safeguards.

Report on Other Legal and Regulatory Requirements

1. As required by the Companies (Auditor's Report) Order, 2020 ("the Order"), issued by the Central Government of India in terms of sub-section (11) of section 143 of the Companies Act, 2013, we give in the "Annexure A" a statement on the matters specified in paragraphs 3 and 4 of the Order, to the extent applicable.

2. As required by Section 143(3) of the Act, we report that:

- (a) We have sought and obtained all the information and explanations which to the best of our knowledge and belief were necessary for the purposes of our audit.
- (b) In our opinion, proper books of account as required by law have been kept by the Company so far as it appears from our examination of those books.
- (c) The Balance Sheet, the Statement of Profit and Loss (including Other Comprehensive Income), the Cash Flow Statement and the Statement of Changes in Equity dealt with by this Report are in agreement with the books of account.
- (d) In our opinion, the aforesaid financial statements comply with the Indian Accounting Standards specified under Section 133 of the Act, read with relevant rules issued there under.
- (e) On the basis of the written representations received from the directors and taken on record by the Board of Directors, none of the directors is disqualified during the reporting period from being appointed as a director in terms of Section 164(2) of the Act.
- (f) With respect to the adequacy of the internal financial controls over financial reporting of the Company and the operating effectiveness of such controls, refer to our separate Report in "Annexure B".

E-Mail:kjtassociates@gmail.com



CIVIL LANE ROAD, PALARIVATTOM, COCHIN -25

- (g) With respect to the other matters to be included in the Auditor's Report in accordance with Rule 11 of the Companies (Audit and Auditors) Rules, 2014, in our opinion and to the best of our information and according to the explanations given to us:
 - The Company does not have any pending litigations against the company which would impact its financial position.
 - The Company did not have any long-term contracts including derivative contracts for which there were any material foreseeable losses.
 - iii. There were no amounts which were required to be transferred to the Investor Education and Protection Fund by the Company.
- (h) In our opinion the remuneration paid by the company to its wholetime director is in accordance with the provisions of section 197 and rules framed there under read with schedule V of Companies Act 2013.

For R.B Jain and Associates,

Chartered Accountants

(FRN: 103951W)

K.J Thomas BSc, FCA Partner (M. No. 019454)

UDIN: 23019454BGWFQW5187

Palarivattom 26-05-2023

E-Mail:kjtassociates@gmail.com



CIVIL LANE ROAD, PALARIVATTOM, COCHIN -25

"Annexure A" to the Independent Auditors' Report

Referred to in paragraph 1 under the heading 'Report on Other Legal & Regulatory Requirement' of our report of even date to the financial statements of the Company for the year ended March 31, 2023:

- (a) (A) The Company has maintained proper records showing full particulars, including quantitative details and situation of fixed assets.
 - (B)The Company has maintained proper records showing full particulars of Intangible assets.
 - (b) The Property, Plant and Equipment have been physically verified by the management in a phased manner, designed to cover all the items over a period of three years, which in our opinion, is reasonable having regard to the size of the Company and nature of its business. Pursuant to the program, a portion of the Property, Plant and Equipment has been physically verified by the management during the year and no material discrepancies between the book's records and the physical Property, Plant and Equipment have been noticed.
 - (c) According to the information and explanations given to us, the records examined by us and based on the examination of the registered sale deed provided to us by the Company, the title deeds of immovable properties are held in the name of the company;
 - (d) According to the information and explanations given to us and based on the valuation report issued by a registered valuer, the value of one one of the property has been enhanced from Rs. 917.47 Lakhs to 988.83 Lakhs which accounts to 92.78% of its purchase value. A change up to 1.12% in net carrying value of class of asset is affected by such enhancement.
 - (e) According to the information and explanations given to us, there are no proceedings initiated or are pending against the company for holding any benami property under the Benami Transactions (Prohibition) Act, 1988 (45 of 1988) and rules made thereunder.

E-Mail:kjtassociates@gmail.com



CIVIL LANE ROAD, PALARIVATTOM, COCHIN -25

- 2) (a)In our opinion and according to the information and explanations given to us, the nature of the Company's business is such that it is not required to hold any inventories. Accordingly, reporting under clause 3 (ii) of the Order is not applicable to the Company.
 - (b)Based upon the audit procedures performed and the information and explanations given by the management, the company has been sanctioned working capital limits in excess of five crore rupees from banking institution on the basis of security of current assets. The quarterly returns filed by the company with bank are in agreement with the books of the company.
- (a)The company being an NBFC whose principle business is to give loans is exempt from clause 3(iii)(a)
 - (b) According to the information and explanations given to us and based on the audit procedures performed by us, we are of the opinion that the investments made, guarantees provided, security given and the terms and conditions of the grant of all loans and advances in the nature of loans and guarantees are, prima facie, not prejudicial to the company's interest.
 - (c) In respect of loans granted by the company, the schedule of repayment of principal and payment of interest has been stipulated and repayments of principal amounts and receipts of interest are generally been regular except in few cases.
 - (d) According to the information and explanations given to us and based on the audit procedures performed by us, there is an overdue amount of Rs.2,692.13/lakhs for more than ninety days. Reasonable steps have been taken by the company for the recovery of principle and interest.
 - (e) The company being an NBFC whose principle business is to give loans is exempt from clause 3(iii) (e).

E-Mail:kjtassociates@gmail.com



CIVIL LANE ROAD, PALARIVATTOM, COCHIN -25

- (f) The company has not granted any loans or advances in the nature of loans either repayable on demand or without specifying the terms or period of repayment during the year. Hence, reporting under clause 3(iii)(f) is not applicable.
- 4) In our opinion and according to the information and explanations given to us, the Company has complied with the provisions of section 185 and 186 of the Companies Act, 2013 in respect of loans, investments, guarantees, and security.
- According to the information and explanations given to us, the Company has not accepted any public deposit from the public within the meaning of section 73 to 76 of the Companies Act, 2013 and the Rules framed there under to the extent notified. Thus reporting under clause 3(v) of the order is not applicable to the Company.
- As informed to us, the maintenance of Cost Records has not been specified by the Central Government under sub-section (1) of Section 148 of the Act, in respect of the activities carried on by the company. Thus reporting under clause 3(vi) of the order is not applicable to the Company.
- (a) According to information and explanations given to us and on the basis of our examination of the books of account, and records, the Company has been generally regular in depositing undisputed statutory dues including Provident Fund, Employees State Insurance, Income-Tax, Sales tax, Goods and Service Tax, Duty of Customs, Duty of Excise, Value added Tax, Cess and any other statutory dues with the appropriate authorities. According to the information and explanations given to us, no undisputed amounts payable in respect of the above were in arrears as at March 31, 2023 for a period of more than six months from the date on when they become payable.
 - (b) According to the information and explanation given to us, there are no dues of income tax, sales tax, goods and service tax, duty of customs, duty of excise, value added tax outstanding on account of any dispute.

E-Mail:kjtassociates@gmail.com



CIVIL LANE ROAD, PALARIVATTOM, COCHIN -25

- 8) According to information and explanations given to us and on the basis of our examination of the books of account, there are no transactions surrendered or disclosed as income during the year in the tax assessments under Income Tax Act, 1961 (43 of 1961) which are not recorded in the books of account.
- 9) (a) In our opinion and according to the information and explanations given to us, the Company has not defaulted in the repayment of loans or other borrowings or in the payment of interest thereon to any lender.
 - (b) According to the information and explanation given to us, the company has not declared as wilful defaulter by any bank or financial institution or other lender.
 - (c)Based upon the audit procedures performed and the information and explanations given by the management, the loans are applied by the company for the purpose for which the same has obtained.
 - (d) The company has not raised any funds on short term basis from any lender. Accordingly, clause 3 (ix) (d) of the order is not applicable for the company.
 - (e) The company has not taken any funds from any entity or person on account of or to meet the obligations of its subsidiaries, associates or joint ventures hence clause 3 (ix) (e) does not apply to company.
 - (f) The company does not have subsidiaries, joint ventures, or associate companies. Accordingly, the provisions of clause 3 (ix) (f) of the Order are not applicable to the Company and hence not commented upon.
- 10)(a) Based upon the audit procedures performed and the information and explanations given by the management, the Company has raised money by way of public issue of debt instruments and the money raised has been applied for the purpose for which they have been raised.

E-Mail:kjtassociates@gmail.com



CIVIL LANE ROAD, PALARIVATTOM, COCHIN -25

- (b)Based upon the audit procedures performed and the information and explanations given by the management, the Company has complied with the requirements of section 42 and 62 of the Companies Act, 2013 and the amount raised by preferential allotment or private placement of shares during the year under review have been used for the purposes for which the funds were raised. During the year, the Company has not made any preferential allotment or private placement of fully, partially or optionally convertible debentures.
- 11)(a)Based upon the audit procedures performed and the information and explanations given by the management, an amount aggregating to Rs. 164.59 lakhs resulting from various fraud cases on the company has been reported during the year. The same are intimated by the company with Reserve Bank of India.
 - (b)Based upon the audit procedures performed and the information and explanations given by the management, no offence involving fraud is being or has been committed against the company by officers or employees of the company. Accordingly, clause 3 (xi) (c) doesn't apply to the company.
 - (c) According to the information and explanation given to us, the company has not received any whistle blower complaints during the year.
- 12) In our opinion, the Company is not a Nidhi Company. Therefore, the provisions of clause 3 (xii) of the Order are not applicable to the Company.
- 13) In our opinion, all transactions with the related parties are in compliance with section 177 of the Companies Act 2013 and there was no transactions falling under the purview of section 188 during the year. The transactions with related parties have been disclosed in the Financial Statement as required by the applicable accounting standards.

14)(a)The company has an adequate internal audit system commensurate with the size and nature of its business.

E-Mail:kjtassociates@gmail.com



CIVIL LANE ROAD, PALARIVATTOM, COCHIN -25

- (b)To ensure the robustness of internal audit system and internal control system in the company we have reviewed the reports made by internal auditors of the company for the period of auditing and found that the internal control systems implemented by management are effective and internal audit procedures are adequate for the company.
- 15) Based upon the audit procedures performed and the information and explanations given by the management, the Company has not entered into any non-cash transactions with directors or persons connected with him. Accordingly, the provisions of clause 3 (xv) of the Order are not applicable to the Company and hence not commented upon.
- 16) (a) The Company is required to be registered under Section 45-IA of the Reserve Bank of India Act, 1934 and has obtained the registration.
 - (b) The company has not conducted any Non-Banking Financial or Housing Finance activities without a valid Certificate of Registration (CoR) from the Reserve Bank of India as per the Reserve Bank of India Act, 1934.
 - (c) In our opinion, the Company is not a Core Investment Company (CIC) Company. Therefore, the provisions of clause 3 (xvi)(c) of the Order are not applicable to the Company.
 - (d) In our opinion, there is no core investment company with in the group and accordingly reporting under clause 3(xvi)(d) of the order is not applicable.
- 17) Based upon the audit procedures performed and the information and explanations given by the management, the company has not incurred cash, losses in the financial year and in the immediately preceding financial year.
- 18) During the year there was no resignation of Statutory Auditor.
- 19) On the basis of financial ratios, ageing and expected dates of realisation of financial assets and payment of financial liabilities, other information accompanying the financial statements and our knowledge of the Board of

E-Mail:kjtassociates@gmail.com





CIVIL LANE ROAD, PALARIVATTOM, COCHIN -25

Directors and Management plans and based on our examination of the evidence supporting the assumptions, nothing has come to our attention, which causes us to believe that any material uncertainty exists as on the date of audit report indicating that company is not capable of meeting its liabilities existing at the date of balance sheet as and when they fall due within a period of one year from the balance sheet date. We, however, state that this is not an assurance as to the future viability of the company. We further state that our reporting is based on the facts up to the date of the audit report and we neither give any guarantee nor any assurance that all liabilities falling due within a period of one year from the balance sheet date will get discharged by the company and when they fall due.

20)(a)There are no unspent amount towards Corporate Social responsibility (CSR) on other than ongoing projects requiring a transfer to a Fund specified in Schedule VII to the Companies Act in compliance with second proviso to sub – section (5) of section 135 of the said Act. Accordingly, reporting under clause 3(xx)(a) of the Order is not applicable for the year.

(b) There are no unspent amount on ongoing projects which requires to be transferred to special account in compliance with 135(6) of the Companies Act. Accordingly, reporting under clause 3(xx)(b) of the order is not applicable for the year.

For R.B Jain and Associates,

Chartered Accountants

(FRN: 103951W)

K.J Thomas BSc, FCA Partner (M.No.019454)

UDIN: 23019454BGWFQW5187

Palarivattom 26-05-2023

E-Mail:kjtassociates@gmail.com



CIVIL LANE ROAD, PALARIVATTOM, COCHIN -25

"Annexure B" to the Independent Auditor's Report of even date on the Financial Statement of KLM Axiva Finvest Limited

Report on the Internal Financial Controls under Clause (i) of Sub-section 3 of Section 143 of the Companies Act, 2013 ("the Act")

We have audited the internal financial controls over financial reporting of KLM Axiva Finvest Limited ("the Company") as of March 31, 2023 in conjunction with our audit of the financial statement of the Company for the year ended on that date.

Management's Responsibility for Internal Financial Controls

The Company's management is responsible for establishing and maintaining internal financial controls based on the internal control over financial reporting criteria established by the Company considering the essential components of internal control stated in the Guidance Note on Audit of Internal Financial Controls Over Financial Reporting issued by the Institute of Chartered Accountants of India. These responsibilities include the design, implementation and maintenance of adequate internal financial controls that were operating effectively for ensuring the orderly and efficient conduct of its business, including adherence to Company's policies, the safeguarding of its assets, the prevention and detection of frauds and errors, the accuracy and completeness of the accounting records, and the timely preparation of reliable financial information, as required under the Companies Act, 2013.

Auditors' Responsibility

Our responsibility is to express an opinion on the Company's internal financial controls over financial reporting based on our audit. We conducted our audit in accordance with the Guidance Note on Audit of Internal Financial Controls Over Financial Reporting (the "Guidance Note") and the Standards on Auditing, issued by ICAI and deemed to be prescribed under section 143(10) of the Companies Act, 2013, to the extent applicable to an audit of internal financial controls, both applicable to an audit of Internal Financial Controls and, both issued by the Institute of Chartered Accountants of India. Those Standards and the Guidance Note require that we comply with ethical requirements and

E-Mail:kjtassociates@gmail.com





CIVIL LANE ROAD, PALARIVATTOM, COCHIN -25

plan and perform the audit to obtain reasonable assurance about whether adequate internal financial controls over financial reporting was established and maintained and if such controls operated effectively in all material respects.

Our audit involves performing procedures to obtain audit evidence about the adequacy of the internal financial controls system over financial reporting and their operating effectiveness. Our audit of internal financial controls over financial reporting included obtaining an understanding of internal financial controls over financial reporting, assessing the risk that a material weakness exists, and testing and evaluating the design and operating effectiveness of internal control based on the assessed risk. The procedures selected depend on the auditor's judgment, including the assessment of the risks of material misstatement of the financial statements, whether due to fraud or error.

We believe that the audit evidence we have obtained is sufficient and appropriate to provide a basis for our audit opinion on the Company's internal financial controls system over financial reporting.

Meaning of Internal Financial Controls Over Financial Reporting

A Company's internal financial control over financial reporting is a process designed to provide reasonable assurance regarding the reliability of financial reporting and the preparation of financial statements for external purposes in accordance with generally accepted accounting principles. A Company's internal financial control over financial reporting includes those policies and procedures that (1) pertain to the maintenance of records that, in reasonable detail, accurately and fairly reflect the transactions and dispositions of the assets of the company; (2) provide reasonable assurance that transactions are recorded as necessary to permit preparation of financial statements in accordance with generally accepted accounting principles, and that receipts and expenditures of the company are being made only in accordance with authorisations of management and directors of the company; and (3) provide reasonable assurance regarding prevention or timely detection of unauthorised acquisition, use, or disposition of the company's assets that could have a material effect on the financial statements.

E-Mail:kjtassociates@gmail.com



CIVIL LANE ROAD, PALARIVATTOM, COCHIN -25

Inherent Limitations of Internal Financial Controls Over Financial Reporting

Because of the inherent limitations of internal financial controls over financial reporting, including the possibility of collusion or improper management override of controls, material misstatements due to error or fraud may occur and not be detected. Also, projections of any evaluation of the internal financial controls over financial reporting to future periods are subject to the risk that the internal financial control over financial reporting may become inadequate because of changes in conditions, or that the degree of compliance with the policies or procedures may deteriorate.

Opinion

In our opinion, the Company has, in all material respects, an adequate internal financial controls system over financial reporting and such internal financial controls over financial reporting were operating effectively as at March 31, 2023, based on the internal control over financial reporting criteria established by the Company considering the essential components of internal control stated in the Guidance Note on Audit of Internal Financial Controls Over Financial Reporting issued by the Institute of Chartered Accountants of India.

For R.B Jain and Associates,

Chartered Accountants

(FRN 103951W)

K.J Thomas, BSc, FCA Partner (M.No.019454)

UDIN: 23019454BGWFQW5187

Palarivattom 26-05-2023

E-Mail:kjtassociates@gmail.com

Balance Sheet as at March 31, 2023

(Rs in lakhs)

SI. No.	Particulars	Note No.	As at March 31,2023	As at March 31, 2022
	ASSETS			
1	Financial Assets			
(a)	Cash and Cash Equivalents	6	9,420.09	31,739.44
(b)	Bank Balance Other than (a) above	7	1,755.45	678.50
(c)	Loans & Advances	8	1,44,464.58	1,05,800.30
(d)	Investments	9		
(e)	Other Financial Assets	10	1,755.36	969.8
2	Non-Financial Assets			
(a)	Current Tax Assets (Net)	11	1,486.93	773.04
(b)	Deferred Tax Assets (Net)	12	417.82	352.64
(c)	Property	13	6,396.33	3,471.0
(d)	Plant and Equipment	13	5,062.81	1,843.4
(e)	Capital work- in- progress		555.18	262.93
(f)	Other Intangible Assets	14	90.98	42.0
(g)	Other Non-Financial Assets	15	524.13	1,285.2
	TOTAL		1,71,929.65	1,47,218.39
	LIABILITIES AND EQUITY			
1	Financial Liabilities			
(a)	Payables			
(b)	Debt Securities	16	81,079.39	66,411.3
(c)	Borrowings (Other than Debt Securities)	17	7,562.82	6,369.6
(d)	Subordinated Liablities	18	50,289.45	53,331.5
(e)	Other Financial liabilities	19	6,613.26	4,863.6
2	Non-Financial Liabilities			
(a)	Current Tax Liabilities (Net)	20	694.86	488.8
(b)	Other Non-Financial Liabilities	21	233.10	72.0
3	EQUITY			
(a)	Equity Share Capital	22	18,672.81	11,487.5
(b)	Other Equity	23	6,783.97	4,193.7
	TOTAL		1,71,929.65	1,47,218.39

See accompanying notes forming part of the financial statements

As per our report of even date attached

For R.B Jain and Associates., Chartered Accountants

(FRN: 103951W)

K.J Thomas, BSc, FCA

Partner (M. No. 019454)

UDIN: 23019454BGWFQW5187

Place:Palarivattom Date:26-05-2023

For and on behalf of the Board of Directors

Shibu Thekkumpurathu Varghese Whole-time Director (DIN: 02079917)

Biji Shibu

Director (DIN: 06484566)

Manoj Raveendran Nair

Chief, Executive Officer

Thanish Dalee

Chief Financial-Officer

Srikanth G. Menon

Company Secretary

Statement of Profit and Loss for the Period ended March 31, 2023

(Rs in lakhs)

	Particulars	Note No.	Year ended March 31, 2023	Year ended March 31, 2022
I	Revenue From Operations			
	Interest Income	24	27,540.07	17,943.43
п	Other Income	25	334.91	647.83
ш	Total income (I+II)		27,874.98	18,591.26
	EXPENSES			
	Finance Costs	26	14,336.45	10,450.40
	Impairment on Financial Instruments	27	71.98	63.37
	Employee benefits expenses	28	5,232.07	2,960.39
	Depreciation, amortization and impairment	29	1,094.76	522.12
	Other expenses	30	4,676.94	2,856.59
IV	Total expenses		25,412.20	16,852.88
v	Profit/(Loss) before Tax (III-IV)		2,462.78	1,738.38
VI	Tax Expense:	31		
	1. Current Tax		694.86	488.84
	2. Deferred Tax		-65.18	111.20
	3. Tax relating to prior years paid on settlement			
VII	Profit /(Loss) for the Period (V-VI)		1,833.10	1,138.34
VIII	Other Comprehensive Income			
IX	Total Comprehensive Income (VII+VIII)		1,833.10	1,138.34
X	Earnings per Equity Share	32		
	Basic & Diluted (Rs.)		1.33	2.16

See accompanying notes forming part of the financial statements

As per our report even date attached

For R.B Jain and Associates., Chartered Accountants

(FRN: 103951W)

K.J Thomas, BSc, FCA

Place:Palarivattom

Date:26-05-2023

Partner (M. No. 019454)

UDIN: 23019454BGWFQW5187

For and on behalf of the Board of Directors
Shibu Thekkumpurathu Varghese Whole-time Director (DIN: 02079917)

Biji Shibu Director (DIN: 06484566)

clay Manoj Raveendran Natr Chief Executive Officer

Thanish Dalee Chief Financial Officer

Srikanth G. Menon Company Secretary

Cash Flow Statement for the Period ended March 31, 2023

PARTICULARS	For the Period ended	(Rs in lakh For the year ended	
. CASH FLOW FROM OPERATING ACTIVITIES:	March 31, 2023	March 31, 2022	
Net profit Before Taxation			
Adjustments for:	2,462.78	1,738.38	
Depreciation and Amortisation			
Finance costs	1,094.76	522.1	
Interest on income tax	14,336.45	10,450.13	
Impairment on financial instruments	71.98	0.20	
Operating Profit before Working Capital Changes	17,965.97	63.37	
(Increase)/Decrease in Loans & Advances -Financial Assets		12,774.28	
(Increase)/Decrease in Other Financial Assets	(38,736.26)	(32,566.60)	
(Increase)/Decrease in Other non Financial Assets	(785.55) 761.09	(351.92	
Increase/(Decrease) in Other Financial Liabilities	1,749.60	(440.40)	
Increase/(Decrease) in Other Non financial Liabilities	161.06	1,466.23	
Cash from operations	(18,884.08)	(19,160.24)	
Net income tax paid	(1,202.73)	(652.70	
Net Cash From Operating Activities	(20,086.81)	(19,812.94	
CASH FLOW FROM INVESTING ACTIVITIES:			
Capital Expenditure	(7,509.27)	(3,276.92)	
Purchase of investments		247.70	
Bank balances not considered as cash and cash equivalents	(1,076.95)	(677.00)	
Net Cash From Investing Activities	(8,586.22)	(3,706.22)	
CASH FLOW FROM FINANCING ACTIVITIES:			
Proceeds from issuance of equity shares	7,185.30	4,694.69	
Share Premium on issue of equity shares	767.11	1,238.67	
Additions/Deductions in Specific Reserve Proceeds from issue of Debentures	(81.33)		
Proceeds from issue of Subordinate debts	14,668.00	41,014.98	
(Repayment)/ Increase in long-term borrowings	(3042.09)	10,823.66	
Dividend Paid	1,193.14	5,349.28	
Finance cost	(14.226.47)	(543.43)	
Net Cash From Financing Activities	(14,336.45)	(10,450.40)	
NET INCREASE/DECREASE IN CASH AND CASH EQUIVALENTS (A+B+C)		52,127.46	
	(22,319.36)	28,608.30	
OPENING CASH AND CASH EQUIVALENTS	31,739.44	3,131.14	
CLOSING CASH AND CASH EQUIVALENTS	9,420.09	31,739.44	

As per our report even date attached

For R.B Jain and Associates,, Chartered Accountants

(FRN: 103951W)

K.J Thomas, BSc, FCA Partner (M. No. 019454) For and on behalf of the Board of Directors

cem

Shibu Thekkumpurathu Varghese Whole-time Director (DIN: 02079917)

Biji Shibu Director (DIN: 06484566)

Manoj Raveendran Nair Chief Executive Officer

Thanish Dalee Chief Financial Officer

Srikanth G. Menon Company Secretary

UDIN: 23019454BGWFQW5187

Place:Palarivattom Date:26-05-2023

KLM AXIVA FINVEST LIMITED

Hyderabad

A. Equity Share Capital

Statement of changes in Equity for the year ended March 31, 2023

A. Equity snare Capture	Nos.
Equity Shares of Ks. 10 each Issueu, successed and success	11 48 75.128.00
Particulars	0000000000
0000	7,18,52,950.00
As at March 31, 2022	18 67 28 078:00
Issued during the year	Toyou' was
4 - A March 31 2023	
AS at Ivalia of	

7,185.30 18,672.81

11,487.51

(Rs in lakhs) Amount

Particulars Statutory Reserve Securities Debenture General Reserve Revaluation Specific comprehensive Total comprehensive	B. Other Equity			Re	Reserves and Surplus					
Particulars Satutory Reserve Premium Reserve Retained Revaluation Specific Comprehensive Premium Reserve Premium Reserve Earnings Reserve Farnings Reserve Farnings For and on behalf of the Page of t				THE WAY	1				Other	Total
h 31, 2022 from Retained Earnings 366.62 2,398.85 4.08 376.18 621.79 81.33 1.008 from Retained Earnings 366.62 2,398.85 2,398.85 2,366.62	Particulars	Statutory Reserve	Securities	Debenture	General Reserve	Retained	Revaluation Reserve	Specific Reserve	comprehensive	1,102,73
1,2022				Keserve	00,	276.18	621.79	81.33	•	4 TA213
T,078.13 3,165.95 For and on behalf of the Brard of Directors	As at March 31, 2022 Dividends Transfer to/from Retained Earnings Specific Purpose Other Additions/Deductions during the year Net impact of Securities premium during the year Net impact of assets revalued during the year Net impact of specific reserve during the year	711.51	767.11				71.36	-81.33		6,783,97
Even date attached For and on behalf of the Brand of Directors	Front 191 are 5 cm	1,078.13	3,165.95	THE REAL PROPERTY.	TANA			X	/	
	As at March 21, 2020 As per our report of even date attached		For and on behalf	of the Brand of D	directors			Biji Shibu	October	

For R.B Jain and Associates., Chartered Accountants

(FRN: 103951W)

Whole-time Director (DIN: 02079917)

Manoj Raveendran Nair Chief Executive Offiqer

Srikanth G. Menon Company Secretary

UDIN: 23019454BGWFQW5187

Place:Palarivattom Date:26-05-2023

Partner (M. No. 019454) K.J Thomas, BSc, FCA

Chief Financial Officer

Director (DIN: 06484566)

1. CORPORATE INFORMATION

KLM Axiva Finvest Limited, (the Company), is a Public limited company, incorporated on 28 April 1997. The Company was registered with the Reserve Bank of India (RBI) under section 45-IA of the Reserve Bank of India Act, 1934 and primarily engaged in lending and related activities. The Company has received the certificate of registration 09.00006 on 13th December, 1997 enabling the Company to carry on business as Non-Banking Financial Company.

The Company offers broad suite of lending and other financial products such as gold loan, mortgage loan, loan against securities, micro finance loans etc.

The registered office of the Company is at Plot No. 39, Door No. 8-13, 1st Floor, Ashoka Complex, Mythripuram Colony, Gayathri Nagar X Road, Vaishalinagar PO. Hyderabad, Rangareddi, Telangana, 500079.

2. BASIS OF PREPARATION AND PRESENTATION

The financial statements of the company have been prepared in accordance with Indian Accounting Standards (Ind AS) notified under the Companies (Indian Accounting Standards) Rules, 2015 (as amended from time to time). The financial statements have been prepared under the historical cost convention, as modified by the application of fair value measurements required or allowed by relevant Accounting Standards. Accounting policies have been consistently applied to all periods presented, unless otherwise stated.

The above financial statements have been prepared in accordance with the Indian Accounting Standards prescribed read with relevant rules issued there under and other accounting principles generally accepted in India mainly considering the Master Directions issued by the Reserve Bank of India ('RBI') as applicable to Non-Banking Financial Company - Systemically Important Non-Deposit taking Company.

The preparation of financial statements requires the use of certain critical accounting estimates and assumptions that affect the reported amounts of assets, liabilities, revenues and expenses and the disclosed amount of contingent liabilities. Areas involving a higher degree of judgement or complexity, or areas where assumptions are significant to the Company are discussed in Note 5 - Significant accounting judgements, estimates and assumptions.

Consolidation of financial statement is not applicable to the company as KMLM Financial Services Limited the wholly owned subsidiary of KLM Axiva Finvest Limited pursuant to Extra Ordinary General Meeting resolution dated 25th January 2022 initiated the voluntary winding up procedure and appointed Mr. P D Vincent as the official liquidator of the company who manage the accounts and affairs of the company there after. National Company Law Tribunal passed the winding up order on 5th May 2022 (Order No: CP(IB) /28/KOB/2022, Under Section 59 of the Insolvency and Bankruptcy Code 2016)

The financial statements are presented in Indian Rupees (INR).

PRESENTATION OF FINANCIAL STATEMENT

The financial statements of the Company are presented as per Schedule III (Division III) of the Companies Act, 2013 applicable to NBFCs, as notified by the Ministry of Corporate Affairs (MCA). Financial assets and financial liabilities are generally reported on a gross basis except when, there is an unconditional legally enforceable right to offset the recognised amounts without being contingent on a future event and the parties intend to settle on a net basis.

STATEMENT OF COMPLIANCE

These separate financial statements of the Company have been prepared in accordance with Indian Accounting Standards as per the Companies (Indian Accounting Standards) Rules, 2015 as amended and notified under Section 133 of the Companies Act, 2013 and the generally accepted accounting principles as referred to above.

3. IMPACT OF COVID-19

The COVID-19 outbreak is on-going and the actual extent of its impact on the economy globally in general and in India, in particular remains uncertain. The outbreak has contributed to a significant decline and volatility in the global and Indian financial markets and slowdown in the economic activities. The Reserve Bank of India (RBI) has issued guidelines relating to COVID-19 Regulatory Package dated March 27, 2020, April 17, 2020 and May 23, 2020 and in accordance therewith, the Company has offered an optional moratorium of six months on the payment of all principal instalments and/or interest, as applicable, for the loans disbursed up to covid period and during the year 2020-21. For all such accounts where the moratorium is granted, the asset classification shall remain stand still during the moratorium period.

A lot of requests were received during the year 2022-23 from customers under stress and concerned branches seeking extension in repayment period. The board noted that the RBI has given a total period of 2 years (including already given moratorium period, if any) for FITL, vide its circular dated May 5, 2021 and granted additional time of eighteen months.

Further, the Company has, based on current available information and based on the policy approved by the board, determined the prudential estimate of provision for impairment of financial asset as at March 31, 2023. Based on the current indicators of future economic conditions, the Company considers this provision to be adequate.

4. SIGNIFICANT ACCOUNTING POLICIES

4.1. Financial Instruments

(I) Financial Assets

a) Initial recognition

All financial assets are recognised initially at fair value. In case of financial assets which are not recorded at fair value through profit or loss, transaction costs that are directly attributable to the acquisition or issue of the financial assets, are adjusted to the fair value on initial recognition.

b) Subsequent measurement

The Company classifies its financial assets into the following measurement categories depending on the contractual terms of the financial assets' cash flows and the Company's business model for managing financial assets:

- a. Financial assets measured at amortised cost- A financial asset is measured at Amortised Cost if it is held within a business model whose objective is to hold the asset in order to collect contractual cash flows and the contractual terms of the Financial Asset give rise on specified dates to cash flows that are solely payments of principal and interest on the principal amount outstanding.
- b. Financial assets measured at fair value through other comprehensive income (FVOCI) - A financial asset is measured at FVOCI if it is held within a business model whose objective is achieved by both collecting contractual cash flows and selling financial assets

and contractual terms of financial asset give rise on specified dates to cash flows that are solely payments of principal and interest on the principal amount outstanding.

Financial assets measured at fair value through profit or loss (FVTPL) - A financial
asset which is not classified in any of the above categories is measured at FVTPL.

c) Other Equity Investments

All other equity investments are measured at fair value, with value changes recognised in Statement of Profit and Loss, except for those equity investments for which the Company has elected to present the changes in fair value through other comprehensive income (FVOCI).

(II) Financial Liabilities

a) Initial recognition

All financial liabilities are recognized initially at fair value and, in the case of borrowings and payables, net of directly attributable transaction costs. The company's financial liabilities include trade and other payables, non-convertible debentures, loans and borrowings including bank overdrafts.

b) Subsequent measurement

Financial liabilities are subsequently carried at amortized cost using the effective interest method.

4.2. Derecognition of financial assets and liabilities

(I) Financial Assets

The Company derecognizes a financial asset when the contractual cash flows from the asset expire or it transfers its rights to receive contractual cash flows from the financial asset in a transaction in which substantially all the risks and rewards of ownership are transferred. Any interest in transferred financial assets that is created or retained by the Company is recognized as a separate asset or liability.

(II) Financial Liability

A financial liability is derecognised when the obligation under the liability is discharged, cancelled or expires. Where an existing financial liability is replaced by another from the same lender on substantially different terms, or the terms of an existing liability are substantially modified, such an exchange or modification is treated as de-recognition of the original liability and the recognition of a new liability. The difference between the carrying value of the original financial liability and the consideration paid is recognised in profit or loss.

4.3. Impairment of financial assets

I. Overview of the Expected Credit Loss (ECL) model

The Company recognises impairment allowance for expected credit loss on financial assets held at amortised cost. The Company recognises loss allowances (provisions) for expected credit losses on its financial assets (including non-fund exposures) that are measured at amortised costs or at fair value through other comprehensive income account.

The ECL provision is based on the credit losses expected to arise over the life of the asset (the lifetime expected credit loss), unless there has been no significant increase in credit risk since origination, in which case, the allowance is based on the 12 months' expected credit loss. The 12-month ECL is the portion of the lifetime ECL that represent the ECLs that result from default events on financial assets that are possible within 12 months after the reporting date.

The Company performs an assessment, at the end of each reporting period, of whether a financial instrument's credit risk has increased significantly since initial recognition, by considering the change in the risk of default occurring over the remaining life of the financial instrument.

The Company applies a three-stage approach to measuring expected credit losses (ECLs).

Stage 1: 12-months ECL

For financial assets where there has not been a significant increase in credit risk since initial recognition and that are not credit impaired upon origination, the portion of the lifetime ECL associated with the probability of default events occurring within the next 12 months is recognised.

Stage 2: Lifetime ECL - not credit impaired

For financial assets where there has been a significant increase in credit risk since initial recognition but are not credit impaired, a lifetime ECL (i.e. reflecting the remaining life time of the financial asset) is recognised.

Stage 3: Lifetime ECL - credit impaired

Financial assets are assessed as credit impaired when one or more events that have a detrimental impact on the estimated future cash flows of that asset have occurred. For financial assets that have become credit impaired, a lifetime ECL is recognised and interest revenue is calculated by applying the effective interest rate to the amortised cost (net of provision) rather than the gross carrying amount.

The Company has identified a zero bucket for financial assets that are not overdue.

II. Estimation of Expected Credit Loss

The Company has calculated ECL using three main components: a probability of default (PD), a loss given default (LGD) and the exposure at default (EAD). ECL is calculated by multiplying the PD, LGD and EAD and adjusted for time value of money using a rate which is a reasonable approximation of EIR.

Probability of Default (PD) - The Probability of Default is an estimate of the likelihood of default over a given time horizon. The Company uses historical information where available to determine PD.

Exposure at Default (EAD) - The Exposure at Default is an estimate of the exposure at a future default date, considering expected changes in the exposure after the reporting date, whether scheduled by contract or otherwise, expected draw downs on committed facilities.

Loss Given Default (LGD) – The Loss Given Default is an estimate of the loss arising in the case where a default occurs at a given time. It is based on the difference between the contractual cash flows due and those that the lender would expect to receive, including from the realisation of any collateral.

4.4. Offsetting of financial instruments

Financial assets and financial liabilities are generally reported gross in the balance sheet. Financial assets and financial liabilities are offset and the net amount is reported in the Balance Sheet only if

there is an enforceable legal right to offset the recognised amounts with an intention to settle on a net basis or to realise the assets and settle the liabilities simultaneously.

4.5. Cash and cash equivalents

Cash and cash equivalents include cash on hand and other short term, highly liquid investments with original maturities of three months or less that are readily convertible to known amounts of cash and which are subject to an insignificant risk of changes in value.

For the purpose of the statement of cash flows, cash and cash equivalents consist of cash and short-term deposits, as defined above.

4.6. Property, Plant and Equipment

Items of property, plant and equipment are measured at cost less accumulated depreciation and accumulated impairment losses, if any. The cost of an item of property, plant and equipment comprises the cost of materials and direct labour, any other costs directly attributable to bringing the item to working condition for its intended use, and estimated costs of dismantling and removing the item and restoring the site on which it is located.

If significant parts of an item of property, plant and equipment have different useful lives, then they are accounted for as separate items (major components) of property, plant and equipment.

Advances paid towards the acquisition of fixed assets, outstanding at each reporting date are shown under other non-financial assets. The cost of property, plant and equipment not ready for its intended use at each reporting date are disclosed as capital work-in-progress.

Subsequent expenditure is capitalised only if it is probable that the future economic benefits associated with the expenditure will flow to the Company.

Property plant and equipment is derecognised on disposal or when no future economic benefits are expected from its use. Any gain or loss arising on de-recognition of the asset (calculated as the difference between the net disposal proceeds and the carrying amount of the asset) is recognised in other income /expense in the statement of profit and loss in the year the asset is derecognised. The date of disposal of an item of property, plant and equipment is the date the recipient obtains control of that item in accordance with the requirements for determining when a performance obligation is satisfied in Ind AS 115.

4.7. Intangible assets

Intangible assets acquired separately are measured on initial recognition at cost. The cost of an intangible asset comprises its purchase price including import duties and non-refundable purchase taxes, after deducting trade discounts and rebates, any directly attributable cost of bringing the item to its working condition for its intended use. Following initial recognition, intangible assets are carried at cost less accumulated amortization and accumulated impairment losses, if any. Intangible assets are amortized on a straight line basis over the estimated useful economic life.

Gains or losses from de-recognition of intangible assets are measured as the difference between the net disposal proceeds and the carrying amount of the asset are recognised in the Statement of Profit or Loss when the asset is derecognised.

4.8. Depreciation and Amortisation

Depreciation is calculated on cost of items of property, plant and equipment less their estimated residual values over their estimated useful lives using the written down value method. Freehold land is not depreciated.

The estimated useful lives of items of property, plant and equipment for the current period are as follows:

Asset

Building
Computers and servers
Office equipment
Furniture and fixtures
Vehicles

Useful life
30-60Years
3-6 Years
5 Years
10 Years
8-10 Years

* Depreciation on additions (disposals) is provided on a pro-rata basis i.e. from (upto) the date on which asset is ready for use (disposed of).

Intangible Assets are amortised on a Straight Line basis over the estimated useful economic life. Computer Software which is not an integral part of the related hardware is classified as an intangible asset, and amortised over a period of five years, being its estimated useful life.

4.9. Impairment of non-financial assets

At Balance Sheet date, an assessment is done to determine whether there is any indication of impairment in the carrying amount of the Company's assets. If any such indication exists, the asset's recoverable amount is estimated. An impairment loss is recognised whenever the carrying amount of an asset exceeds its recoverable amount.

An assessment is also done at each Balance Sheet date whether there is any indication that an impairment loss recognised for an asset in prior accounting periods may no longer exist or may have decreased. If any such indication exists, the asset's recoverable amount is estimated. The carrying amount of the fixed asset is increased to the revised estimate of its recoverable amount but so that the increased carrying amount does not exceed the carrying amount that would have been determined had no impairment loss been recognised for the asset in prior years. A reversal of impairment loss is recognised in the Statement of Profit and Loss for the year.

After recognition of impairment loss or reversal of impairment loss as applicable, the depreciation charge for the fixed asset is adjusted in future periods to allocate the asset's revised carrying amount, less its residual value (if any), on written down value basis over its remaining useful life.

4.10. Revenue recognition

Revenue is recognized to the extent that it is probable that the economic benefits will flow to the Company and the revenue can be reliably measured. The following specific recognition criteria must also be met before revenue is recognised.

(I) Interest Income

The Company recognises Interest income by applying the effective interest rate (EIR) to the gross carrying amount of a financial asset except for purchased or originated credit-impaired financial assets and other credit-impaired financial assets. For purchased or originated credit-impaired financial assets, the Company applies the

credit-adjusted effective interest rate to the amortised cost of the financial asset from initial recognition. Such interests, where instalments are overdue in respect of non-performing assets are recognised on realization basis.

The EIR in case of a financial asset is computed

- a) As the rate that exactly discounts estimated future cash receipts through the expected life of the financial asset to the gross carrying amount of a financial asset.
- b) By considering all the contractual terms of the financial instrument in estimating the cash flows

c) Including all fees received between parties to the contract that are an integral part of the effective interest rate, transaction costs, and all other premiums or discounts.

Interest income on all trading assets and financial assets required to be measured at FVTPL is recognised using the contractual interest rate as net gain on fair value changes.

Other Income: In respect of the other heads of income, the Company accounts the same on accrual basis.

(II) Recognition of revenue from sale of goods or services

Revenue (other than for Financial Instruments within the scope of Ind AS 109) is measured at an amount that reflects the considerations, to which an entity expects to be entitled in exchange for transferring goods or services to customer, excluding amounts collected on behalf of third parties. The Company recognises revenue from contracts with customers based on a five-step model as set out in Ind AS 115:

Step 1: Identify contract(s) with a customer: A contract is defined as an agreement between two or more parties that creates enforceable rights and obligations and sets out the criteria for every contract that must be met.

Step 2: Identify performance obligations in the contract: A performance obligation is a promise in a contract with a customer to transfer a good or service to the customer.

Step 3: Determine the transaction price: The transaction price is the amount of consideration to which the Company expects to be entitled in exchange for transferring promised goods or services to a customer, excluding amounts collected on behalf of third parties.

Step 4: Allocate the transaction price to the performance obligations in the contract: For a contract that has more than one performance obligation, the Company allocates the transaction price to each performance obligation in an amount that depicts the amount of consideration to which the Company expects to be entitled in exchange for satisfying each performance obligation.

Step 5: Recognise revenue when (or as) the Company satisfies a performance obligation

Processing fee which is not form part of effective interest rate has been recognised as and when it is accrued.

(III) Dividend Income

Dividend income is recognised when the Company's right to receive the payment is established. This is established when it is probable that the economic benefits associated with the dividend will flow to the entity and the amount of the dividend can be measured reliably.

4.11.Finance cost

Finance costs represents Interest expense recognised by applying the Effective Interest Rate (EIR) to the gross carrying amount of financial liabilities other than financial liabilities classified as FVTPL.

The EIR in case of a financial liability is computed

- a) As the rate that exactly discounts estimated future cash payments through the expected life of the financial liability to the gross carrying amount of the amortised cost of a financial liability.
- b) By considering all the contractual terms of the financial instrument in estimating the cash flows
- c) Including all fees paid between parties to the contract that are an integral part of the effective interest rate, transaction costs, and all other premiums or discounts.

Interest expense includes issue costs that are initially recognised as part of the carrying value of the financial liability and amortised over the expected life using the effective interest method. These include fees and commissions payable to advisers and other expenses such as external legal costs, Rating Fee etc, provided these are incremental costs that are directly related to the issue of a financial liability.

4.12.Employee Benefits

Short Term Employee Benefits: All employee benefits payable wholly within twelve months of rendering the service are classified as short term employee benefits and they are recognized in the period in which the employee renders the related service. The Company recognizes the undiscounted amount of short-term employee benefits expected to be paid in exchange for services rendered as a liability (accrued expense)

Defined Contribution Plan

Eligible employees of the Company receive benefits from provident fund, which is a defined contribution plan. Both the eligible employees and the Company make monthly contributions to the Government administered provident fund scheme equal to a specified percentage of the eligible employee's salary. Amounts collected under the provident fund plan are deposited with in a government administered provident fund.

The Company's contribution to employee state insurance scheme is considered as defined contribution plans and is charged as an expense in the Statement of Profit and Loss based on the amount of contribution required to be made and when services are rendered by the employees.

The Company has not made any provision for gratuity payable during the year in accordance with IND AS. However, the company has created a specific reserve of Rs. 81,33,136 during the year 2021-22.

4.13.Income taxes

Income tax comprises current and deferred income tax.

Current income tax for current year and prior periods is recognised at the amount expected to be paid or recovered from the tax authorities, using the tax rates and laws that have been enacted or substantively enacted by the balance sheet date.

Current income tax relating to items recognised outside profit or loss is recognised outside profit or loss i.e., either in other comprehensive income or in equity. Current tax items are recognised in correlation to the underlying transaction either in other comprehensive income or directly in equity. Management periodically evaluates positions taken in the tax returns with respect to situations in which applicable tax regulations are subject to interpretation and establishes provisions where appropriate.

Deferred income tax assets and liabilities are recognised for all temporary differences arising between the tax bases of assets and liabilities and their carrying amounts in the financial statements.

Deferred tax assets are reviewed at each reporting date and are reduced to the extent that it is no longer probable that the related tax benefit will be realised.

Deferred income tax assets and liabilities are measured using the tax rates and laws that have been enacted or substantively enacted by the balance sheet date and are expected to apply to taxable income in the years in which those temporary differences are expected to be recovered or settled. The effect of changes in tax rates on deferred income tax assets and liabilities is recognised as income or expense in the period that includes the enactment or substantive enactment date. A deferred income tax asset is recognised to the extent it is probable that future taxable income will be available against which the deductible temporary timing differences and tax losses can be utilised. The Company offsets income-tax assets and liabilities, where it has a legally enforceable

- Collin

right to set off the recognised amounts and where it intends either to settle on a net basis, or to realise the asset and settle the liability simultaneously.

4.14. Earnings per share

The Company reports basic and diluted earnings per share in accordance with Ind AS 33 on Earnings per share. Basic EPS is calculated by dividing the net profit or loss for the year attributable to equity shareholders (after attributable taxes) by the weighted average number of equities shares outstanding during the year.

For the purpose of calculating diluted earnings per share, the net profit or loss for the year attributable to equity shareholders and the weighted average number of shares outstanding during the year are adjusted for the effects of all dilutive potential equity shares. Dilutive potential equity shares are deemed converted as of the beginning of the period, unless they have been issued at a later date. In computing the dilutive earnings per share, only potential equity shares that are dilutive and that either reduces the earnings per share or increases loss per share are included.

4.15.Provisions

Provisions are recognised when there is a present obligation as a result of a past event, it is probable that an outflow of resources embodying economic benefits will be required to settle the obligation and there is a reliable estimate of the amount of the obligation.

When the effect of the time value of money is material, the enterprise determines the level of provision by discounting the expected cash flows at a pre-tax rate reflecting the current rates specific to the liability. The expense relating to any provision is presented in the statement of profit and loss net of any reimbursement.

4.16.Contingent liabilities

A contingent liability is a possible obligation that arises from past events whose existence will be confirmed by the occurrence or non-occurrence of one or more uncertain future events beyond the control of the Company or a present obligation that is not recognized because it is not probable that an outflow of resources will be required to settle the obligation. A contingent liability also arises in extremely rare cases where there is a liability that cannot be recognized because it cannot be measured reliably. The Company does not recognize a contingent liability but discloses its existence in the financial statements.

4.17.Cash flow statement

Cash flows are reported using the indirect method, whereby profit before tax is adjusted for the effects of transactions of a non-cash nature and any deferrals or accruals of past or future cash receipts or payments. The cash flows from regular revenue generating, investing and financing activities of the Company are segregated.

4.18.Segment Reporting

The Company is engaged in the business segment of Financing, whose operating results are regularly reviewed by the Board of Directors, which has been identified as being the chief operating decision maker, to make decisions about resources to be allocated and to assess its performance, and for which discrete financial information is available. The Company has concluded that the business of lending finance is the only reportable segment.



4.19.Leases

With effect from April 1, 2019, the Company has applied Ind AS 116 'Leases' to all lease contracts existing on April 01, 2019 by adopting the modified retrospective approach. Accordingly, the comparative information is not required to be restated.

The Company evaluates each contract or arrangement, whether it qualifies as lease as defined under Ind AS 116. A contract is, or contains, a lease if the contract conveys the right to control the use of an identified asset.

The Company as a lessee

The Company has elected not to recognise right-of use assets and lease liabilities for short term leases that have a lease term of less than or equal to 12 months and leases with low value assets. The Company determines the lease term as the non-cancellable period of a lease, together with periods covered by an option to extend the lease, where the Company is reasonably certain to exercise that option.

The Company recognises the lease payments associated with these leases as an expense in Statement of Profit and Loss on a straight-line basis over the lease term or another systematic basis if that basis is more representative of the pattern of the lessee's benefit. The related cash flows are classified as operating activities.

Wherever the above exception permitted under Ind AS 116 is not applicable, the Company at the time of initial recognition:

- measures lease liability as present value of all lease payments discounted using the Company's
 incremental cost of borrowing and directly attributable costs. Subsequently, the lease liability is
 increased by interest on lease liability, reduced by lease payments made and remeasured to reflect
 any reassessment or lease modifications specified in Ind AS 116 'Leases', or to reflect revised fixed
 lease payments.
- measures 'Right-of-use assets' as present value of all lease payments discounted using the Company's incremental cost of borrowing and any initial direct costs. Subsequently, 'Right-of-use assets' is measured using cost model i.e., at cost less any accumulated depreciation (depreciated on straight line basis over the lease period) and any accumulated impairment losses adjusted for any remeasurement of the lease liability specified in Ind AS 116 'Leases'

5. SIGNIFICANT ACCOUNTING JUDGEMENTS, ESTIMATES AND ASSUMPTIONS

The preparation of financial statements in conformity with the Ind AS requires the management to make judgments, estimates and assumptions that affect the reported amounts of revenues, expenses, assets and liabilities and the accompanying disclosure and the disclosure of contingent liabilities, at the end of the reporting period. Estimates and underlying assumptions are reviewed on an on-going basis. Revisions to accounting estimates are recognised in the period in which the estimates are revised and future periods are affected. Although these estimates are based on the management's best knowledge of current events and actions, uncertainty about these assumptions and estimates could result in the outcomes requiring a material adjustment to the carrying amounts of assets or liabilities in future periods.

In particular, information about significant areas of estimation, uncertainty and critical judgments in applying accounting policies that have the most significant effect on the amounts recognized in the financial statements is included in the following notes:

5.1. Business Model Assessment

Classification and measurement of financial assets depends on the results of the SPPI and the business model test. The Company determines the business model at a level that reflects how

groups of financial assets are managed together to achieve a particular business objective. This assessment includes judgement reflecting all relevant evidence including how the performance of the assets is evaluated and their performance measured, the risks that affect the performance of the assets and how these are managed and how the managers of the assets are compensated. The Company monitors financial assets measured at amortised cost or fair value through other comprehensive income that are derecognised prior to their maturity to understand the reason for their disposal and whether the reasons are consistent with the objective of the business for which the asset was held. Monitoring is part of the Company's continuous assessment of whether the business model for which the remaining financial assets are held continues to be appropriate and if it is not appropriate whether there has been a change in business model and so a prospective change to the classification of those assets.

5.2. Fair value measurement

When the fair values of financial assets and financial liabilities recorded in the balance sheet cannot be measured based on quoted prices in active markets, their fair value is measured using various valuation techniques. The inputs to these models are taken from observable markets where possible, but where this is not feasible, a degree of judgment is required in establishing fair values. Judgments include considerations of inputs such as liquidity risk, credit risk and volatility. Changes in assumptions about these factors could affect the reported fair value of financial instruments.

5.3. Impairment of loans portfolio

The measurement of impairment losses across all categories of financial assets requires judgement, in particular, the estimation of the amount and timing of future cash flows and collateral values when determining impairment losses and the assessment of a significant increase in credit risk. These estimates are driven by a number of factors, changes in which can result in different levels of allowances.

It has been the Company's policy to regularly review its models in the context of actual loss experience and adjust when necessary.

5.4. Effective Interest Rate (EIR) method

The Company's EIR methodology recognises interest income using a rate of return that represents the best estimate of a constant rate of return over the expected behavioural life of loans given and recognises the effect of potentially different interest rates at various stages and other characteristics of the product life cycle (including prepayments and penalty interest and charges).

This estimation, by nature, requires an element of judgement regarding the expected behaviour and life-cycle of the instruments, probable fluctuations in collateral value as well as expected changes to India's base rate and other fee income/expense that are integral parts of the instrument.

5.5. Other estimates

These include contingent liabilities, useful lives of tangible and intangible assets etc.



Hyderabad

Notes on Financial Statements for the period ended March 31,2023

Note 6 - Cash and Cash Equivalents

(Rs' in lakhs)

Particulars	As at March 31, 2023	As at March 31, 2022
(a) Cash on hand	1,366.80	1,124.01
(b) Balance with banks		3,14,10,1
In current accounts	3,992.29	11,046.43
In fixed deposits (with maturity of less than 3 months)	4,061.00	19,569.00
TOTAL	9,420.09	31,739.44

Note 7 - Bank Balance Other Than Above

Particulars	As at March 31 , 2023	As at March 31, 2022
(a) Balance deposits with maturity more than 3 months (b) On Escrow Accounts	1,755.45	678.50
Unpaid Dividend account		=
TOTAL	1,755.45	678.50

Note 8 - Loans & Advances

		As at Ma	arch 31, 2023		
			At Fair Value		
Particulars	Amortised Cost	Through other Comprehensive Income	Through profit/loss	Designated at fair value through profit or loss	Total
Loans					
(A)					
Gold Loan	93,796.18				93,796.18
MSME & Other Receivables	37,840.92				37,840.92
Microfinance Loan	14,395.87		-		14,395.87
Total (A) - Gross	1,46,032.97				1,46,032.97
Less: Impairment loss allowance	1,568.39				1,568.39
Total (A) - Net	1,44,464.58				1,44,464.58
(B)					
(i) Secured by tangible assets (ii) Covered by Bank/Government guarantees	1,31,637.10				1,31,637.10
(ii) Unsecured	14,395.87				14,395.87
Total (B) - Gross	1,46,032.97	-			1,46,032.97
Less: Impairment loss allowance	1,568.39				1,568.39
Total (B) - Net	1,44,464.58				1,44,464.58
(C)					
Loans in India		8			
(i) Public Sector					
(ii) Others	1,46,032.97				1,46,032.97
Total (C) - Gross	1,46,032.97	-			1,46,032.97
Less: Impairment loss allowance	1,568.39				1,568.39
Total (C) - Net	1,44,464.58		-		1,44,464.58



(Rs in lakhs)

Note 8 - Loans & Advances

		As at M	arch 31, 2022		
Particulars	PERSONAL PROPERTY.		At Fair Value Designated at fair		
rantuals	Amortised Cost	Through other Comprehensive Income	Through profit/loss	value through profit or loss	Total
Loans					
(A)					
Gold Loan	62,546.94				62,546.94
MSME & Other Receivables	35,898.97				35,898.97 8,850.80
Microfinance Loan	8,850.80		-		- dissilatory
Total (A) - Gross	1,07,296.71				1,07,296.71
Less: Impairment loss allowance	1,496.40		-		1,496.40
Total (A) - Net	1,05,800.30			-	1,05,800.30
(B)	-				
(i) Secured by tangible assets	98,445.91				98,445.91
(ii) Covered by Bank/Government guarantees					-
(ii) Unsecured	8,850.80				8,850.80
Total (B) - Gross	1,07,296.71				1,07,296.71
	-	2			
Less: Impairment loss allowance	1,496.40	-	-		1,496.40
	*				
Total (B) - Net	1,05,800.30	-			1,05,800.30
(C)					
Loans in India	- 1				
(i) Public Sector					
(ii) Others	1,07,296.71		-		1,07,296.71
Total (C) - Gross	1,07,296.71				1,07,296.71
Less: Impairment loss allowance	1,496.40		-	-	1,496.40
Total (C) - Net	1,05,800.30		-		1,05,800.30

Summary of ECL provisions

		F.Y. 2022-23		
Particulars	Stage 1	Stage 2	Stage 3	Total
Gold Loan	3.28	18.29	16.04	37.60
MSME & Other Receivables	0.06	25.90	1,040.84	1,066.80
Microfinance Loan	14.06	5.22	444.70	463.98
Total Closing ECL provision	17.40	49.41	1,501.58	1,568.39

Summary of ECL provisions

		F.Y. 2021-22		
Particulars	Stage 1	Stage 2	Stage 3	Total
Gold Loan	6.63	66.50	51.36	124.48
MSME & Other Receivables	0.05	18.64	968.50	987.19
Microfinance Loan	6,69	3.85	374.19	384.73
Total Closing BCL provision	13.36	88.99	1,394.05	1,496.40

Note 10 - Other Financial Assets

Particulars	As at March 31 , 2023	As at March 31, 2022
(a) Interest accrued on fixed deposits	43.02	29.25
(b) Security Deposits	1,450.40	922.84
(c) Other Receivables	261.93	17.71
TOTAL	1,755.36	969.81

Note 11 - Current Tax Assets (Net)

Particulars	As at March 31, 2023	As at March 31, 2022	
Advance tax and tax deducted at source	1,486.93	773.04	
TOTAL	1,486.93	773.04	



Hyderabad

Notes on Financial Statements for the period ended March 31,2023

Note 12 - Deferred Tax

(Rs' in lakhs)

Deferred Tax Assets/(Liabilities)	As at March 31, 2023	As at March 31, 2022
Fixed Asset: Timing difference on account of depreciation		
and amortisation	156.14	148.62
Impairment of financial instruments	394.73	376.62
Amortisation of expenses & income under effective interest		
rate method	(133.04)	(172.60)
Total	417.82	352.64
Net deferred tax asset	417.82	352.64

Note 15 - Other Non-Financial Assets

Particulars	As at March 31, 2023	As at March 31, 2022	
(a) Balance with revenue Authorities			
GST receivable	83.28	134.43	
(b) Advances for land	-	1,000.25	
(c) Other Advances	438.23	147.93	
(d) Stock of Stationary	2.63	2.63	
		*	
TOTAL	524.13	1,285.23	

Note 16 - Debt Securities

Particulars	As at March 31 , 2023	As at March 31, 2022	
At Amortised Cost:			
(a) Secured Non-Convertible Debentures - Privately Placed	235.10	768.20	
(b) Secured Non-Convertible Debentures - Public Issue	80,844.29	65,643.19	
Total (A)	81,079.39	66,411.39	
Borrowings in India Borrowings outside India	81,079.39	66,411.39	
TOTAL	81,079.39	66,411.39	

Nature of Security:

Secured by way of first ranking pari passu charge on all movable assets and fixed assets, including book debts and receivables, cash and bank balances, loans and advances, both present and future of the Company and first ranking pari passu charge on the immovable property situated at Malligai Nagar, Kombai Village, Uthampalayam Taluk, Theni District, Tamil Nadu.

Equal to the value of one time (one hundred percentage) of the NCDs outstanding plus interest accrued thereon.

16.1 - Secured Non Convertible Debentures - Private Placement

Particulars	As at March 31, 2023	As at March 31, 2022
Non Convertible Debentures 2018 - 19 Series	158.10	197.10
Non Convertible Debentures 2017 - 18 Series	62.70	520.10
Non Convertible Debentures 2016 - 17 Series	12.10	48.80
Non Convertible Debentures 2015 - 16 Series	2.20	2.20
TOTAL	235.10	768.20



Notes on Financial Statements for the period ended March 31,2023

Interest wise classification of secured non convertible debentures

(Ks' in lakhs)

Particulars	As at March 31, 2023	As at March 31, 2022
Non Convertible Debentures - 12.5%	29.30	97.70
Non Convertible Debentures - 12%	155.30	449.50
Non Convertible Debentures - < 12%	50.50	221.00
TOTAL	235.10	768.20

Maturity wise classification of secured non convertible debentures

Particulars	As at March 31, 2023	As at March 31, 2022	
Non Convertible Debentures - 60 months maturity	220.80	743.90	
Non Convertible Debentures - 36 months maturity	14.30	24.30	
TOTAL	235.10	768.20	

16.2 - Secured Non Convertible Debentures - Public Issue

Series wise classification of secured non convertible debentures

Particulars	As at March 31 , 2023	As at March 31, 2022
Non Convertible Debentures 2022 - 23 Series (Public Issue VIII)	13,612.96	
Non Convertible Debentures 2022 - 23 Series (Public Issue VII)	18,798.56	
Non Convertible Debentures 2021 - 22 Series (Public Issue VI)	15,551.43	17,765.22
Non Convertible Debentures 2021 - 22 Series (Public Issue V)	10,525.35	16,210.77
Non Convertible Debentures 2021 - 22 Series (Public Issue IV)	8,892.45	15,000.00
Non Convertible Debentures 2020 - 21 Series (Public Issue III)	6,306.99	7,884.81
Non Convertible Debentures 2019 - 20 Series (Public Issue II)	3,184.62	4,959.68
Non Convertible Debentures 2018 - 19 Series (Public Issue 1)	4,526.08	4,526.08
Sub Total	81,398.44	66,346.56
Less: EIR impact of transaction cost	554.15	703.37
TOTAL	80,844.29	65,643.19

Interest wise classification of secured non convertible debentures

Particulars	As at March 31, 2023	As at March 31, 2022	
Non Convertible Debentures - > 12%	2,274.99	2,274.99	
Non Convertible Debentures - 12%	2,850.56	2,850.56	
Non Convertible Debentures -> 11.5% to 11.86%	6,810.64	7,133.85	
Non Concertible Debentures - >11.25% to 11.5%	2,444.58	4,370.79	
Non Convertible Debentures - 11% to 11.25%	15,990.60	18,888.39	
Non Convertible Debentures - <11%	51,027.07	30,827.98	
Sub Total	81,398.44	66,346.56	
Less: EIR impact of transaction cost	554.15	703.37	
TOTAL	80,844.29	65,643.19	

Maturity wise classification of secured non convertible debentures

Particulars	As at March 31, 2023	As at March 31, 2022
Non Convertible Debentures - 82 months maturity	1,551.69	
Non Convertible Debentures - 80 months maturity	948.53	948.53
Non Convertible Debentures - 78 months maturity	1,837.19	1,837.19
Non Convertible Debentures - 75 months maturity	2,177.35	2,177.35
Non Convertible Debentures - 72 months maturity	1,424.10	1,424.10
Non Convertible Debentures - 60 months maturity	28,710.95	19,512.73
Non Convertible Debentures - 45 months maturity	202.43	202.43
Non Convertible Debentures - 36 months maturity	13,948.93	11,763.39
Non Convertible Debentures - 24 months maturity	12,324.96	7,831.54
Non Convertible Debentures - 18 months maturity	6,892.49	5,911.34
Non Convertible Debentures - 16 months maturity	6,030.00	-
Non Convertible Debentures - 13 months maturity	2,525.53	6,804.45
Non Concertible Debentures - 12 months maturity	2,824.29	Z933.51
Sub Total	81,398.44	66,346.56
Less: EIR impact of transaction cost	554.15	703.37
TOTAL	80,844.29	65,643.19

Note 17 - Borrowings (Other than Debt Securities)

Particulars	As at March 31, 2023	As at March 31, 2022	
At Amortised Cost:			
(a) Term Loan			
Indian Rupee Loans from Banks (Secured)	3,941.88	5,013.92	
(b) Loans repayable on demand			
Cash credit / overdraft facilities from banks (Secured)	3,660.66	1,403.41	
Less: EIR impact of transaction cost	39.72	47.66	
Total (A)	7,562.82	6,369.67	
Borrowings in India	7,562.82	6,369.67	
Borrowings outside India.	-		
TOTAL	7,562.82	6,369.67	



Notes on Financial Statements for the period ended March 31,2023

(Rs' in lakhs)

tive vehicles against which the loans Primary	Collateral	Guarantors
	a. Exclusive Equitable Mortage charge over the commerical plot bearing survey number:Sy.no 549,570/3-2,570/3-3, Situated at door no 5/699, muringoor Thekkummuri, Chalakkudy. 680308, Admeasuring total Area:4.09 Acres, Belonging to KLM Axiva Finvest Limited(Sale Deed No.561/2019).	1. Shibu T Varghese 2.Biji Shibu
Hypothecation of Book Debts , Loan Receivables and other Current Assets on First Pari Passu basis with Debenture Trustees of the Company and other Banks in MBA.	b.Exclusive Equitable Mortgage charge over the Commercial Plot bearing Survey Number: Sy. No 379 /1,-2 and 379 /2, situated near Vallakkunnu junction, Oppo. Two Pole Structure No. IIKU/RS/207, R S Road, Vallakkunnu, Irinjalakuda, Thrissur 680683 Admeasuring Total Area: 2.93 Acres, Belonging to KLM Axiva F'invest Limited [Sale Deed No 1291'/2022). c.Exclusive Charge(Lien) Over the Fixed Deposit of Rs 9.54 Crs held in the name of the company with SBI	
	d.Exclusive Charge(Lien) Over the Fixed Deposit of Rs 15.00 Crs held in the name of the company with SBI	
Primary	Collateral	Guarantors
	EM of land in the name of Josekutty Xavier Managing Director KLM Axiva Finvest ltd,admeasuring 22.91 cents under Sy No: 1160/6B, 1160/6A; 32.57 cents under Sy No: 1160/8, 1160/7; 20.35 cents under Sy No:1159/9 and 21.61 cents under Sy No:1159/9 in Kothamangalam Village, Ernakulam District 2 FM of land other coursing 19.324 cents with 20070 cents of compression.	
of the Company.	building under Sy. No. 1267/9-2 with building no. 30/564 in Kothamangalam municipality, Kothamangalam taluk, Ernakulam District in the name of M/s KMLM Chits India Limited. 3. EM of 8 cents of vacant land under Sy. No. 1/4A, I/4B, Re. Sy.No. 26/2 in Fdappally North Village, Kanayamur Taluk, Frnakulam District in the name of M/s KLM Axiva Finvest Limited.	India Landicu
First ranking pari passu charge with existing secured creditors including debenture trustees on all movable assets inclusing book debts and receivables, cash and bank balances, Loans & advances both present and future of the company at a margin of 30%. (For DP calculation only gold loan portifolio to be reckoned at the stipulatedmargin level of 30%.)	ares ,Sy No 385/2-2-5 of 7.80 ares and sy no 385/2-2-6 of 6.07 ares of	
	Primary Hypothecation of Book Debts, Loan Receivables and other Current Assets on First Pari Passu basis with Debenture Trustees of the Company and other Banks in MBA. Primary All book debts and receivables of the Company. First ranking pari passu charge with existing secured creditors including debenture trustees on all movable assets inclusing book debts and receivables, cash and bank balances, Loans & advances both present and future of the company at a margin of 30%. (For DP calculation only gold loan portifolio to be reckoned at the	Primary Collateral a. Exclusive Equitable Mortage charge over the commerical plot bearing survey number: Sy. no 549,570/3-2,570/3-3, Situated at door no 5/699, muringoor Thekkummuri. Chalakkudy. 680308, Admeasuring total Area-4.09 Acres, Belonging to KLM Axiva Finvest Limited(Sale Deed No.561/2019). b. Exclusive Equitable Mortagage charge over the Commercial Plot bearing Survey Number: Sy. No.379 /1,-2 and 379 /2, situated near Vallakkumnu junction, Oppo. Two Pole Structure No. IRU/RS/207, R.S. Road, Vallakumnu, Irinjalakuda, Thrissur 680683 Admeasuring Total Area: 2.93 Acres, Belonging to KLM Axiva Finvest Limited [Sale Deed No.1291/2022). C. Exclusive Charge(Lien) Over the Fixed Deposit of Rs. 9.54. Crs. held in the name of the company with SBI Primary Collateral 1. EM of land in the name of josekutty Xavier Managing Director KLM Axiva Finvest Limited [Sale Deed No.1291/2022). C. Exclusive Charge(Lien) Over the Fixed Deposit of Rs. 9.54. Crs. held in the name of the company with SBI L. EM of land in the name of josekutty Xavier Managing Director KLM Axiva Finvest Limited (Sale Deed No.1160/6A; 32.57 cents under Sy. No. 1160/8, 1160/72, 20.35 cents under Sy. No. 1160/6A; 32.57 cents under Sy. No. 1160/8, 1160/72, 20.35 cents under Sy. No. 1160/6A; 32.57 cents under Sy. No. 1267/92 with building no. 30/564 in Kothamangalam municipality, Kothamangalam village, Ernakulam District in the name of M/s KLM Axiva Finvest Limited. 3. EM of 8 cents of vacant land under Sy. No. 1/4A, 1/4B, Re. Sy.No. 26/2 in Eduppally North Village, Kanayannur Taluk, Frnakulam District in the name of M/s KLM Axiva Finvest Limited. 2. Residential Land(301). EM of 54.73 Ares land under Sy. No. 167/11-3 of 21.22 ares, Re. Sy no 670/11 of 22.63 are Se. Sy. 470/11-3 of 22.24 ares, Re. Sy no 670/11 of 20.34 ares, Re. Sy.470/11-3 of 22.24 ares, Re. Sy no 670/11 of 20.35 ares of Nazhuvannur Village, Kunnathunadu Taluk, Ernakulam District in the name of the company at a margin of 308, (For Dy. ander Re. Sy no 470/11-3 of 22.24 ares, Re

Hypothecation of Book Debts, Loan Receivables and other Current Assets on First Pari State Bank of India (Limit- Rs 25.00 Crore) Passu basis with Debenture Trustees of the Company and other Banks in MBA. a. Exclusive Equitable Mortage charge over the commercial plot bearing survey number:Sy.no 549,570/3-2,570/3-3, Situated at door no 5/699, muringoor Thekkummuri, Chalakkudy. 680308, Admeasuring total 1. Shibu T Varghese Area: 4.09 Acres, Belonging to KLM Axiva Finvest Limited (Sale Deed No.561/2019). 2.Biji Shibu

b.Exclusive Equitable Mortgage charge over the Commercial Plot bearing Survey Number: Sy. No 379 /1, 2 and 379 /2, situated near Vallakkunnu junction, Oppo. Two Pole Structure No. IIKU/BS/207, R.S Road, Vallakkunnu,

Irinjalakuda, Thrissur 680683 Admeasuring Total Area: 2.93 Acres, Belonging to KLM Axiva F'invest Limited [Sale Deed No 1291'/2022).

c.Exclusive Charge(Lien) Over the Fixed Deposit of Rs 9.54 Crs held in the name of the company with SBI

d.Exclusive Charge(Lien) Over the Fixed Deposit of Rs 15.00 Crs held in the name of the company with SBI



Notes on Financial Statements for the period ended March 31,2023

(Rs' in lakhs)

Note 18 - Subordinated Liabilities	Note	18 -	Subor	dinated	Liabilities
------------------------------------	------	------	-------	---------	-------------

Particulars	As at March 31 , 2023	As at March 24 2000
At Amortised Cost:	100 01 1000101 01 , 2023	As at March 31, 2022
(a) Subordinated Debts (b)Tier- 1 Capital - Perpectual Debt Instruments Total (A)	47,845.52 2,443.93	52,316.0 1,015.5
Total (A)	50,289.45	53,331.5
Subordinated liability in India Subordinated liability outside India	50,289.45	53,331.5
TOTAL	50,289.45	53,331,5

18.1 - Unsecured Subordinated Debt - Private Placement

Series wise classification of	funsecured subordinated	debt
-------------------------------	-------------------------	------

Particulars	As at March 31 , 2023	As at March 31, 2022
Unsecured Subordinated Debt 2020 - 22,22-23Series Unsecured Subordinated Debt 2019 - 20 Series	27,632.67 11,593.33	-22,387.74
Unsecured Subordinated Debt 2018 - 19 Series Unsecured Subordinated Debt 2017 - 18 Series	8,354.22 265.30	11,593.3; 8,354.2; 9,494.6;
LInsecured Subordinated Debt 2016 - 17 Series TOTAL		486.00
	47,845.52	52,316.0

Interest wise classification of unsecured subordinated debt

Particulars	As at March 31, 2023	A b.f L or once
Unsecured Subordinated Debt - >12.5%		As at March 31, 2022
Unsecured Subordinated Debt - 12.5%	1,284,57	1,480.16
	201.21	2,112,59
Unsecured Subordinated Debt - 12.25%	376.13	
Unsecured Subordinated Debt - 12%		374.13
Unsecured Subordinated Debt < 12%	3,369.15	9,799.76
The state of the s	42,614.46	38.549.40
TOTAL	47,845.52	52,316.04

Maturity wise classification of unsecured subordinated debt

Parliculars	As at March 31, 2023	As at March 31, 2022
Unsecured Subordinated Debt - 5 to 6 years maturity	4.351.23	
Unsecured Subordinated Debt - 5 years maturity		3,070.52
	43,494.29	49,245.52
TOTAL	47,845.52	52,316,04

Note 19 - Other Financial Liabilities

Particulars	As at March 31 , 2023	As at March 31, 2022
(a) Interest payable on debt securities	3,594,98	2,230.63
(b) Interest payable on subordinated debts	2.346.61	2,400.58
(c) Interest payable on PDI	28.79	4.98
(d) Others	642.89	227.46
TOTAL	6,613.26	4.863.66

Note 20 - Current Tax Liabilities (Net)

Particulars	As at March 31 , 2023 As at March 31, 20		
(a) Income tax provision	694.86	488.84	
	694.86	488.84	

Note 21 - Other Non-Financial Liabilities

Particulars	As at March 31 , 2023	As at March 31, 2022
(a) Statutory remittances	233.10	72.03
TOTAL	233.10	72.03



Hyderabad

Notes on Financial Statements for the period ended March 31,2023

Note 22 - Equity Share Capital

(Rs' in lakhs)

The reconciliation of equity shares outstanding at the beginning and at the end of the period

Particulars	As at March 31, 2023	A - + M 1 21 2020
Authorised	130 Ht 131 Httl 01 / 2025	As at March 31, 2022
250,000,000 (March 31, 2022: 115,000,000.) equity Shares of '10/- each	25,000.00	11,500.00
Issued, Subscribed & Fully Paid Up	25,000.00	11,500.00
186,728,078(March 31, 2022:114,875,128.) equity Shares of '10/- each	18,672.81	11,487.51
TOTAL	18,672.81	11.487.51

i. Reconciliation of the number of shares and amount outstanding at the beginning and at the end of the year

Particulars	game at the city of the year	
As at March 31, 2022	In Numbers	Amount
Shares Issued during the Year	1,145.75	11,457.51
As at March 31, 2023	721.53	7,215.30
100 NO 10	1,867.28	18 672 81

ii. Terms/Rights attached to equity shares

The Company has only one class of equity shares having a par value of '10/- per share. Each holder of equity shares is entitled to one vote per share.

In the event of liquidation of the Company, the holders of equity shares will be entitled to receive remaining assets of the Company, after distribution of all preferential amounts, if any. The distribution will be in proportion to the number of equity shares held by the shareholders.

iii. Details of equity shareholders holding more than 5% Shares

Name of shareholder	As at March 3	As at March 31, 2023		As at March 31, 2022	
Shibu T Varghese	No: of shares	% of Holding	No: of shares	% of Holding	
Aleyamma Varghese	317.98	17.03	131.41	11.4	
Biji Shibu	104.98	5.62	99.98	8.70	
Zen Elu Shibu	221.97	11.89	87.59	7.62	
SIGN LAW SHIPM	88.74	4.75	60.71	5.2	



Hyderabad

Notes on Financial Statements for the period ended March 31,2023

Note 23 - Other Equity

(Rs' in lakhs)

Particulars Securities Premium	Amount
	, mount
As at March 31, 2022	2,398.8
Add: Additions upon share issue As at March 31, 2023	767.1
As at March 31, 2023	3,165,98
Statutory Reserve	5,250.50
As at March 31, 2022	
Add: Additions/(Deductions) during the year	711.51
As at March 31, 2023	366.62
General Reserve	1,078.13
As at March 31, 2023	
Utilised during the year	4.08
AND MARKET DOWNSHIP SUITS #03 F90	
Specific Reserve	
As at March 31, 2022	
Add: Additions/(Deductions) during the year	81.33
As at March 31, 2023	-81.33
Revaluation reserve	
As at March 31, 2022	
Add: Additions/(Deductions) during the year	621.79
As at March 31, 2023	71.36
Retained Earnings	693.15
As at March 31, 2022	
Add: Profit for the year	376.18
Less: Dividend	1,833.10
less: Transfer to statutory reserve	
less: Transfer to Specific reserve	(366.62)
Think to openin leserve	
	1,842.66
Total Other Equity	
As at March 31, 2022	4,193.73
As at March 31, 2023	6,783.97

Nature and purpose of Reserves

Securities premium

This Reserve represents the premium on issue of equity shares. The reserve can be utilised only for the purposes in accordance with the provisions of the Companies Act, 2013.

Statutory reserve

Statutory Reserve is created as per the terms of section 45-IC(1) of the Reserve Bank of India Act, 1934. It requires every non banking finance institution which is a Company to create a reserve fund and transfer therein a sum not less than twenty percent of its net profit every year as disclosed in the statement of profit and loss before any dividend is declared. The Company has appropriated 20% of the Profit After Tax to the fund for the year.

Specific reserve

Specific reserves refers to the reserves that are created for a specific purpose in business. These reserves cannot be used for any other purpose apart from the purpose for which they were created. Rs 81.33 lakhs is towards gratuity liabilities of employees who have completed 5 years of service as on 31.03.2022 and has transferred to other financial liabilities during the year.

General reserve

Under the erstwhile Companies Act 1956, general reserve was created through an annual transfer of profit for the period at a specified percentage in accordance with applicable regulations. After the introduction of Companies Act 2013, the requirement to mandatorily transfer a specified percentage of the net profit to general reserve has been withdrawn. However, the amount previously transferred to the general reserve can be utilised only in accordance with the specific requirements of the Companies Act, 2013.

Revaluation reserve

The revaluation reserves represents the gain/ loss attained by the company while revaluing its assets to fair market value. During the year, the company revalued some of its landed property and the gain/loss has been transferred to revaluation reserve.

Retained earnings

This reserve represents the cumulative profits of the Company.

Notes on Financial Statements for the period ended March 31 ,2023

(Rs' in lakhs)

Note 24 - Interest Income	ote 24 - Inter	rest Incor	ne
---------------------------	----------------	------------	----

March 31, 2023 18,008.58 5,680.42 3,356.25 488.73	March 31, 2022 11,709.85 4,223.66 1,895.93 103.92
	17.943.43
	18,008.58 5,680.42 3,356.25

Note 25 - Other Income

Particulars		
	March 31, 2023	March 31, 2022
Commission Income	175.68	574.35
Notice Charge	12.29	4.32
Miscellaneous Income	142.11	53.89
Profit on Investment	4.83	15.26
TOTAL	334.91	647.83

Note 26 - Finance Cost

Particulars	1	
On financial liabilities measured at amortised cost:	March 31, 2023	March 31, 2022
Interest on Borrowings (other than debt securities) Interest on Subordinate Debt Interest on Debenture Interest on PDI Others	496.97 6,137.10 7,455.17 247.21	12.45 5,844.96 4,569.65 22.95
Interest on delayed payment of income tax		0.28
TOTAL	14,336.45	10,450.40

Note 27 - Impairment on Financial Instruments

Particulars			
	March 31, 2023	March 31, 2022	
On financial assets measured at amortised cost: Loan Assets	71.98	63.37	
TOTAL	71.98	63,37	

Note 28 - Employee benefits expenses

Particulars		
	March 31, 2023	March 31, 2022
Salaries & Wages	4,877.00	2,845.06
Contributions to provident and other funds	293.88	111.79
Gratuity	61.19	3.54
TOTAL	5,232.07	2,960.39

Note 29 - Depreciation, amortisation and impairment

Particulars		
	March 31, 2023	March 31, 2022
Depreciation of tangible assets	1,080,39	508.10
Amortisation of intangible assets	14.37	14.02
TOTAL	1.094.76	522.12



Notes on Financial Statements for the period ended March 31,2023

Note 30 - Other expenses


(Ks' in lakhs)

Particulars		
Advertisement	March 31, 2023	March 31, 2022
Audit Expenses	184,31	511.4
Audit Fee	0.40	0.
Bank Charges	11.50	10.0
Business Promotion	39.00	31.1
Celebration Expense	129.91	43.5
	9.51	7.5
Collection Expenses	3.17	6.7
Computer & Software Expenses	17.14	8.3
Corporate social responsibility expenditure	24.39	14.7
Crisil rating expenses	2.74	1.8
Customer Meet expenses	5.12	
Cibil Charges	4.70	1.1
Debenture Trustee Remuneration	1.20	4.8
Discount Given	70.97	1.0 61.9
Electricity Charges	126.50	
Fuel Expenses	14.22	70.2
Inaugural Expense	21.19	11.3
Incentive	957.57	9.5
Insurance Charges		349.5
Internet Charges	21.88	16.8
Legal Expense	31.62	22.9
Loss on Auction Gold	30.93	25.0
Marketing Expenses	68.79	35.56
Meeting Expenses	5.52	5.2
Membership Fee	36.65	13.2
Miscellaneous Expense	2.01	0.5
Newspaper & Periodicals	0.10	0.0
Office Expense	1.78	2.5
Postage	162.53	123.83
	36.11	20.44
Printing & Stationery Professional Fee	107.31	82.98
Public Issue	97.33	51.92
	246.07	99.65
Rates & Taxes	42.10	10.88
Rent	1,636.20	886.14
Repairs and Maintenance	12.40	8.73
Repairs and Maintenance-Building	6.31	4.66
ROC Filing Charge	14.67	9.74
litting Fees	6.00	2.75
Staff Training Expense	99.88	63.47
elephone charges	73.87	49.65
ravelling expenses	299.07	
ST & flood cess Paid		147.31
ehicle Maintenance	600	15.16
Vater Charges	6.99	7.80
TOTAL	7.31 4,676.94	3.73 2,856.59

Note - 30.1

Payment to the auditors comprises:

Particulars As auditors - statutory audit	For the year ended		
	March 31, 2023	March 31, 2022	
For taxation matters	9.20	8.00	
TOTAL TOTAL	2.30	2.00	
TOTAL	11.50	10.00	



Hyderabad

Notes on Financial Statements for the period ended March 31,2023

Note 31 - Income Tax

(Rs in lakhs)

The components of income tax expense for the year ended March 31, 2023 and year ended March 31, 2022 area

Particulars	For the year en	For the year ended	
Current tax	March 31, 2023	March 31, 2022	
Deferred Tax	694.86	488.8	
ncome tax expense reported in statement of profit and loss	(65.18)	111.2	
and loss	629.68	600.0	

Note 32 -	Carnings	per snare

Particulars	For the year en	ded
Net profit for calculation of basic earnings per share	March 31, 2023	March 31, 2022
Weighted average number of shares used as denominator for calculating basic and diluted earning	1,833.10	1,138.34
Basic and diluted earnings per share (Rs.)	1,376.54 1.33	527.77 2.16

Note 35 - Related party disclosures

Names of Related Parties

(A) Key Management Personnel

- 1) Shibu Thekkumpurathu Varghese
- 2) Manoj Raveendran Nair
- 3) Thanish Dalee
- 4) Srikanth G. Menon

Designation

Whole-time Director Chief Executive Officer Chief Financial Officer Company Secretary

(B) Entities in which KMP / Relatives of KMP can exercise significant influence

- 1) KLM Tiana Gold & Diamonds Private Limited
- 2) Payyoli Granites Private Limited
- 3) Ente Naadu Nidhi Limited *
- 4) Axiva Mfin Limited
- 5) Carbomix Polymers (India) Private Limited
- * Ente Naadu Nidhi Limited is also related party for the financial year 2021-22

(C) Relatives of Key Management Personnel

Biji Shibu Elen Elu Shibu Erin Lizbeth Shibu Aleyamma Varghese Vithya Mathew Lakshmi P. S. w/o Shibu Thekkumpurathu Varghese d/o Shibu Thekkumpurathu Varghese d/o Shibu Thekkumpurathu Varghese Mother of Shibu Thekkumpurathu Varghese w/o Thanish Dalee w/o Srikanth G. Menon Hyderabad

Notes on Financial Statements for the period ended March 31,2023

Related Party transactions during the year.

(Rs' in lakhs)

Particulars	KMP		Relatives	of KMP
	As at March 31, 2023	As at March 31, 2022	As at March 31, 2023	As at
Shares subscribed including share premium	2,315.71	637.57	2,394.65	March 31, 2022
Purchase of listed NCD of the Company			4,394.03	1,868.68
Purchase of sub-debts of the Company		10.00	-	1.00
Interest paid on listed NCD	1	3 1	3	
nterest paid on subordinate debts	-	0.57	0.17	0.07
Remuneration paid	-		-	
Professional consulting fees	166.57	84.58	-	
Sitting Fees	-	E	-	
- All Control of the	-	1.00	- 1	

Balance outstanding as at the year end: Asset/ (Liability)

Particulars	KMP		Relatives	of KMP
	As at March 31, 2023	As at March 31, 2022	As at March 31, 2023	As at March 31, 2022
Investment in Subsidiary Company			HARLING J, EUES	March 31, 2022
Equity shares subscribed	3,179.83			
NCD - Listed	1	1,314.12	4,758.92	2,818.02
Subordinate debt	2.50	10.00	- 1	1.00
Interest payable on NCD		- 1	2 1	
nterest payable on NCD	0.26	0.22	-	0.07

Motor

Related parties have been identified on the basis of the declaration received by the management and other records available and the same has been relied upon by the auditors.

Note 36 - Capital

Capital Management

The Company's objective is to maintain appropriate levels of capital to support its business strategy taking into account the regulatory, economic and commercial environment. The Company aims to maintain a strong capital base to support the risks inherent to its business and growth strategies. The Company endeavours to maintain a higher capital base than the mandated regulatory capital at all times.

The Company's assessment of capital requirement is aligned to its planned growth which forms part of an annual operating plan which is approved by the Board and also a long range strategy. These growth plans are aligned to assessment of risks—which include credit, liquidity and interest rate. The Company monitors its capital to risk-weighted assets ratio (CRAR) on a regular basis through its Assets Liability Management Committee (ALCO).

Regulatory Capital

Particulars Tier I Capital	As at March 31, 2023	As at March 31, 2022
Tier II Capital	26,698.76	15,680.25
Total capital	13,797.42	8,284.46
Risk Weighted Assets	40,496.18	23,964.71
Tier I CRAR	1,60,245.31	1,14,405.73
Tier II CRAR	16.66%	13.71%
	8.61%	7.24%
Total capital ratio	25.27%	20.95%

Regulatory capital consists of Tier I capital, which comprises share capital, share premium, Perpectual Debt Instructment, statutory reserve and retained earnings including current year profit. The other component of regulatory capital is other Tier 2 Capital Instruments.

Hyderabad

Notes on Financial Statements for the year ended march ,31, 2023

Note 33 - Maturity analysis of assets and liabilities

The table below shows an analysis of assets and liabilities analysed according to when they are expected to be recovered or settled and considering contractual terms. For Loans and advances to customers, maturity analysis is based on expected repayment behaviour.

		As at March 31, 2023			As at March 31, 2022	
Farticulars	Within 12 months	After 12 months	Total	Within 12 months	After 19 months	Total
ASSETS				TO THE PERSON NAMED IN COLUMN	Aries 12 months	
Financial Assets						
Cash and Cash Equivalents	90.000.00		000000	17 17 18		
Bank Belance Other than above	1 75E 4F	,	9,420.09	31,739.44	*	31,739,44
CARRE	1,733.43	,	1,755.45	677.00	1.50	678.50
Adjustment on account of ETD / ECT	1,10,628.74	35,404.23	1,46,032.97	69,491.36	37,805.35	1,07,296.71
Introducante de account of the control of the contr		(1,568.39)	(1,368.39)	•	(1,496.40)	(1,496.40)
GUENTINGAL	•	•	96	*		
Other Financial Assets	304.95	1,450.40	1,755.36	76.97	NB CCD	0000
Non-Financial Assets				A CONTRACTOR OF THE PARTY OF TH	144.03	197696
Current Tax Assets (Net)	1,486.93	1	1 486 03	10.000		100000
Deffered Tax Assets (Net)		4477.00	00.005/1	1000 /	•	773.04
Promarty Plant and Equipment	0)	70'/14	417.82		352.64	352.64
Other Peters and Application	т.	12,014.32	12,014.32	*	5,577.35	5,577.35
Cure municipale Assets	10	86:06	86.06	1	42.07	70 CF
Other Non-Financial Assets	524.13	1	524.13	1.148.17	137.05	1 305 33
Total Assets	1.24.120.29	47.809.36	1 71 020 45	1 02 075 00	20.722 40	C7'CO7'1
LIABILITIES			Chicacola da	1,00,010,017	08"7%C'C%	1,47,218.39
Financial Liabilities						
Payables						
Debt Securities	92 04 1 00	Contract Con	1	OT.	,	17
Adjustment on account of IIID	24,914.90	28,719,64	81,634.54	17,930.74	49,184.02	67,114.76
Adamon of account of the	*	(554.15)	(354.15)		(703.37)	(703.37)
porrowings (Cuter tran Debt Securities)	4,740.27	2,822.55	7,562.82	1,773.30	4.596.37	6 360 67
Subordinated Liabilities	8,901.31	41,388,14	50,289.45	9,980.75	43 350 79	E3 331 EA
Other Financial liabilities	2,211.02	4,402.24	6.613.26	283885	2 000 61	\$0.100,00°
Non-Financial Liabilities			0	CO.CO.CO	4,024.01	4,863.66
Current Tax Liabilities (Net)	694.85	,	58 769	488.84		70 007
Other Non-Financial Liabilities	233.10	•	233 10	75 03		488.84
Total Liabilities	39.695.44	1 06 777 42	1 46 477 47	02 400 50	00 454 00	72.03
Net	20 404 00	the same and	1/30/3/ mg/	70%00/00	20,452,62	1,31,537.14
	84,424.85	(58,968.06)	25.456.78	70 791 47	(55,110,93)	45 604 00



Hyderabad

Notes on Financial Statements for the year ended march 31, 2023

Note 34 - Risk Management

Risk is an integral part of the Company's business and sound risk management is critical to the success. As a financial lending institution, the Company is exposed to risks that are particular to its lending and the environment within which it operates. The Company has a risk management policy which covers risk associated with the financial assets and liabilities. The principal objective in Company's risk management processes is to measure and monitor the various risks that Company is subject to and to follow policies and procedures to address such risks

The Company's Risk Management Committee of the Board of Directors constituted is responsible for the overall risk management approving risk management strategies and principles

The Risk Management Committee shall be responsible for the following:

- 1. Reviewing the operations of the organization followed by identifying potential threats to the organization and the likelihood of their occurrence, and then taking appropriate actions to address the most likely threats.
- 2. Identifying the risks an organization is subject to, deciding how to manage it, implementing the management technique, measuring the orgoing effectiveness of management and taking appropriate correction action and provide a framework that enables future activities to take place in a consistent & controlled manner.

The Company is generally exposed to credit risk, liquidity risk, market risk and operational risk.

I. Credit risk

Credit risk is the possibility of loss due to the failure of any counterparty abiding by the terms and conditions of any financial contract obligations resulting in financial loss to the Company. The Company's main income generating activity is lending to customers and therefore credit risk is a principal risk. Credit risk mainly arises from loans and advances.

The Company addresses credit risk through following processes:

- 1. Through a rigorous loan approval and collateral appraisal process, as well as a strong NPA monitoring and collection strategy.
 - 2. Minimise losses due to defaults or untimely payments by borrowers
- 3. Credit risk on Gold Ioan is considerably reduced as collateral is in the form of Gold ornaments which can be easily liquidated and adequate margin of 25% or more is retained while disbursing the Ioan.

Classification of financial assets under various stages

The Company classifies its financial assets in three stages having the following characteristics:

Stage 1: unimpaired and without significant increase in credit risk since initial recognition on which a 12 month allowance for ECL is recognised; Stage 2: a significant increase in credit risk since initial recognition on which a lifetime ECL is recognised;

Stage 3: objective evidence of impairment, and are therefore considered to be in default or otherwise credit impaired on which a lifetime ECL is recognised.

The Company considers a financial instrument as defaulted and therefore Stage 3 (credit-impaired) for Expected Credit Loss (ECL) calculations in all cases when the borrower becomes 90 days past due (DPD) on its contractual payments. All financial assets are deemed to have suffered a significant increase in credit risk when they are 30 DPD and are accordingly transferred from stage 1 to stage 1 an ECL allowance is calculated based on a 12 month Point in Time probability weighted probability of default (PD). For stage 2 and 3 assets a life time ECL is calculated based on a lifetime PD.

The Company has calculated ECL using three main components: a probability of default (PD), a loss given default (LGD) and the exposure at default (EAD),



Hyderabad

Notes on Financial Statements for the year ended march 31, 2023

Exposure at Default (EAD)

The Exposure at Default is an estimate of the exposure at a future default date, considering expected changes in the exposure after the reporting date, whether scheduled by contract or otherwise.

Probability of default (PD)

The Probability of Default is an estimate of the likelihood of default over a given time horizon. To calculate the ECL for a Stage 1 loan, the Company assesses the possible default events within 12 months for the calculation of the

12 month ECL. For Stage 2 and Stage 3 financial assets, the exposure at default is considered for events over the lifetime of the instruments. The Company uses historical information wherever available to determine PD,

Loss Given Default (LGD)

LGD is the estimated loss that the Company might bear if the borrower defaults. The Company determines its recovery by analysing the recovery trends, borrower rating, collateral value and expected proceeds from sale of asset. In estimating LGD, the company reviews macro-economic developments taking place in the economy.

II. Liquidity risk

Liquidity risk is the non-availability of cash to pay a liability that falls due. A company is deemed to be financially sound if it is in a position to carry on its business smoothly and meet all the obligations - both long term as well as short term - without strain. Liquidity Risk arises largely due to maturity mismatch associated with assets and liabilities of the Company. Liquidity risk stems from the inability of the Company to fund increase in assets, manage unplanned changes in funding sources and meet financial commitments when required.

Company has implemented liquidity management policy for reducing the risk relating to liquidity issues. Currently the policies relating to liquidity are as follows:

- 1. The Company is maintaining high capital adequacy ratio over and above limits prescribed by regulators.
 - The Company ensures to keep liquidity to cover unexpected repayment obligation.
- 3. Promoting fund infusion by way of Non-Convertible debentures and subcrdinated debts so that due date for interest and maturity can be pre known.
 - 4. Funding from long terms sources and lending as short term loans.
- 5. Reducing the percentage of unsecured lending so that repayment up to a level is not affected.

Asset Liability Management (ALM)

The table below shows the maturity pattern of significant financial assets and financial liabilities. In the case of loans, contracted tenor of gold loan is maximum of 12 months. However, on account of high incidence of prepayment before contracted maturity, the below maturity profile has been prepared by the management on the basis of historical pattern of repayments. In case of loans other than gold loan, the maturity profile is based on contracted maturity.



Hyderabad

Notes on Financial Statements for the year ended march 31, 2023

Maturity pattern of assets and liabilities as on March 31, 2023;

									To design the same of the same	THE RESERVE THE PERSON NAMED IN COLUMN TWO IS NOT THE OWNER.
Particulars	Upto 1 month	1 to 2 months	2 to 3 months	3 to 6 months	6 months to 1	1 to 3 years	3 to 5 years	Over 5 years	Not sensitive to	Total
Financial Assets									WITH THE	
Cash and Cash Equivalents	1,413.01	2,355.02	5,652.05	i.	.4	,				00.004.0
Bank Balance Other than Cash and Cash Equivalents			01	1 755 45						9,420.09
				C#100 //1						1,755.45
Loans	19,440.83	2,213.09	2,829.24	8,132,50	78,013.08	26,872.89	7,282.26	1.249.08	(1,568.30)	1 44 464 50
Investments	(*)		jr.		4	-				A, TEL TOP, JOE, JO
Financial Liabilities										-
										4
Debt Securities	4,098.78	28.50	26.00	9,073.45	9,688.17	45,183.01	13,535.63	78	(554 15)	81 070 30
Borrowings (Other than Debt									(orean)	CC-C IO/TO
Securities)	90.16	90.17	90.18	270.58	4,199.18	2,862.26	38	10	(40.70)	C0 C75 L
Subordinated Liabilities	336.13	573.53	227.42	1,240.41	6,523.82	22.120.92	16.823.29	20 443 02	(7):60)	70700'/
" women on the relieved and an account of DTD /D. TT	TO TO TO TO TO						400000	6,445,50		50,289.45

*represents adjustments on account of EIR/ECL

Maturity pattern of assets and liabilities as on March 31, 2022:

Assets Libbilities 1,124.01 1 to 2 months 2 to 3 months 3 to 6 months fmonths of months of months 1 to 3 years 3 to 5 years 3 to 5 years Over 5 years Not sensitive to ALM* To ALM* Assets 1,124.01 11,046.43 19,569.00							-			The second secon	
Assets 1,124,01 11,046,43 19,569.00 - 677.00 -	Particulars	Upto 1 month	1 to 2 months	2 to 3 months	3 to 6 months	6 months to 1	1 to 3 years	3 to 5 years	Over 5 years	Not sensitive to	Total
1,124.01 11,046.43 19,569.00 - <th>Financial Assets</th> <th></th> <th></th> <th></th> <th></th> <th></th> <th></th> <th></th> <th></th> <th>CALLINI</th> <th></th>	Financial Assets									CALLINI	
noe Other than Cash quivalents 24,113.98 1,830.86 4,883.39 10,122.27 28,540.86 37,803.35 15,501.92 28,540.86 37,803.35 15,501.92 1,600.17 1,600.17 1,600.17 1,600.17 1,600.19 1,600.19 1,600.19 1,6301.92 30,792.39 10,542.97 7,848.66 (703.37) 66 titles 893.0 893.0 893.0 893.0 1,237.50 2,143.20 2,500.83 2,500.83 2,47.66 66 ted Liabilities 74.02 25.82 35.50 350.74 9,494.67 8,354.22 11,599.33 23,403.24 66 677.60	Cash and Cash Equivalents	1,124.01	11,046.43	19,569.00	1	i					THE COURT AND
Equivalents 24,113.98 1,830.86 4,883.39 10,122.27 28,540.86 37,805.35 1,556.29 1,496.40 1,00 Liabilities 11.10 16.00 1.55 1,600.17 1,6301.92 30,792.39 10,542.97 7,848.66 (703.37) 66 red Liabilities 89.30 89.30 89.30 1,237.50 2,143.20 2,500.83 2,500.83 23,403.24 4.7,66 66 red Liabilities 74.02 25.82 35.50 35.57 9,494.67 8,354.22 11,599.33 23,403.24 66 67.60	Bank Balance Other than Cash										31,739.44
by Liabilities Liabilities 1.830.86 4.883.39 10,122.27 28,540.86 37,805.35	and Cash Equivalents				00'.229		,		1.50		Via Charl
Liabilities Liabilities 11.10 16.00 1.55 1,600.17 1,500.13 10.542.97	Loans	24,113.98	1.830.86	4 883 30	10.122.27	20 012 00	20 200 200		0017		06.870
Liabilities Liabilities Liabilities Liabili	The state of the same for			Concepts	10,1466.60	00'046'69	CC'C00'/C	1		(1,496.40)	1,05,800.30
titles titles 11.10 16.00 1.55 1,600.17 16,301.92 30,792.39 10,542.97 7,848.66 (703.37) 16.40.60 1.55 2.582 35.50 350.74 9,494.67 8,354.22 11,593.33 23,403.24 (47.66)	HVESURERIES		E	٠	*	.1	4				
itities 11.10 16.00 1.55 1,600.17 16,301.92 30,792.39 10,542.97 7,848.66 (703.37) (9ther than Debt 89.30 89.30 89.30 267.90 1,237.50 2,143.20 2,500.83 23,403.24 (47.66)	Financial Liabilities										
Secondary Seco	Deht Securities	11.10	16.00	100	4 200 17	A A A A A A A A A A A A A A A A A A A	An man an				*
Former dialities 74.02 25.82 35.50 350.74 9,494.67 8,354.22 11,593.33 23,402.4 (47.66)	Remouniage (Other Hone Dobt	0.00	70,01	CCT	1,000.17	10,301.92	30,792.39	10,542.97	7,848.66	(703,37)	66,411.39
ted Liabilities 74.02 25.82 35.50 350.74 9,494.67 8,354.22 11,593.33 23,403.24 (47.66)	politownigs (Onter triain Debt										
74.02 25.82 35.50 350.74 9,494.67 8,354.22 11,593.33 23,403.24	Securities)	89.30	89.30	89.30	267.90	1,237.50	2,143,20	2 500 83	3	132 607	- 2000 000
300.74 3,494.07 6,304,22 11,593.33 23,403.24	Subordinated Liabilities	74 (12	25.83	02 22	250 71	E/ 101 K	00 . 20 0	0000000		(47.00)	0,309.67
	CONTRACTOR OF THE PARTY OF THE	1	70.07	00:00	320.74	7,474.07	8,334.22	11,593.33	23,403.24		53 331 54

represents adjustments on account of EIR/ECL



Hyderabad

Notes on Financial Statements for the year ended march 31, 2023

III. Market risk

Market risk refers to potential lesses arising from the movement in market values of interest rates in the Company's line of business. The objective of market risk management is to avoid excessive exposure of our earnings to loss.

Interest rate risk

Interest rate risk is the risk where changes in the market interest rates might adversely affect the Company's financial condition. The interest rate risks are viewed from earning perspective and economic value perspective, respectively. Over the last several years, the Government of India has substantially deregulated the financial sector. As a result, interest rates are now primarily determined by the market, which has increased the interest rate risk

domestic and international economic and political conditions and other factors. Rise in inflation, and consequent changes in the bank rates, reportates and reserve reportates by the RBI has led to an increase in interest rates on The results of the Company's operations are substantially dependent upon the level of the net interest margins. Interest rates are sensitive to many factors beyond the Company's control, including the RBI's monetary policies, loans provided by banks and financial institutions

diversified resource-raising options to minimize cost and maximize stability of funds. The Company has Board Approved Asset Liability Management (ALM) policy for managing interest rate risk and policy for determining the In order to manage interest rate risk, the company seek to optimize borrowing profile between short-term and long-term loans and the company adopts funding strategies to ensure interest rate to be charged on the loans given.

IV. Operational risk

also has detailed guidelines on movement and security measures of cash or gold. The Company cannot expect to eliminate all operational risks, but it endeavours to manage these risks through a control framework and by Operational risk is broadly defined as the risk of direct or indirect loss due to the failure of systems, people or processes, or due to certain other external events. The Company has instituted a series of checks and balances, including an operating manual, and both internal and external audit reviews. Any loss on account of failure by employees to comply with defined appraisal mechanism is recovered out of their variable incentive. The Company monitoring and responding to potential risks.



Hyderabad

Notes on Financial Statements for the year ended march $\,31,\,2023$

Note 38 - Disclosure with regard to dues to Micro Enterprises and Small Enterprises

Based on the information available with the Company and has been relied upon by the auditors, none of the suppliers have confirmed to be registered under "The Micro, Small and Medium Enterprises Development ('MSMED') Act, 2006". Accordingly, no disclosures relating to principal amounts unpaid as at the period ended March 31, 2022 together with interest

Note 39 - Details of the Auctions conducted with respect to Gold Loan

Year 31-03-2023	Number of Loan Accounts	Amount due as on the date of auction	Value Fetched
31-03-2022	16078	17,290.33	17,221.55
SA AN BURE	8431	8,891.95	8 886 66

Note 40 - Disclosures required as per Reserve Bank of India Master Direction - Non-Banking Financial Company - Systemically Important Non-Deposit taking Company and Deposit taking Company (Reserve Bank) Directions, 2016

SI.		Particulars	As at March	31. 2023	A - 111 1	('Rs in lak
INO.		Liabilities side :	Amount		As at March	31, 2022
			out-standing	Amount overdue	Amount out-standing	Amount
1	Loans	and advances availed by the NBFCs inclusive of interest accrued thereon but				
	not pa	iid:				
	(a)	Debentures: Secured	81,079,39			
		: Unsecured	01,07 5.35		66,411,39	-
	2000	(other than falling within the meaning of public deposits)	2 1	T - 1		-
	(b)	Deferred Credits		1		-
	(c)	Term Loans	3,941.88	7		-
	(d)	Inter-corporate loans and borrowing	3,941.00		4,966.26	
	(e)	Commercial Paper	*	1	- 1	
	(f)	Public Deposits	* [. 1	- 1	
	(g)	Other Loans -				-
	30.00	Subordinated debt		1	-	
		Perpectual Debt Instruments	47,845.52	- 1	52,316.04	-
		Cash credit / overdraft facilities from banks	2,443.93		1,015.50	
2 I	Break-	up of (1)(f) above (Outstanding and the decision of the decisi	3,660.66		1,403.41	-
	Break-up of (1)(f) above (Outstanding public deposits inclusive of interest accrued thereon but not paid):					
		In the form of Unsecured debentures				
	(b)	In the form of partly secured debentures i.e. debentures where there is a shortfall in the value of security	-			
	(c)	Other public deposits				
		Assets side:		Amount out	standing	*
		up of Loans and Advances including bills receivables [other than those ed in (4) below]:	As at March		As at March 3	1, 2022
	40.4	Secured		1,31,637.10		
		Unsecured		14,395,87		98,445.9
4	Break t	up of Leased Assets and stock on hire and other assets counting towards asset		14,390,67		8,850.8
	financi	ng activities				
-	(i)	Lease assets including lease rentals under sundry debtors : (a) Financial lease				
- 1	- 1					
	/20 G	(b) Operating lease				
1	(ii)	Stock on hire including hire charges under sundry debtors:				
		(a) Assets on hire				
1		(b) Ecpessessed Assets				
	(iii)	Other loans counting towards asset financing activities				
-1		(a) Loans where assets have been repossessed				
		(b) Loans other than (a) above				



Notes on Financial Statements for the year ended march 31, 2023

	k-up of Investments					7	
	ent Investments :			As at A	larch 31, 2023		
1	Quoted:			Asath	laren 31, 2023	As at M	farch 31, 2022
(i)	Shares						
	(a) Equity			1			
	(b) Preference			1		1	
(6)	Debentures and Bonds				-		
(iii)	Units of mutual funds						
(iv)	Government Securities						*
(v)	Others (please specify)						
2	Unquoted:				2		
(i)	Shares						
	(a) Equity						
	(b) Preference			1	a		
(ii)	Debentures and Bonds				*		
(iii)	Units of mutual funds				£		
(iv)					2	1	
	Government Securities				2		
(v)	Others (please specify)						
	Term investments:			Ac at M	- 1 2000		*
1	Quoted:			As at Mi	arch 31, 2023	As at Ma	arch 31, 2022
(i)	Shares						
	(a) Equity						
	(b) Preference			1	(4)		
(ii)	Debentures and Bonds						
(iii)	Units of mutual funds				*		
	Government Securities				20		
(v)					4.		
	Others (please specify)				40		
2	Unquoted:						
(i)	Shares						
	(a) Equity						
	(b) Preference				-		
(ii)	Debentures and Bonds						
(iii)	Units of mutual funds				× .		
	Government Securities			11.25			
	Others (please specify)				¥		
orrow	ver group-wise classification of assets finan	1	4 4 5 5				
	6 Broup Wise Classification of assets finan	ced as in (3) and	f (4) above:				
	Category		Amount ne	of provisions as at l	darch 31, 2023	Amount aut a	
		1					Francistations of the St.
			Secured	Unsecured			f provisions as at Marc
1	Related Parties				Total	Secured	f provisions as at Marc Unsecured
1	Related Parties (a) Subsidiaries						
1	(a) Subsidiaries						
1	(a) Subsidiaries (b) Companies in the same group						
	(a) Subsidiaries (b) Companies in the same group (c) Other related parties						
2	(a) Subsidiaries (b) Companies in the same group (c) Other related parties Other than related parties		Secured -	Unsecured	Total	Secured	Unsecured
2	(a) Subsidiaries (b) Companies in the same group (c) Other related parties Other than related parties	nts (current and	Secured -	Unsecured	Total	Secured	
2	(a) Subsidiaries (b) Companies in the same group (c) Other related parties	nts (current and	Secured -	Unsecured	Total	Secured	Unsecured
2	(a) Subsidiaries (b) Companies in the same group (c) Other related parties Other than related parties	nts (current and	Secured -	Unsecured	Total	Secured 98,445.91	Unsecured 8,850.80
2	(a) Subsidiaries (b) Companies in the same group (c) Other related parties Other than related parties	nts (current and	Secured -	Unsecured 14,395.87 and securities (both	1.46,032.97 quoted and unquoted ch 31, 2023	98,445.91 As at Mar	Unsecured
2	(a) Subsidiaries (b) Companies in the same group (c) Other related parties Other than related parties or group-wise classification of all investment	nts (current and	Secured -	Unsecured 14,395.87 and securities (both As at Mar Market Value /	Total 1,46,032.97 quoted and unquoted ch 31, 2023 Book Value (Net of	Secured	Unsecured 8,850.80
2	(a) Subsidiaries (b) Companies in the same group (c) Other related parties Other than related parties	nts (current and	Secured -	Unsecured 14,395.87 and securities (both As at Mar Market Value / Break up or fair	1.46,032.97 quoted and unquoted ch 31, 2023	98,445.91 As at Mar	8,850.80
2 westo	(a) Subsidiaries (b) Companies in the same group (c) Other related parties Other than related parties or group-wise classification of all investment	nts (current and	Secured -	Unsecured 14,395.87 and securities (both As at Mar Market Value /	Total 1,46,032.97 quoted and unquoted ch 31, 2023 Book Value (Net of	Secured	Unsecured
2 westo	(a) Subsidiaries (b) Companies in the same group (c) Other related parties Other than related parties or group-wise classification of all investment Category Related Parties	nts (current and	Secured -	Unsecured 14,395.87 and securities (both As at Mar Market Value / Break up or fair	Total 1,46,032.97 quoted and unquoted ch 31, 2023 Book Value (Net of	Secured 98,445.91 As at Mar Market Value / Break up or fair	Unsecured
2 westo	(a) Subsidiaries (b) Companies in the same group (c) Other related parties Other than related parties or group-wise classification of all investment	nts (current and	Secured -	Unsecured 14,395.87 and securities (both As at Mar Market Value / Break up or fair	Total 1,46,032.97 quoted and unquoted ch 31, 2023 Book Value (Net of	Secured 98,445.91 As at Mar Market Value / Break up or fair	Unsecured
2 westo	(a) Subsidiaries (b) Companies in the same group (c) Other related parties Other than related parties or group-wise classification of all investment Category Related Parties (a) Subsidiaries	nts (current and	Secured -	Unsecured 14,395.87 and securities (both As at Mar Market Value / Break up or fair	Total 1,46,032.97 quoted and unquoted ch 31, 2023 Book Value (Net of	Secured 98,445.91 As at Mar Market Value / Break up or fair	Unsecured
2 westo	(a) Subsidiaries (b) Companies in the same group (c) Other related parties Other than related parties or group-wise classification of all investment Category Related Parties (a) Subsidiaries (b) Companies in the same group	nts (current and	Secured -	Unsecured 14,395.87 and securities (both As at Mar Market Value / Break up or fair	Total 1,46,032.97 quoted and unquoted ch 31, 2023 Book Value (Net of	Secured 98,445.91 As at Mar Market Value / Break up or fair	Unsecured
2 westo	(a) Subsidiaries (b) Companies in the same group (c) Other related parties Other than related parties or group-wise classification of all investment Category Related Parties (a) Subsidiaries (b) Companies in the same group (c) Other related parties	nts (current and	Secured -	Unsecured 14,395.87 and securities (both As at Mar Market Value / Break up or fair	Total 1,46,032.97 quoted and unquoted ch 31, 2023 Book Value (Net of	Secured 98,445.91 As at Mar Market Value / Break up or fair	Unsecured
2 vesto	(a) Subsidiaries (b) Companies in the same group (c) Other related parties Other than related parties or group-wise classification of all investment Category Related Parties (a) Subsidiaries (b) Companies in the same group (c) Other related parties Other than related parties	nts (current and	Secured -	Unsecured 14,395.87 and securities (both As at Mar Market Value / Break up or fair	Total 1,46,032.97 quoted and unquoted ch 31, 2023 Book Value (Net of	Secured 98,445.91 As at Mar Market Value / Break up or fair	Unsecured
2 1 1 1 1 1 2 2 0	(a) Subsidiaries (b) Companies in the same group (c) Other related parties Other than related parties or group-wise classification of all investment Category Related Parties (a) Subsidiaries (b) Companies in the same group (c) Other related parties Other than related parties Total	nts (current and	Secured -	Unsecured 14,395.87 and securities (both As at Mar Market Value / Break up or fair	1.46,032.97 quoted and unquoted ch 31, 2023 Book Value (Net of Provisions)	98,445.91 As at Mar Market Value/ Break up or fair value or NAV	Unsecured
2 1 1 1 1 1 2 2 0	(a) Subsidiaries (b) Companies in the same group (c) Other related parties Other than related parties or group-wise classification of all investment Category Related Parties (a) Subsidiaries (b) Companies in the same group (c) Other related parties Other than related parties	nts (current and	Secured -	Unsecured 14,395.87 and securities (both As at Mar Market Value / Break up or fair value or NAV	Total 1,46,032.97 quoted and unquoted ch 31, 2023 Book Value (Net of	Secured 98,445.91 As at Mar Market Value / Break up or fair	Unsecured
2 1 1 1 1 1 2 2 0	(a) Subsidiaries (b) Companies in the same group (c) Other related parties Other than related parties or group-wise classification of all investment Category Related Parties (a) Subsidiaries (b) Companies in the same group (c) Other related parties Other than related parties Total	nts (current and	Secured -	Unsecured 14,395.87 and securities (both As at Mar Market Value / Break up or fair value or NAV	1,46,032.97 quoted and unquoted ch 31, 2023 Book Value (Net of Provisions)	Secured 98,445.91 As at Mar Market Value / Break up or fair value or NAV	Unsecured 8,850.80 ch 31, 2022 Book Value (Net of Provisions)
2 1 1 1 1 2 2 2 10	(a) Subsidiaries (b) Companies in the same group (c) Other related parties Other than related parties or group-wise classification of all investment Category Related Parties (a) Subsidiaries (b) Companies in the same group (c) Other related parties Other than related parties Total Information Particulars	nts (current and	Secured -	Unsecured 14,395.87 and securities (both As at Mar Market Value / Break up or fair value or NAV	1,46,032.97 quoted and unquoted ch 31, 2023 Book Value (Net of Provisions)	98,445.91 As at Mar Market Value/ Break up or fair value or NAV	Unsecured 8,850.80 ch 31, 2022 Book Value (Net of Provisions)
2 1 1 1 2 2 (i) (i) (ii) (iii) (iv)	(a) Subsidiaries (b) Companies in the same group (c) Other related parties Other than related parties or group-wise classification of all investment Category Related Parties (a) Subsidiaries (b) Companies in the same group (c) Other related parties Other than related parties Total aformation Particulars Gross Non-Performing Assets*	nts (current and	Secured -	Unsecured 14,395.87 and securities (both As at Mar Market Value / Break up or fair value or NAV	1,46,032.97 quoted and unquoted ch 31, 2023 Book Value (Net of Provisions)	Secured 98,445.91 As at Mar Market Value / Break up or fair value or NAV	Unsecured 8,850.80 ch 31, 2022 Book Value (Net of Provisions)
2 0 mvesto 2 2 (i) 2 2 (ii) (ii) (iii) (ii	(a) Subsidiaries (b) Companies in the same group (c) Other related parties Other than related parties or group-wise classification of all investment Category Related Parties (a) Subsidiaries (b) Companies in the same group (c) Other related parties Other than related parties Total aformation Particulars Gross Non-Performing Assets* (a) Related parties	nts (current and	Secured -	Unsecured 14,395.87 and securities (both As at Mar Market Value / Break up or fair value or NAV	1,46,032.97 quoted and unquoted ch 31, 2023 Book Value (Net of Provisions)	Secured 98,445.91 As at Mar Market Value / Break up or fair value or NAV	ch 31, 2022 Book Value (Net of Provisions)
2 mvesto	(a) Subsidiaries (b) Companies in the same group (c) Other related parties Other than related parties or group-wise classification of all investment Category Related Parties (a) Subsidiaries (b) Companies in the same group (c) Other related parties Other than related parties Total information Particulars Gross Non-Performing Assets* (a) Related parties (b) Other than related parties (b) Other than related parties	nts (current and	Secured -	Unsecured 14,395.87 and securities (both As at Mar Market Value / Break up or fair value or NAV	Total 1.46,032.97 quoted and unquoted ch 31, 2023 Book Value (Net of Provisions)	Secured 98,445.91 As at Mar Market Value / Break up or fair value or NAV	S,850.80 Sch 31, 2022 Book Value (Net of Provisions)
2 mvesto	(a) Subsidiaries (b) Companies in the same group (c) Other related parties Other than related parties or group-wise classification of all investment Category Related Parties (a) Subsidiaries (b) Companies in the same group (c) Other related parties Other than related parties Total aformation Particulars Gross Non-Performing Assets* (a) Related parties	nts (current and	Secured -	Unsecured 14,395.87 and securities (both As at Mar Market Value / Break up or fair value or NAV	1,46,032.97 quoted and unquoted ch 31, 2023 Book Value (Net of Provisions)	Secured 98,445.91 As at Mar Market Value / Break up or fair value or NAV	ch 31, 2022 Book Value (Net of Provisions)
2 1 1 1 1 2 2 (di) (di) (di) (di) (di) (di) (di) (di)	(a) Subsidiaries (b) Companies in the same group (c) Other related parties Other than related parties or group-wise classification of all investment Category Related Parties (a) Subsidiaries (b) Companies in the same group (c) Other related parties Other than related parties Total aformation Particulars Gross Non-Performing Assets* (a) Related parties (b) Other than related parties Other than related parties (a) Related parties (b) Other than related parties (c) Other than related parties (d) Related parties	nts (current and	Secured -	Unsecured 14,395.87 and securities (both As at Mar Market Value / Break up or fair value or NAV	Total 1.46,032.97 quoted and unquoted ch 31, 2023 Book Value (Net of Provisions)	Secured 98,445.91 As at Mar Market Value / Break up or fair value or NAV	S,850.80 Sch 31, 2022 Book Value (Net of Provisions)
2 1 1 1 1 2 2 (di) (di) (di) (di) (di) (di) (di) (di)	(a) Subsidiaries (b) Companies in the same group (c) Other related parties Other than related parties or group-wise classification of all investment Category Related Parties (a) Subsidiaries (b) Companies in the same group (c) Other related parties Other than related parties Total aformation Particulars Gross Non-Performing Assets* (a) Related parties (b) Other than related parties Other than related parties (a) Related parties (b) Other than related parties (c) Other than related parties (d) Related parties	nts (current and	Secured -	Unsecured 14,395.87 and securities (both As at Mar Market Value / Break up or fair value or NAV	Total 1,46,032.97 quoted and unquoted ch 31, 2023 Book Value (Net of Provisions) h 31, 2023	Secured 98,445.91 As at Mar Market Value / Break up or fair value or NAV	S,850.80 Sh 31, 2022 Book Value (Net of Provisions) Sh 31, 2022
2 1 1 1 2 2 (i) N N N N N N N N N	(a) Subsidiaries (b) Companies in the same group (c) Other related parties Other than related parties or group-wise classification of all investment Category Related Parties (a) Subsidiaries (b) Companies in the same group (c) Other related parties Other than related parties Total formation Particulars Gross Non-Performing Assets* (a) Related parties (b) Other than related parties (c) Related parties (d) Related parties (e) Other than related parties (e) Other than related parties	nts (current and	Secured -	Unsecured 14,395.87 and securities (both As at Mar Market Value / Break up or fair value or NAV	Total 1.46,032.97 quoted and unquoted ch 31, 2023 Book Value (Net of Provisions)	Secured 98,445.91 As at Mar Market Value / Break up or fair value or NAV	S,850.80 Sch 31, 2022 Book Value (Net of Provisions)



Note	40.2 -	Capital

SI. No.	Particulars CKAR (%)	As at March 31, 2023	As at March 31, 2022
	CRAR - Tier I Capital (%)	25.27%	20:95%
3	CRAR - Tier II Capital (%)	16.66% 8.61%	13.71%
4	Amount of subordinated debt raised as Tier - II capital	13,349.38	7.24% 7,840.12
3	Amount raised by issue of perpetual debt instruments	2,443.93	1,015.50

Sl. No.	Partie I			1 1	(Rs in lai
oi. Ivo.	Particula	rs		As at March 31, 2023	As at
1	Value of 1	Investments		1414(11.51, 2025	March 31, 2022
	(i)	Gross Va	alue of Investments		
		(a)	In India		
	1	(b)	Outside India		
	(ii)	Provision	ns for Depreciation		
		(a)	In India		
		(b)	Outside India		
	(iii)	Net Valu	e of Investments		
		(a)	In India		
		(b)	Outside India		
2	Movemer	nt of provisi	ons held towards depreciation on investments		
	(i)	Opening			
	(ii)	Add: Pro	ovisions made during the year		
	(iii)		ite off / write back of excess provisions during the year		
	(iv)	Closing h			

Note 40.4 - Ratings assigned by Credit rating Agencies

SI. No.	Particulars	As at March 31, 2023	As at March 31, 2022
1	Bank Loans - Cash Credit/overdraft	CARE BBB-/Stable; IND BBB-/Stable; BWR BBB-/ Stable	CRISIL BB+/ Stable CARE BB+/Stable
2	Non Convertible Debentures - Public issue	CARE BBB-/Stable; IND BBB-/Stable;	CARE BB+/Stable

Migration in rating during the year - Change in outlook from CARE BB+/Stable to CARE BBB-/Stable.

Note 40.5 - Provisions and Contingencies

			his

	Break as of Break to		(Rs in lakhs
SI. No.	Break up of Provisions and Contingencies shown under the head Expenses in the Statement of Profit and Loss	As at March 31, 2023	As at March 31, 2022
1	Provisions for depreciation on Investment		
2	Provision towards NPA (Expected Credit Loss)		
3	Provision made towards Income Tax	694.86	63.37
4	Other Provision and Contingencies (with details)	094.00	488.84
5	Provision for Standard Assets		*

Note 40.6 - Concentration of Advances

SI. No.	Particulars	As at March 31, 2023	As at March 31, 2022
1	Total Advances to twenty largest hornowers	14,834.20	
2	Percentage of Advances to twenty largest borrowers to Total Advances of the	14,034.20.	9,461.26
	NBFC	10.16%	8.82%

Note 40.7 - Concentration of Exposures

SI. No.	Particulars	As at March 31, 2023	As at March 31, 2022
1	Total Exposures to twenty largest borrowers/customers	14.834.20	0.001.00
2	Percentage of Exposures to twenty largest borrowers/Customers to Total	14,004.20	9,461.26
	Exposures of the NBFC on borrowers/Customers.	10,16%	8.82%



Sl. No.	Particulars	As at March 31, 2023	(Rs in lakhs As at March 31, 2022
1	Total Exposures to top four NPA accounts	MARCH 01, 2023	March 31, 2022
		134.76	559.91

ote 40,9	Sector wise NPAs	Percentage of NPAs to Total	al Advances in that secto
SI. No.	Sector	As at March 31, 2023	As at March 31, 2022
1	Agriculture & allied activities		March 31, 2022
2	MSME	- 1	-
3	Corporate borrowers	3.64%	8.83%
4	Services		
5	Unsecured personal loans		
6	Auto loans (vehicle loan)		
7	Other loans		100%
		0.05%	0.55%

Note 40.10 - Movement of NPAs

SI. No.	Particula		As at March 31, 2023	As at March 31, 2022
(i)		* to Net Advances (%)	0.78%	2.649
(ii)		t of NPAs* (Gross)		2.01)
	(a)	Opening balance	4,292.53	4,904.84
	(b)	Net additions during the year	(1,600.40)	
	(c)	Closing balance	2,692.14	(612.31)
(iii)	Movemen	t of Net NPAs*	2,092.14	4,292.53
	(a)	Opening balance	2,898.48	2 405 84
	(b)	Net additions during the year	(1,774.73)	3,495.84
	(c)	Closing balance	1,123.75	(597,36)
(iv)	Movemen	of provisions for NPAs* (excluding Provisions on Standard Assets)	1,125.75	2,898.48
	(a)	Opening balance	1,394.05	1,409.00
	(b)	Provisions made during the year	107.53	1,409.00
	(c)	Write-off/ write-back of excess provisions	107.00	44.00
50.0	(d)	Closing balance	1,501.58	(14.95) 1,394.05

* Stage 3 loan assets under Ind AS.

Note 42 - Customer complaints

Sl. No.	Particulars	As at March 31, 2023	As at March 31, 2022
1	No. of complaints pending as at the beginning of the year	Nil	NT:1
2	No. of complaints received during the year	1	Nil
	No. of complaints redressed during the year	6	Nil
		6	Nil
4	No. of complaints pending as at the end of the year	Nil	Nil

Note 43 - Percentage of Loans granted against collateral of gold jewellery to total assets

SI. No.	Particulars	As at March 31, 2023	As at March 31, 2022
1	Gold Loans granted against collateral of gold jewellery	93,796.18	62.546.0
2	Total Financial assets of the Company		62,546.9
3	Percentage of Gold Loans to Total Assets	1,46,219.93	1,06,770.11
	I decinage of Gold Loans to Total Assets	64.15%	58.58

Note 44 - Previous year's figures have been regrouped/rearranged, wherever necessary to conform to current year's classifications/disclosure.

As per our report of even date attached

For R.B Jain and Associates., Chartered Accountants

(FRN: 103951W)

For and on behalf of the Board of Directors

Shibu Thekkumpurathu Varghese Whole-time Director (DIN: 02079917)

Biji Shibu

Director (DIN: 06484566)

K.J Thomas, BSc, FCA

Partner (M. No. 019454)

Manoj Raveendran Nair Chief Executive Officer

Thanish Dalee

Chief Financial Officer

UDIN: 23019454BGWFQW5187

Place:Palarivattom Date:26-05-2023

Srikanth G. Menon

Company Secretary

KLM AXIVA FINVEST LIMITED Hyderahad

Notes on Financial Statements for the year ended march 31, 2023

As at March 31, 2023

Note 41 - Disclosure required as per Reserve Bank of India Notification No. DOR (NBFC), CC. PD. No.109/ 22.10.106/2019-20 dated March 13,2020

A comparison between provisions required under Income recognition, asset classification and provisioning (IRACP) and impairment allowances as per Ind AS 109 - Financial instruments.

('Rs in lakhs)

3 109 si due due due due	Loss Allowances (Provisions) as In a sper IND required under IND AS 109 Net carrying Amount per IRACP norms (S) (A) (A) (A) (A) (A) (A) (A) (A) (A) (A	1,35,547.33 - 1,35,547.33 542.19 (542.19) 4,970.02 17.40 4,952.63 19.88 (2.49) 2,823.48 49.41 2,774.07 11.29 38.12 1,43,340.83 66.81 1,43.274.02 573.36 (546.53)	115.39 878.56 99.40 156.60 156.60 62.64 466.16 155.39 186.46 763.43 311.99 630.82	2,692.14 1,501.58 1,190.55 730.21 771.37	1,35,547.33 - 1,35,547.33 542.19 (542.19) 4,970.02 17.40 4,952.63 19.88 (2.49)
iii	Gross Carrying Amount as per IND AS	1,3	Ţ.		

As at March 31, 2022

Note 41 - Disclosure required as per Reserve Bank of India Notification No. DOR (NBFC), CC., PD. No.109/22.10.106/2019-20 dated March 13,2020

A comparison between provisions required under Income recognition, asset classification and provisioning (IRACP) and impairment allowances as per Ind AS 109 - Financial instruments.

Asset Classification as per RBI Norms (1)	Asset Classification as per IND AS 109 (2)	Gross Carrying Amount as per IND AS	Loss Allowances (Provisions) as required under IND AS 109	Net carrying Amount	Provisions required as per IRACP norms	Difference between IND AS 109 Provisions required as provisions and IRACP per IRACP norms
Performing Assets			(4)	(5)=(3)-(4)	(9)	(2)=(4)-(9)
Standard Assets	Zero overdue Stage 1	86,500.91	13.36	16,000,91	346.00	(346.00)
Subtotal	Stage 2	10,160.59	88.99	10,071.60	25.37 40.64 412.02	(12.01) 48.35
Non-Performing Assets Sub Standard	Stage 3	1,470.50	314.69	1,155.81	147.05	(00.000)
Doubtful- up to 1 year 1 to 3 years More than 3 years Subtotal for doubtful	Stage 3 Stage 3 Stage 3	950.37 1,260.68 610.98 2,822.03	332.63 441.24 305.49 1,079.36	617.74 819.44 305.49 1,742.67	190.07 378.20 305.49 873.77	142.56 63.03
Loss Subtotal for NPA	Stage 3	4,292.53	1,394.05	2,898,48	1.020.82	
Other items such as guarantees, loan commitments, etc. which are in the scope of Ind AS 109 but not covered	Stage 1 Stage 2			: i 2	1 1	97979
under current Income Recognition, Asset Classification and Provisioning (IRACP) norms	Stage 3	ř.	,			
Subtotal		1	18.	O a	10 (41)	
Total	Zero overdue Stage 1	86,500.91	13.36	86,500,91	346.00	(346.00)
	Stage 2 Stage 3	10,160.59	88,99	10,071.60	40.64	48.35
	Total	1,07,296.71	1,496.40	1.05.900.30	1,020.82	373,23



KLM AXIVA FINVEST LIMITED

Hyderabad

Notes on Financial Statements for the year ended march 31, 2023

Note 13 - Property, Plant and Equipment

		((
Particulars	Land	Computers and data processing units	Electrical Installations and Equipment	Furniture and furnishings	Building	Office Equipments	Motor Vehicles	Capital Work in progress	Total
Cost									
Deemed cost as at 1st April 2022	3,471.01	194.45	144.19	955.19		520.44	29.14	263.02	10 61
Additions	2,925.32	394.47	152.63	2,367.21	651.08	21939	00.51	200.302	2,770,0
Disposals	i	ж	1	_ '			-	07.767	05./15//
Depreciation:									
Disposais	1	- 1							
Depreciation charge for the year	1	189,25	49.77	433.31	58.60	335,65	13.81		1,080.39
Carrying Amount									
As at 31st March 2022	3,471.01	194.45	144.19	955.19		520.44	20 14	00000	1
As at 31st March 2023	6,396.33	399.67	247 04	7.880 10	503 40	25.050	27.14	26293	5,577,35

Note 14 - Other Intangible Assets

Particulars	Computer
Cost	SOLWARE
Deemed cost as at 1st April 2022	42.07
Additions	63.27
Disposals	*
Accumulated Amortisation:	
Disposais	
Amortisation charge for the year	14.37
Carrying, Amount	
As at 31st March 2022	42.07
As at 31st March 2023	80 00





CIVIL LANE ROAD, PALARIVATTOM, COCHIN -25

INDEPENDENT AUDITORS' REPORT

To the Members of KLM AXIVA FINVEST LIMITED

Report on the Audit of the Financial Statement

Opinion

We have audited the accompanying financial statement of **KLM Axiva Finvest Limited** ("the Company"), which comprise the balance sheet as at 31st March 2022, and the statement of profit and loss (including Other Comprehensive Income), the statement of cash flow and the Statement of Changes in Equity for the year then ended, and notes to the financial statement, including a summary of significant accounting policies and other explanatory information.

In our opinion and to the best of our information and according to the explanations given to us, the aforesaid financial statement give the information required by the Companies Act, 2013 in the manner so required and give a true and fair view in conformity with the accounting principles generally accepted in India, of the state of affairs of the Company as at March 31, 2022, and its profit/loss, total comprehensive income, its cash flows and the changes in equity for the year ended on that date.

Basis for Opinion

We have conducted our audit in accordance with the Standards on Auditing (SAs) specified under section 143(10) of the Companies Act, 2013. Our responsibilities under those Standards are further described in the Auditor's Responsibilities for the Audit of the Financial Statement section of our report. We are independent of the Company in accordance with the Code of Ethics issued by the Institute of Chartered Accountants of India together with the ethical requirements that are relevant to our audit of the financial statement under the provisions of the Companies Act, 2013 and the Rules thereunder, and we have fulfilled our other ethical responsibilities in accordance with these requirements and the Code of Ethics. We believe that the audit evidence we have obtained is sufficient and appropriate to provide a basis for our opinion on the financial statement.



E-Mail:kjtassociates@gmail.com



CIVIL LANE ROAD, PALARIVATTOM, COCHIN -25

Emphasis of Matter

We draw attention to Note 3 to the Financial Statement, which describes that the Company has recognised impairment on financial assets to reflect the adverse business impact and uncertainties arising from the COVID-19 pandemic. Such estimates are based on current facts and circumstances and may not necessarily reflect the future uncertainties and events arising from the full impact of the COVID-19 pandemic.

Due to the Covid-19 pandemic, we were not able to visit the branches of the Company and hence could not verify the underlying security in respect of gold loans. We are relying on the internal control system in force and management representation with respect to the same.

Our opinion is not modified in respect of these matters.

Key Audit Matters

Key audit matters are those matters that, in our professional judgment, were of most significance in our audit of the financial statement of the current period. These matters were addressed in the context of our audit of the financial statement as a whole, and in forming our opinion thereon, and we do not provide a separate opinion on these matters.

Key Audit	Matte	er		
Provision	for	Expected	Credit	
Losses (EC	L) on	Loans		

As against the provisioning norms earlier prescribed by Reserve Bank of India and adopted by the Company in prior years, Ind-AS 109 (Financial Instruments) requires the Company to recognise Expected Credit Loss (ECL) and impairment loss allowances on financial assets. ECL involves an estimation of probability weighted loss on financial instruments over their life, reasonable and considering supportable information about past conditions, and current events,

How the matter was addressed in our audit

We examined Board Policy approving methodologies for computation of ECL that address policies, procedures and controls for assessing and measuring credit risk on all lending exposures, commensurate with the size, complexity and risk profile specific to the Company.

We evaluated the design and operating effectiveness of controls across the processes relevant to ECL, including the judgements and estimates.

These controls included, among others, controls over the allocation of assets into stages including

E-Mail:kjtassociates@gmail.com



CIVIL LANE ROAD, PALARIVATTOM, COCHIN -25

forecasts of future economic conditions which could impact the credit quality of the Company's loans and advances.

In the process, a significant degree of judgment has been applied by the Management for:

- Timely identification and classification of the impaired loans.
- Staging of loans [i.e. classification in 'significant increase in credit risk' ('SICR') and 'default' categories].
- Determination and calculation of probability of default / Loss given default.
- Consideration of probability weighted scenarios and forward looking macro-economic factors for determining credit quality of receivables.
- Estimation of losses for loan products with no/minimal historical defaults

The outbreak of the COVID – 19 pandemic during the year has necessitated a high degree of Management's judgement to consider the possible impact of uncertainties associated with the same and the Management's judgement involved in estimation of ECL.

management's monitoring of stage effectiveness, model monitoring including the need for post model adjustments and disclosures.

We assessed the criteria for staging of loans based on their past-due status to check compliance with requirement of Ind AS 109. Tested a sample of performing (stage 1) loans to assess whether any SICR or loss indicators were present requiring them to be classified under stage 2 or 3.

We tested the appropriateness of determining the Exposure At Default (EAD), Probability of Default (PD) and Loss Given Default (LGD) for a samples of exposure.

We performed an overall assessment of the ECL provision levels at each stage including management's assessment on Covid-19 impact to determine if they were reasonable in considering the Company's portfolio, risk profile, credit risk management practices and the macroeconomic environment.

We assessed disclosures included in the financial statement in respect of expected credit losses including the specific disclosures made with regards to the impact of COVID-19 on ECL estimation.

Information technology

Financial accounting and reporting

We obtained an understanding of the Company's IT control environment and changes during the audit

E-Mail:kjtassociates@gmail.com





CIVIL LANE ROAD, PALARIVATTOM, COCHIN -25

processes, are fundamentally reliant on IT systems and IT controls to process significant volumes of transaction. The Company's financial accounting and reporting processes are so highly dependent on the automated controls in information systems, that there exists a risk that gaps in the IT control environment could result in the financial accounting and reporting records being materially misstated.

In the month of Feb 2020 company implemented a new IT Software, and most of the post live fine tuning was during the F.Y 2020-21. The outbreak of the COVID – 19 pandemic during the year; subsequent lockdown and travel restrictions affected the speed of IT Software implementation related work.

From a financial reporting perspective the Company uses and we have tested the financial accounting and reporting system and loan management systems and other tools for its overall financial reporting. period that may be relevant to the audit.

We tested a sample of key controls operating over the information technology in relation to financial accounting and reporting systems, including system access and system change management.

We evaluated the design, implementation and operating effectiveness of the significant accounts-related IT automated controls which are relevant to the accuracy of system calculation, and the consistency of data transmission.

We obtained an understanding of the Company's Internal control environment and check available IT set up, to counter the shortfalls if any in the IT infrastructure.

Information Other than the Financial Statement and Auditor's Report Thereon

The Company's Board of Directors are responsible for the other information. The other information comprises the information included in the Annual Report, but does not include the financial statement and our auditor's report thereon.

Our opinion on the financial statement does not cover the other information and we do not express any form of assurance conclusion thereon.

E-Mail:kjtassociates@gmail.com



CIVIL LANE ROAD, PALARIVATTOM, COCHIN -25

In connection with our audit of the financial statement, our responsibility is to read the other information and, in doing so, consider whether the other information is materially inconsistent with the financial statement or our knowledge obtained in the audit or otherwise appears to be materially misstated. If, based on the work we have performed, we conclude that there is a material misstatement of this other information; we are required to report that fact.

Responsibilities of Management and Those Charged with Governance for the Financial Statement

The Company's Board of Directors are responsible for the matters stated in section 134(5) of the Companies Act, 2013 ("the Act") with respect to the preparation of these financial statement that give a true and fair view of the financial position, financial performance including other comprehensive income, cash flows and changes in equity of the Company in accordance with the accounting principles generally accepted in India, including the Indian accounting Standards specified under section 133 of the Act. This responsibility also includes maintenance of adequate accounting records in accordance with the provisions of the Act for safeguarding of the assets of the Company and for preventing and detecting frauds and other irregularities; selection and application of appropriate accounting policies; making judgments and estimates that are reasonable and prudent; and design, implementation and maintenance of adequate internal financial controls, that were operating effectively for ensuring the accuracy and completeness of the accounting records, relevant to the preparation and presentation of the financial statement that give a true and fair view and are free from material misstatement, whether due to fraud or error.

In preparing the financial statement, the Board of Directors are responsible for assessing the Company's ability to continue as a going concern, disclosing, as applicable, matters related to going concern and using the going concern basis of accounting unless the Board of Directors either intends to liquidate the Company or to cease operations, or has no realistic alternative but to do so.

The Board of Directors are also responsible for overseeing the Company's financial reporting process.

Auditor's Responsibilities for the Audit of the Financial Statement

Our objectives are to obtain reasonable assurance about whether the financial statement as a whole are free from material misstatement, whether due to fraud or error, and to issue an

E-Mail:kjtassociates@gmail.com



CIVIL LANE ROAD, PALARIVATTOM, COCHIN -25

auditor's report that includes our opinion. Reasonable assurance is a high level of assurance, but is not a guarantee that an audit conducted in accordance with SAs will always detect a material misstatement when it exists. Misstatements can arise from fraud or error and are considered material if, individually or in the aggregate, they could reasonably be expected to influence the economic decisions of users taken on the basis of these financial statement.

As part of an audit in accordance with SAs, we exercise professional judgment and maintain professional skepticism throughout the audit. We also:

- Identify and assess the risks of material misstatement of the financial statement, whether
 due to fraud or error, design and perform audit procedures responsive to those risks, and
 obtain audit evidence that is sufficient and appropriate to provide a basis for our opinion.
 The risk of not detecting a material misstatement resulting from fraud is higher than for
 one resulting from error, as fraud may involve collusion, forgery, intentional omissions,
 misrepresentations, or the override of internal control.
- Obtain an understanding of internal control relevant to the audit in order to design audit
 procedures that are appropriate in the circumstances. Under section 143(3)(i) of the
 Companies Act, 2013, we are also responsible for expressing our opinion on whether the
 Company has adequate internal financial controls system in place and the operating
 effectiveness of such controls.
- Evaluate the appropriateness of accounting policies used and the reasonableness of accounting estimates and related disclosures made by management.
- Conclude on the appropriateness of management's use of the going concern basis of accounting and, based on the audit evidence obtained, whether a material uncertainty exists related to events or conditions that may cast significant doubt on the Company's ability to continue as a going concern. If we conclude that a material uncertainty exists, we are required to draw attention in our auditor's report to the related disclosures in the financial statement or, if such disclosures are inadequate, to modify our opinion. Our conclusions are based on the audit evidence obtained up to the date of our auditor's report. However, future events or conditions may cause the Company to cease to continue as a going concern.

E-Mail:kjtassociates@gmail.com



CIVIL LANE ROAD, PALARIVATTOM, COCHIN -25

• Evaluate the overall presentation, structure and content of the financial statement, including the disclosures, and whether the financial statements represent the underlying transactions and events in a manner that achieves fair presentation.

We communicate with those charged with governance regarding, among other matters, the planned scope and timing of the audit and significant audit findings, including any significant deficiencies in internal control that we identify during our audit.

We also provide those charged with governance with a statement that we have complied with relevant ethical requirements regarding independence, and to communicate with them all relationships and other matters that may reasonably be thought to bear on our independence, and where applicable, related safeguards.

From the matters communicated with those charged with governance, we determine those matters that were of most significance in the audit of the financial statement of the current period and are therefore the key audit matters. We describe these matters in our auditor's report unless law or regulation precludes public disclosure about the matter or when, in extremely rare circumstances, we determine that a matter should not be communicated in our report because the adverse consequences of doing so would reasonably be expected to outweigh the public interest benefits of such communication.

Report on Other Legal and Regulatory Requirements

- 1. As required by the Companies (Auditor's Report) Order, 2020 ("the Order"), issued by the Central Government of India in terms of sub-section (11) of section 143 of the Companies Act, 2013, we give in the "Annexure A" a statement on the matters specified in paragraphs 3 and 4 of the Order, to the extent applicable.
- 2. As required by Section 143(3) of the Act, we report that:
 - (a) We have sought and obtained all the information and explanations which to the best of our knowledge and belief were necessary for the purposes of our audit.
 - (b) In our opinion, proper books of account as required by law have been kept by the Company so far as it appears from our examination of those books.
 - (c) The Balance Sheet, the Statement of Profit and Loss (including Other Comprehensive Income), the Cash Flow Statement and the Statement of Changes in Equity dealt with by this Report are in agreement with the books of account.

E-Mail:kjtassociates@gmail.com





CIVIL LANE ROAD, PALARIVATTOM, COCHIN -25

- (d) In our opinion, the aforesaid financial statements comply with the Indian Accounting Standards specified under Section 133 of the Act, read with relevant rules issued there under. *Except Ind AS-19 Employee Benefits (Provision for Gratuity Payable has not been made in accordance with IND AS. However the company has created specific reserve of Rs.81.33 Lakhs in this regard.)
- (e) On the basis of the written representations received from the directors as on 31st March, 2022 taken on record by the Board of Directors, none of the directors is disqualified as on 31st March, 2022 from being appointed as a director in terms of Section 164(2) of the Act.
- (f) With respect to the adequacy of the internal financial controls over financial reporting of the Company and the operating effectiveness of such controls, refer to our separate Report in "Annexure B".
- (g) With respect to the other matters to be included in the Auditor's Report in accordance with Rule 11 of the Companies (Audit and Auditors) Rules, 2014, in our opinion and to the best of our information and according to the explanations given to us:
 - i. The Company does not have any pending litigations against the company which would impact its financial position.
 - ii. The Company did not have any long-term contracts including derivative contracts for which there were any material foreseeable losses.

iii. There were no amounts which were required to be transferred to the Investor Education and Protection Fund by the Company.

For R.B Jain and Associates,

Chartered Accountants

(FRN: 103951W)

K.J Thomas BSc, FCA

Partner (M. No. 019454)

UDIN:22019454 AMHBN05587

Palarivattom,

23-05-2022

E-Mail:kjtassociates@gmail.com



CIVIL LANE ROAD, PALARIVATTOM, COCHIN -25

"Annexure A" to the Independent Auditors' Report

Referred to in paragraph 1 under the heading 'Report on Other Legal & Regulatory Requirement' of our report of even date to the financial statements of the Company for the year ended March 31, 2022:

- (a) (A) The Company has maintained proper records showing full particulars, including quantitative details and situation of fixed assets.
 - (B)The Company has maintained proper records showing full particulars of Intangible assets.
 - (b) The Property, Plant and Equipment have been physically verified by the management in a phased manner, designed to cover all the items over a period of three years, which in our opinion, is reasonable having regard to the size of the Company and nature of its business. Pursuant to the program, a portion of the Property, Plant and Equipment has been physically verified by the management during the year and no material discrepancies between the book's records and the physical Property, Plant and Equipment have been noticed.
 - (c) According to the information and explanations given to us, the records examined by us and based on the examination of the registered sale deed provided to us by the Company, the title deeds of immovable properties are held in the name of the company;
 - (d) According to the information and explanations given to us and based on the valuation report issued by a registered valuer, the value of one of the property has been enhanced from Rs.172.48 Lakhs to 328.48 Lakhs which accounts to 90.70% of its purchase value. A change up to 4.18% in net carrying value of class of asset is affected by such enhancement.
 - (e) According to the information and explanations given to us, there are no proceedings initiated or are pending against the company for holding any benami property under the Benami Transactions (Prohibition) Act, 1988 (45 of 1988) and rules made thereunder.
- 2) (a)In our opinion and according to the information and explanations given to us, the nature of the Company's business is such that it is not required to hold any inventories. Accordingly, reporting under clause 3 (ii) of the Order is not applicable to the Company.

E-Mail:kjtassociates@gmail.com



CIVIL LANE ROAD, PALARIVATTOM, COCHIN -25

- (b)Based upon the audit procedures performed and the information and explanations given by the management, the company has been sanctioned working capital limits in excess of five crore rupees from banking institution on the basis of security of current assets. The quarterly returns filed by the company with bank are in agreement with the books of the company.
- 3) (a) The company being an NBFC whose principle business is to give loans is exempt from clause 3(iii)(a)
 - (b) According to the information and explanations given to us and based on the audit procedures performed by us, we are of the opinion that the investments made, guarantees provided, security given and the terms and conditions of the grant of all loans and advances in the nature of loans and guarantees are, prima facie, not prejudicial to the company's interest.
 - (c) In respect of loans granted by the company, the schedule of repayment of principal and payment of interest has been stipulated and repayments of principal amounts and receipts of interest are generally been regular except in few cases.
 - (d) According to the information and explanations given to us and based on the audit procedures performed by us, there is an overdue amount of Rs.4,292.53/- lakhs for more than ninety days. Reasonable steps have been taken by the company for the recovery of principle and interest.
 - (e) The company being an NBFC whose principle business is to give loans is exempt from clause 3(iii) (e).
 - (f) The company has not granted any loans or advances in the nature of loans either repayable on demand or without specifying the terms or period of repayment during the year. Hence, reporting under clause 3(iii)(f) is not applicable.
- 4) In our opinion and according to the information and explanations given to us, the Company has complied with the provisions of section 185 and 186 of the Companies Act, 2013 in respect of loans, investments, guarantees, and security.
- According to the information and explanations given to us, the Company has not accepted any public deposit from the public within the meaning of section 73 to 76 of the Companies Act, 2013 and the Rules framed there under to the extent notified. Thus reporting under clause 3(v) of the order is not applicable to the Company.

E-Mail:kjtassociates@gmail.com



CIVIL LANE ROAD, PALARIVATTOM, COCHIN -25

- As informed to us, the maintenance of Cost Records has not been specified by the Central Government under sub-section (1) of Section 148 of the Act, in respect of the activities carried on by the company. Thus reporting under clause 3(vi) of the order is not applicable to the Company.
- (a) According to information and explanations given to us and on the basis of our examination of the books of account, and records, the Company has been generally regular in depositing undisputed statutory dues including Provident Fund, Employees State Insurance, Income-Tax, Sales tax, Goods and Service Tax, Duty of Customs, Duty of Excise, Value added Tax, Cess and any other statutory dues with the appropriate authorities. According to the information and explanations given to us, no undisputed amounts payable in respect of the above were in arrears as at March 31, 2022 for a period of more than six months from the date on when they become payable.
 - (b) According to the information and explanation given to us, there are no dues of income tax, sales tax, goods and service tax, duty of customs, duty of excise, value added tax outstanding on account of any dispute.
 - 8) According to information and explanations given to us and on the basis of our examination of the books of account, there are no transactions surrendered or disclosed as income during the year in the tax assessments under Income Tax Act, 1961 (43 of 1961) which are not recorded in the books of account.
 - 9) (a) In our opinion and according to the information and explanations given to us, the Company has not defaulted in the repayment of loans or other borrowings or in the payment of interest thereon to any lender.
 - (b) According to the information and explanation given to us, the company has not declared as wilful defaulter by any bank or financial institution or other lender.
 - (c) Based upon the audit procedures performed and the information and explanations given by the management, the loans are applied by the company for the purpose for which the same has obtained.
 - (d) The company has not raised any funds on short term basis from any lender. Accordingly, clause 3 (ix) (d) of the order is not applicable for the company.

E-Mail:kjtassociates@gmail.com



CIVIL LANE ROAD, PALARIVATTOM, COCHIN -25

- (e) The company has not taken any funds from any entity or person on account of or to meet the obligations of its subsidiaries, associates or joint ventures hence clause 3 (ix) (e) does not apply to company.
- (f) The company does not have subsidiaries, joint ventures, or associate companies. Accordingly, the provisions of clause 3 (ix) (f) of the Order are not applicable to the Company and hence not commented upon.
- 10)(a) Based upon the audit procedures performed and the information and explanations given by the management, the Company has raised money by way of public issue of debt instruments and the money raised has been applied for the purpose for which they have been raised.
 - (b) Based upon the audit procedures performed and the information and explanations given by the management, the Company has complied with the requirements of section 42 and 62 of the Companies Act, 2013 and the amount raised by preferential allotment or private placement of

shares during the year under review have been used for the purposes for which the funds were raised. During the year, the Company has not made any preferential allotment or private placement of fully, partially or optionally convertible debentures.

- 11)(a) Based upon the audit procedures performed and the information and explanations given by the management, we report that no fraud by the Company or on the Company by its officers or employees has been noticed or reported during the year.
 - (b) Based upon the audit procedures performed and the information and explanations given by the management, no offence involving fraud is being or has been committed against the company by officers or employees of the company. Accordingly, clause 3 (xi) (c) doesn't apply to the company.
 - (c) According to the information and explanation given to us, the company has not received any whistle blower complaints during the year.
- 12) In our opinion, the Company is not a Nidhi Company. Therefore, the provisions of clause 3 (xii) of the Order are not applicable to the Company.
- 13) In our opinion, all transactions with the related parties are in compliance with section 177 of the Companies Act 2013 and there was no transactions falling under the

E-Mail:kjtassociates@gmail.com



CIVIL LANE ROAD, PALARIVATTOM, COCHIN -25

purview of section 188 during the year. The transactions with related parties have been disclosed in the Financial Statement as required by the applicable accounting standards.

- 14)(a)The company has an adequate internal audit system commensurate with the size and nature of its business.
 - (b)To ensure the robustness of internal audit system and internal control system in the company we have reviewed the reports made by internal auditors of the company for the period of auditing and found that the internal control systems implemented by management are effective and internal audit procedures are adequate for the company.
- Based upon the audit procedures performed and the information and explanations given by the management, the Company has not entered into any non-cash transactions with directors or persons connected with him. Accordingly, the provisions of clause 3 (xv) of the Order are not applicable to the Company and hence not commented upon.
- 16) (a) The Company is required to be registered under Section 45-IA of the Reserve Bank of India Act, 1934 and has obtained the registration.
 - (b) The company has not conducted any Non-Banking Financial or Housing Finance activities without a valid Certificate of Registration (CoR) from the Reserve Bank of India as per the Reserve Bank of India Act, 1934.
 - (c) In our opinion, the Company is not a Core Investment Company (CIC) Company. Therefore, the provisions of clause 3 (xvi)(c) of the Order are not applicable to the Company.
 - (d) In our opinion, there is no core investment company with in the group and accordingly reporting under clause 3(xvi)(d) of the order is not applicable.
- 17) Based upon the audit procedures performed and the information and explanations given by the management, the company has not incurred cash, losses in the financial year and in the immediately preceding financial year.
- 18) During the year there was no resignation of Statutory Auditor.

E-Mail:kjtassociates@gmail.com





CIVIL LANE ROAD, PALARIVATTOM, COCHIN -25

- 19) On the basis of financial ratios, ageing and expected dates of realisation of financial assets and payment of financial liabilities, other information accompanying the financial statements and our knowledge of the Board of Directors and Management plans and based on our examination of the evidence supporting the assumptions, nothing has come to our attention, which causes us to believe that any material uncertainty exists as on the date of audit report indicating that company is not capable of meeting its liabilities existing at the date of balance sheet as and when they fall due within a period of one year from the balance sheet date. We, however, state that this is not an assurance as to the future viability of the company. We further state that our reporting is based on the facts up to the date of the audit report and we neither give any guarantee nor any assurance that all liabilities falling due within a period of one year from the balance sheet date will get discharged by the company and when they fall due.
- 20)(a)There are no unspent amount towards Corporate Social responsibility (CSR) on other than ongoing projects requiring a transfer to a Fund specified in Schedule VII to the Companies Act in compliance with second proviso to sub section (5) of section 135 of the said Act. Accordingly, reporting under clause 3(xx)(a) of the Order is not applicable for the year.

(b) There are no unspent amount on ongoing projects which requires to be transferred to special account in compliance with 135(6) of the Companies Act. Accordingly, reporting under clause 3(xx)(b) of the order is not applicable for the year.

For R.B Jain and Associates,

Chartered Accountants

(FRN: 103951W)

K.J Thomas BSc, FCA

Partner (M.No.019454)

UDIN: 22019454 AMHBN 05587

Palarivattom,

23-05-2022.



CIVIL LANE ROAD, PALARIVATTOM, COCHIN -25

"Annexure B" to the Independent Auditor's Report of even date on the Financial Statement of KLM Axiva Finvest Limited

Report on the Internal Financial Controls under Clause (i) of Sub-section 3 of Section 143 of the Companies Act, 2013 ("the Act")

We have audited the internal financial controls over financial reporting of KLM Axiva Finvest Limited ("the Company") as of March 31, 2022 in conjunction with our audit of the financial statement of the Company for the year ended on that date.

Management's Responsibility for Internal Financial Controls

The Company's management is responsible for establishing and maintaining internal financial controls based on the internal control over financial reporting criteria established by the Company considering the essential components of internal control stated in the Guidance Note on Audit of Internal Financial Controls Over Financial Reporting issued by the Institute of Chartered Accountants of India. These responsibilities include the design, implementation and maintenance of adequate internal financial controls that were operating effectively for ensuring the orderly and efficient conduct of its business, including adherence to Company's policies, the safeguarding of its assets, the prevention and detection of frauds and errors, the accuracy and completeness of the accounting records, and the timely preparation of reliable financial information, as required under the Companies Act, 2013.

Auditors' Responsibility

Our responsibility is to express an opinion on the Company's internal financial controls over financial reporting based on our audit. We conducted our audit in accordance with the Guidance Note on Audit of Internal Financial Controls Over Financial Reporting (the "Guidance Note") and the Standards on Auditing, issued by ICAI and deemed to be prescribed under section 143(10) of the Companies Act, 2013, to the extent applicable to an audit of internal financial controls, both applicable to an audit of Internal Financial Controls and, both issued by the Institute of Chartered Accountants of India. Those Standards and the Guidance Note require that we comply with ethical requirements and plan and perform the audit to obtain reasonable assurance about whether adequate internal financial controls over financial reporting was established and maintained and if such controls operated effectively in all material respects.

E-Mail:kjtassociates@gmail.com



CIVIL LANE ROAD, PALARIVATTOM, COCHIN -25

Our audit involves performing procedures to obtain audit evidence about the adequacy of the internal financial controls system over financial reporting and their operating effectiveness. Our audit of internal financial controls over financial reporting included obtaining an understanding of internal financial controls over financial reporting, assessing the risk that a material weakness exists, and testing and evaluating the design and operating effectiveness of internal control based on the assessed risk. The procedures selected depend on the auditor's judgment, including the assessment of the risks of material misstatement of the financial statements, whether due to fraud or error.

We believe that the audit evidence we have obtained is sufficient and appropriate to provide a basis for our audit opinion on the Company's internal financial controls system over financial reporting.

Meaning of Internal Financial Controls Over Financial Reporting

A Company's internal financial control over financial reporting is a process designed to provide reasonable assurance regarding the reliability of financial reporting and the preparation of financial statements for external purposes in accordance with generally accepted accounting principles. A Company's internal financial control over financial reporting includes those policies and procedures that (1) pertain to the maintenance of records that, in reasonable detail, accurately and fairly reflect the transactions and dispositions of the assets of the company; (2) provide reasonable assurance that transactions are recorded as necessary to permit preparation of financial statements in accordance with generally accepted accounting principles, and that receipts and expenditures of the company are being made only in accordance with authorisations of management and directors of the company; and (3) provide reasonable assurance regarding prevention or timely detection of unauthorised acquisition, use, or disposition of the company's assets that could have a material effect on the financial statements.

Inherent Limitations of Internal Financial Controls Over Financial Reporting

Because of the inherent limitations of internal financial controls over financial reporting, including the possibility of collusion or improper management override of controls, material misstatements due to error or fraud may occur and not be detected. Also, projections of any evaluation of the internal financial controls over financial reporting to future periods are subject to the risk that the internal financial control over financial reporting may become inadequate because of changes in conditions, or that the degree of compliance with the policies or procedures may deteriorate.

E-Mail:kjtassociates@gmail.com



CIVIL LANE ROAD, PALARIVATTOM, COCHIN -25

Opinion

In our opinion, the Company has, in all material respects, an adequate internal financial controls system over financial reporting and such internal financial controls over financial reporting were operating effectively as at March 31, 2022, based on the internal control over financial reporting criteria established by the Company considering the essential components of internal control stated in the Guidance Note on Audit of Internal Financial Controls Over Financial Reporting issued by the Institute of Chartered Accountants of India.

For R.B Jain and Associates,

Chartered Accountants

(FRN 103951W)

K.J Thomas, BSc, FCA

Partner (M.No.019454)

UDIN: 22019454 AMHBNO5587

Palarivattom, 23-05-2022.

Balance Sheet as at March 31, 2022

S1. No.	Particulars	Note No.	As at March 31, 2022	As at March 31, 2021
	ASSETS			
		- 1		
1	Financial Assets			212 112 959
	Cash and Cash Equivalents	6	3,173,944,267	313,113,858
(a) (b)	Bank Balance Other than (a) above	7	67,850,000	150,000
375.50	Loans & Advances	8	10,580,030,470	7,329,707,005
(c) (d)	Investments	9	: # 0	24,770,000
(e)	Other Financial Assets	10	96,980,545	61,788,179
2	Non-Financial Assets		75 204 AFF	43,883,299
(a)	Current Tax Assets (Net)	11	77,304,475	46,383,569
(b)	Deferred Tax Assets (Net)	12	35,264,034	328,707,771
(c)	Property, Plant and Equipment	13	557,735,114	5,432,438
(d)	Other Intangible Assets	14	4,207,129	84,482,833
(e)	Other Non-Financial Assets	15	128,522,604	\$200.240,2500 miles
	TOTAL		14,721,838,638	8,238,418,952
	LIABILITIES AND EQUITY			
1	Financial Liabilities			
(a)	Payables			
(b)	Debt Securities	16	6,641,139,387	2,539,640,931
(c)	Borrowings (Other than Debt Securities)	17	636,967,066	102,039,091
(d)	Subordinated Liablities	18	5,333,154,000	4,250,788,000
(e)	Other Financial liabilities	19	486,365,773	339,742,787
2	Non-Financial Liabilities			31,848,99
(a)	Current Tax Liabilities (Net)	20	48,884,435	11,384,90
(b)	Other Non-Financial Liabilities	21	7,203,322	11,304,30
3	EQUITY		1,148,751,280	679,282,28
(a)	Equity Share Capital	22	419,373,374	283,691,96
(b)		23	419,3/3,3/4	
	TOTAL		14,721,838,638	8,238,418,95

See accompanying notes forming part of the financial statements

As per our report of even date attached

For R.B Jain and Associates.,

Chartered Accountants

(FRN: 103951W)

K.J Thomas, BSc, FCA Partner (M. No. 019454)

UDIN: 22019454AMHBNO5587

Place:Palarivattom Date: 23-05-2022 For and on behalf of the Board of Directors

Shibu Thekkumpurathu Varghese

Whole-time Director (DIN: 02079917)

Biji Shibu

Director (DIN: 06484566)

Manoj Raveendran Nair

Chief Executive Officer

Thanish Dalee

Chief Financial Officer

Srikanth G. Menon

Company Secretary

Statement of Profit and Loss for the Period ended March 31, 2022

	Particulars	Note No.	Year ended March 31, 2022	Year ended March 31, 2021
I	Revenue From Operations Interest Income	24	1,794,343,418	1,237,615,874
II	Other Income	25	64,782,924	27,504,600
m	Total income (I+II)		1,859,126,342	1,265,120,474
	EXPENSES Finance Costs Impairment on Financial Instruments Employee benefits expenses Depreciation, amortization and impairment Other expenses	26 27 28 29 30	1,045,039,707 6,336,969 296,039,394 52,212,487 285,659,385	730,405,267 -13,850,403 187,823,938 39,518,772 210,962,022
IV	Total expenses		1,685,287,942	1,154,859,596
V VI	Profit/(Loss) before Tax (III-IV) Tax Expense: 1. Current Tax 2. Deferred Tax 3. Tax relating to prior years paid on settlement	31	173,838,401 48884434.7 11,119,536	110,260,878 31,848,995 562,671 7,265,499
VII	Profit /(Loss) for the Period (V-VI)		113,834,430	70,583,71
	I Other Comprehensive Income		113,834,430	70,583,71
IX X	F W 61	32	2.10	

See accompanying notes forming part of the financial statements

As per our report of even date attached

For R.B Jain and Associates.,

Chartered Accountants

(FRN: 103951W

K.J Thomas, BSc, FCA Partner (M. No. 019454)

UDIN: 22019454AMHBN0558T

Place:Palarivattom Date: 23-05-2022

For and on behalf of the Board of Directors

Shibu Thekkumpurathu Varghese Whole-time Director (DIN: 02079917)

Biji Shibu

Director (DIN: 06484566)

Manoj Raveendran Nair Chief Executive Officer

Thanish Dalee Chief Financial Officer

Srikanth G. Menon

Company Secretary

Cash Flow Statement for the year ended March 31, 2022	For the year ended March 31,	For the year ended March 31,
PARTICULARS	2022	2021
. CASH FLOW FROM OPERATING ACTIVITIES :		
Net profit Before Taxation	173,838,401	110,260,878
Adjustments for:		20 518 552
Depreciation and Amortisation	52,212,487	39,518,772
Finance costs	1,045,011,723	730,390,383
Interest on income tax	27,984	14,884
Impairment on financial instruments	6,336,969	(13,850,403)
Operating Profit before Working Capital Changes	1,277,427,563	866,334,514
(Increase)/Decrease in Loans & Advances -Financial Assets	(3,256,660,434)	(2,337,557,256)
(Increase)/Decrease in Other Financial Assets	(35,192,366)	(15,357,065)
(Increase)/Decrease in Other non Financial Assets	(44,039,771)	(2,789,499)
Increase/(Decrease) in Other Financial Liabilities	146,622,986	152,170,935
Increase/(Decrease) in Other Non financial Liabilities	(4,181,581)	8,534,680
Cash from operations	(1,916,023,603)	(1,328,663,691)
Net income tax paid	(65,270,171)	(57,628,083)
Net Cash From Operating Activities	(1,981,293,774)	(1,386,291,774)
B. CASH FLOW FROM INVESTING ACTIVITIES:		
Capital Expenditure	(327,692,210)	(73,251,778)
Purchase of investments	24,770,000	
Bank balances not considered as cash and cash equivalents	(67,700,000)	10,000,000
Net Cash From Investing Activities	(370,622,210)	(63,251,778
C. CASH FLOW FROM FINANCING ACTIVITIES:		
Proceeds from issuance of equity shares	469,469,000	148,000,000
Share Premium on issue of equity shares	123,867,250	37,000,000
Proceeds from issue of Debentures	4,101,498,457	798,660,028
Proceeds from issue of Subordinate debts	1,082,366,000	1,200,452,000
(Repayment)/ Increase in long-term borrowings	534,927,975	262,452
Dividend Paid	(54,342,582)	(53,128,228
Finance cost	(1,045,039,707)	(730,405,267
Net Cash From Financing Activities	5,212,746,392	1,400,840,986
NET INCREASE/DECREASE IN CASH AND CASH EQUIVALENTS (A+B+C)	2,860,830,409	(48,702,566
OPENING CASH AND CASH EQUIVALENTS	313,113,858	361,816,424
CLOSING CASH AND CASH EQUIVALENTS	3,173,944,266	313,113,858
As per our report of even date attached	For and on behalf of the Board o	f Directors

For R.B Jain and Associates.,

Chartered Accountants

(FRN: 103951W)

K.J Thomas, BSc, FCA Partner (M. No. 019454)

UDIN: 22019454AMHBN05587

Place:Palarivattom Date: 23-05-2022

Shibu Thekkumpurathu Varghese Whole-time Director (DIN: 02079917)

Biji Shibu

Director (DIN: 06484566)

Manoj Raveendran Nair

Chief Executive Officer

Thanish Dalee

Chief Financial Officer

Srikanth G. Menon

Company Secretary

Hyderabad

Statement of changes in Equity for the year ended March 31, 2022

A. Equity Share Capital

Equity Shares of '10 each issued, subscribed and fully paid

Particulars

As at March 31, 2021
Issued during the year

As at March 31, 2022

469,469,000

46,946,900

Nos. 67,928,228

Amount 679,282,280

B. Other Equity			Re	Reserves and Surplus					
Particulars	Statutory Reserve	Securities	Debenture Redemption	General Reserve	Retained Earnings	Revaluation Reserve	Specific Reserve	Other comprehensive Income	Total
			Keserve	000 000	0 006 051	109.856.310	1	ĸ	283,691,966
As at March 31, 2021	48,383,843	116,017,562		408,000	(54,342,582)		ľ	1	-54,342,582
Dividends Transfer to/from Retained Earnings	22,766,886	î	i i	* *	(22,766,886)	* 1	8,133,136	. 3	¥
Specific Purpose	1		ÿ				.1	67	123,867,250
Securities premium received during the year	ı	123,867,250		1 1	i i	-47,677,690	A lass	,	47,677,690
Net impact of assets revalued during the year	K 1	1 3		0	113,834,430		0 122 126		419,373,374
Profit for the year (net of taxes)	71,150,729	239,884,812	ı	408,000	37,618,077	62,178,620		^ ^	
As at March 31, 2022		For and on behalf	For and on behalf of the Board of Directors	irectors	4		C	7	Z

As per our report of even date attached

For R.B Jain and Associates., Chartered Accountants

(FRN: 103951W)

Partner (M. No. 019454)
UDIN; 220194-54AMHBNO5584
Place:Palarivatrom
Date: 23-05-2022

K.J Thomas, BSc, FCA

Chief Executive Officer

Manoj Raveendran Nair

Srikanth G. Menon Company Secretary

Biji Shibu Director (DIN: 06484566)

> Shibu Thekkumpurathu Varghese Whole-time Director (DIN: 02079917)

Thanish Dalee
Chief Financial Officer

1. CORPORATE INFORMATION

KLM Axiva Finvest Limited, (the Company), is a Public limited company, incorporated on 28 April 1997. The Company was registered with the Reserve Bank of India (RBI) under section 45-IA of the Reserve Bank of India Act, 1934 and primarily engaged in lending and related activities. The Company has received the certificate of registration 09.00006 on 13th December, 1997 enabling the Company to carry on business as Non-Banking Financial Company.

The Company offers broad suite of lending and other financial products such as gold loan, mortgage loan, loan against securities, micro finance loans etc.

The registered office of the Company is at Door No. 3-3-408/1, First Floor, RTC Colony, Opposite SBI Bank, LB Nagar, Mansoorabad, Hyderabad, Rangareddi, Telangana – 500074.

2. BASIS OF PREPARATION AND PRESENTATION

The financial statements of the company have been prepared in accordance with Indian Accounting Standards (Ind AS) notified under the Companies (Indian Accounting Standards) Rules, 2015 (as amended from time to time). The financial statements have been prepared under the historical cost convention, as modified by the application of fair value measurements required or allowed by relevant Accounting Standards. Accounting policies have been consistently applied to all periods presented, unless otherwise stated.

The above financial statements have been prepared in accordance with the Indian Accounting Standards prescribed read with relevant rules issued there under and other accounting principles generally accepted in India mainly considering the Master Directions issued by the Reserve Bank of India ('RBI') as applicable to Non-Banking Financial Company - Systemically Important Non-Deposit taking Company.

The preparation of financial statements requires the use of certain critical accounting estimates and assumptions that affect the reported amounts of assets, liabilities, revenues and expenses and the disclosed amount of contingent liabilities. Areas involving a higher degree of judgement or complexity, or areas where assumptions are significant to the Company are discussed in Note 5 - Significant accounting judgements, estimates and assumptions.

Consolidation of financial statement is not applicable to the company as KMLM Financial Services Limited the wholly owned subsidiary of KLM Axiva Finvest Limited pursuant to Extra Ordinary General Meeting resolution dated 25th January 2022 initiated the voluntary winding up procedure and appointed Mr. P D Vincent as the official liquidator of the company who manage the accounts and affairs of the company there after. National Company Law Tribunal passed the winding up order on 5th May 2022 (Order No: CP(IB) /28/KOB/2022, Under Section 59 of the Insolvency and Bankruptcy Code 2016)

The financial statements are presented in Indian Rupees (INR).

PRESENTATION OF FINANCIAL STATEMENT

The financial statements of the Company are presented as per Schedule III (Division III) of the Companies Act, 2013 applicable to NBFCs, as notified by the Ministry of Corporate Affairs (MCA). Financial assets and financial liabilities are generally reported on a gross basis except when, there is an unconditional legally enforceable right to offset the recognised amounts without being contingent on a future event and the parties intend to settle on a net basis.



STATEMENT OF COMPLIANCE

These separate financial statements of the Company have been prepared in accordance with Indian Accounting Standards as per the Companies (Indian Accounting Standards) Rules, 2015 as amended and notified under Section 133 of the Companies Act, 2013 and the generally accepted accounting principles as referred to above.

3. IMPACT OF COVID-19

The COVID-19 outbreak is on-going and the actual extent of its impact on the economy globally in general and in India, in particular remains uncertain. The outbreak has contributed to a significant decline and volatility in the global and Indian financial markets and slowdown in the economic activities. The Reserve Bank of India (RBI) has issued guidelines relating to COVID-19 Regulatory Package dated March 27, 2020, April 17, 2020 and May 23, 2020 and in accordance therewith, the Company has offered an optional moratorium of six months on the payment of all principal instalments and/or interest, as applicable, for the loans disbursed up to covid period and during the year 2020. For all such accounts where the moratorium is granted, the asset classification shall remain stand still during the moratorium period.

Further, the Company has, based on current available information and based on the policy approved by the board, determined the prudential estimate of provision for impairment of financial asset as at March 31, 2020. Based on the current indicators of future economic conditions, the Company considers this provision to be adequate.

4. SIGNIFICANT ACCOUNTING POLICIES

4.1. Financial Instruments

(I) Financial Assets

a) Initial recognition

All financial assets are recognised initially at fair value. In case of financial assets which are not recorded at fair value through profit or loss, transaction costs that are directly attributable to the acquisition or issue of the financial assets, are adjusted to the fair value on initial recognition.

b) Subsequent measurement

The Company classifies its financial assets into the following measurement categories depending on the contractual terms of the financial assets' cash flows and the Company's business model for managing financial assets:

- a. Financial assets measured at amortised cost- A financial asset is measured at Amortised Cost if it is held within a business model whose objective is to hold the asset in order to collect contractual cash flows and the contractual terms of the Financial Asset give rise on specified dates to cash flows that are solely payments of principal and interest on the principal amount outstanding.
- b. Financial assets measured at fair value through other comprehensive income (FVOCI) - A financial asset is measured at FVOCI if it is held within a business model whose objective is achieved by both collecting contractual cash flows and selling financial assets and contractual terms of financial asset give rise on specified dates to cash flows that are solely payments of principal and interest on the principal amount outstanding.
- c. Financial assets measured at fair value through profit or loss (FVTPL) A financial asset which is not classified in any of the above categories is measured at FVTPL.

c) Investment in Subsidiary

The company does not have any investment in subsidiaries as on 31st March 2022. An income of Rs. 15,25,924 received on 30th March 2022 from Profit on sale of investment in a subsidiary which was subsequently wounded up has been considered in preparation of company's financials.

d) Other Equity Investments

All other equity investments are measured at fair value, with value changes recognised in Statement of Profit and Loss, except for those equity investments for which the Company has elected to present the changes in fair value through other comprehensive income (FVOCI).

(II) Financial Liabilities

a) Initial recognition

All financial liabilities are recognized initially at fair value and, in the case of borrowings and payables, net of directly attributable transaction costs. The company's financial liabilities include trade and other payables, non-convertible debentures, loans and borrowings including bank overdrafts.

b) Subsequent measurement

Financial liabilities are subsequently carried at amortized cost using the effective interest method.

4.2. Derecognition of financial assets and liabilities

(I) Financial Assets

The Company derecognizes a financial asset when the contractual cash flows from the asset expire or it transfers its rights to receive contractual cash flows from the financial asset in a transaction in which substantially all the risks and rewards of ownership are transferred. Any interest in transferred financial assets that is created or retained by the Company is recognized as a separate asset or liability.

(II) Financial Liability

A financial liability is derecognised when the obligation under the liability is discharged, cancelled or expires. Where an existing financial liability is replaced by another from the same lender on substantially different terms, or the terms of an existing liability are substantially modified, such an exchange or modification is treated as de-recognition of the original liability and the recognition of a new liability. The difference between the carrying value of the original financial liability and the consideration paid is recognised in profit or loss.

4.3. Impairment of financial assets

I. Overview of the Expected Credit Loss (ECL) model

The Company recognises impairment allowance for expected credit loss on financial assets held at amortised cost. The Company recognises loss allowances (provisions) for expected credit losses on its financial assets (including non-fund exposures) that are measured at amortised costs or at fair value through other comprehensive income account.

The ECL provision is based on the credit losses expected to arise over the life of the asset (the lifetime expected credit loss), unless there has been no significant increase in credit risk since

origination, in which case, the allowance is based on the 12 months' expected credit loss. The 12-month ECL is the portion of the lifetime ECL that represent the ECLs that result from default events on financial assets that are possible within 12 months after the reporting date.

The Company performs an assessment, at the end of each reporting period, of whether a financial instrument's credit risk has increased significantly since initial recognition, by considering the change in the risk of default occurring over the remaining life of the financial instrument.

The Company applies a three-stage approach to measuring expected credit losses (ECLs).

Stage 1: 12-months ECL

For financial assets where there has not been a significant increase in credit risk since initial recognition and that are not credit impaired upon origination, the portion of the lifetime ECL associated with the probability of default events occurring within the next 12 months is recognised.

Stage 2: Lifetime ECL - not credit impaired

For financial assets where there has been a significant increase in credit risk since initial recognition but are not credit impaired, a lifetime ECL (i.e. reflecting the remaining life time of the financial asset) is recognised.

Stage 3: Lifetime ECL - credit impaired

Financial assets are assessed as credit impaired when one or more events that have a detrimental impact on the estimated future cash flows of that asset have occurred. For financial assets that have become credit impaired, a lifetime ECL is recognised and interest revenue is calculated by applying the effective interest rate to the amortised cost (net of provision) rather than the gross carrying amount.

The Company has identified a zero bucket for financial assets that are not overdue.

II. Estimation of Expected Credit Loss

The Company has calculated ECL using three main components: a probability of default (PD), a loss given default (LGD) and the exposure at default (EAD). ECL is calculated by multiplying the PD, LGD and EAD and adjusted for time value of money using a rate which is a reasonable approximation of EIR.

Probability of Default (PD) - The Probability of Default is an estimate of the likelihood of default over a given time horizon. The Company uses historical information where available to determine PD.

Exposure at Default (EAD) - The Exposure at Default is an estimate of the exposure at a future default date, considering expected changes in the exposure after the reporting date, whether scheduled by contract or otherwise, expected draw downs on committed facilities.

Loss Given Default (LGD) – The Loss Given Default is an estimate of the loss arising in the case where a default occurs at a given time. It is based on the difference between the contractual cash flows due and those that the lender would expect to receive, including from the realisation of any collateral.

4.4. Offsetting of financial instruments

Financial assets and financial liabilities are generally reported gross in the balance sheet. Financial assets and financial liabilities are offset and the net amount is reported in the Balance Sheet only if there is an enforceable legal right to offset the recognised amounts with an intention to settle on a net basis or to realise the assets and settle the liabilities simultaneously.

4.5. Cash and cash equivalents

Cash and cash equivalents include cash on hand and other short term, highly liquid investments with original maturities of three months or less that are readily convertible to known amounts of cash and which are subject to an insignificant risk of changes in value.

For the purpose of the statement of cash flows, cash and cash equivalents consist of cash and short-term deposits, as defined above.

4.6. Property, Plant and Equipment

Items of property, plant and equipment are measured at cost less accumulated depreciation and accumulated impairment losses, if any. The cost of an item of property, plant and equipment comprises the cost of materials and direct labour, any other costs directly attributable to bringing the item to working condition for its intended use, and estimated costs of dismantling and removing the item and restoring the site on which it is located.

If significant parts of an item of property, plant and equipment have different useful lives, then they are accounted for as separate items (major components) of property, plant and equipment.

Advances paid towards the acquisition of fixed assets, outstanding at each reporting date are shown under other non-financial assets. The cost of property, plant and equipment not ready for its intended use at each reporting date are disclosed as capital work-in-progress.

Subsequent expenditure is capitalised only if it is probable that the future economic benefits associated with the expenditure will flow to the Company.

Property plant and equipment is derecognised on disposal or when no future economic benefits are expected from its use. Any gain or loss arising on de-recognition of the asset (calculated as the difference between the net disposal proceeds and the carrying amount of the asset) is recognised in other income /expense in the statement of profit and loss in the year the asset is derecognised. The date of disposal of an item of property, plant and equipment is the date the recipient obtains control of that item in accordance with the requirements for determining when a performance obligation is satisfied in Ind AS 115.

4.7. Intangible assets

Intangible assets acquired separately are measured on initial recognition at cost. The cost of an intangible asset comprises its purchase price including import duties and non-refundable purchase taxes, after deducting trade discounts and rebates, any directly attributable cost of bringing the item to its working condition for its intended use. Following initial recognition, intangible assets are carried at cost less accumulated amortization and accumulated impairment losses, if any. Intangible assets are amortized on a straight line basis over the estimated useful economic life.

Gains or losses from de-recognition of intangible assets are measured as the difference between the net disposal proceeds and the carrying amount of the asset are recognised in the Statement of Profit or Loss when the asset is derecognised.

4.8. Depreciation and Amortisation

Depreciation is calculated on cost of items of property, plant and equipment less their estimated residual values over their estimated useful lives using the written down value method. Freehold land is not depreciated.

ATERED A

Notes to the Financial Statements for the year ended March 31, 2022

The estimated useful lives of items of property, plant and equipment for the current period are as follows:

AssetUseful lifeBuilding30-60YearsComputers and servers3-6 YearsOffice equipment5 YearsFurniture and fixtures10 YearsVehicles8-10 Years

* Depreciation on additions (disposals) is provided on a pro-rata basis i.e. from (upto) the date on which asset is ready for use (disposed of).

Intangible Assets are amortised on a Straight Line basis over the estimated useful economic life. Computer Software which is not an integral part of the related hardware is classified as an intangible asset, and amortised over a period of five years, being its estimated useful life.

4.9. Impairment of non-financial assets

At Balance Sheet date, an assessment is done to determine whether there is any indication of impairment in the carrying amount of the Company's assets. If any such indication exists, the asset's recoverable amount is estimated. An impairment loss is recognised whenever the carrying amount of an asset exceeds its recoverable amount.

An assessment is also done at each Balance Sheet date whether there is any indication that an impairment loss recognised for an asset in prior accounting periods may no longer exist or may have decreased. If any such indication exists, the asset's recoverable amount is estimated. The carrying amount of the fixed asset is increased to the revised estimate of its recoverable amount but so that the increased carrying amount does not exceed the carrying amount that would have been determined had no impairment loss been recognised for the asset in prior years. A reversal of impairment loss is recognised in the Statement of Profit and Loss for the year.

After recognition of impairment loss or reversal of impairment loss as applicable, the depreciation charge for the fixed asset is adjusted in future periods to allocate the asset's revised carrying amount, less its residual value (if any), on written down value basis over its remaining useful life.

4.10. Revenue recognition

Revenue is recognized to the extent that it is probable that the economic benefits will flow to the Company and the revenue can be reliably measured. The following specific recognition criteria must also be met before revenue is recognised.

(I) Interest Income

The Company recognises Interest income by applying the effective interest rate (EIR) to the gross carrying amount of a financial asset except for purchased or originated credit-impaired financial assets and other credit-impaired financial assets. For purchased or originated credit-impaired financial assets, the Company applies the

credit-adjusted effective interest rate to the amortised cost of the financial asset from initial recognition. Such interests, where instalments are overdue in respect of non-performing assets are recognised on realization basis.

The EIR in case of a financial asset is computed

a) As the rate that exactly discounts estimated future cash receipts through the expected life of the financial asset to the gross carrying amount of a financial asset.

b) By considering all the contractual terms of the financial instrument in estimating the cash flows

Notes to the Financial Statements for the year ended March 31, 2022

c) Including all fees received between parties to the contract that are an integral part of the effective interest rate, transaction costs, and all other premiums or discounts.

Interest income on all trading assets and financial assets required to be measured at FVTPL is recognised using the contractual interest rate as net gain on fair value changes.

Other Income: In respect of the other heads of income, the Company accounts the same on accrual basis.

(II) Recognition of revenue from sale of goods or services

Revenue (other than for Financial Instruments within the scope of Ind AS 109) is measured at an amount that reflects the considerations, to which an entity expects to be entitled in exchange for transferring goods or services to customer, excluding amounts collected on behalf of third parties. The Company recognises revenue from contracts with customers based on a five-step model as set out in Ind AS 115:

Step 1: Identify contract(s) with a customer: A contract is defined as an agreement between two or more parties that creates enforceable rights and obligations and sets out the criteria for every contract that must be met.

Step 2: Identify performance obligations in the contract: A performance obligation is a promise in a contract with a customer to transfer a good or service to the customer.

Step 3: Determine the transaction price: The transaction price is the amount of consideration to which the Company expects to be entitled in exchange for transferring promised goods or services to a customer, excluding amounts collected on behalf of third parties.

Step 4: Allocate the transaction price to the performance obligations in the contract: For a contract that has more than one performance obligation, the Company allocates the transaction price to each performance obligation in an amount that depicts the amount of consideration to which the Company expects to be entitled in exchange for satisfying each performance obligation.

Step 5: Recognise revenue when (or as) the Company satisfies a performance obligation

Processing fee which is not form part of effective interest rate has been recognised as and when it is accrued.

(III) Dividend Income

Dividend income is recognised when the Company's right to receive the payment is established. This is established when it is probable that the economic benefits associated with the dividend will flow to the entity and the amount of the dividend can be measured reliably.

4.11. Finance cost

Finance costs represents Interest expense recognised by applying the Effective Interest Rate (EIR) to the gross carrying amount of financial liabilities other than financial liabilities classified as FVTPL.

The EIR in case of a financial liability is computed

- a) As the rate that exactly discounts estimated future cash payments through the expected life of the financial liability to the gross carrying amount of the amortised cost of a financial liability.
- b) By considering all the contractual terms of the financial instrument in estimating the cash flows
- c) Including all fees paid between parties to the contract that are an integral part of the effective interest rate, transaction costs, and all other premiums or discounts.

Interest expense includes issue costs that are initially recognised as part of the carrying value of the financial liability and amortised over the expected life using the effective interest method. These include fees and commissions payable to advisers and other expenses such as external legal costs, Rating Fee etc, provided these are incremental costs that are directly related to the issue of a financial liability.

4.12. Employee Benefits

Short Term Employee Benefits: All employee benefits payable wholly within twelve months of rendering the service are classified as short term employee benefits and they are recognized in the period in which the employee renders the related service. The Company recognizes the undiscounted amount of short-term employee benefits expected to be paid in exchange for services rendered as a liability (accrued expense)

Defined Contribution Plan

Eligible employees of the Company receive benefits from provident fund, which is a defined contribution plan. Both the eligible employees and the Company make monthly contributions to the Government administered provident fund scheme equal to a specified percentage of the eligible employee's salary. Amounts collected under the provident fund plan are deposited with in a government administered provident fund.

The Company's contribution to employee state insurance scheme is considered as defined contribution plans and is charged as an expense in the Statement of Profit and Loss based on the amount of contribution required to be made and when services are rendered by the employees.

The Company has not made any provision for gratuity payable during the year in accordance with IND AS. However, the company has created a specific reserve of Rs. 81,33,136 during the year.

4.13.Income taxes

Income tax comprises current and deferred income tax.

Current income tax for current year and prior periods is recognised at the amount expected to be paid or recovered from the tax authorities, using the tax rates and laws that have been enacted or substantively enacted by the balance sheet date.

Current income tax relating to items recognised outside profit or loss is recognised outside profit or loss i.e., either in other comprehensive income or in equity. Current tax items are recognised in correlation to the underlying transaction either in other comprehensive income or directly in equity. Management periodically evaluates positions taken in the tax returns with respect to situations in which applicable tax regulations are subject to interpretation and establishes provisions where appropriate.

Deferred income tax assets and liabilities are recognised for all temporary differences arising between the tax bases of assets and liabilities and their carrying amounts in the financial statements.

Deferred tax assets are reviewed at each reporting date and are reduced to the extent that it is no longer probable that the related tax benefit will be realised.

Deferred income tax assets and liabilities are measured using the tax rates and laws that have been enacted or substantively enacted by the balance sheet date and are expected to apply to taxable income in the years in which those temporary differences are expected to be recovered or settled. The effect of changes in tax rates on deferred income tax assets and liabilities is recognised as income or expense in the period that includes the enactment or substantive enactment date. A deferred income tax asset is recognised to the extent it is probable that future taxable income will be available against which the deductible temporary timing differences and tax losses can be utilised. The Company offsets income tax assets and liabilities, where it has a legally enforceable

Notes to the Financial Statements for the year ended March 31, 2022

right to set off the recognised amounts and where it intends either to settle on a net basis, or to realise the asset and settle the liability simultaneously.

4.14. Earnings per share

The Company reports basic and diluted earnings per share in accordance with Ind AS 33 on Earnings per share. Basic EPS is calculated by dividing the net profit or loss for the year attributable to equity shareholders (after attributable taxes) by the weighted average number of equities shares outstanding during the year.

For the purpose of calculating diluted earnings per share, the net profit or loss for the year attributable to equity shareholders and the weighted average number of shares outstanding during the year are adjusted for the effects of all dilutive potential equity shares. Dilutive potential equity shares are deemed converted as of the beginning of the period, unless they have been issued at a later date. In computing the dilutive earnings per share, only potential equity shares that are dilutive and that either reduces the earnings per share or increases loss per share are included.

4.15.Provisions

Provisions are recognised when there is a present obligation as a result of a past event, it is probable that an outflow of resources embodying economic benefits will be required to settle the obligation and there is a reliable estimate of the amount of the obligation.

When the effect of the time value of money is material, the enterprise determines the level of provision by discounting the expected cash flows at a pre-tax rate reflecting the current rates specific to the liability. The expense relating to any provision is presented in the statement of profit and loss net of any reimbursement.

4.16.Contingent liabilities

A contingent liability is a possible obligation that arises from past events whose existence will be confirmed by the occurrence or non-occurrence of one or more uncertain future events beyond the control of the Company or a present obligation that is not recognized because it is not probable that an outflow of resources will be required to settle the obligation. A contingent liability also arises in extremely rare cases where there is a liability that cannot be recognized because it cannot be measured reliably. The Company does not recognize a contingent liability but discloses its existence in the financial statements.

4.17.Cash flow statement

Cash flows are reported using the indirect method, whereby profit before tax is adjusted for the effects of transactions of a non-cash nature and any deferrals or accruals of past or future cash receipts or payments. The cash flows from regular revenue generating, investing and financing activities of the Company are segregated.

4.18.Segment Reporting

The Company is engaged in the business segment of Financing, whose operating results are regularly reviewed by the Board of Directors, which has been identified as being the chief operating decision maker, to make decisions about resources to be allocated and to assess its performance, and for which discrete financial information is available. The Company has concluded that the business of lending finance is the only reportable segment.



4.19.Leases

With effect from April 1, 2019, the Company has applied Ind AS 116 'Leases' to all lease contracts existing on April 01, 2019 by adopting the modified retrospective approach. Accordingly, the comparative information is not required to be restated.

The Company evaluates each contract or arrangement, whether it qualifies as lease as defined under Ind AS 116. A contract is, or contains, a lease if the contract conveys the right to control the use of an identified asset.

The Company as a lessee

The Company has elected not to recognise right-of use assets and lease liabilities for short term leases that have a lease term of less than or equal to 12 months and leases with low value assets. The Company determines the lease term as the non-cancellable period of a lease, together with periods covered by an option to extend the lease, where the Company is reasonably certain to exercise that option.

The Company recognises the lease payments associated with these leases as an expense in Statement of Profit and Loss on a straight-line basis over the lease term or another systematic basis if that basis is more representative of the pattern of the lessee's benefit. The related cash flows are classified as operating activities.

Wherever the above exception permitted under Ind AS 116 is not applicable, the Company at the time of initial recognition:

- measures lease liability as present value of all lease payments discounted using the Company's
 incremental cost of borrowing and directly attributable costs. Subsequently, the lease liability is
 increased by interest on lease liability, reduced by lease payments made and remeasured to reflect
 any reassessment or lease modifications specified in Ind AS 116 'Leases', or to reflect revised fixed
 lease payments.
- measures 'Right-of-use assets' as present value of all lease payments discounted using the Company's incremental cost of borrowing and any initial direct costs. Subsequently, 'Right-of-use assets' is measured using cost model i.e., at cost less any accumulated depreciation (depreciated on straight line basis over the lease period) and any accumulated impairment losses adjusted for any remeasurement of the lease liability specified in Ind AS 116 'Leases'

5. SIGNIFICANT ACCOUNTING JUDGEMENTS, ESTIMATES AND ASSUMPTIONS

The preparation of financial statements in conformity with the Ind AS requires the management to make judgments, estimates and assumptions that affect the reported amounts of revenues, expenses, assets and liabilities and the accompanying disclosure and the disclosure of contingent liabilities, at the end of the reporting period. Estimates and underlying assumptions are reviewed on an on-going basis. Revisions to accounting estimates are recognised in the period in which the estimates are revised and future periods are affected. Although these estimates are based on the management's best knowledge of current events and actions, uncertainty about these assumptions and estimates could result in the outcomes requiring a material adjustment to the carrying amounts of assets or liabilities in future periods.

In particular, information about significant areas of estimation, uncertainty and critical judgments in applying accounting policies that have the most significant effect on the amounts recognized in the financial statements is included in the following notes:

5.1. Business Model Assessment

Classification and measurement of financial assets depends on the results of the SPPI and the business model test. The Company determines the business model at a level that reflects how

Notes to the Financial Statements for the year ended March 31, 2022

groups of financial assets are managed together to achieve a particular business objective. This assessment includes judgement reflecting all relevant evidence including how the performance of the assets is evaluated and their performance measured, the risks that affect the performance of the assets and how these are managed and how the managers of the assets are compensated. The Company monitors financial assets measured at amortised cost or fair value through other comprehensive income that are derecognised prior to their maturity to understand the reason for their disposal and whether the reasons are consistent with the objective of the business for which the asset was held. Monitoring is part of the Company's continuous assessment of whether the business model for which the remaining financial assets are held continues to be appropriate and if it is not appropriate whether there has been a change in business model and so a prospective change to the classification of those assets.

5.2. Fair value measurement

When the fair values of financial assets and financial liabilities recorded in the balance sheet cannot be measured based on quoted prices in active markets, their fair value is measured using various valuation techniques. The inputs to these models are taken from observable markets where possible, but where this is not feasible, a degree of judgment is required in establishing fair values. Judgments include considerations of inputs such as liquidity risk, credit risk and volatility. Changes in assumptions about these factors could affect the reported fair value of financial instruments.

5.3. Impairment of loans portfolio

The measurement of impairment losses across all categories of financial assets requires judgement, in particular, the estimation of the amount and timing of future cash flows and collateral values when determining impairment losses and the assessment of a significant increase in credit risk. These estimates are driven by a number of factors, changes in which can result in different levels of allowances.

It has been the Company's policy to regularly review its models in the context of actual loss experience and adjust when necessary.

5.4. Effective Interest Rate (EIR) method

The Company's EIR methodology recognises interest income using a rate of return that represents the best estimate of a constant rate of return over the expected behavioural life of loans given and recognises the effect of potentially different interest rates at various stages and other characteristics of the product life cycle (including prepayments and penalty interest and charges).

This estimation, by nature, requires an element of judgement regarding the expected behaviour and life-cycle of the instruments, probable fluctuations in collateral value as well as expected changes to India's base rate and other fee income/expense that are integral parts of the instrument.

5.5. Other estimates

These include contingent liabilities, useful lives of tangible and intangible assets etc.



Hyderabad

Notes on Financial Statements for the year ended march 31, 2022

Note 6 - Cash and Cash Equivalents

Particulars	As at March 31, 2022	As at March 31, 2021
(a) Cash on hand	112,401,385.74	48,424,347
(b) Balance with banks In current accounts In fixed deposits (with maturity of less than 3 months)	1,104,642,881.67 1,956,900,000.00	212,089,511 52,600,000
TOTAL	3,173,944,267	313,113,858

Note 7 - Bank Balance Other Than Above

Particulars	As at March 31, 2022	As at March 31, 2021
(a) Balance deposits with maturity more than 3 months (b) On Escrow Accounts	67,850,000.00	150,000
Unpaid Dividend account	-	*
TOTAL	67,850,000	150,000

		As at	March 31, 2022		
			At Fair Value		
Particulars	Amortised Cost	Through other Comprehensive Income	Through profit/loss	Designated at fair value through profit or loss	Total
Loans					
(A)	181				
Gold Loan	6,254,693,601	8	-	2	6,254,693,601
Business Loan	3,470,024,529	*	16	*	3,470,024,529
Personal Loan	119,726,898	5			119,726,898
Vehicle Loan	145,901	2	*	-	145,901
Microfinance Loan	885,080,021	~			885,080,021
Total (A) - Gross	10,729,670,950	=		-	10,729,670,950
Less: Impairment loss allowance	149,640,480	8	2	*	149,640,480
Total (A) - Net	10,580,030,470	-	-	-	10,580,030,470
(B) (i) Secured by tangible assets (ii) Covered by Bank/Government guarantees	9,844,590,929	4			9,844,590,929
(ii) Unsecured	885,080,021		5	*	885,080,021
Total (B) - Gross	10,729,670,950	-	-		10,729,670,950
Less: Impairment loss allowance	149,640,480	*	-	-	149,640,480
Total (B) - Net	10,580,030,470	; • 22		12	10,580,030,470
(C)	±1				
Loans in India		*			
(i) Public Sector				4:	(8)
(ii) Others	10,729,670,950	-			10,729,670,950
Total (C) - Gross	10,729,670,950		-	- 1	10,729,670,950
Less: Impairment loss allowance	149,640,480	-	=	-	149,640,480
Total (C) - Net	10,580,030,470		(*)		10,580,030,470



		As a	March 31, 2021		
			At Fair Value		SHIP TWIC
Particulars	Amortised Cost	Through other Comprehensive Income	Through profit/loss	Designated at fair value through profit or loss	Total
Loans				7	
(A)		September 1			
Gold Loan	3,787,122,458	100			3,787,122,458
Business Loan	2,883,344,438				2,883,344,438
Personal Loan	119,366,346				119,366,346
Vehicle Loan	165,440				165,440
Microfinance Loan	683,011,833				683,011,833
Total (A) - Gross	7,473,010,516	•			7,473,010,516
Less: Impairment loss allowance	143,303,511				143,303,511
Total (A) - Net	7,329,707,005	•	1-	-	7,329,707,005
(i) Secured by tangible assets (ii) Covered by Bank/Government	6,789,998,683				6,789,998,683
guarantees		340		- 1	
(ii) Unsecured	683,011,833			-	683,011,833
Total (B) - Gross	7,473,010,516		-		7,473,010,516
Less: Impairment loss allowance	143,303,511				143,303,511
Total (B) - Net	7,329,707,005		-	-	7,329,707,005
(C)					
Loans in India (i) Public Sector					
(ii) Others	7,473,010,516				7,473,010,516
Total (C) - Gross	7,473,010,516		-	•	7,473,010,516
Less: Impairment loss allowance	143,303,511	-	-		143,303,511
Total (C) - Net	7,329,707,005		-		7,329,707,005

Summary of ECL provisions

Particulars		F.Y. 202	1-22	
rarticulars	Stage 1	Stage 2	Stage 3	Total
Gold Loan	662,608	6,649,617	5,135,591	12,447,816
Business Loan	4,957	1,863,996	59,976,893	61,845,846
Personal Loan		-	36,822,189	36,822,189
Vehicle Loan			51,244	51,244
Microfinance Loan	668,895	385,275	37,419,216	38,473,386
Total Closing ECL provision	1,336,460	8,898,888	139,405,132	149,640,480



Hyderabad

Notes on Financial Statements for the year ended march 31, 2022

Summary of ECL provisions

		F.Y. 2020)-21	
Particulars	Stage 1	Stage 2	Stage 3	Total
Gold Loan Business Loan	21,563 1,631,707	119,255 560,671	5,171,902 102,479,636 17,904,952	5,312,721 104,672,015 17,904,952
Personal Loan Vehicle Loan	10.834	59,093	15,343,897	15,413,82
Microfinance Loan Total Closing ECL provision	1,664,104	739,019	140,900,388	143,303,51

Note 9 - Investment

Note 9 - Investments	THE WAY WAS A STATE OF THE STAT		As at March	31, 2021	
	- K-1	At Fair V	alue		
Particulars	Amortised Cost	Through other Comprehensive Income	Through profit/loss	Others	Total
(A) Equity instruments in subsidiaries (i) Wholly owned subsidiary (Unquoted)					
21,550 equity shares of Rs. 1,000/- each fully paid in KMLM Financial Services Limited				24,770,000	24,770,000
				24,770,000	24,770,000
Total (A) - Gross					
(i) Investments outside India			35X g	24,770,000	24,770,000
(ii) Investments in India	The second secon			24,770,000	24,770,000
Total (B) - Gross					
Less:Impairment loss allowance			*		
Total - Net			-	24,770,000	24,770,000



Hyderabad

Notes on Financial Statements for the year ended march 31, 2022

Note 10 - Other Financial Assets

Particulars	As at March 31, 2022	As at March 31, 2021
(a) Interest accrued on fixed deposits (b) Security Deposits (c) Other Receivables	2,925,493.00 92,283,947.18 1,771,105.00	666,552 61,121,627
TOTAL	96,980,545	61,788,179

Note 11 - Current Tax Assets (Net)

Particulars	As at March 31, 2022	As at March 31, 2021
Advance tax and tax deducted at source	77,304,474.78	43,883,299
TOTAL	77,304,475	43,883,299

Note 12 - Deterred Tax		
Deferred Tax Assets/(Liabilities)	As at March 31, 2022	As at March 31, 2021
Fixed Asset : Timing difference on account of depreciation and amortisation Impairment of financial instruments Amortisation of expenses & income under effective interest rate method	14,862,356 37,661,519 (17,259,842)	12,918,027 36,066,631 (2,601,088
Total	35,264,034	46,383,569
Net deferred tax asset	35,264,034	46,383,569

Note 15 - Other Non-Financial Assets

Particulars	As at March 31, 2022	As at March 31, 2021
(a) Balance with revenue Authorities GST receivable (b) Advances for land (c) Other Advances (d) Stock of Stationary	13,442,753.00 100,024,500.00 14,792,851.38 262,500.00	11,763,814 70,641,635 1,814,884 262,500
TOTAL	128,522,604	84,482,833

Note 16 - Debt Securities

Particulars	As at March 31, 2022	As at March 31, 2021
At Amortised Cost: (a) Secured Non-Convertible Debentures - Privately Placed (b) Secured Non-Convertible Debentures - Public Issue	76,820,000.00 6,564,319,387	113,880,000 2,425,760,931
Total (A)	6,641,139,387	2,539,640,931
Borrowings in India Borrowings outside India	6,641,139,387	2,539,640,931
TOTAL	6,641,139,387	2,539,640,931

Nature of Security:

Secured by way of first ranking pari passu charge on all movable assets and fixed assets, including book debts and receivables, cash and bank balances, loans and advances, both present and future of the Company and first ranking pari passu charge on the $immovable\ property\ situated\ at\ Malligai\ Nagar,\ Kombai\ Village,\ Uthampalayam\ Taluk,\ Theni\ District,\ Tamil\ Nadu.$

Extend of Security:

Equal to the value of one time (one hundred percentage) of the NCDs outstanding plus interest accrued thereon.

16.7 - Secured Non Convertible Debentures - Private Placement

Series wise classification of securea non convertible deventures		160 - 4- 140
Particulars	As at March 31, 2022	As at March 31, 2021
Non Convertible Debentures 2018 - 19 Series	19,710,000	24,460,000
	52.010.000	72,810,000
Non Convertible Debentures 2017 - 18 Series	4.880.000	16,390,000
Non Convertible Debentures 2016 - 17 Series	220,000	220.000
Non Convertible Debentures 2015 - 16 Series		113,880,000
TOTAL	76,820,000	113,000,000



Hyderabad

Notes on Financial Statements for the year ended march 31, 2022

Interest wise classification of secured non convertible debentures

Particulars	As at March 31, 2022	As at March 31, 2021
Non Convertible Debentures - 12.5%	9,770,000	15,150,000
Non Convertible Debentures - 12%	44,950,000	68,880,000
Non Convertible Debentures - < 12%	22,100,000	29,850,000
TOTAL	76,820,000	113,880,000

Maturity wise classification of secured non convertible debentures

Particulars	As at March 31, 2022	As at March 31, 2021
Non Convertible Debentures - 60 months maturity	74,390,000	111,150,000
Non Convertible Debentures - 36 months maturity	2,430,000	2,730,000
TOTAL	76,820,000	113,880,000

16.2 - Secured Non Convertible Debentures - Public Issue

Series wise classification of secured non convertible debentures

Particulars	As at March 31, 2022	As at March 31, 2021
Non Convertible Debentures 2021 - 22 Series (Public Issue VI)	1,776,522,000	
Non Convertible Debentures 2021 - 22 Series (Public Issue V)	1,621,077,000	5
Non Convertible Debentures 2021 - 22 Series (Public Issue IV)	1,500,000,000	8
Non Convertible Debentures 2020 - 21 Series (Public Issue III)	788,481,000	1,242,893,000
Non Convertible Debentures 2019 - 20 Series (Public Issue II)	495,968,000	618,520,000
Non Convertible Debentures 2018 - 19 Series (Public Issue I)	452,608,000	581,207,000
Sub Total	6,634,656,000	2,442,620,000
NAME OF THE PARTY	70,336,613	16,859,069
Less: EIR impact of transaction cost TOTAL	6,564,319,387	2,425,760,931

Interest wise classification of secured non convertible debentures

Particulars	As at March 31, 2022	As at March 31, 2021
Non Convertible Debentures - > 12%	227499000	630,544,000
Non Convertible Debentures - 12%	285056000	334,700,000
Non Convertible Debentures -> 11.5% to 11.86%	713,385,000	1,010,815,000
Non Convertible Debentures - >11.25% to 11.5%	437,079,000	267,158,000
Non Convertible Debentures - 11% to 11.25%	1,888,839,000	
Non Convertible Debentures - <11%	3082798000	199,403,000
Sub Total	6,634,656,000	2,442,620,000
Less: EIR impact of transaction cost	70,336,613	16,859,069
TOTAL	6,564,319,387	2,425,760,937

Maturity wise classification of secured non convertible debentures

Particulars	As at March 31, 2022	As at March 31, 2021
Non Convertible Debentures - 80 months maturity	94,853,000	
Non Convertible Debentures - 78 months maturity	183,719,000	
Non Convertible Debentures - 75 months maturity	217,735,000	216,810,000
Non Convertible Debentures - 72 months maturity	142,410,000	142,410,000
Non Convertible Debentures - 60 months maturity	1,951,273,000	776,665,000
	20,243,000	20,243,000
Non Convertible Debentures - 45 months maturity	1.176.339.000	541,511,000
Non Convertible Debentures - 36 months maturity	783,154,000	279,334,000
Non Convertible Debentures - 24 months maturity	591,134,000	128,606,000
Non Convertible Debentures - 18 months maturity	680,445,000	337,041,000
Non Convertible Debentures - 13 months maturity	793,351,000	
Non Convertible Debentures - 12 months maturity	6,634,656,000	2,442,620,000
Sub Total	70,336,613	16,859,069
Less: EIR impact of transaction cost		2,425,760,931
TOTAL	6,564,319,387	2,423,700,331



Hyderabad

Notes on Financial Statements for the year ended march $\,$ 31, 2022

Note 17 - Borrowings (Other than Debt Securities)

As at March 31, 2022	As at March 31, 2021
501,392,235.00	3,122,491
140,340,903.95 4,766,072.57	98,916,600
636,967,066	102,039,091
636,967,066	102,039,091
636,967,066	102,039,091
	March 31, 2022 501,392,235.00 140,340,903.95 4,766,072.57 636,967,066

Nature of Security:

(a) Term loan from bank -

Vehicle loan - The loans are secured by hypothecation of respective vehicles against which the loans have been availed.

Particulars	Primary	Collateral	Guarantors
State Bank of India -Term Loan Of Rs 50.00Crs	Loan Receivables and other Current Assets on First Pari Passu	bearing survey number:Sy.no 549,570/3-2,570 /3-3, Situated at door no 5/699, muringoor Thekkummuri, Chalakkudy. 680308, Admeasuring total Area:4.09 Acres,Belonging to KLM Axiva Finvest Limited(Sale Deed No.561/2019).	2.Biji Shibu

b) Loans repayable on demand	Primary	Collateral	Guarantors
articulars		1. EM of land in the name of Josekutty Xavier admeasuring 22.91 cents under Sy No: 1160/6B, 1160/6A; 32.57 cents under Sy No: 1160/7: 20.35 cents under Sy No: 1159/9 and 21.61 cents under Sy	1. Josekutty Xavier 2. Shibu T. Varghese 3. Biji Shibu 4. James Joseph Armbankudiyil
South Indian Bank (Limit - Rs 10.00 Crore)	All book debts and receivables of the Company.	2. EM of land admeasuring 19.224 cents with 23079 sq. ft. commercial	Corporate guarantee - 1. M/s KMLM Chits Indi Limited
Dhanalakshi Bank (Limit - Rs 4.50 Crore)	First ranking pari passu charge with existing secured creditors including debenture trustees on all movable assets inclusing book debts and receivables, cash and bank balances, Loans & advances both present and future of the company at a margin of 30%. (For DP calculation only gold loan portifolio to be reckoned at the stipulatedmargin level of 30%.)	1.Residential Land(301) -EM of 54.73 Ares land under Sy no 322/4 of 8.90 ares, Syno.322/5 of 45.83 ares of Mazhuvannur Village, Kunnathunadu Taluk, Ernakulam District 2.Residental land with residential building(305) - EM of 82.35 Ares of Residential land and 479.03Sq meter residential building (82.35 ares(203.40 cents) under Re Sy no 470/11-3-3 of 21.22 ares, Re Sy no 470/11 of 2.26 ares Re Sy 470/11-3-2 of 22.54ares, Re Sy 470/11-1-2 of 19.95 ares, Re Sy 470/11-3 of 3.24 Ares, Re Sy470/2 of 8.44 Ares and Re Sy no 470/15 of 4.70 Ares)of valakam village "Muvattupuzha taluk, Ernakulam District 3.Residental Land_EM of 19.94 Ares of land under Sy No 385/2-2-4 of 6.07 ares "Sy No 385/2-2-5 of 7.80 ares and sy no 385/2-2-6 of 6.07 ares of Mazhuvannor Village , Kunnathunadu taluk, Ernakulam District.	



Hyderabad

Notes on Financial Statements for the year ended march 31, 2022

Note 18 - Subordinated Liabilities

Particulars	As at March 31, 2022	As at March 31, 2021
At Amortised Cost:		The Transfer of the Assessment
(a) Subordinated Debts	5,231,604,000	4,250,788,000
(b)Tier- 1 Capital - Perpectual Debt Instruments	101,550,000	
Total (A)	5,333,154,000	4,250,788,000
Subordinated liability in India	5,333,154,000	4,250,788,000
Subordinated liability outside India	-	12.0
TOTAL	5,333,154,000	4,250,788,000

18.1 - Unsecured Subordinated Debt - Private Placement

Series wise classification of unsecured subordinated debt

Particulars	As at March 31, 2022	As at March 31, 2021	
Unsecured Subordinated Debt 2020 - 22 Series	2,238,774,000	1,200,452,000	
Unsecured Subordinated Debt 2019 - 20 Series	1,159,333,000	1,159,333,000	
Unsecured Subordinated Debt 2018 - 19 Series	835,422,000	835,422,000	
Unsecured Subordinated Debt 2017 - 18 Series	949,467,000	949,467,000	
Unsecured Subordinated Debt 2016 - 17 Series	48,608,000	106,114,000	
TOTAL	5,231,604,000	4,250,788,000	

Interest wise classification of unsecured subordinated debt

Particulars	As at March 31, 2022	As at March 31, 2021	
Unsecured Subordinated Debt - > 12.5%	148016000	189,787,000	
Unsecured Subordinated Debt - 12.5%	211259000	203,977,000	
Unsecured Subordinated Debt - 12.25%	37413000	37,413,000	
Unsecured Subordinated Debt - 12%	979976000	851,687,000	
Unsecured Subordinated Debt < 12%	3854940000	2,967,924,000	
TOTAL	5,231,604,000	4,250,788,000	

Maturity wise classification of unsecured subordinated debt

Particulars	As at March 31, 2022	As at March 31, 2021
Unsecured Subordinated Debt - 5 to 6 years maturity	307,052,000	323,315,000
Unsecured Subordinated Debt - 5 years maturity	4,924,552,000	3,927,473,000
TOTAL	5,231,604,000	4,250,788,000

Note 19 - Other Financial Liabilities

Particulars	As at March 31, 2022	As at March 31, 2021 121,980,463	
(a) Interest payable on debt securities	223,062,696.81		
(b) Interest payable on subordinated debts	240,058,126.54	184,126,128	
(c) Interest payable on PDI	498,476.71	=	
(d) Others	22,746,472.70	33,636,196	
TOTAL	486,365,773	339,742,787	

Note 20 - Current Tax Liabilities (Net)

Particulars	As at March 31, 2022	As at March 31, 2021 31,848,995	
(a) Income tax provision	48,884,434.70		
	48,884,435	31,848,995	

Note 21 - Other Non-Financial Liabilities

Particulars	As at March 31, 2022	As at March 31, 2021 11,384,902	
(a) Statutory remittances	7,203,321.55		
TOTAL	7,203,322	11,384,902	



Hyderabad

Notes on Financial Statements for the year ended march 31, 2022

Note 22 - Equity Share Capital

The reconciliation of equity shares outstanding at the beginning and at the end of the period

Particulars	As at As at March 31, 2022 March 31, 2	
Authorised 115,000,000 (March 31, 2021 7,50,00,000.) equity Shares of '10/- each	1,150,000,000	750,000,000
	1,150,000,000	750,000,000
Issued, Subscribed & Fully Paid Up 114,875,128(March 31, 2021: 6,79,28,228.) equity Shares of `10/- each	1,148,751,280	679,282,280
TOTAL	1,148,751,280	679,282,280

i. Reconciliation of the number of shares and amount outstanding at the beginning and at the end of the year

Particulars	In Numbers	Amount	
As at March 31, 2021	67,928,228	679,282,280	
Shares Issued during the Year	46,946,900	469,469,000	
As at March 31, 2022	114,875,128	1,148,751,280	

ii. Terms/Rights attached to equity shares

The Company has only one class of equity shares having a par value of '10/- per share. Each holder of equity shares is entitled to one vote per share.

In the event of liquidation of the Company, the holders of equity shares will be entitled to receive remaining assets of the Company, after distribution of all preferential amounts, if any. The distribution will be in proportion to the number of equity shares held by the shareholders.

iii. Details of equity shareholders holding more than 5% Shares

and the same and t	As at March 31, 2022		As at March 31, 2021	
Name of shareholder	No: of shares	% of Holding	No: of shares	% of Holding
Shibu T Varghese	13,141,220	11.44	7,840,700	11.54
Aleyamma Varghese	9,998,380	8.70	5,841,450	8.60
Biji Shibu	8,758,800	7.62	4,926,300	7.25
Elen Elu Shibu	6,070,555	5.28	2,665,555	3.92



Notes on Financial Statements for the year ended march 31, 2022

Note 23 - Other Equity

Note 23 - Other Equity Particulars	Amount
Securities Premium	444 048 540
As at March 31, 2021	116,017,562
Add: Additions upon share issue	123,867,250
As at March 31, 2022	239,884,812
Statutory Reserve	48,383,843
As at March 31, 2021	22,766,886
Add: Additions/(Deductions) during the year	71,150,729
As at March 31, 2022	
General Reserve	408,000
As at March 31, 2022	-
Utilised during the year	
Specific Reserve	
As at March 31, 2021	8,133,136
Add: Additions/(Deductions) during the year	8,133,136
As at March 31, 2022	6,150,100
Revaluation reserve	109,856,310
As at March 31, 2021	(47,677,690)
Add: Additions/(Deductions) during the year	62,178,620
As at March 31, 2022	32,110,020
Retained Earnings	9,026,251
As at March 31, 2021	113,834,430
Add: Profit for the year	(54,342,582
Less: Dividend	(22,766,886
less: Transfer to statutory reserve	(8,133,136
less: Transfer to Specific reserve	37,618,077
Total Other Equity	283,691,966
As at March 31, 2021	419,373,374
As at March 31, 2022	417,373,375

Nature and purpose of Reserves

Securities premium

This Reserve represents the premium on issue of equity shares. The reserve can be utilised only for the purposes in accordance with the provisions of the Companies Act, 2013.

Statutory reserve

Statutory Reserve is created as per the terms of section 45-IC(1) of the Reserve Bank of India Act, 1934. It requires every non banking finance institution which is a Company to create a reserve fund and transfer therein a sum not less than twenty percent of its net profit every year as disclosed in the statement of profit and loss before any dividend is declared. The Company has appropriated 20% of the Profit After Tax to the fund for the year.

Specific reserve

Specific reserves refers to the reserves that are created for a specific purpose in business. These reserves cannot be used for any other purpose apart from the purpose for which they were created.Rs 81.33 lakhs is towards gratuity liabilities of employees who have completed 5 years of service.

General reserve

Under the erstwhile Companies Act 1956, general reserve was created through an annual transfer of profit for the period at a specified percentage in accordance with applicable regulations. After the introduction of Companies Act 2013, the requirement to mandatorily transfer a specified percentage of the net profit to general reserve has been withdrawn. However, the amount previously transferred to the general reserve can be utilised only in accordance with the specific requirements of the Companies Act, 2013.

Revaluation reserve

The revaluation reserves represents the gain/ loss attained by the company while revaluing its assets to fair market value. During the year, the company revalued some of its landed property and the gain/loss has been transerred to revaluation reserve.

Retained earnings

This reserve represents the cumulative profits of the Company.



Hyderabad

Notes on Financial Statements for the year ended march 31, 2022

Note 24 - Interest Income

Particulars	For the year ended		
THILLIAM	March 31, 2022	March 31, 2021	
On financial assets measured at amortised cost:			
(i) Interest on Loans			
Gold Loan	1,170,983,221.20	773,509,962	
Business Loan	422,226,807.60	337,246,943	
Personal Loan	130,915.00	11,275,980	
Vehicle Loan	8,661.74	24,550	
Microfinance Loans	189,592,599.00	104,522,973	
(ii) Interest on deposit with banks	10,392,155.59	10,826,422	
(iii) Other interest income	1,009,057.54	209,043	
TOTAL	1,794,343,418	1,237,615,874	

Note 25 - Other Income

Particulars	For the year ended		
Particulais	March 31, 2022	March 31, 2021	
Commission Income	57,435,443.67	26,595,497	
Notice Charge	432,111.29	30,069	
Miscellaneous Income	5,389,445.14	879,034	
Profit on Investment	1,525,924.38		
TOTAL	64,782,924 2		

Note 26 - Finance Cost

Particulars	For the year	For the year ended		
	March 31, 2022	March 31, 2021		
On financial liabilities measured at amortised cost: Interest on Borrowings (other than debt securities) Interest on Subordinate Debt Interest on Debenture Interest on PDI Others Interest on delayed payment of income tax	1,245,235.23 584,498,327.19 456,969,401.60 2,298,759.03 27,984.00	6,114,774 413,873,189 310,402,421		
TOTAL	1,045,039,707	730,405,267		

For the year ended		
March 31, 2022	March 31, 2021	
6,336,969.05	-13,850,403	
6,336,969.05	-13,850,403	
	6,336,969.05	

Particulars	For the year	For the year ended		
Particulars	March 31, 2022	March 31, 2021		
0.1 1 4.11	284,505,635.11	173,504,558		
Salaries & Wages Contributions to provident and other funds	11,179,351.00	14,319,380		
	354,408.00			
Gratuity	296,039,394	187,823,938		
TOTAL				

Note 29 - Depreciation, amortisation and impairment	For the year ended		
Particulars	March 31, 2022	March 31, 2021	
Depreciation of tangible assets Amortisation of intangible assets	50,810,377.00 1,402,109.50	37,312,186 2,206,586	
TOTAL	52,212,487	39,518,772	



Hyderabad

Notes on Financial Statements for the year ended march 31, 2022

Particulars	For the year er		
atticulate	March 31, 2022	March 31, 2021	
Advertisement	51,180,983.00	31,251,785	
Audit Expenses	50,944.00	116,810	
audit Fee	1,000,000.00	817,500	
eank Charges	3,115,571.61	835,053	
and Debts written off		817,500	
Business Promotion	4,371,013.58	1,110,443	
Celebration Expense	754,166.00	776,057	
Collection Expenses	614,996.50	625,010	
Computer & Software Expenses	837,660.94	1,016,719	
Corporate social responsibility expenditure	1,475,190.44	724,715	
Crisil rating expenses	185,115.44		
Customer Meet expenses	111,486.00	19,078	
Cibil Charges	489,219.00	266,773	
Debenture Trustee Remuneration	100,000.00	110,000	
Discount Given	6,198,915.00	3,706,630	
Electricity Charges	7,028,293.64	5,577,809	
Fuel Expenses	1,139,064.00	1,001,284	
Inaugural Expense	955,889.12	244,565	
Incentive	34,957,333.83	42,991,619	
Insurance Charges	1,686,855.00	8,175,374	
Internet Charges	2,294,853.72	2,370,64	
Legal Expense	2,499,758.00	3,722,46	
Loss on Auction Gold	3,555,862.50	3,55	
Marketing Expenses	528,584.00	218,96	
Meeting Expenses	1,327,062.00	1,632,35	
Membership Fee	57,300.00	4,50	
Miscellaneous Expense	2,194.01	7,79	
Newspaper & Periodicals	251,419.00	165,35	
Office Expense	12,386,589.78	8,707,50	
Postage	2,043,819.60	980,10	
Printing & Stationery	8,298,119.40	3,761,41	
Professional Fee	5,192,270.27	2,664,13	
Public Issue	9,965,049.22	4,139,5	
	1,088,471.70	747,9	
Rates & Taxes	88,614,264.46	56,334,1	
Rent	873,473.31	764,6	
Repairs and Maintenance	466,129.46	337,8	
Repairs and Maintenance-Building	974,438.31	1,410,9	
ROC Filing Charge	275,000.00	135,0	
Sitting Fees	6,347,035.92	2,647,3	
Staff Training Expense	4,965,289.33	4,123,1	
Telephone charges	14,731,246.91	8,546,5	
Travelling expenses	1,515,623.36	6,627,0	
GST & flood cess Paid	780,151.45	447,	
Vehicle Maintenance	372,682.00	276,	
Water Charges	285,659,385	210,962,	

Note - 30.1

Payment to the auditors comprises :	For the year ended		
Particulars	March 31, 2022	March 31, 2021	
	800,000	600,000	
As auditors - statutory audit	200,000	150,000	
For taxation matters	1,000,000	750,000	



Hyderabad

Notes on Financial Statements for the year ended march 31, 2022

Note 31 - Income Tax

The components of income tax expense for the year ended March 31, 2021 and year ended March 31, 2020 are:

Particulars	For the year ended		
	March 31, 2022	March 31, 2021	
Current tax	48,884,435	31,848,995	
Tax relating to prior years paid on settlement*	~	7,265,499	
Deferred Tax	11,119,536	562,671	
Income tax expense reported in statement of profit and loss	60,003,970	39,677,164	

The Company has computed the tax expense of the current financial year as per the tax regime announced under section 115BAA of the Income Tax Act, 1961. Accordingly, tax expense for the year comprising current and deferred tax as per Indian Accounting Standards -12 Income Taxes have been recognised using the reduced tax rates applicable.

* A search and seizure proceedings was initiated by the Income Tax Department under Section 132 of the Income-Tax Act, 1961 on October 5, 2015 in the business premises of the Company and other group Companies. Simultaneously, search was also conducted in the residential premises of the Directors. Further, a survey under section 133A of the Income Tax Act, 1961 was also conducted in the business premises of the branches of the Company. Pursuant to the IT Search and Seizure Proceedings, the Company received notices under section 148 of the Income Tax Act, 1961 issued by the Deputy Commissioner of Income Tax, Centre Circle, Kochi. It was alleged that the Company had generated undisclosed income and utilized the same over the period because of which the Company, subsequently, approached the Income Tax Settlement Commission, Chennai Bench ("The Commission"). The Company declared an additional income of '401.64 lakhs before the Settlement Commission for the assessment years 2013-14 to 2016-17. The Settlement Commission through its order dated December 28, 2017 allowed the settlement application of the Company. Further, The Commission, vide its order under section 245(D)4 of the Income Tax Act, 1961, dated May 24, 2019 settled the income for the assessment years which were subject matter of settlement and allowed the payment of tax including interest in six quarterly installments. The Assistant Commissioner of Income Tax, Central Circle - 1, Ernakulam, passed an order dated August 29, 2019 giving effect of the order of the Settlement Commission. The Company has as at March 31, 2021 paid off the entire tax liability including interest.

Note 32 - Earnings per share

Particulars	For the year ended		
	March 31, 2022	March 31, 2021	
Net profit for calculation of basic earnings per share	113,834,430	70,583,713	
Weighted average number of shares used as denominator for calculating basic and			
diluted earning per share	52,776,961	56,990,865	
Basic and diluted earnings per share (Rs.)	2.16	1.24	

Note 35 - Related party disclosures

Names of Related Parties

(A) Key Management Personnel

- 1) Shibu Thekkumpurathu Varghese
- 2) Manoj Raveendran Nair (From 31.12.2021 onwards)
- 3) Thanish Dalee
- 4) Srikanth G. Menon

Designation Whole-time Director Chief Executive Officer Chief Financial Officer Company Secretary

(B) Entities in which KMP / Relatives of KMP can exercise significant influence

- KLM Tiana Gold & Diamonds Private Limited
- 2) Payyoli Granites Private Limited

(C) Relatives of Key Management Personnel

Biji Shibu Elen Elu Shibu Erin Lizbeth Shibu Alevamma Varghese Vithya Mathew Lakshmi P. S.

w/o Shibu Thekkumpurathu Varghese d/o Shibu Thekkumpurathu Varghese d/o Shibu Thekkumpurathu Varghese Mother of Shibu Thekkumpurathu Varghese w/o Thanish Dalee w/o Srikanth G. Menon

Hyderabad

Notes on Financial Statements for the year ended march 31, 2022

	KMP		Relatives of KMP	
Particulars	As at March 31, 2022	As at March 31, 2021	As at March 31, 2022	As at March 31, 2021
Shares subscribed including share premium	63,756,500	25,000,000	186,867,875	75,000,000
Purchase of listed NCD of the Company	1,000,000	300,000.00	100,000	400,000
Purchase of sub-debts of the Company	(4)	*		
Interest paid on listed NCD	57,145	67,778.08	7,450	101,422
Interest paid on subordinate debts	2*3	8		25,875
Remuneration paid	8,458,207	5,593,085		
Professional consulting fees	•	550,000.00	in I	
Sitting Fees	100,000	55,000.00		55,000
Particulars	Subsidiary Com	pany	Entities in which KMP exercise signifi	
\$35000000000000000000000000000000000000	As at March 31, 2022	As at March 31, 2021	As at March 31, 2022	As at March 31, 2021
Shares subscribed including share premium			-	
Investment in equity shares		24,770,000	•	
Purchase of listed NCD of the Company		×		
Purchase of sub-debts of the Company		3	020	1111111111
Interest paid on listed NCD		1,882,987	(*2.1)	-
Interest paid on subordinate debts		3	25	
Remuneration paid	S .		*	
Professional consulting fees	₹.		-	-
Sitting Fees	2.1		*	-
Balance outstanding as at the year end: Asset/ (L			Polatin	es of KMP
Particulars	KMP As at	As at	As at	As at

Balance outstanding as at the year end: Asset/ (Li	KMP		Relatives	of KMP
Particulars	As at March 31, 2022	As at March 31, 2021	As at March 31, 2022	As at March 31, 2021
Investment in Subsidiary Company		-		
Equity shares subscribed	131,412,200	(78,407,000)	281,802,350	(134,333,050)
NCD - Listed	1,000,000	(297,929)	100,000	(397,239)
Subordinate debt	5	100	20	(225,000)
Interest payable on NCD	21,905	(2,803)	7,450	(3,737)
Particulars	Subsidiary Com	pany	Entities in which KMP, exercise signifi	
	As at March 31, 2022	As at March 31, 2021	As at March 31, 2022	As at March 31, 2021
Investment in Subsidiary Company	*	24,770,000	100	3/
NCD - Listed	w g		ei.	*
Interest payable on NCD	8		ā ,	+

Note:

Related parties have been identified on the basis of the declaration received by the management and other records available and the same has been relied upon by the auditors.



Hyderabad

Notes on Financial Statements for the year ended march 31, 2022

Note 36 - Capital

Capital Management

The Company's objective is to maintain appropriate levels of capital to support its business strategy taking into account the regulatory, economic and commercial environment. The Company aims to maintain a strong capital base to support the risks inherent to its business and growth strategies. The Company endeavours to maintain a higher capital base than the mandated regulatory capital at all times.

The Company's assessment of capital requirement is aligned to its planned growth which forms part of an annual operating plan which is approved by the Board and also a long range strategy. These growth plans are aligned to assessment of risks—which include credit, liquidity and interest rate. The Company monitors its capital to risk-weighted assets ratio (CRAR) on a regular basis through its Assets Liability Management Committee (ALCO).

Regulatory Capital

Particulars	As at March 31, 2022	As at March 31, 2021
Tier I Capital	1,568,024,872	801,301,928
Tier II Capital	828,446,025	463,475,058
Total capital	2,396,470,896	1,264,776,986
Risk Weighted Assets	11,440,573,208	7,873,339,086
Tier I CRAR	13.71%	10.18%
Tier II CRAR	7.24%	5.89%
Total capital ratio	20.95%	16.06%

Regulatory capital consists of Tier I capital, which comprises share capital, share premium, Perpectual Debt Instructment, statutory reserve and retained earnings including current year profit. The other component of regulatory capital is other Tier 2 Capital Instruments.



Hyderabad

Notes on Financial Statements for the year ended march 31, 2022

Note 13 - Property, Plant and Equipment

Particulars	Land	Computers and data processing units	Electrical Installations and Equipment	Furniture and furnishings	Office Equipments	Motor Vehicles	Total
Cost:	ar or or or			001 207 63	10 304 628	4 784 966	177 707 805
Deemed cost as at 1st April 2021	220,649,442			02,703,199	17,704,020	4,404,700	350,101,111
Additions	152,744,236	17,977,568	8,149,774	57,535,168	43,273,774	157,200	279,837,720
Disposals	9	4		Э¥	*	÷	(6)
Depreciation:							
Disposals	,	£	5.	Ü.	i)		(00)
Depreciation charge for the year		11,323,809	2,622,840	24,801,199	10,534,268	1,528,261	50,810,377
Carrying Amount:							
As at 31st March 2021	220,649,442	12,791,379	8,892,157	65,785,199	19,304,628	4,284,966	328,707,771
As at 31st March 2022	373,393,678	19,445,137	14,419,091	95,519,168	52,044,134	2,913,905	557,735,114

Note 14 - Other Intangible Assets

Particulars	Software
Cost	
Deemed cost as at 1st April 2021	5,432,438
Additions	176,800
Disposals	X
Accumulated Amortisation:	
Disposals	G ₄
Amortisation charge for the year	1,402,110
Carrying Amount:	T A
As at 31st March 2021	5,432,438
Ac at 31st March 2022	4,207,129



Hyderabad

Notes on Financial Statements for the year ended march 31, 2022

Note 33 - Maturity analysis of assets and liabilities

The table below shows an analysis of assets and liabilities analysed according to when they are expected to be recovered or settled and considering contractual terms. For Loans and advances to customers,

maturity analysis is based on expected repayment behaviour.		As at March 31, 2022		7	As at March 31, 2021	
Particulars	Within 12 months	After 12 months	Total	Within 12 months	After 12 months	Total
ASSETS						
					8	0000
Financial Assets	3 173 944 267		3,173,944,267	313,113,858	1	313,113,858
Cash and Cash Equivalents	102/12/16/17/2	150.000	67,850,000		150,000	150,000
Bank Balance Other than above	000,000,000	8 057 381 038	10 729 670 950	5,566,859,498	1,906,151,018	7,473,010,516
Loans	716,407,714	140 640 480	149 640 480		-143,303,511	(143,303,511)
- Adjustment on account of EIR/ECL	Ki .	001/010/41-	-	T.	24,770,000	24,770,000
Investments	4 606 508	92 283 947	96,980,545	666,552	61,121,627	61,788,179
Other Financial Assets	4,000,000	A contract of the			2	
Non-Financial Assets	777 204 475	,	77,304,475	43,883,299	,	43,883,299
Current Tax Assets (Net)	C/F/FOC///	35 264 034	35.264.034	1	46,383,569	46,383,569
Deffered Tax Assets (Net)		557 735 114	557,735,114	30	328,707,771	328,707,771
Property, Plant and Equipment	- 3	4 207,129	4,207,129	300	5,432,438	5,432,438
Other Intangible Assets	114 817 351	13,705,253	128,522,604	82,405,449	2,077,384	84,482,833
Other Non-Financial Assets	100/110/111	0 611 086 034	14 721 838.638	6,006,928,655	2,231,490,296	8,238,418,951
Total Assets	0,110,72,003	SOUTH CONTRACT	1-1/			
LIABILITIES						
Financial Liabilities	()	i	Tr		3. ×	8
Payables	1 775 500 000	4.935.976.000	6,711,476,000	733,451,000	1,823,049,000	2,556,500,000
Debt Securities	and and a state of the	-70 336,613	-70,336,613	590	-16,959,069	(16,859,069)
- Adjustment on account of EIR	247 005 052	288 081 114	636.967.066	98,916,600	3,122,491	102,039,091
Borrowings (Other than Debt Securities)	247,965,752	4 335 079 000	5.333,154,000	106,114,000	4,144,674,000	4,250,788,000
Subordinated Liabilities	996,07,3,000	202,57,552	486,365,773	213,826,683	125,916,104	339,742,787
Other Financial liabilities	702,004,733	/00/10E/202				
Non-Financial Liabilities	40 004 425		48.884.435	31,848,995	ic.	31,848,995
Current Tax Liabilities (Net)	7 203 322		7,203,322	11,384,902	τ	11,384,902
Other Non-Financial Liabilities	2 261 533 440	9 797 180 541	13.153,713,983	1,195,542,180	6,079,802,526	7,275,444,706
Total Liabilities	3,301,333,432		1 568 124 655	4.811,386,475	(3,848,312,230)	962,974,245
X	2,749,219,162	(1,181,094,50/)	L'OOG'TER'OO	and and tracks		



Hyderabad

Notes on Financial Statements for the year ended march 31, 2022

Risk is an integral part of the Company's business and sound risk management is critical to the success. As a financial lending institution, the Company is exposed to risks that are particular to its lending and the environment within which it operates. The Company has a risk management policy which covers risk associated with the financial assets and liabilities. The principal objective in Company's risk management processes is to measure and monitor the various risks that Company is subject to and to follow policies and procedures to address such risks.

The Company's Risk Management Committee of the Board of Directors constituted is responsible for the overall risk management approach, approving risk management strategies and principles.

The Risk Management Committee shall be responsible for the following:

- 1. Reviewing the operations of the organization followed by identifying potential threats to the organization and the likelihood of their occurrence, and then taking appropriate actions to address the most likely
- 2. Identifying the risks an organization is subject to, deciding how to manage it, implementing the management technique, measuring the ongoing effectiveness of management and taking appropriate correction action and provide a framework that enables future activities to take place in a consistent & controlled manner.

The Company is generally exposed to credit risk, liquidity risk, market risk and operational risk.

Credit risk is the possibility of loss due to the failure of any counterparty abiding by the terms and conditions of any financial contract obligations resulting in financial loss to the Company. The Company's main income generating activity is lending to customers and therefore credit risk is a principal risk. Credit risk mainly arises from loans and advances.

The Company addresses credit risk through following processes:

- 1. Through a rigorous loan approval and collateral appraisal process, as well as a strong NPA monitoring and collection strategy
 - 2. Minimise losses due to defaults or untimely payments by borrowers
- 3. Credit risk on Gold Ioan is considerably reduced as collateral is in the form of Gold ornaments which can be easily liquidated and adequate margin of 25% or more is retained while disbursing the loan.

Classification of financial assets under various stages

The Company classifies its financial assets in three stages having the following characteristics:

Stage 1: unimpaired and without significant increase in credit risk since initial recognition on which a 12 month allowance for ECL is recognised;

Stage 2: a significant increase in credit risk since initial recognition on which a lifetime ECL is recognised.

Stage 3: objective evidence of impairment, and are therefore considered to be in default or otherwise credit impaired on which a lifetime ECL is recognised.

The Company considers a financial instrument as defaulted and therefore Stage 3 (credit-impaired) for Expected Credit Loss (ECL) calculations in all cases when the borrower becomes 90 days past due (DPD) on its contractual payments. All financial assets are deemed to have suffered a significant increase in credit risk when they are 30 DPD and are accordingly transferred from stage 1 to stage 2. For stage 1 an ECL allowance is calculated based on a 12 month Point in Time probability weighted probability of default (PD). For stage 2 and 3 assets a life time ECL is calculated based on a lifetime PD.

The Company has calculated ECL using three main components: a probability of default (PD), a loss given default (LGD) and the exposure at default (EAD)

Hyderabad

Notes on Financial Statements for the year ended march 31, 2022

The Exposure at Default is an estimate of the exposure at a future default date, considering expected changes in the exposure after the reporting date, whether scheduled by contract or otherwise.

The Probability of Default is an estimate of the likelihood of default over a given time horizon. To calculate the ECL for a Stage 1 loan, the Company assesses the possible default events within 12 months for the calculation of the 12 month ECL. For Stage 2 and Stage 3 financial assets, the exposure at default is considered for events over the lifetime of the instruments. The Company uses historical information wherever available to determine PD.

LGD is the estimated loss that the Company might bear if the borrower defaults. The Company determines its recovery by analysing the recovery trends, borrower rating, collateral value and expected proceeds from sale of asset. In estimating LGD, the company reviews macro-economic developments taking place in the economy

Liquidity risk is the non-availability of cash to pay a liability that falls due. A company is deemed to be financially sound if it is in a position to carry on its business smoothly and meet all the obligations – both long term as well as short term - without strain. Liquidity Risk arises largely due to maturity mismatch associated with assets and liabilities of the Company. Liquidity risk stems from the inability of the Company to fund increase in assets, manage unplanned changes in funding sources and meet financial commitments when required.

Company has implemented liquidity management policy for reducing the risk relating to liquidity issues. Currently the policies relating to liquidity are as follows:

- 1. The Company is maintaining high capital adequacy ratio over and above limits prescribed by regulators.
- 2. The Company ensures to keep liquidity to cover unexpected repayment obligation.
- 3. Promoting fund infusion by way of Non-Convertible debentures and subordinated debts so that due date for interest and maturity can be pre known.
 - 4. Funding from long terms sources and lending as short term loans.
- 5. Reducing the percentage of unsecured lending so that repayment up to a level is not affected

incidence of prepayment before contracted maturity, the below maturity profile has been prepared by the management on the basis of historical pattern of repayments. In case of loans other than gold loan, the The table below shows the maturity pattern of significant financial assets and financial liabilities. In the case of loans, contracted tenor of gold loan is maximum of 12 months. However, on account of high maturity profile is based on contracted maturity



KLM AXIVA FINVEST LIMITED Hyderabad

Notes on Financial Statements for the year ended march 31, 2022

									The second secon	
Particulars	Upto 1 month	Upto 1 month 1 to 2 months 2 to 3 months 3 to 6 months	2 to 3 months	3 to 6 months	6 months to 1 year	1 to 3 years	3 to 5 years	Over 5 years	Not sensitive to ALM*	Total
Financial Assets										
Cash and Cash Equivalents	112,401,386	1,104,642,882	1,956,900,000	9		,	ï	٠	1	3,173,944,267
Bank Balance Other than Cash and Cash Equivalents	ľ	r	9	000'00'29	3	*	1	150,000	î	67,850,000
Loans	2,411,397,959	183,085,976	488,339,223	1,012,227,346	2,854,085,813	3,780,534,634	7	ä	(149,640,480)	10,580,030,470
Investments			r	T	i	·	t	T	1	7.9
Financial Liabilities										
Debt Securities	1,110,000	1,600,000	155,000	160,017,000	1,630,192,000	3,079,239,000	1,054,297,000	784,866,000	(70,336,613)	6,641,139,387
Borrowings (Other than Debt Securities)	8,930,000	8,930,000	8,930,000	26,790,000	123,750,452	214,320,000	250,082,687	E	(4,766,073)	636,967,066
Subordinated Liabilities	7,402,000		3,550,000	35,074,000	949,467,000	835,422,000	1,159,333,000	2,340,324,000	i.	5,333,154,000

^{*} represents adjustments on account of EIR/ECL

Maturity pattern of assets and liabilities as on March 31, 2021:

Particulars	Upto 1 month	1 to 2 months	Upto 1 month 1 to 2 months 2 to 3 months 3 to 6 months	3 to 6 months	6 months to 1 year	1 to 3 years	3 to 5 years	Over 5 years	Not sensitive to ALM*	Total
Financial Assets										
Cash and Cash Equivalents	313,113,858	r	ř	r	•	ř	MAGE	3	1	313,113,858
Bank Balance Other than Cash and Cash Equivalents	T	t	V		E		31.	150,000	ā	150,000
Coans	413,987,460	18,695,680	226,235,698	476,492,820	4,431,447,840	1,906,151,018		t.	(143,303,511)	7,329,707,005
Investments	E	i	3	4		x	*	24,770,000	i	24,770,000
Financial Liabilities										
Debt Securities				337,261,000	396,190,000	997,362,000	691,247,000	134,440,000	(16,859,069)	2,539,640,931
Borrowings (Other than Debt Securities)					98,916,600	3,122,491	3	3	*	102,039,091
Subordinated Liabilities	1	1		ı	106,114,000	1,784,889,000	1,960,457,000	399,328,000	3	4,250,788,000

^{*} represents adjustments on account of EIR/ECL



Hyderabad

Notes on Financial Statements for the year ended march 31, 2022

Market risk refers to potential losses arising from the movement in market values of interest rates in the Company's line of business. The objective of market risk management is to avoid excessive exposure of our

earnings to loss.

Interest rate risk is the risk where changes in the market interest rates might adversely affect the Company's financial condition. The interest rate risks are viewed from earning perspective and economic value perspective, respectively. Over the last several years, the Government of India has substantially deregulated the financial sector. As a result, interest rates are now primarily determined by the market, which has increased the interest rate risk exposure

The results of the Company's operations are substantially dependent upon the level of the net interest margins. Interest rates are sensitive to many factors beyond the Company's control, including the RBI's monetary policies, domestic and international economic and political conditions and other factors. Rise in inflation, and consequent changes in the bank rates, reporates and reserve reporates by the RBI has led to an increase in interest rates on loans provided by banks and financial institutions.

diversified resource-raising options to minimize cost and maximize stability of funds. The Company has Board Approved Asset Liability Management (ALM) policy for managing interest rate risk and policy for diversified resource-raising options to minimize cost and maximize stability of funds. The Company has Board Approved Asset Liability Management (ALM) policy for managing interest rate risk and policy for In order to manage interest rate risk, the company seek to optimize borrowing profile between short-term and long-term loans and the company adopts funding strategies to ensure determining the interest rate to be charged on the loans given.

balances, including an operating manual, and both internal and external audit reviews. Any loss on account of failure by employees to comply with defined appraisal mechanism is recovered out of their variable Operational risk is broadly defined as the risk of direct or indirect loss due to the failure of systems, people or processes, or due to certain other external events. The Company has instituted a series of checks and incentive. The Company also has detailed guidelines on movement and security measures of cash or gold. The Company cannot expect to eliminate all operational risks, but it endeavours to manage these risks through a control framework and by monitoring and responding to potential risks.



Hyderabad

Notes on Financial Statements for the year ended march 31, 2022

Note 38 - Disclosure with regard to dues to Micro Enterprises and Small Enterprises

Based on the information available with the Company and has been relied upon by the auditors, none of the suppliers have confirmed to be registered under "The Micro, Small and Medium Enterprises Development ('MSMED') Act, 2006". Accordingly, no disclosures relating to principal amounts unpaid as at the period ended March 31, 2022 together with interest paid / payable are required to be furnished.

Note 39 - Details of the Auctions conducted with respect to Gold Loan

Year	Number of Loan Accounts	Amount due as on the date of auction	Value Fetched
31/03/2022	8431	892,222,276	888,666,413
31/03/2021	281	9,039,724	8,938,974

Note 40 - Disclosures required as per Reserve Bank of India Master Direction - Non-Banking Financial Company - Systemically Important Non-Deposit taking Company and Deposit taking Company (Reserve Bank) Directions, 2016

(₹ in lakhs)

SI.		Particulars	As at March	31, 2022	As at March	31, 2021
No.		Liabilities side :	Amount out-standing	Amount overdue	Amount out-standing	Amount overdue
1	Loans	and advances availed by the NBFCs inclusive of interest accrued thereon but				
	not pa	id:				
	(a)	Debentures : Secured	66,411.39	* *	25,396.41	-
	0333311	: Unsecured	Test as it	e 63		
		(other than falling within the meaning of public deposits)	2	12		
	(b)	Deferred Credits	1.3	*		
	(c)	Term Loans	4,966.26	+3	31.22	
	(d)	Inter-corporate loans and borrowing				
	(e)	Commercial Paper		a #		
	(f)	Public Deposits		2		
	(g)	Other Loans -			- 4	
	No.	Subordinated debt	52,316.04		42,507.88	
		Perpectual Debt Instruments	1,015.50	9:		
		Cash credit / overdraft facilities from banks	1,403.41		989.17	
	(a) (b)	In the form of Unsecured debentures In the form of partly secured debentures i.e. debentures where there is a				
		shortfall in the value of security				
	(c)	Other public deposits		Amount ou	Letandino	
		Assets side :		Amount ou	r-standing	
3		-up of Loans and Advances including bills receivables [other than those ded in (4) below];	As at Marc	h 31, 2022	As at March	
		Secured		98,445.91		67,899.9
	(b)	Unsecured		8,850.80		6,830.1
4	Break	up of Leased Assets and stock on hire and other assets counting towards asset				
	-	Lease assets including lease rentals under sundry debtors :				
	(i)	(a) Financial lease				
		(b) Operating lease	6	- 1		
	COV	Stock on hire including hire charges under sundry debtors:		1		
	(ii)			- 1		
		(a) Assets on hire (b) Repossessed Assets	19			
	no.	1 2 2 2 2 2 2 2 2 2 2 2 2 2 2 2 2 2 2 2				
	(iii)	The state of the s				
		(a) Loans where assets have been repossessed (b) Loans other than (a) above			-	



Notes on Financial Statements for the year ended march 31, 2022

Break-up of Investments	As at March 31, 2022	As at March 31, 2021
Current Investments :	AS at Watch 31, 2022	
1 Quoted:		
(i) Shares		
(a) Equity	*	
(b) Preference	8	
(ii) Debentures and Bonds		*
(iii) Units of mutual funds	2	5
, , , , , , , , , , , , , , , , , , ,		
V / =		
(v) Others (please specify)		
2 Unquoted:		
(i) Shares		
(a) Equity		52% •••2
(b) Preference	1.00	
(ii) Debentures and Bonds		
(iii) Units of mutual funds		
(iv) Government Securities		
(v) Others (please specify)	As at March 31, 2022	As at March 31, 2021
Long Term investments :	AS at Watch 31, 2022	
1 Quoted:		
(i) Shares		
(a) Equity	-	
(b) Preference	ž.	·
(ii) Debentures and Bonds		
(iii) Units of mutual funds		
(iv) Government Securities		
(v) Others (please specify)		
2 Unquoted:		
(i) Shares		247.70
(a) Equity	*	247.70
(b) Preference	S	
(ii) Debentures and Bonds	類	187
(iii) Units of mutual funds	1.3	
(iv) Government Securities	(*)	
(v) Others (please specify)		

-	wer group-wise classification of assets financed as ir	Amount net of provisions as at March 31, 2022 Amount net of provision		rovisions as at March			
	Category	Secured	Unsecured	Total	Secured	Unsecured	Total
1	Related Parties						
	(a) Subsidiaries	-		5			
	(b) Companies in the same group	100	-	*	-		
	(c) Other related parties	98.445.91	8,850,80	107,296.71	67,899.99	6,830.12	74,730

2 Other than related parties 98,445.91 8,850.80 107,296.71 Investor group-wise classification of all investments (current and long term) in shares and securities (both quoted and unquoted)

	As at March 31, 2022		As at March 31, 2021	
Category	Market Value / Break up or fair value or NAV	Book Value (Net of Provisions)	Market Value / Break up or fair value or NAV	Book Value (Net of Provisions)
Related Parties (a) Subsidiaries	20	-	-	247.70
(b) Companies in the same group (c) Other related parties	* *			
2 Other than related parties Total				247.70

Other information	Amount As at Marh 31, 2022	Amount As at Marh 31, 2021
Particulars	Amount As at Warn 31, 2022	The state of the s
(i) Gross Non-Performing Assets* (a) Related parties (b) Other than related parties (ii) Net Non-Performing Assets* (a) Related parties (b) Other than related parties (iii) Assets acquired in satisfaction of debt	4,292.53 - 2,898.48	4,904.8 3,495.8



(₹ in lakhs)

ote 40.2 -	• • • • • • • • • • • • • • • • • • • •	As at	As at
51. No.	Particulars	March 31, 2022	March 31, 2021
1	CRAR (%)	20.95%	16.06%
2	CRAR - Tier I Capital (%)	13.71%	10.18%
3	CRAR - Tier II Capital (%)	7.24%	5.89%
4	Amount of subordinated debt raised as Tier - Il capital	7,840.12	4,006.51
8	Amount raised by issue of perpetual debt instruments	1,015.50	

(₹ in laklıs)

ate 40 3 -	- Investments		(S. III IIIAN)	
St. No.	Particulars		As at March 31, 2022	As at March 31, 2021
1	Value of In	ivestments		
	(i)	Gross Value of Investments		2000
	1000	(a) In India	ž:	247.
		(b) Outside India	* 1	
	(ii)	Provisions for Depreciation		
		(a) In India	* :	0.5
		(b) Outside India	8	
	(iii)	Net Value of Investments		
	7,075	(a) In India	8	247
		(b) Outside India	*	-
2	Movemen	it of provisions held towards depreciation on investments		
	(i)	Opening balance		2
	(ii)	Add: Provisions made during the year		
	(iii)	Less: Write off / write back of excess provisions during the year		
	(iv)	Closing balance	-	

SI, No.	Particulars	As at March 31, 2022	As at March 31, 2021
ì	Bank Loans - Cash Credit/overdraft	CRISH, BB+ / Stable; CARE BB+/Stable	CRISIL BB+ / Stable; CARE BB+ / Stable
2	Non Convertible Debentures - Public issue	CARE BB+/Stable	CARE BB+/Stable

Migration in rating during the year - Change in outlook from CARE BB/Stable to CARE BB+/Stable.

Note 40.5 - Provisions and Contingencies

 $(\c in \ laklis)$

SI. No.	Break up of Provisions and Contingencies shown under the head Expenses in the Statement of Profit and Loss	As at March 31, 2022	As at March 31, 2021
T	Provisions for depreciation on Investment	(a)	3
,	Provision towards NPA (Expected Credit Loss)	63.37	-138.5
3	Provision made towards Income Lax	488.84	318.4
4	Other Provision and Contingencies (with details)	08	3
5	Provision for Standard Assets		

lata 40 5	Concentration of Advances		(₹ in lakhs)
SI. No.	Particulars	As at March 31, 2022	As at March 31, 2021
1	Total Advances to twenty largest borrowers	9,461.26	7,956.82
2	Percentage of Advances to twenty largest borrowers to Total Advances of the NBFC	8.82%	10.65%

SI. No.	Particulars	As at March 31, 2022	As at March 31, 2021
1	Total Exposures to twenty largest borrowers/customers	9,461.26	7,956.82
	Percentage of Exposures to twenty largest borrowers/Customers to Total Exposures of the NBFC on borrowers/Customers.	8.82%	10.65%



Note 40.8 - Concentration of NPAs

Sl. No.	Particulars	As at March 31, 2022	As at March 31, 2021
	The A. L. Company NDA accounts	559.91	76.47
1	Total Exposures to top four NPA accounts		

ote 40.9 -	Sector wise NPAs	sector	
Sl. No.	Sector	As at March 31, 2022	As at March 31, 2021
1	Agriculture & allied activities	- F	5-
2	MSME	8.83%	12.27%
3	Corporate borrowers	*	-
4	Services	· 1	
5	Unsecured personal loans	· ·	*
6	Auto loans (vehicle loan)	100%	-
7	Other loans	0.55%	1.85%

Sl. No.	- Movement Particulars		As at March 31, 2022	As at March 31, 2021
(i)	Net NPAs	* to Net Advances (%)	2.64%	4.779
(ii)	Movement (a)	t of NPAs* (Gross) Opening balance	490,484,362	451,205,44
	(b)	Net additions during the year Closing balance	(61,230,972) 429,253,390	39,278,91 490,484,36
(iii)	(c) Movemen	t of Net NPAs*	349,583,974	306,572,6
	(a) (b)	Opening balance Net additions during the year	(59,735,717)	43,011,3
(iv)	(c)	Closing balance at of provisions for NPAs* (excluding Provisions on Standard Assets)	289,848,257	349,583,9
(IV)	(a)	Opening balance	140,900,388	144,632,7
	(b) (c)	Provisions made during the year Write-off/ write-back of excess provisions	-1,495,256	-3,732,4
	(d)	Closing balance	139,405,132	140,900,3

^{*} Stage 3 loan assets under Ind AS.

----lainte

Sl. No.	ustomer complaints Particulars	As at March 31, 2022	As at March 31, 2021
-	No. of complaints pending as at the beginning of the year	Nil	Nil
	No. of complaints pending as at the ceganing. No. of complaints received during the year	Nil	Nil
2	No. of complaints received during the year	Nil	Nil
4	No. of complaints pending as at the end of the year	Nil	Nil

Note 43 - Percentage of Loans granted against collateral of gold jewellery to total assets

Sl. No.	Particulars	As at March 31, 2022	As at March 31, 2021
4	Gold Loans granted against collateral of gold jewellery	6,254,693,601	3,787,122,458
1		13,918,805,282	7,729,529,041
2	Total Financial assets of the Company	44.94%	49.00%
3	Percentage of Gold Loans to Total Assets	11.77.0	

Note 44 - Previous year's figures have been regrouped/rearranged, wherever necessary to conform to current year's classifications/disclosure.

As per our report of even date attached

For and on behalf of the Board of Directors

For R.B Jain and Associates.,

Chartered Accountants

(FRN: 103951W)

Shibu Thekkumpurathu Varghese

Whole-time Director (DIN: 02079917)

Biji Shibu

Director (DIN: 06484566)

K.J Thomas, BSc, FCA

Partner (M. No. 019454)

Manoj Raveendran Nair Chief Executive Officer

UDIN: 22019454 AM HABO Chief Financial Chief Financia Chief Financia Chief Financia Chief Financia Chief Financia Chief Financia Chief Financi Chief Financial Officer

Place:Palarivattom Date:23-05-2022

Srikanth G. Menon

Company Secretary

ND ASS COCHIN-25

KLM AXIVA FINVEST LIMITED

Hyderabad

Notes on Financial Statements for the year ended march 31, 2022

A comparison between provisions required under Income recognition, asset classification and provisioning (IRACP) and impairment allowances as per Ind AS 109 - Financial instruments. Note 41 - Disclosure required as per Reserve Bank of India Notification No. DOR (NBFC). CC. PD. No.109/22.10.106/2019-20 dated March 13,2020

Asset Classification as per RBI Norms	Asset Classification as per IND AS 109 (2)	Gross Carrying Amount as per IND AS (3)	Loss Allowances (Provisions) as required under IND AS 109 (4)	Net carrying Amount (5)=(3)-(4)	Provisions required as per IRACP norms (6)	Difference between IND AS 109 provisions and IRACP norms (7)=(4)-(6)
Performing Assets Standard Assets Subtotal	Zero overdue Stage 1 Stage 2	8,650,091,109 634,267,873 1,016,058,577 10,300,417,559	1,336,460 8,898,888 10,235,348	8,650,091,109 632,931,413 1,007,159,689 10,290,182,211	34,600,364 2,537,071 4,064,234 41,201,670	(34,600,364) (1,200,612) 4,834,653 (30,966,323)
Non-Performing Assets Sub Standard Doubtful- up to 1 year 1 to 3 years More than 3 years Subtotal for doubtful	Stage 3 Stage 3 Stage 3 Stage 3	147,050,359 95,036,945 126,067,869 61,098,218 282,203,032	31,469,339 33,262,931 44,123,754 30,549,109 107,935,794	115,581,020 61,774,014 81,944,115 30,549,109 174,267,238	14,705,036 19,007,389 37,820,361 30,549,109 87,376,859	16,764,303 14,255,542 6,303,393 - 20,558,935
Loss Subtotal for NPA	Stage 3	429,253,391	139,405,132	289,848,258	102,081,895	37,323,238
Other items such as guarantees, loan commitments, etc. which are in the scope of Ind AS 109 but not covered under current Income Recognition, Asset Classification and Provisioning (IRACP)	Stage 1 Stage 2 Stage 3	an to K	1 J X	E E S	3 E E	
norms Subtotal		•	*	1.2		•
Total	Zero overdue Stage 1 Stage 2 Stage 3 Total	8,650,091,109 634,267,873 1,016,058,577 429,253,391 10,729,670,950	\$50C/47/5 8,898,888 8,898,888 7,139,405,132	8,650,091,109 632,931,413 1,007,159,689 289,848,258 10,580,030,470	34,600,364 2,537,071 4,064,234 102,081,895 143,283,565	(34,600,364) (1,200,612) 4,834,653 37,323,238 6,356,915

As at March 31, 2021

Note 41 - Disclosure required as per Reserve Bank of India Notification No. DOR (NBFC). CC. PD. No.109/ 22.10.106 /2019-20 dated March 13,2020

A comparison between provisions required under a provision as per Classification as per A comparison between provisions required under IND AS 109 provision as per RACP norms Loss Allowances (Provisions required as IND AS 109 provision as per IND AS 109	Asset Classification as	Gross Carrying Amount as per IND	Loss Allowances (Provisions) as required under IND AS 109	Net carrying Amount	Provisions required as per IRACP norms	Difference between IND AS 109 provisions and IRACP norms
RBI Norms (1)	per IND AS 109 (2)	(3)	(4)	(5)=(3)-(4)	(0)	(01000110)
Performing Assets Standard Assets	Zero overdue Stage 1 Stage 2	6,447,537,529 483,672,849 51,315,776 6,982,526,154	1,664,104 739,019 2,403,123	6,447,537,529 482,008,745 50,576,757 6,980,123,031	25,790,150 1,934,691 205,263 27,930,105	(25,790,139) (270,587) 533,756 (25,526,982)
Subtotal				797 705 152	18,907,582	40,373,085
Non-Pertorming Assets Sub Standard	Stage 3	189,075,819	59,280,667			14,318,632
Doubtful- up to 1 year	Stage 3	95,457,549	33,410,142 48,209,579	62,047,407 157,741,415	at seem	(13,575,720)
1 to 3 years More than 3 years	Stage 3	301,408,543	81,619,721	219,788,822	80,876,808	742,913
Subtotal for doubtful				,	¥	*
Poss	Stage 3	490,484,362	140,900,388	349,583,974	1 69,784,390	41,115,998
Subtotal for NPA				*	1	1
Other items such as guarantees, loan com	Stage 1	1			9	
	Stage 2	ic 3	ा	•	Ē.	
	Stage 3		t	<u>E</u>	i	
Subtotal				6 447 527 529	25,790,150	0 (25,790,150)
77	Zero overdue	6,447,537,529				
Lotal	Stage 1	483,672,849	Τ,		205,263	
	Stage 2	51,315,776	6 (10/14 24 0000 288	67	4,390	
	Stage 3	490,484,362	A POSCON ON	7	127,714,495	5 15,589,016

MATERIAL DEVELOPMENTS

Other than as disclosed below and in the Draft Prospectus, there have been no material developments since March 31,2024 and there have arisen no circumstance that materially or adversely affect the operations, or financial condition or profitability of the Company or the value of its assets or its ability to pay its liabilities within the next 12 months.

- a) The company has redeemed secured non convertible debentures amounting to ₹ 2,971.71 lakhs, during April 1, 2024 to May 31, 2024, impact of which is not provided in the above table.
- b) The company has issued Sub ordinated debts amounting to ₹ 7,238.39 lakhs, during April 1, 2024 to May 31, 2024, impact of which is not provided in the above table.
- c) The company has redeemed Sub ordinated debts amounting to ₹ 5,680.04 lakhs, during April 1, 2024 to May 31, 2024, impact of which is not provided in the above table.
- d) Appointment of Additional Directors (K.M. Kuriakose, Joseph Paul Menacherry and Abraham Thariyan)
- e) Declaration of Interim Dividend on May 14, 2024 at the rate of 5%
- f) EGM on June 21, 2024
 - i. Approved Bonus Issue at the ratio of 1:10
 - ii. Reappointed Shibu T V as WTD for 5 years wef Aug 30, 2024,
 - iii. Remuneration of WTD increased to 15 lakhs wef Sept 01, 2024,
 - Designation of Biji Shibu change to Executive Director and remuneration increased to Rs. 3 lakhs wef July 01, 2024
 - v. Remuneration of T P Sreenivasan revised to Rs.13,33,332/- per annum wef June 21, 2024

FINANCIAL INDEBTEDNESS

As on March 31, 2024, our Company had outstanding Total Borrowings of ₹ 1,61,061.10 Lakhs:

Sr. No.	Nature of Borrowings	Amount Outstanding (₹ in	%
		lakhs)	
1.	Secured borrowings	83,901.35	52.09
2.	Unsecured borrowings	77,159.75	47.91
	Total Borrowings	1,61,061.10	100.00

Set forth below, is a summary of the borrowings by our Company outstanding as on March 31, 2024, together with a brief description of certain significant terms of such financing arrangements.

A. Details of secured borrowings:

Our Company's secured outstanding borrowings as on March 31, 2024 amounts to ₹ 83,901.35 lakhs. The details of the secured borrowings are set out below:

Borrowings from Banks/ Financial Institutions:

Lender's Name and Type of facility	Date of Sanction	Amount Sanctioned (₹ in lakhs)	Principal outstand ing (₹ in lakhs)	Repayment Date/Schedule	Security and Guarantee	Credi t Ratin g	Asset Classifi cation
State Bank of India – Term Loan	December 29,2023	12,500.00	9,729.27	₹88,50,000/- with the first instalment	Primary: Hypothecation of Book Debts, Loan Receivables and other Current Assets on First Pari Passu basis with Debenture Trustees of the Company and other Banks in MBA. Collateral: a. Exclusive Equitable Mortage charge over the commerical plot bearing survey number: Sy.no 549,570/3-2,570 /3-3, Situated at door no 5/699, muringoor Thekkummuri, Chalakkudy. 680308, Admeasuring total Area:4.09 Acres, Belonging to KLM Axiva Finvest Limited	Acuite BBB Stable India Rating s BBB- Stable	Standar d

Lender's Name and Type of facility	Date of Sanction	Amount Sanctioned (₹ in lakhs)	Principal outstand ing	Repayment Date/Schedule	Security and Guarantee	Credi t Ratin g	Asset Classifi cation
luciney			(₹ in lakhs)			ь	
				₹69,44,000/- each and one (last) monthly installment of ₹69,60,000 with the first instalment commencing on 25/07 2023 and the last instalment falling due on 25/06/2026. Term Loan 3 –₹5,000 lakhs 47 Monthly instalment of ₹1,04,16,667 / - each and one (last) monthly instalment of ₹1,04,16,651 /-, with the first instalment commencing on 25/04/2024 and the last instalment falling due on 25/03/2028.	b. Exclusive Equitable Mortgage charge over the Commercial Plot bearing Survey Number: Sy. No 379 /1,-2 and 379 /2, situated near Vallakkunnu junction, Oppo. Two Pole Structure No. IIKU/RS/207, R S Road, Vallakkunnu, Irinialakuda. Thrissur		

Lender's Name and Type of facility	Date of Sanction	Amount Sanctioned (₹ in lakhs)	Principal outstand ing (₹ in lakhs)	Repayment Date/Schedule	Security and Guarantee	Credi t Ratin g	Asset Classifi cation
					d. Exclusive Equitable Mortgage Charge over the commercial building bearing Survey number: Re-Sy. No 26/2, all in block no.280, situated in Edappally North Village, Kanayannur Taluk, Ernakulam District, Admeasuring Total Area: 3.24 Ares, Belonging to KLM Axiva Finvest Limited (Sale Deed No 1854/2019) and commercial building bearing survey Number: Re-sy. No 26, all in block no.280, situated in Edappally North Village, Kanayannur Talulq Ernakulam District Admeasuring Total Area: 1.75 Ares, Belonging to Shibu T V Sale Deed No 5327/2014). e. Exclusive Charge (Lien) Over the Fixed Deposit of ₹21.85 Crs (₹11.85 Crs + ₹10.00 Cr) held in the name of the company with SBI		
					1. Shibu T Varghese 2. Biji Shibu		

Lender's Name and Type of facility	Date of Sanction	Amount Sanctioned (₹ in lakhs)	Principal outstand ing (₹ in lakhs)	Repayment Date/Schedule	Security and Guarantee	Credi t Ratin g	Asset Classifi cation
Indian Overseas Bank- Term Loan	November 10,2023	2,000.00	1,944.44	1.principal amount shall be repayable in 35 Equal Monthly instalments of ₹55,55,555/- and 36 th instalment being ₹ 55,55,575 /- after 03 months' holiday period. Interest to be serviced separately as and when debited.	Primary: Pari passu charge by way of assignment/hypothecati on of Book Debts (principal amount pertains to Standard / regular underlying Assets) with asset coverage of 1.43 times of the Loan component at any point of time during the currency of the Loan. Collateral: 30% of the exposure by way of fixed deposits. Guarantors: 1. Shibu Theckumpurath Varghese 2. Biji Shibu	India Rating s BBB- Stable	Standar
South Indian Bank Overdraft - Working Capital	February 13,2024	1,000.00	993.40	1.Repayable on demand.	Primary: 1. Hypothecation of Book debts, Loan Receivables and other current assets on first pari passu basis with Debenture Trustees of	Rating	Standar d

	I
the company and other	
banks on MBA Asset	Stable
coverage ratio of not	
less than 1.50 times to	
be ensured at all times	
for SIBs Exposure.	
Tot SIBS Exposure.	
Collateral:	
1 EM of December	
1. EM of Property	
admeasuring to 7.92	
ares of land situated	
under Sy No 1160/6B	
of village	
Kothamangalam, Taluk	
Kothamangalam,	
District Ernakulam, in	
the name of M/s KLM	
Axiva Finvest Limited	
together with all	
buildings, existing and /	
or to be constructed	
thereon in future.	
2. EM of property	
admeasuring to 9.27	
Ares of land situated	
under Sy No 1160/6A,	
1160/6B of village	
Kothamangalam, Taluk	
Kothamangalam,	
District Ernakulam, in	
the name of M/s KLM	
Axiva Finvest Limited	
together with all	
buildings, existing and /	
or to be constructed	
thereon in future.	
3. EM of property	
admeasuring to 8.75	
Ares of land situated	
under Sy No 1159/9	
village	
Kothamangalam, Taluk	
Kothamangalam,	
District Ernakulam, in	
the name of M/s KLM	
the name of w/s KLW	

	1	1	T	,	
				Axiva Finvest Limited	
				together with all	
				buildings, existing and /	
				or to be constructed	
				thereon in future.	
				4 FM . C	
				4. EM of property	
				admeasuring to 63.94	
				ares (61.92 Ares + 2.02	
				Ares) situated under Sy	
				No 571/3-20 (61.92	
				Ares) and 571/4-4 (2.02	
				Ares) of village	
				Muringoor	
				Thekkummuri, Taluk	
				Chalakudy, District	
				Thrissur, in the name of	
				M/s KLM Axiva	
				Finvest Limited	
				together with all	
				buildings, existing and /	
				or to be constructed	
				thereon in future.	
				increon in ruture.	
				5. EM of property	
				admeasuring to 22.80	
				Ares of land situated	
				under old Sy No	
				269/1C/2 & 269/1B/1;	
				Re Sy No : 136/7 of	
				village pattimattom,	
				Taluk Kunnathunadu,	
				District Ernakulam, in	
				the name of M/s KLM	
				Axiva Finvest Limited	
				\mathcal{C}	
				buildings, existing and	
				/ or to be constructed	
				thereon in future.	
				Guarantors:	
				1 Shihu T Vorghaga	
Ì				1. Shibu T. Varghese	
	Ī	1		2 D::: Ch:h	
				2. Biji Snibu	l
				2. Biji Shibu	
				2. Biji Snibu	

Lender's Name and Type of facility	Date of Sanction	Amount Sanctioned (₹ in lakhs)	Principal outstand ing (₹ in lakhs)	Repayment Date/Schedule	Security and Guarantee	Credi t Ratin g	Asset Classifi cation
Dhanlaxmi Bank – Cash Credit	July 12,2023	900.00	855.74	NA	Primary: 1. First ranking pari passu charge with existing secured creditors including debenture trustees on all movable assets including book debts and receivables, cash and bank balances, Loans & advances both present and future of the company at a margin of 30%. (For DP calculation only gold loan portfolio to be reckoned at the stipulated margin level of 30%.) cover period upto 60 days Collateral:	Acuite BBB Stable India Rating s BBB- Stable	Standar d
					1. EM of 54.73 Ares (135.18 cents) of dry residential vacant land under Sy no 322/4 of 8.90 ares & Sy No 322/5 of 45.83 ares under TP No 18468, of Valakam Village, Valakam GP, Kunnakkal Desom, Muvattupuzha SRO, Muvattupuzha Taluk, Ernakulam District, Kerala standing in the		

		name of M/s. KLM	
		Axiva Finvest Limited.	
		2 EM of 92.25 Amo	
		2. EM of 82.35 Ares	
		(203.40 cents) of dry	
		residential land and a	
		479.03 sq m residential	
		building standing	
		thereon bearing Door	
		Nos 5-173 & 5-174	
		under Re Sy no. 470/11-	
		3-3 of 21.22 Ares, Re	
		Sy no. 470/11 of 2.26	
		Ares, Re Sy 470/11-3-2	
		of 22.54 Ares, Re Sy	
		470/11-1-2 of 19.95	
		Ares, Re Sy 470/11-3 of	
		3.24 Ares , Re Sy 470/2	
		of 8.44 Ares and Re Sy	
		470/15 of 4.70 Ares at	
		Block 32, Ward No. V,	
		TP No. 6822 of	
		Mazhuvannur Village,	
		Mazhuvannur GP,	
		Veettoor Desom,	
		Puthencruz SRO,	
		Kunnathunadu Taluk,	
		Ernakulam (Dist),	
		kerala standing in the	
		name of M/s. KLM	
		Axiva Finvest Limited.	
		3. EM of 19.94 Ares	
		(49.25 cents) of dry residental vacant land	
		under Re Sy No 385/2-	
		2-4 of 6.07 Ares, Re Sy	
		No 385/2-2-5 of 7.80	
		Ares and Re Sy No	
		385/2-2-6 of 6.07 Ares	
		(Combined Old Sy No.	
		100/10) at Block 6, TP	
		No. 1957, Koovappady	
		village, Koovappady	
		GP, Imuri Desom,	
		Perumbavoor SRO,	
		Kunnathunad Taluk,	
		Ernakulam (Dist)	
		` ′	
		Kerala, in the name of	

Lender's Name and Type of facility	Date of Sanction	Amount Sanctioned (₹ in lakhs)	Principal outstand ing (₹ in lakhs)	Repayment Date/Schedule	Security and Guarantee	Credi t Ratin g	Asset Classifi cation
					M/s. KLM Axiva Finvest Limited. Guarantors: 1. Shibu T Varghese 2. Biji Shibu		
State Bank of India – Cash Credit	December 29,2023	2,500.00	2,193.29	Repayable On Demand	Primary: 1. Hypothecation of Book Debts , Loan Receivables and other Current Assets on First Pari Passu basis with Debenture Trustees of the Company and other Banks in MBA. Collateral: 1. Exclusive Equitable Mortage charge over the commercial plot	Rating s BBB-	Standar d
					bearing survey number:Sy.no 549,570/3-2,570 /3-3, Situated at door no 5/699, muringoor Thekkummuri, Chalakkudy. 680308, Admeasuring total Area:4.09 Acres,Belonging to KLM Axiva Finvest		

				_
		Limited(Sale Deed		
		No.561/2019).		
		2.Exclusive Equitable		
		Mortgage charge over		
		the Commercial Plot		
		bearing		
		o our mg		
		Survey Number: Sy. No		
		379 /1,-2 and 379 /2,		
		situated near		
		Vallakkunnu		
		v anakkumu		
		junction, Oppo. Two		
		Pole Structure No.		
		IIKU/RS/207, R S		
		Road, Vallakkunnu,		
		· · · · · · · · · · · · · · · · · · ·		
		Irinjalakuda, Thrissur		
		680683 Admeasuring		
		Total Area: 2.93 Acres,		
		Belonging to KLM		
		Axiva Finvest Limited		
		[Sale Deed No		
		1291'/2022).		
		3.Exclusive Equitable		
		Mortgage charge over		
		the Commercial plot		
		bearing		
		Survey Number: Sy. No		
		L267 /g-z,with a		
		•		
		0		
		bearing Door No		
		30/564 of		
		Kothamangalam		
		Municipality, in		
		Kothamingalam		
		Village,Kothamangala		
		m Taluh Ernakulam		
		District, Admeasuring		
		Total Ar."" 7.78		
		Ares,Belonging to		
		KLM Axiva Finvest		
		Limited (sale Deed No		
		836/2022).		
		4.Exclusive Equitable		
		Mortgage Charge over		
		the commercial		
		building bearing Survey		
1	<u> </u>		l l	—

Lender's Name and Type of facility	Date of Sanction	Amount Sanctioned (₹ in lakhs)	Principal outstand ing (₹ in lakhs)	Repayment Date/Schedule	Security and Guarantee	Credi t Ratin g	Asset Classifi cation
					number: Re-Sy. No 26/2, all in block no.280, situated in Edappally North Village, Kanayannur Taluk, Ernakulam District, Admeasuring Total Area: 3.24 Ares, Belonging to KLM Axiva Finvest Limited (Sale Deed No 1854/2019) and commercial building bearing survey Number: Re-sy. No 26, all in block no.280, situated in Edappally North Village, Kanayannur Talulq Ernakulam District Admeasuring Total Area: 1.75 Ares, Belonging to Shibu T V Sale Deed No 5327/2014). 5.Exclusive Charge (Lien) Over the Fixed Deposit of ₹21.85 Crs (₹11.85 Crs + ₹10.00 Cr) held in the name of the company with SBI		
Kotak Mahindra Prime Vehicle Loan	August 25,2023 September 26,2023	68.96	61.11		Primary: Hypothecation of vehicle.	NA	Standar d

Lender's	Date of	Amount	Principal	Repayment	Security and	Credi	Asset
Name and	Sanction	Sanctioned	outstand	Date/Schedule	Guarantee	t	Classifi
Type of		(₹ in lakhs)	ing			Ratin	cation
facility		(X III IAKIIS)	(₹ in			g	
			lakhs)				
			ŕ				
Total		18,968.96	15,777.2				
			5				

Penalty Clause

- 1. For the loans from State Bank of India,
 - a. Enhanced rate of interest as under cumulatively subject to a maximum of 5% will be charged for the period of delay in respect of:

Irregularity in Cash Credit/Overdraft Account/ Term Loan Account	Rate of Penal Interest.
a) Irregularity upto 60 Days	2% per annum on the irregular portion for the period of irregularity.
b) Continuous irregular for a period beyond 60 days	5% per annum on the outstanding for the period of irregularity.

- b. Pre-closure charges 2% of the outstanding amount being take over (20% concession permitted)
- 2. For the loan from Indian Overseas Bank,
 - a. Pre-closure charges: 2.00% even if the limits are Taken over by other bank/inst. or paid from own Resources
 - b. Commitment charges for non-utilization of limits.
- 3. For the loan from Dhanlaxmi Bank,
 - a. Penal interest as stipulated by the bank from time to time will be charged in case of default in payment of interest/installments, non-submission of prescribed return or default in observing any the terms and conditions of the advance sanction.
 - b. In case of premature closure of the facility prepayment/pre closure charges fixed by the bank from time to time is binding on the borrower as advised by the Bank.
- 4. For the loan from South Indian Bank,
 - a. Penal Charges -2% p.a. will be charges as per rules for any defaults and/or non-compliances of any of the sanction stipulations.
 - b. Penal interest of 2% p.a. will also be charged in the event of limit being not renewed within the validity period.
 - c. Pre closure charges should be collected for all operative limits(OD/CC/PC/BP/DC/FBP except UBP/UBD) if closed during the currency of the sanction, even if the limit is sanctioned for more than 1 year which is 3%.

Rescheduling

- 1. For the loans from State Bank of India,
 - a. Rephasement of Loans/ Deferment in Loan Installments -0.05% of the limit, minimum Rs. 2,000/- and max. Rs. 1,00,000/-

- 2. For the loan from Indian Overseas Bank,
 - a. Rephasement of loan/Change /modification/waiver of terms and conditions of sanction.

Event of Default

NA

External Commercial Borrowings

As on March 31, 2024, our Company has not taken any external commercial borrowings.

Secured Redeemable Non-Convertible Debentures

i. Private Placement of secured unlisted redeemable non-convertible debentures

The Company has issued on private placement basis, secured, unlisted, redeemable, non-convertible debentures under various series of which ₹ 727.08 lakhs is cumulatively outstanding as on March 31, 2024, the details of which are set forth below:

Series	ISIN	Tenur e or/ period of Matur ity	Coupo n (p.a.) in %	Amou nt outsta nding as on March 31,202 4 (₹ in lakhs)	Date of Allotme nt	_	it Rati	Secured /unsecur ed	Security
2023-24	INE01I50 7901 INE01I50 7919 INE01I50 7927	18 to 36 Month s	10.00 % to 10.60 %	727.08	October 07, 2023	April 07, 2025 to October 07, 2026	NA	Secured	The principal amount of the NCDs issued in terms of the offer letter together with all interest due on the NCDs, shall be secured by way of a first ranking pari passu charge with existing secured creditors, on all movable assets, including book debts and receivables, cash and bank balances, other movable assets, loans and advances, both present and future of the Company, equal to the value of one time of the NCDs outstanding plus interest accrued thereon.
Total				727.08					

ii) Secured Redeemable non-convertible debentures (public issue):

a. Public Issue I

The Company has issued by way of public issue, secured, listed, redeemable, non-convertible debentures of which ₹ 1,424.10 lakhs is outstanding as on March 31, 2024, the details of which are set forth below:

Series of NCD	ISIN	Te no r/ Pe ri od of m at ur ity	Co upo n (p.a .) in %	Amou nt outsta nding as on March 31, 2024 (₹ in	Date of allotment	Redem ption Date/ Sched ule	Credit Rating	Secu red/ Unse cure d	Security
Non Conver tible Debent ures 2018- 19 Series (Public Issue I)	INE01I5 07091	6 Ye ars	12. 25 %	1,424.1	November 06, 2018	Novem ber 5, 2024	CARE BBB-; Stable	Secured	The principal amount of the secured NCDs to be issued in terms of the prospectus together with all interest due on the secured NCDs, as well as all costs, charges, all fees, remuneration of Debenture Trustee and expenses payable in respect thereof shall be secured by way of first ranking pari passu charge with the existing secured creditors on all movable assets and fixed assets, including book debts and receivables, cash and bank balances, loans and advances, both present and future of our Company equal to the value of one time of the secured NCDs outstanding plus interest accrued thereon and first ranking pari passu charge on the immovable property situated at Theni District, Periyakulam Reg. Dt., Thevaram SRO, Uthampalyam Taluk, Kombai Village, Malligai Nagar, Plot No.10 in Survey No. 595/1.

b. Public Issue II

The Company has issued by way of public issue, secured, listed, redeemable, non-convertible debentures of which $\stackrel{?}{\sim} 2,982.19$ lakhs is outstanding as on March 31, 2024, the details of which are set forth below:

Series	ISIN	Ten	Cou	Amou	Date of	Redem	Credi	Secu	Security
of		or/P	pon	nt	allotment	ption	t	red/	
NCD		erio	(p.a.	outsta		Date/	Ratin	Unse	
		d of) in	nding		Sched	g	cure	
		mat	%	as on		ule		d	
		urity		March					
				31,					
				2024					

				(₹ in					
Non Conver tible Debent ures 2019 - 20 Series (Public Issue II)	INE0115 07166 INE0115 07174 INE0115 07190	5 Year s to 75 Mon ths	11.7 3% to 12.0 0%	2,982.1	Octobe r 03,201 9	Octobe r 1, 2024 to Januar y 02, 2026	CAR E BBB- ; Stable	Secured	The principal amount of the NCDs to be issued in terms of the prospectus together with all interest due on the NCDs, as well as all costs, charges, all fees, remuneration of Debenture Trustee and expenses payable in respect thereof shall be secured by way of first ranking pari passu charge with existing secured creditors, on all movable assets and fixed assets, including book debts and receivables, cash and bank balances, loans and advances, both present and future of the Company equal to the value of one time of the NCDs outstanding plus interest accrued thereon and first ranking pari passu charge on the immovable property situated at Plot No. 10 & Plot No. 15. Malligai Nagar, Kombai Village, Uthampalaym Taluk, Theni District, Tamil Nadu

c. Public Issue III

The Company has issued by way of public issue, secured, listed, redeemable, non-convertible debentures of which ₹3,938.33 lakhs is outstanding as on March 31, 2024, the details of which are set forth below:

Serie s of NCD	ISIN	Tenor/ Period of maturi ty	Coupo n (p.a.) in %	Amount outstan ding as on March 31, 2024 (₹ in	Date of allotment	Red emp tion Date / Sche dule	Credi t Ratin g	Secu red/ Unse cure d	Security
Non Conv ertibl e Debe ntures 2020 - 21 Series (Publi c	INE0115 07273 INE0115 07281 INE0115 07299	5 Years to 75 Month s	11.73% To 12.00%	3,938.33	July 01, 2020	July 01, 2025 to Octo ber 01, 2026	CAR E BBB- ; Stable	Secu red	The principal amount of the secured NCDs to be issued in terms of the prospectus together with all interest due on the secured NCDs, as well as all costs, charges, all fees, remuneration of Debenture Trustee and expenses payable in respect thereof shall be secured by way of first ranking pari passu charge with the

Serie s of NCD	ISIN	Tenor/ Period of maturi ty	Coupo n (p.a.) in %	Amount outstan ding as on March 31, 2024 (₹ in	Date of allotment	Red emp tion Date / Sche dule	Credi t Ratin g	Secu red/ Unse cure d	Security
Issue III)									existing secured creditors on all movable assets and fixed assets, including book debts and receivables, cash and bank balances, loans and advances, both present and future of our Company equal to the value of one time of the secured NCDs outstanding plus interest accrued thereon and first ranking pari passu charge on the immovable property situated at Theni District, Periyakulam Reg. Dt., Thevaram SRO, Uthampalyam Taluk, Kombai Village, Malligai Nagar, Plot No.10 in Survey No. 595/1.

d. Public Issue IV

Series of NCD	ISIN	Ten or/P erio d of mat urity	Coup on (p.a.) in %	Amount outstan ding as on March 31, 2024 (₹ in	Date of illotement	Rede mptio n Date/ Sched ule	Credi t Ratin g	Secu red/ Unse cure d	Security
Non Conver tible Debent ures 2021 - 22 Series (Public Issue IV)	INE0115 07356 INE0115 07364 INE0115 07372 INE0115 07380 INE0115 07398	3 Year s to 79 Mon ths	11.00 % to 11.50 %	7,053.13	July 30, 2021	July 29, 2024 to Febru ary 29, 2028	CAR E BBB- ; Stable	Secu red	The principal amount of the NCDs to be issued in terms of this Prospectus together with all interest due on the NCDs, as well as all costs, charges, all fees, remuneration of Debenture Trustee and expenses payable in respect thereof shall be secured by way of first ranking pari passu charge with existing secured creditors, on all

				movable assets and fixed
				assets, including book debts
				and receivables, cash and
				bank balances, loans and
				advances, both present and
				future of the Company equal
				to the value of one time of
				the NCDs outstanding plus
				interest accrued thereon.

e. Public Issue V

The Company has issued by way of public issue, secured, listed, redeemable, non-convertible debentures of which $\stackrel{?}{\stackrel{?}{$}}$ 6,983.02 lakhs is outstanding as on March 31, 2024, the details of which are set forth below:

Series of NCD	ISIN	Ten or/P erio d of mat urity	Coup on (p.a.) in %	Amoun t outstan ding as on March 31, 2024 (₹ in	Date of allotmen	Rede mptio n Date/ Sched ule	Credi t Ratin g	Secu red/ Unse cure d	Security
Non Conver tible Debent ures 2021 - 22 Series (Public Issue V)	INE0115 07455 INE0115 07463 INE0115 07471 INE0115 07489 INE0115 07497	3 Year s to 80 Mon ths	10.50 % to 11.25 %	6,983.02	Novem ber 01, 2021	Octob er 31, 2024 to June 30, 2028	CAR E BBB- ; Stable	Secured	The principal amount of the NCDs to be issued in terms of the Prospectus together with all interest due on the NCDs, as well as all costs, charges, all fees, remuneration of Debenture Trustee and expenses payable in respect thereof shall be secured by way of first ranking pari passu charge with Existing Secured Creditors, on all movable assets and fixed assets, including book debts and receivables, cash and bank balances, loans and advances, both present and future of the Company equal to the value of one time of the NCDs outstanding plus interest accrued thereon.

f. Public Issue VI

The Company has issued by way of public issue, secured, listed, redeemable, non-convertible debentures of which ₹ 8,036.82 lakhs is outstanding as on March 31, 2024, the details of which are set forth below:

Series	ISIN	Ten	Coup	Amoun	Date	Redem	Credi	Secur	Security
of		or/	on	t	tme	ption	t	ed/Un	
NCD		Per		outstan	ent	Date/			

		iod of mat urit y	(p.a.) in %	ding as on March 31, 2024 (₹ in		Sched ule	Ratin g	secur ed	
Non Conver tible Debent ures 2021 - 22 Series (Public Issue VI)	INE01I50 7554 INE01I50 7562 INE01I50 7570 INE01I50 7588 INE01I50 7596	3 Years to 80 Mo nths	10.25 % to 11.25 %	8,036.82	March 17, 2022	March 15, 2025 to Novem ber 16, 2028	CAR E BBB-; Stable	Secur	The principal amount of the NCDs to be issued in terms of the Prospectus together with all interest due on the NCDs, as well as all costs, charges, all fees, remuneration of Debenture Trustee and expenses payable in respect thereof shall be secured by way of first ranking pari passu charge with Existing Secured Creditors, on all movable assets, including book debts and receivables, cash and bank balances, other movable assets, loans and advances, both present and future of the Company equal to the value of one time of the NCDs outstanding plus interest accrued thereon.

g. Public Issue VII

The Company has issued by way of public issue, secured, listed, redeemable, non-convertible debentures of which ₹ 14,688.09 lakhs is outstanding as on March 31, 2024, the details of which are set forth below:

Series of NCD	ISIN	Ten or/P erio d of mat urity	Cou pon (p.a.) in %	Amou nt outsta nding as on March 31, 2024 (₹ in	Date of allotme		Credit Rating	Secu red/ Unse cure d	Security
Non Conver tible Debent ures 2022 - 23 Series (Public	INE0115 07612 INE0115 07620 INE0115 07638 INE0115 07646 INE0115 07653	18 Mon ths to 82 Mon ths	9.10 % to 10.7 5%	14,688. 09	Octob er 18, 2022	April 17, 2024 to August 17, 2029	IND BBB- Stable	Secu red	The principal amount of the NCDs to be issued in terms of the Prospectus together with all interest due on the NCDs, as well as all costs, charges, all fees, remuneration of Debenture Trustee and expenses payable in respect thereof shall be secured by way of first ranking pari

Series of NCD	ISIN	Ten or/P erio d of mat urity	Cou pon (p.a.) in %	Amou nt outsta nding as on March 31, 2024 (₹ in	Date of allotme	Redem ption Date/ Sched ule	Credit Rating	Secu red/ Unse cure d	Security
Issue VII)	INE0115 07661 INE0115 07679 INE0115 07695								passu charge with Existing Secured Creditors, on all movable assets, including book debts and receivables, cash and bank balances, other movable assets, loans and advances, both present and future of the Company equal to the value of one time of the NCDs outstanding plus interest accrued thereon.

h. Public Issue VIII

The Company has issued by way of public issue, secured, listed, redeemable, non-convertible debentures of which ₹ 13,612.96 lakhs is outstanding as on March 31, 2024, the details of which are set forth below:

Series of NCD	ISIN	Ten or/P erio d of mat urity	Cou pon (p.a.) in %	Amo unt outst andin g as on Marc h 31, 2024 (₹ in	Date of llotment		Credit Rating	Secu red/ Unse cure d	Security
Non Conver tible Debent ures 2022 - 23 Series (Public Issue VIII)	INE01150 7703 INE01150 7711 INE01150 7729 INE01150 7737 INE01150 7745 INE01150 7752 INE01150 7760 INE01150 7778	400 Days to 82 Mon ths	9.25 % to 10.7 5%	13,61 2.96	Marc h 10, 2023	April 12, 2024 To Janua ry 09, 2030	IND BBB- Stable	Secured	The principal amount of the NCDs to be issued in terms of the Prospectus together with all interest due on the NCDs, as well as all costs, charges, all fees, remuneration of Debenture Trustee and expenses payable in respect thereof shall be secured by way of first ranking pari passu charge with existing secured creditors, on all movable assets, including book debts and receivables, cash and bank balances, other movable assets, loans and advances, both present and

Series of NCD	ISIN	Ten or/P erio d of mat urity	Cou pon (p.a.) in %	Amo unt outst andin g as on Marc h 31, 2024 (₹ in	Date of llotment	Credit Rating	Secu red/ Unse cure d	Security
	INE01150 7786 INE01150 7794							future of the Company equal to the value of one time of the NCDs outstanding plus interest accrued thereon.

i. Public Issue IX

The Company has issued by way of public issue, secured, listed, redeemable, non-convertible debentures of which $\stackrel{?}{\stackrel{?}{$}}$ 8,678.38 lakhs is outstanding as on March 31, 2024, the details of which are set forth below:

Series of NCD	ISIN	Ten or/ Per iod of mat urit y	C ou po n (p. a.) in %	Amo unt outst andin g as on Marc h 31, 2024 (₹ in	Date of allotment		Credit Rating	Secure d/Unse cured	Security
Non Conver tible Debent ures 2023 - 24 Series (Public Issue IX)	INE0115 07893 INE0115 07828 INE0115 07836 INE0115 07844 INE0115 07851 INE0115 07869 INE0115 07877 INE0115 07885 INE0115 07802 INE0115 07810	400 Day s to 82 Mo nths	9. 00 % to 10 .6 8 %	8,678. 38	Septem ber 12, 2023	Janua ry 10, 2025 to July 15, 2030	IND BBB- Stable	Secure d	The principal amount of the NCDs to be issued in terms of this Prospectus together with all interest due on the NCDs, as well as all costs, charges, all fees, remuneration of Debenture Trustee and expenses payable in respect thereof shall be secured by way of first ranking pari passu charge with Existing Secured Creditors, on all movable assets, including book debts and receivables, cash and bank balances, other movable assets, loans and advances, both present and future of the Company equal to the value of one time of the NCDs outstanding plus interest accrued thereon.

B. Corporate Guarantee

As on March 31, 2024, The Company has not any corporate guarantee.

C. Details of unsecured borrowings:

1. Commercial Papers

As on March 31, 2024, The Company has not issued any commercial papers.

2. Inter-Corporate Deposits and Loans

As on March 31, 2024, The Company has not borrowed by way of inter-corporate deposits and loans.

3. Loan from Directors and Relatives of Directors:

As on March 31, 2024, The Company has not taken any loan from Directors or relative of Directors.

4. Subordinated Debts

Our Company has issued on private placement basis, unsecured, redeemable, subordinated debts under various series of which ₹ 73,621.22 lakhs is cumulatively outstanding as on March 31, 2024, the details of which are set forth below:

Subordinated Debts Series	ISIN	Amount outstanding (₹ in lakhs)		Tenure	Coupon Rate in % (p.a.)	Redemption date	Credit rating
2017-18/A	NA	213.08	April 1, 2017 to March 31, 2018	5 - 6 years	12.00 % to 12.50%	April 1, 2022 to March 31, 2024	NA
2018-19/A	NA	1,052.98	April 1, 2018 to March 31, 2019	5 - 6 years	12.00 % to 12.50%	April 1, 2023 to March 31, 2025	NA
2019-20/A	NA	11,593.33	April 1, 2019 to December 31, 2019	60 - 75 months	11.50% to 12.50%	April 1, 2024 to March 31, 2026	NA
2020 - 22 ,2022-23 and 2023-24	NA	60,761.83	April 1, 2020 to March 31, 2024	60 - 79 months	11.00 % to 12.50%	April 1, 2025 to October 25, 2030	NA
Total		73,621.22					

5. Perpetual Debt Instrument

The Company has outstanding perpetual debts amounting to ₹ 3,538.53 lakhs as on March 31, 2024, the details of which are set forth below:

Perpetual Debts Instrumen t	ISIN	Amount outstandin g (₹ in lakhs)	Date of allotmen t	Tenure *	Redemptio n Date/ Schedule	Coupo n Rate in %(p.a.)	Credi t rating
PDI – I	INE01I50801 6 INE01I50802 4	1,015.50	January 21, 2022	10 years	-	11.75 % to 12.00%	NA

Perpetual Debts Instrumen t	ISIN	Amount outstandin g (₹ in lakhs)	Date of allotmen t	Tenure *	Redemptio n Date/ Schedule	Coupo n Rate in %(p.a.)	Credi t rating
PDI – II	INE01I50803 2 INE01I50804 0	1,428.43	June 30, 2022	10 years	-	11.75 % to 12.00%	NA
PDI – III	INE01I50805 7 INE01I50806 5	1,094.60	July 21, 2023	10 years	-	12.00%	NA
Total		3,538.53			-		

^{*}The company may exercise call option after 10 years.

6. Details of Unsecured Term Loans

As on March 31, 2024, The Company has not availed any unsecured term loans.

A. Servicing behaviour on existing debt securities, payment of due interest on due dates on financing facilities or debt securities

Our Company confirms that there has not been default upon or delay in payment of any interest and/or principal for the existing term loans, debt securities and other financial indebtedness in the preceding three years and the current financial year.

B. Details of any outstanding borrowings taken/ debt securities issued where taken/ issued (a) for consideration other than cash, whether in whole or in part, (b) at a premium or discount, or (c) in pursuance of an option as on March 31, 2024.

The Company has no amount of corporate guarantee or letter of comfort, contingent liability and has Nil outstanding borrowings taken/debt securities issued where taken/issued (a) for consideration other than cash, whether in whole or in part, (b) at a premium or discount, or (c) in pursuance of an option as on March 31, 2024.

C. Details of bank fund-based facilities/rest of borrowings (if any, including hybrid debt instruments such as foreign currency convertible bonds (FCCB) or optionally convertible debentures and preference shares from financial institutions or financial creditors as on March 31, 2024

The Company does not have any bank fund-based facilities /rest of borrowings (if any, including hybrid debt instruments such as foreign currency convertible bonds (FCCB) or optionally convertible debentures and preference shares from financial institutions or financial creditors as on March 31, 2024.

Restrictive covenants under the financing arrangements:

Many of the financing agreements include various restrictive conditions and covenants restricting certain corporate actions, and our Company is required to take the prior approval of the lender/Debenture Trustee before carrying out such activities. For instance, our Company, *inter alia*, is required to obtain the prior written consent in the following instances:

- (i) To declare/pay any dividend to the shareholders/stake holders.
- (ii) To repay monies brought in by the promoters / directors/principal shareholders and friends and relatives by way of deposits / loans / advances.
- (iii) Effect any change in the constitution of the organisation.
- (iv) Effect any change in the Unit's Capital Structure where shareholding of existing promoter(s) is diluted.
- (v) Implement any scheme of expansion / modernization / diversification / renovation or acquire any fixed assets during any accounting year, except such schemes which have already been approved by the Bank.
- (vi) Formulate any scheme of amalgamation or reconstruction or merger or demerger.
- (vii) Invest by way of share capital or lend or advance funds to or place deposits with any other concern (including group companies). However, normal trade credit or security deposits in the normal course of business or advances to employees can be excluded.
- (viii) Enter into borrowing arrangements either secured or unsecured with any other bank, Financial Institution, company or person.
- (ix) Undertake guarantee obligations on behalf of any other company, firm, director or person.
- (x) Declare dividends for any year except out of profits relating to that year after making all due and necessary provisions and provided further that no default had occurred in any repayment obligations.
- (xi) Transfer of controlling interest or effect any drastic change in their management setup including resignation of directors, promoters, key managerial personnel.
- (xii) Securitization of loan assets of the Company.
- (xiii) Effect any change in the remuneration payable to the Directors / Partners, etc. either in the form of siting fees or otherwise.
- (xiv) Pay guarantee commission to the guarantors whose guarantees have been stipulated / furnished for the credit limits sanctioned by the Bank.
- (xv) Create any further charge, lien or encumbrance over the assets and properties of the Unit/Guarantors to be charged / charged to the Bank in favour of any other bank, Financial Institution, firm or person.
- (xvi) Sell, assign, mortgage or otherwise dispose off any of the fixed assets charged to the Bank.
- (xvii) Undertake any trading activity other than the sale of produce arising out of its own manufacturing / trading operations.
- (xviii) Open any account with any other bank.
- (xix) Undertake any expansion/ modernization/ diversification programme/new line of business or manufacture other than incurring routine capital expenditure.
- (xx) Change the accounting system/ policies in regard to stock valuation, depreciation of fixed assets, payment of dividends etc.
- (xxi) Enter into contractual obligation of a long term nature for an unrelated activity.
- (xxii) Issuance of Bank guarantees with auto renewal clause except in favour of government departments for business purposes.
- (xxiii) Approach Capital market for mobilizing additional resources in form of debt or equity.

SECTION VI - ISSUE RELATED INFORMATION

ISSUE STRUCTURE

Public Issue by our Company of NCDs of face value $\ref{1,000}$ each, for an amount aggregating up to $\ref{1,500}$ lakhs with an option to retain over-subscription up to $\ref{1,500}$ lakhs, aggregating to a total of $\ref{1,500}$ lakhs on the terms and in the manner set forth herein.

The Issue has been authorised by resolution of the Board passed during meeting held on April 1, 2024.

Principal Terms and Conditions of the Issue

Terms and Conditions in connection with the NCDs

Issuer	KLM Axiva Finvest Limited		
Security Name (Name	KLM NCD X		
of the non-convertible			
securities which includes	For Coupon and Maturity Year, please refer to 'Terms of NCDs' on page 158.		
(Coupon/ dividend, Issuer			
Name and maturity year)			
e.g. 8.70% XXX 2015.)			
Lead Manager	Vivro Financial Services Private Limited		
Debenture Trustee	Vistra ITCL (India) Limited		
Registrar to the Issue	KFin Technologies Limited		
Type and nature of	Secured redeemable non-convertible debentures		
Instrument			
Face Value of NCDs	₹ 1,000		
_(₹/NCD)			
Issue Price (₹/NCD)	₹ 1,000		
Minimum Application	5 NCDs i.e. ₹ 5,000 (across all options of NCDs)		
In multiples, of	One NCD after the minimum application		
Seniority	Senior (the claims of the Debenture Holders holding NCDs shall be superior to		
	the claims of any unsecured creditors, subject to applicable statutory and/or		
	regulatory requirements).		
	The NCDs would constitute secured obligations of our Company and shall		
	have first ranking pari passu charge with existing secured creditors, on all		
	movable assets including book debts and receivables, cash and bank balances,		
	other movable assets, loans and advances, both present and future of the		
	Company equal to the value of one time of the NCDs outstanding plus interest		
-	accrued thereon.		
Mode of Issue	Public Issue		
Mode of Allotment	In dematerialised form		
Mode of Trading	NCDs will be traded in dematerialised form		
Minimum Subscription	Minimum subscription is 75% of the Base Issue, i.e. ₹ [□] lakhs		
Base Issue	₹7,500 lakhs		
Option to retain over	₹7,500 lakhs		
subscription			
Stock Exchange proposed	BSE Limited, the Designated Stock Exchange		
for listing of the NCDs			
Listing and timeline for	The NCDs shall be listed within 6 Working Days of Issue Closing Date		
Listing			
Depositories	NSDL and CDSL		

Description regarding Security (where applicable) including type of security (movable/ immovable/ tangible type of etc.), charge (pledge/ hypothecation/ mortgage etc.), date of creation of security/ likely date of creation of security, minimum security cover, revaluation, replacement of security, interest to the debenture holder over and above the coupon rate as specified in the Debenture Trust Deed and disclosed in this Draft Prospectus

The principal amount of the NCDs to be issued in terms of this Draft Prospectus together with all interest due on the NCDs, as well as all costs, charges, all fees, remuneration of Debenture Trustee and expenses payable in respect thereof shall be secured by way of first ranking *pari passu* charge with existing secured creditors, on all movable assets, including book debts and receivables, cash and bank balances, other movable assets, loans and advances, both present and future of the Company equal to the value of one time of the NCDs outstanding plus interest accrued thereon.

The tentative date of creation of the security for the NCDs shall be finalised upon execution of the Debenture Trust Deed.

Replacement of security – Our Company shall within such period as may be permitted by the Debenture Trustee, furnish to the Debenture Trustee as additional security, if the Debenture Trustee is of the opinion that during the subsistence of these presents, the security for the NCDs has become inadequate on account of the margin requirement as provided in the financial covenants and conditions and the Debenture Trustee has, accordingly, called upon our Company to furnish such additional security. In such case, our Company shall, at its own costs and expenses, furnish to the Debenture Trustee such additional security, in form and manner satisfactory to the Debenture Trustee, as security for the NCDs and upon creation of such additional security, the same shall vest in the Debenture Trustee subject to all the trusts, provisions and covenants contained in these presents. For further details, please refer to the agreed form of the Debenture Trust Deed.

Minimum security cover: Please refer to "- Security Cover" below.

Interest of the debenture holder over and above the coupon rate as specified in the Debenture Trust Deed and disclosed in this Draft Prospectus: N.A.

Security Cover

Our Company shall maintain a minimum 100 percent security cover on the outstanding balance of the NCDs plus accrued interest thereon

Who can apply/Eligible Investors

Category I

- Resident Public Financial Institutions as defined in Section 2(72) of the Companies Act 2013, statutory corporations including state industrial development corporations;
- Scheduled commercial banks, co-operative banks, regional rural banks, and multilateral and bilateral development finance institutions which are authorised to invest in the NCDs;
- Provident Funds of minimum corpus of ₹ 2,500 lakhs, Pension Funds of minimum corpus of ₹ 2,500 lakhs, Superannuation Funds and Gratuity Fund, which are authorised to invest in the NCDs;
- Alternative Investment Funds, subject to investment conditions applicable to them under the Securities and Exchange Board of India (Alternative Investment Funds) Regulations, 2012;
- Resident venture capital funds registered with SEBI;
- Insurance Companies registered with the IRDA;
- National Investment Fund set up by resolution no. F. No. 2/3/2005-DDII dated November 23, 2005 of the Government of India published in the Gazette of India;
- Insurance funds set up and managed by the Indian army, navy or the air force of the Union of India or by the Department of Posts, India;
- Mutual Funds, registered with SEBI; and
- Systemically Important NBFCs.

Category II

- Companies falling within the meaning of Section 2(20) of the Companies Act 2013; bodies corporate and societies registered under the applicable laws in India and authorised to invest in the NCDs;
- Educational institutions and Associations of Persons and/or bodies established pursuant to or registered under any central or state statutory enactment; which are authorised to invest in the NCDs;
- Trust including Public/private charitable/ religious trusts which are authorised to invest in the NCDs;
- Association of persons
- Scientific and/or industrial research organisations, which are authorised to invest in the NCDs;
- Partnership firms in the name of the partners;
- Limited liability partnerships formed and registered under the provisions of the Limited Liability Partnership Act, 2008 (No. 6 of 2009); and
- Resident Indian individuals and Hindu undivided families through the Karta aggregating to a value exceeding ₹ 5 lakhs.

Category III*

- Resident Indian individuals; and
- Hindu undivided families through the Karta.
- * Applications aggregating to a value not more than ₹ 5 lakhs.

Credit Rating

Rating agency	Instrument	Rating symbol	Date of credit rating rationale letter	Amount rated	Rating Definition
Acuité Ratings & Research Limited	Non- convertible debentures	ACUITE BBB	June 11, 2024	₹15,000 lakhs	Instruments with this rating are considered to have moderate degree of safety regarding timely servicing of financial obligations and carry moderate credit risk.
India Ratings & Research Private Limited	Non- convertible debentures	IND BBB- /Stable	April 08, 2024	₹15,000 lakhs	Instruments with this rating are considered to have moderate degree of safety regarding

	timely				
	servicing of				
	financial				
	obligations				
	and carry				
	moderate				
	credit risk.				
Issue Size	Public Issue by our Company of NCDs aggregating up to ₹ 7,500 lakhs with				
Issue Size	an option to retain over-subscription up to ₹ 7,500 lakhs, aggregating to a total				
	of ₹ 15,000 lakhs.				
Pay-in date	Application Date. The entire Application Amount is payable on Application.				
Application Money	The entire Application Amount is payable on submitting the application.				
Record Date	The record date for payment of interest in connection with the NCDs or				
Record Bate	repayment of principal in connection therewith shall be 7 Days prior to the date				
	on which interest is due and payable, and/or the date of redemption. Provided				
	that trading in the NCDs shall remain suspended between the aforementioned				
	Record Date in connection with redemption of NCDs and the date of				
Issue Schedule	redemption or as prescribed by the Stock Exchange, as the case may be. The Issue shall be open from [•] to [•] with an option to close earlier as may				
issue Schedule	be determined by a duly authorised committee of the Board and informed by				
	way of newspaper publication on or prior to the earlier date of closure.				
Objects of the Issue	Please see "Objects of the Issue" on page 91.				
In case the Issuer is an	None				
NBFC and the objects of	Tone				
the Issue entail loan to any					
entity who is a 'group					
company'	M				
Put/Call Option Put date	None As specified in the Prospectus				
Put price	As specified in the Prospectus				
Call date	As specified in the Prospectus				
Call price	As specified in the Prospectus				
Put notification time	As specified in the Prospectus				
Call notification time	As specified in the Prospectus				
	Please see "Objects of the Issue" on page 91.				
the proceeds of the Issue	Trease see Cojects of the Issue on page 71.				
	As specified in the Prospectus				
redemption premium					
Step up/ Step down coupon	Not applicable				
rate	11				
Coupon payment	As specified in the Prospectus				
frequency					
Coupon payment dates	As specified in the Prospectus				
Coupon type (fixed,	As specified in the Prospectus				
floating or other structure)					
Coupon Reset Process	As specified in the Prospectus				
(including rates, spread,	•				
effective date, interest rate					
cap and floor etc).					
Working Days	If the date of payment of interest does not fall on a Working Day, then the				
	interest payment will be made on succeeding Working Day, however the				
•	calculation for payment of interest will be only till the originally stipulated				
holidays on payment	Interest Payment Date. The dates of the future interest payments would be as				
	per the originally stipulated schedule. In case the redemption date (also being				
	the last interest payment date) does not fall on a Working Day, the payment will				
	be made on the immediately preceding Working Day, along with				
	or made on the immediately preceding working Day, along with				

	coupon/interest accrued on the NCDs until but excluding the date of such
	payment.
Issue Opening Date	As specified in the Prospectus
Issue Closing Date	As specified in the Prospectus
Date of earliest closing of	As specified in the Prospectus
the issue, if any.	
Issue Timing	Issue shall remain open for subscription on Working Days from 10 a.m. to 5 p.m. (Indian Standard Time) during the period indicated above, except that the Issue may close on such earlier date as may be decided by the Board of Directors of our Company ("Board") or Debenture Committee of the Board. In the event of such early closure, our Company shall ensure that notice of such early closure is given to the prospective investors through advertisement in an English national daily newspaper and a regional daily newspaper in Telangana where the registered office is located, with wide circulation on or before such earlier date of closure. Application Forms for the Issue will be accepted only from 10:00 a.m. to 5:00 p.m. (Indian Standard Time) or such extended time as may be permitted by BSE, on Working Days during the Issue Period. On the Issue Closing Date, Application Forms will be accepted only between 10:00 a.m. to 3:00 p.m. and uploaded until 5:00 p.m. (Indian Standard Time) or such extended time as may be permitted by BSE.
Default interest Rate	In the event of any default in fulfilment of obligations by our Company under the Debenture Trust Deed, the Default Interest Rate payable to the Applicant shall be as prescribed under the Debenture Trust Deed.
Deemed Date of Allotment	The date on which the Board or a duly authorised committee approves the Allotment of NCDs. All benefits relating to the NCDs including interest on NCDs shall be available to Investors from the Deemed Date of Allotment. The actual allotment of NCDs may take place on a date other than the Deemed Date of Allotment.
Day count basis	Actual
Interest on Application	NA NA
Money Application	NA
Tenor	As specified in the Prospectus
Redemption Date	As specified in the Prospectus
Redemption Amount	The principal amount of the NCDs along with interest accrued on them, if any,
Redemption Amount	as on the Redemption Date
Dodomation numium/	
Redemption premium/ discount	Not applicable
	NA
Discount at which security	NA
is issued and the effective yield as a result of such	
•	
discount Transaction documents	This Droft Drosmostys road with any nations, cominands, addends thereto the
Transaction documents	This Draft Prospectus read with any notices, corrigenda, addenda thereto, the Debenture Trusteeship Agreement, the Debenture Trust Deed and other security documents, if applicable, and various other documents/agreements/undertakings, entered or to be entered by the Company with Lead Manager and/or other intermediaries for the purpose of this Issue
	including but not limited to the Debenture Trust Deed, the Debenture Trusteeship Agreement, the Public Issue Account Agreement, the Agreement with the Registrar and the Agreement with the Lead Manager. For further details, see "Material Contracts and Documents for Inspection" on page 288.
Conditions precedent to	including but not limited to the Debenture Trust Deed, the Debenture Trusteeship Agreement, the Public Issue Account Agreement, the Agreement with the Registrar and the Agreement with the Lead Manager. For further details, see "Material Contracts and Documents for Inspection" on page 288.
Conditions precedent to disbursement	including but not limited to the Debenture Trust Deed, the Debenture Trusteeship Agreement, the Public Issue Account Agreement, the Agreement with the Registrar and the Agreement with the Lead Manager. For further
	including but not limited to the Debenture Trust Deed, the Debenture Trusteeship Agreement, the Public Issue Account Agreement, the Agreement with the Registrar and the Agreement with the Lead Manager. For further details, see " <i>Material Contracts and Documents for Inspection</i> " on page 288. Other than the conditions specified in the SEBI NCS Regulations, there are no

Affirmative and Negative	The covenants precedent and subsequent to the Issue will be finalised upon		
covenants precedent and	execution of the Debenture Trust Deed which shall be executed within the		
subsequent to the Issue	timeline as specified under Regulation 18 of SEBI NCS Regulations. Further,		
•	in the event our Company fails to execute the Debenture Trust Deed within a		
	period specific under Regulation 18 of SEBI NCS Regulations, our Company		
	shall pay interest of at least 2% p.a. to each NCD Holder, over and above the		
	agreed coupon rate, till the execution of the Debenture Trust Deed.		
All covenants of the Issue	The Company shall comply with the representations and warranties, ger		
(including side letters,	covenants, negative covenants, reporting covenants and financial covenants as		
,	disclosed below under "Issue Structure - Covenants of the Issue" and mor		
1			
clause, etc)	specifically set out in the agreed form of the Debenture Trust Deed. Any		
	covenants later added shall be disclosed on the websites of the Stock Exchange,		
	where the NCDs are proposed to be listed.		
Events of default (including	Please refer to the chapter titled "Terms of Issue – Events of Default" on page		
manner of voting/	158		
conditions of joining inter			
creditor agreement)			
Cross Default	Please refer to the chapter titled "Terms of Issue – Events of Default" on page		
	158		
Creation of recovery	The creation of recovery expense fund will be finalised upon the execution of		
expense fund	the Debenture Trust Deed, as applicable in accordance with the applicable		
	provisions of SEBI NCS Regulations and other applicable laws. For further		
	details, please refer to the chapter titled "Terms of Issue – Recovery Expense		
	Fund" on page 158		
Conditions for breach of	The conditions for breach of covenants will be finalised upon execution of the		
covenants (as specified in	Debenture Trust Deed which shall be executed as per Regulation 18 of SEBI		
Secured Debenture Trust	NCS Regulations.		
Deed)			
Roles and responsibilities	Please refer to the chapter titled "Terms of Issue – Debenture Trustees for the		
of the Debenture Trustee	Debenture Holders" on page 158		
Risk factor pertaining to	Please see "Risk Factors" on page 17.		
the Issue	1 8		
Settlement Mode	Please refer to the chapter titled "Terms of Issue - Payment on Redemption"		
	on page 178		
Depository			
Depository Governing law and	NSDL and CDSL		
Governing law and	NSDL and CDSL The Issue shall be governed in accordance with the laws of the Republic of		
	NSDL and CDSL		

Note:

- (a) The Issue shall remain open for subscription on Working Days from 10 a.m. to 5 p.m. (Indian Standard Time) during the period indicated above, except that the Issue may close on such earlier date as may be decided by the Board of Directors of our Company ("Board") or Debenture Committee of the Board. In the event of such early closure, our Company shall ensure that notice of such early closure is given to the prospective investors through advertisement in an English national daily newspaper and a regional daily newspaper in Telangana where the registered office is located, with wide circulation on or before such earlier date of closure. Applications Forms for the Issue will be accepted only from 10:00 a.m. to 5:00 p.m. (Indian Standard Time) or such extended time as may be permitted by BSE, on Working Days during the Issue Period. On the Issue Closing Date, Application Forms will be accepted only between 10:00 a.m. to 3:00 p.m. and uploaded until 5:00 p.m. (Indian Standard Time) or such extended time as may be permitted by BSE.
- (b) In terms of Regulation 7 of the SEBI NCS Regulations, our Company will undertake this Issue of NCDs in dematerialized form. However, in terms of Section 8(1) of the Depositories Act, the Company, at the request of the Applicants who wish to hold the NCDs post allotment in physical form, will fulfil such request through the process of dematerialization, if the NCDs were originally issued in dematerialized form. However, any trading of the NCDs shall be compulsorily in dematerialised form only.
- (c) If there is any change in coupon rate pursuant to any event including lapse of certain time period or downgrade in rating, then such new coupon rate and the events which lead to such change will be disclosed

- by the Company.
- (d) While the debt securities are secured to the extent of hundred percent of the amount of the principal and interest or as per the terms of the issue document, in favour of debenture trustee, it is the duty of the debenture trustee to monitor that the security is maintained

Terms of the NCDs

As specified in the Prospectus

Interest and Payment of Interest

As specified in the Prospectus

Day count convention

Please refer to Annexure I for details pertaining to the cash flows of the Company in accordance with the SEBI Master Circular.

Please note that in case the NCDs are transferred and/or transmitted in accordance with the provisions of this Draft Prospectus read with the provisions of the Articles of Association of our Company, the transferee of such NCDs or the transferee of deceased holder of NCDs, as the case may be, shall be entitled to any interest which may have accrued on the NCDs subject to such Transferee holding the NCDs on the Record Date.

Terms of Payment

The entire face value per NCDs is payable on application. The entire face value per NCDs applied for will be blocked in the relevant ASBA Account maintained with the SCSB or under UPI mechanism (only for Retail Individual Investors), as the case may be, in the bank account of the Applicants that is specified in the ASBA Form at the time of the submission of the Application Form. In the event of Allotment of a lesser number of NCDs than applied for, our Company shall unblock the additional amount blocked upon application in the ASBA Account, in accordance with the terms of specified in "Terms of Issue – Manner of Payment of Interest/Redemption Amounts" on page 176.

Participation by any of the above-mentioned investor classes in this Issue will be subject to applicable statutory and/or regulatory requirements. Applicants are advised to ensure that applications made by them do not exceed the investment limits or maximum number of NCDs that can be held by them under applicable statutory and/or regulatory provisions.

Applications may be made in single or joint names (not exceeding three). Applications should be made by Karta in case the Applicant is an HUF. If the Application is submitted in joint names, the Application Form should contain only the name of the first Applicant whose name should also appear as the first holder of the depository account held in joint names. If the depository account is held in joint names, the Application Form should contain the name and PAN of the person whose name appears first in the depository account and signature of only this person would be required in the Application Form. This Applicant would be deemed to have signed on behalf of joint holders and would be required to give confirmation to this effect in the Application Form. Please ensure that such Applications contain the PAN of the HUF and not of the Karta.

In the case of joint Applications, all payments will be made out in favour of the first Applicant. All communications will be addressed to the first named Applicant whose name appears in the Application Form and at the address mentioned therein.

Applicants are advised to ensure that they have obtained the necessary statutory and/or regulatory permissions/consents/approvals in connection with applying for, subscribing to, or seeking Allotment of NCDs pursuant to this Issue. For further details, please see the chapter titled "Issue Procedure" on page 183.

Covenants of the Issue

As specified in the Prospectus

TERMS OF THE ISSUE

Authority for the Issue

This Issue has been authorised by the Board of Directors of our Company pursuant to a resolution passed at their meeting held on September 20, 2023 and April 1, 2024. Further, the present borrowing is within the borrowing limits under Section 180(1) (c) of the Companies Act, 2013 duly approved by the shareholders' *vide* their resolution passed at their EGM held on January 05, 2022.

Principal Terms & Conditions of this Issue

The NCDs being offered as part of the Issue are subject to the provisions of the SEBI NCS Regulations and the SEBI Master Circular, the applicable provisions of Companies Act, 2013, the Memorandum of Association and Articles of Association of our Company, the terms of the Draft Prospectus, the Application Forms, the terms and conditions of the Debenture Trusteeship Agreement, the Debenture Trust Deed, other applicable statutory and/or regulatory requirements including those issued from time to time by SEBI/the Government of India/BSE, RBI, and/or other statutory/regulatory authorities relating to the offer, issue and listing of securities and any other documents that may be executed in connection with the NCDs.

Ranking of NCDs

The NCDs being offered through this Issue would constitute direct and secured obligations of the Company and shall rank *pari passu* inter se, and subject to any obligations under applicable statutory and/or regulatory requirements, shall also, with regard to the amount invested, be secured by way of first charge on the identified movable assets of our Company. The claims of the NCD Holders shall be superior to the claims of any unsecured creditors, subject to applicable statutory and/or regulatory requirements. We have received necessary consents from the relevant lenders, debenture trustees and security trustees for creating an exclusive charge in favour of the Debenture Trustee in relation to the NCDs.

In terms of the SEBI Master Circular for Debenture Trustees, our Company is required to obtain permissions or consents from or provide intimations to the prior creditors for proceeding with this Issue, if pari passu security is sought to be created. However, exclusive charge by way of hypothecation of identified book debts of the Company is being provided as security for this Issue and these assets have no prior charge by any creditor of our Company.

Security

The Issue comprises of public issue of NCDs of face value of ₹ 1,000 each.

The principal amount of the NCDs to be issued in terms of this Draft Prospectus together with all interest due on the NCDs, as well as all costs, charges, all fees, remuneration of Debenture Trustee and expenses payable in respect thereof shall be secured by way of first ranking *pari passu* charge with existing secured creditors, on all movable assets, including book debts and receivables, cash and bank balances, other movable assets, loans and advances, both present and future of the Company equal to the value of one time of the NCDs outstanding plus interest accrued thereon.

Our Company will create the security for the NCDs in favour of the Debenture Trustee for the Debenture Holders holding the NCDs on the assets to ensure 100.00% security cover or higher security cover of the amount outstanding including interest in respect of the NCDs at any time.

In terms of the SEBI Master Circular for Debenture Trustees, our Company has entered into the Debenture Trusteeship Agreement and in furtherance thereof intends to enter into a deed of agreement with the Debenture Trustee for the benefit of the NCD Holders, ("**Debenture Trust Deed**"), the terms of which shall govern the appointment of the Debenture Trustee and the issue of the NCDs.

Under the terms of the Debenture Trust Deed, our Company will covenant with the Debenture Trustee that it will pay the Debenture Holders holding the NCDs the principal amount on the NCDs on the relevant redemption date and also that it will pay the interest due on the NCDs at the rate specified in this Draft Prospectus and in the

Debenture Trust Deed.

The Debenture Trust Deed will also provide that our Company may withdraw any portion of the security subject to prior written consent of the Debenture Trustee and/or may replace with another asset of the same or a higher value.

Our Company confirms that the Issue proceeds shall be kept in the Public Issue Account until the documents for creation of security i.e. the Debenture Trust Deed, is executed.

The NCDs shall be considered as secured only if the charged asset is registered with sub-registrar and/or RoC or CERSAI or Depository etc., as applicable, or is independently verifiable by the Debenture Trustee. Further, in the event our Company fails to execute the Debenture Trust Deed within a timeline specified under Regulation 18 of SEBI NCS Regulations, our Company shall pay interest of at least 2% p.a. to each NCD Holder, over and above the agreed coupon rate, till the execution of the Debenture Trust Deed

Debenture Redemption Reserve

Pursuant to Regulation 16 of the SEBI NCS Regulations and Section 71(4) of the Companies Act, 2013 states that where debentures are issued by any company, the company shall create a debenture redemption reserve out of the profits of the company available for payment of dividend. Rule 18(7) of the Companies (Share Capital and Debentures) Rules, 2014, as amended by Companies (Share Capital and Debentures) Amendment Rules, 2019, listed NBFC is not required to create a DRR in case of public issue of debentures. The rules further mandate that the company which is coming with a Public Issue shall deposit or invest, as the case may be, before the 30th day of April of each year a sum which shall not be less than 15% of the amount of its debentures maturing during the year ending on the 31st day of March of the next year in any one or more prescribed methods.

Accordingly, our Company is not required to create a DRR for the NCDs proposed to be issued through this Issue. Further, our Company shall deposit or invest, as the case may be, before the 30th day of April of each year a sum which shall not be less than 15% of the amount of its debentures maturing during the year ending on the 31st day of March of the next year in any one or more following methods: (a) in deposits with any scheduled bank, free from charge or lien; (b) in unencumbered securities of the Central Government or of any State Government; (c) in unencumbered securities mentioned in clauses (a) to (d) and (ee) of Section 20 of the Indian Trusts Act, 1882; (d) in unencumbered bonds issued by any other company which is notified under clause (f) of Section 20 of the Indian Trusts Act, 1882. The abovementioned amount deposited or invested, must not be utilized for any purpose other than for the repayment of debentures maturing during the year provided that the amount remaining deposited or invested must not at any time fall below 15% of the amount of debentures maturing during year ending on the 31st day of March of that year, in terms of the applicable laws.

Recovery Expense Fund

Pursuant to the SEBI circular SEBI/HO/MIRSD/CRADT/CIR/P/2020/207 dated October 22, 2020 ("SEBI Circular"), the creation of the recovery expense fund shall be in accordance with the SEBI Circular, as may be amended from time to time.

Settlement Guarantee Fund

Our Company will deposit amounts in the settlement guarantee fund in the manner as specified in the SEBI Master Circular, if applicable. This fund has been created under the SEBI Master Circular to ensure upfront collection of charges from eligible issuers at the time of allotment of debt securities.

Face Value

The face value of each NCD to be issued under this Issue shall be ₹ 1,000.

NCD Holder not a Shareholder

The NCD Holders will not be entitled to any of the rights and privileges available to the equity and/or preference

shareholders of our Company, except to the extent of the right to receive the annual reports of our Company and such other rights as may be prescribed under the Companies Act, 2013 and the rules prescribed thereunder and the SEBI Listing Regulations.

Rights of the NCD Holders

Some of the significant rights available to the NCD Holders are as follows:

- 1. The NCDs shall not, except as provided under the Companies Act, 2013, our Memorandum of Association and Articles of Association and/or the Debenture Trust Deed, confer upon the NCD Holders thereof any rights or privileges available to our members including the right to receive notices or annual reports of, or to attend and/or vote, at our general meeting. However, if any resolution affecting the rights attached to the NCDs is to be placed before the members, the said resolution will first be placed before the concerned registered NCD Holders for their consideration. The opinion of the Debenture Trustee as to whether such resolution is affecting the right attached to the NCDs is final and binding on NCD Holders. In terms of Section 136 of the Companies Act, 2013, holders of NCDs shall be entitled to a copy of the balance sheet and copy of trust deed on a specific request made to us.
- Subject to applicable statutory/regulatory requirements and terms of the Debenture Trust Deed, including requirements of the RBI, the rights, privileges and conditions attached to the NCDs may be varied, modified and/or abrogated with the consent in writing of the holders of at least three-fourths of the outstanding amount of the NCDs or with the sanction of a special resolution passed at a meeting of the concerned NCD Holders, provided that nothing in such consent or resolution shall be operative against us, where such consent or resolution modifies or varies the terms and conditions governing the NCDs, if the same are not acceptable to us.
- 3. Subject to applicable statutory/regulatory requirements and terms of Debenture Trust Deed, in case of NCDs held in (i) dematerialised form, the person for the time being appearing in the register of beneficial owners of the Depositories; and (ii) physical form on account of re-materialization, the registered NCD Holder or in case of joint-holders, the one whose name stands first in the register of debenture holders shall be entitled to vote in respect of such NCDs, either in person or by proxy, at any meeting of the concerned NCD Holders and every such NCD Holder shall be entitled to one vote on a show of hands and on a poll, his/her voting rights on every resolution placed before such meeting of the NCD Holders shall be in proportion to the outstanding nominal value of NCDs held by him/her.
- 4. The NCDs are subject to the provisions of the SEBI NCS Regulations and the SEBI Master Circular, the applicable provisions of Companies Act, 2013 and the Companies Act, 1956, our Memorandum and Articles of Association, the terms of this Draft Prospectus, the Prospectus, the terms and conditions of the Debenture Trust Deed, requirements of the RBI, other applicable statutory and/or regulatory requirements relating to this issue and listing, of securities and any other documents that may be executed in connection with the NCDs.
- 5. Subject to SEBI circular, SEBI/HO/MIRSD/MIRSD_RTAMB/P/CIR/2022/8 dated January 25, 2022, for NCDs in physical form on account of re-materialization, a register of debenture holders will be maintained in accordance with Section 88 and Section 94 of the Companies Act, 2013 and all interest and principal sums becoming due and payable in respect of the NCDs will be paid to theregistered holder thereof for the time being or in the case of joint-holders, to the person whose name stands first in the register of debenture holders as on the Record Date. For NCDs in dematerialized form, all interest and principal sums becoming due and payable in respect of the NCDs will be paid to the person for the time being appearing in the register of beneficial owners of the Depositories. In terms of Section 88(3) of the Companies Act, 2013, the register of beneficial owners maintained by a Depository for any NCD in dematerialised form under Section 11 of the Depositories Act shall be deemed to be a register of debenture holders for this purpose. The same shall be maintained at the Registered Office of our Company under Section 94 of the Companies Act, 2013 unless the same has been moved to another location after obtaining the consent of the NCD Holders as given thereunder.

- 6. A register of NCD Holders holding NCDs in physical form pursuant to rematerialisation of the NCDs issued pursuant to this Issue ("**Register of NCD Holder**") will be maintained in accordance with Section 88 of the Companies Act, 2013 and all interest/redemption amounts and principal sums becoming due and payable in respect of the NCDs will be paid to the registered holder thereof for the time being or in the case of joint-holders, to the person whose name stands first in the Register of NCD Holders as on the Record Date.
- 7. Subject to compliance with RBI requirements, NCDs can be rolled over only with the consent of the holders of at least 75% of the outstanding amount of the NCDs after providing at least 15 days' prior notice for such roll over and in accordance with the SEBI NCS Regulations. Our Company shall redeem the debt securities of all the debt securities holders, who have not given their positive consent to the roll-

The aforementioned rights of the NCD Holders are merely indicative. The final rights of the NCD Holders will be as per the terms of this Draft Prospectus, the Debenture Trust Deed to be executed between our Company and the Debenture Trustee.

Debenture Trustees for the NCD Holders

We have appointed Vistra ITCL (India) Limited to act as the Debenture Trustees for the NCD Holders in terms of Regulation 8 of the SEBI NCS Regulations and Section 71(5) of the Companies Act, 2013 and the rules prescribed thereunder. We and the Debenture Trustee will execute a Debenture Trust Deed *inter alia*, specifying the powers, authorities and obligations of the Debenture Trustee and us, within such period as specified under Regulation 18 of the SEBI NCS Regulations and on failure to do the same, we shall pay interest of at least two percent per annum to the NCD Holder(s), over and above the agreed coupon rate, till the execution of the trust deed, with respect to the NCDs. The NCD Holder(s) shall, without further act or deed, be deemed to have irrevocably given their consent to the Debenture Trustee or any of its agents or authorised officials to do all such acts, deeds, matters and things in respect of or relating to the NCDs as the Debenture Trustee may in its absolute discretion deem necessary or require to be done in the interest of the NCD Holder(s). Any payment made by us to the Debenture Trustee on behalf of the NCD Holder(s) shall discharge us *pro tanto* to the NCD Holder(s).

The Debenture Trustee will protect the interest of the NCD Holders in the event of default by us in regard to timely payment of interest and repayment of principal and they will take necessary action at our cost. It is it the duty of the debenture trustee to monitor the security cover is maintained, however, the recovery of 100% of the amount shall depend on the market scenario prevalent at the time of enforcement of the security.

Our Company shall not create any further encumbrances on the Security except with the prior approval of the Debenture Trustee. In the event of such request by our Company, the Debenture Trustee shall provide its approval for creation of further charges provided that our Company provides a certificate from a chartered accountant stating that after creation of such further charges, the required Security cover is maintained.

At any time before the Security constituted hereunder becomes enforceable, the Debenture Trustee, may, at the request of our Company and without any consent of the NCD Holders, do or concur our Company in doing all or any of the things which our Company might have done in respect of the Security as if no security had been created and particularly, but not by way of limitation, the following assent to any modification of any contracts or arrangements which may be subsisting in relation to the Security.

Events of Default

Subject to the terms of the Debenture Trust Deed, the Debenture Trustee at its discretion may, give notice to our Company specifying that the NCDs and/or any particular Options of NCDs, in whole but not in part are and have become due and repayable on such date as may be specified in such notice inter alia if any of the events listed below occurs. The description below is indicative and a complete list of events of default including cross defaults, if any, and its consequences will be specified in the Debenture Trust Deed:

- (1) Default in redemption of the debentures together with redemption premium, if any, interest accrued thereon as and when the same shall have become due and payable or payment of any other amounts in terms of the Debenture Trust Deed;
- (2) Default is committed in payment of the principal amount of the NCDs on the due date(s);
- (3) Default is committed in payment of any interest on the NCDs on the due date(s);
- (4) Default is committed in payment of any other amounts outstanding on the NCDs;
- (5) Default is committed if any information given by the Company in this Prospectus, the Transaction Documents and/or other information furnished and/or the representations and warranties given/deemed to have been given by the Company to the Debenture Holder(s)/ Beneficial Owner(s) for financial assistance by way of subscription to the Debenture is or proves to be misleading or incorrect in any material respect or is found to be incorrect:
- (6) Defaults in performance or compliance with one or more of its material obligations, covenant, condition or provisions in relation to the NCDs and/or the Transaction Documents, which default is incapable of remedy or, if in the reasonable opinion of the Debenture Trustee is capable of remedy;
- (7) If the Company creates any additional charge on the Secured Assets or any part thereof without the prior approval of the Debenture Trustee;
- (8) If in the opinion of the Debenture Trustee, the Security is in jeopardy;
- (9) An order is made or an effective resolution passed for the winding-up or dissolution, judicial management or administration of the Company, or the Company ceases or threatens to cease to carry on all or substantially all of its business or operations, except for the purpose of and followed by a reconstruction, amalgamation, reorganisation, merger or consolidation on terms approved by a Special Resolution of the NCD Holders;
- (10) The Company commences a voluntary proceeding under any applicable bankruptcy, insolvency, winding up or other similar law now or hereafter in effect, or consent to the entry of an order for relief in an involuntary proceeding under any such law, or consent to the appointment or taking possession by a receiver, liquidator, assignee (or similar official) for any or a substantial part of its property or take any action towards its reorganisation, liquidation or dissolution;
- (11) Any step is taken by Governmental Authority or agency or any other competent authority, with a view to the seizure, compulsory acquisition, expropriation or nationalisation of all or (in the opinion of the Debenture Trustee) a material part of the assets of the Company;
- (12) The Company without the consent of Debenture Trustee ceases to carry on its business or gives notice of its intention to do so;
- (13) If it is certified by an accountant or a firm of accountants appointed by the Debenture Trustee that the liabilities of the Company exceed its assets;
- (14) Default is committed if any extraordinary circumstances have occurred which makes it impossible for the Company to fulfil its obligations under the Debenture Trust Deed and/or the Debentures; If the Company is unable to pay its debts;
- (15) If it becomes unlawful for the company to perform any of its obligations under any transaction document;
- (16) Any event occurs which under the laws of any relevant jurisdiction has an analogous effect to any of the events referred to in any of the foregoing paragraphs; and
- (17) Any other event described as an Event of Default in this Prospectus and the Transaction Documents. Upon the occurrence of an Event of Default, the Debenture Trustee or the NCD Holders as the case maybe, shall enforce the Security and exercise the power of sale as set out under the Debenture Trust Deed or any other right over the hypothecated properties conferred on the Debenture Trustee under the Debenture Trust Deed, in accordance with SEBI Debenture Trustee Master Circular and other applicable law.

All expenses incurred by the Debenture Trustee after an Event of Default has occurred in connection with:

- i. preservation of the Company's assets (whether then or thereafter existing); and
- ii. collection of amounts due in respect of the NCDs; shall be payable by the Company

Minimum Subscription

In terms of the SEBI NCS Regulations, for an issuer undertaking a public issue of debt securities the minimum subscription for public issue of debt securities shall be 75% of the Base Issue. If our Company does not receive the minimum subscription of 75% of Base Issue being ₹5,625 lakhs, within the prescribed timelines under the Companies Act and any rules thereto, the entire Application Amount blocked shall be unblocked in the relevant ASBA Account(s) of the Applicants within eight working days from the Issue Closing Date or such time as may be specified by the Board. In the event the Application Amount has been transferred to the Public Issue Account

from the respective ASBA Accounts, such Application Amount shall be refunded from the Refund Account to the relevant ASBA Accounts(s) of the Applicants within eight working days from the Issue Closing Date, failing which the Company will become liable to refund the Application Amount along with interest at the rate 15 (fifteen) percent per annum for the delayed period.

Under Section 39(3) of the Companies Act, 2013 read with Rule 11(2) of the Companies (Prospectus and Allotment of Securities) Rules, 2014 if the stated minimum subscription amount is not received within the specified period, the application money received is to be credited only to the bank account from which the subscription was remitted. To the extent possible, where the required information for making such refunds is available with our Company and/or Registrar, refunds will be made to the account prescribed. However, where our Company and/or Registrar does not have the necessary information for making such refunds, our Company and/or Registrar will follow the guidelines prescribed by SEBI in this regard included in the SEBI Master Circular.

Market Lot and Trading Lot

Since trading of the NCDs is in dematerialised form, the tradable lot is one NCD.

Please note that the NCDs shall cease to trade from the Record Date (for payment of the principal amount and the applicable interest for such NCDs) prior to redemption of the NCDs.

Allotment in the Issue will be in Demat form in multiples of one NCD. For details of allotment, see "Issue Procedure" beginning on page 183.

Nomination facility to NCD Holder

In accordance with Rule 19 of the Companies (Share Capital and Debentures) Rules, 2014 ("**Rule 19**") and Section 72 of the Companies Act, 2013, the sole NCD Holder, or first NCD Holder, along with other joint NCD Holders' (being individual(s)), may nominate, in the Form No. SH.13, any one person in whom, in the event of the death of Applicant the NCDs Allotted, if any, will vest. Where the nomination is made in respect of the NCDs held by more than one person jointly, all joint holders shall together nominate in Form No. SH.13 any person as nominee. A nominee entitled to the NCDs by reason of the death of the original holder(s), will, in accordance with Rule 19 and Section 56 of the Companies Act, 2013, be entitled to the same benefits to which he or she will be entitled if he or she were the registered holder of the NCDs. Where the nominee is a minor, the holder(s) may make a nomination to appoint, in Form No. SH.14, any person to become entitled to NCDs in the event of the holder's death during minority. A nomination will stand rescinded on a sale/transfer/alienation of NCDs by the person nominating. A buyer will be entitled to make a fresh nomination in the manner prescribed. Fresh nomination can be made only on the prescribed form available on request at our Corporate Office or with the Registrar to the Issue.

NCD Holder(s) are advised to provide the specimen signature of the nominee to us to expedite the transmission of the NCD(s) to the nominee in the event of demise of the NCD Holder(s). The signature can be provided in the Application Form or subsequently at the time of making fresh nominations. This facility of providing the specimen signature of the nominee is purely optional.

In accordance with Rule 19, any person who becomes a nominee by virtue of the Rule 19, will on the production of such evidence as may be required by the Board, elect either:

- to register himself or herself as the holder of the NCDs; or
- to make such transfer of the NCDs, as the deceased holder could have made.

Further, the Board may at any time give notice requiring any nominee to choose either to be registered himself or herself or to transfer the NCDs, and if the notice is not complied with, within a period of 90 days, the Board may thereafter withhold payment of all interests or redemption amounts or other monies payable in respect of the NCDs, until the requirements of the notice have been complied with.

For all NCDs held in the dematerialized form, nominations registered with the respective Depository Participant of the Applicant would prevail. If the investors require changing their nomination, they are requested to inform their respective Depository Participant in connection with NCDs held in the dematerialized form.

A nomination may be cancelled or varied by nominating any other person in place of the present nominee, by the Debenture Holder who has made the nomination, by giving a notice of such cancellation or variation in the prescribed manner as per applicable laws. The cancellation or variation shall take effect from the date on which the notice of such variation or cancellation is received.

For all NCDs held in the dematerialised form and since the allotment of NCDs pursuant to this Issue will be made only in dematerialized mode, there is no need to make a separate nomination with our Company. The nominations registered with the respective Depository Participant of the Applicant would prevail. If the investors require changing their nomination, they are requested to inform their respective Depository Participant in connection with NCDs held in the dematerialised form.

Applicants who have opted for rematerialisation of NCDs and are holding the NCDs in the physical form should provide required details in connection with their nominee to our Company.

Jurisdiction

Exclusive jurisdiction for the purpose of the Issue is with the competent courts of jurisdiction in Kochi, Kerala India.

Application in the Issue

Applicants shall apply in this Issue in dematerialised form only, through a valid Application Form filled in by the Applicant along with attachment, as applicable. Further, Applications in this Issue shall be made through the ASBA facility only (including Applications made by UPI Investors under the UPI Mechanism).

In terms of Regulation 7 of the SEBI NCS Regulations, our Company will make public issue of the NCDs in the dematerialised form only.

However, in terms of Section 8(1) of the Depositories Act, our Company, at the request of the Investors who wish to hold the NCDs in physical form will rematerialise the NCDs. However, any trading of the NCDs shall be compulsorily in dematerialised form only.

Form of Allotment and Denomination of NCDs

As per the SEBI NCS Regulations, the trading of the NCDs on the Stock Exchange shall be in dematerialized form only in multiples of one (1) NCD ("Market Lot"). Allotment in this Issue to all Allottees, will be in electronic form i.e. in dematerialised form and in multiples of one NCD.

For details of allotment please see "Issue Procedure" on page 183.

Transfer/ Transmission of NCD(s)

The NCDs shall be transferred or transmitted freely in accordance with the applicable provisions of the Companies Act, 2013. The NCDs held in dematerialised form shall be transferred subject to and in accordance with the rules/procedures as prescribed by NSDL/ CDSL and the relevant DPs of the transfer or transferee and any other applicable laws and rules notified in respect thereof. The transferee(s) should ensure that the transfer formalities are completed prior to the Record Date. The seller should give delivery instructions containing details of the buyer's DP account to his depository participant.

In the absence of the same, interest will be paid/redemption will be made to the person, whose name appears in the register of debenture holders maintained by the Depositories. In such cases, claims, if any, by the transferees would need to be settled with the transferor(s) and not with the Company or Registrar.

For further details, see "Issue Structure" beginning on page [•], for the implications on the interest applicable to NCDs held by individual NCD Holders on the Record Date and NCDs held by non-individual NCD Holders on the Record Date. NCDs held in physical form, pursuant to any rematerialisation, as above, cannot be transferred. Any trading of the NCDs issued pursuant to this Issue shall be compulsorily in dematerialized form only. The procedure for transmission of securities has been further simplified vide the Securities and Exchange Board of India (Listing Obligations and Disclosure Requirements) (Fourth Amendment) Regulations, 2022 Gazette Notification no. SEBI/LAD-NRO/GN/2022/80 dated April 25, 2022.

Title

In case of:

- the NCDs held in the dematerialised form, the person for the time being appearing in the record of beneficial owners maintained by the Depository; and
- the NCD held in physical form, pursuant to any rematerialisation, the person for the time being appearing in the Register of NCD Holders as NCD Holder,

shall be treated for all purposes by our Company, the Debenture Trustee, the Depositories and all other persons dealing with such person as the holder thereof and its absolute owner for all purposes regardless of any notice of ownership, trust or any interest in it or any writing on, theft or loss of the Consolidated NCD Certificate issued in respect of the NCDs and no person will be liable for so treating the NCD Holder.

No transfer of title of an NCD will be valid unless and until entered on the register of NCD holders or the register of beneficial owners maintained by the Depositories prior to the Record Date. In the absence of transfer being registered, interest and/or maturity amount, as the case may be, will be paid to the person, whose name appears first in the register of the NCD Holders maintained by the Depositories and/or our Company and/or the Registrar, as the case may be. In such cases, claims, if any, by the purchasers of the NCDs will need to be settled with the seller of the NCDs and not with our Company or the Registrar. The provisions relating to transfer and transmission and other related matters in respect of our Company's shares contained in the Articles of Association of our Company and the relevant provisions of the Companies Act, 2013, shall apply, mutatis mutandis (to the extent applicable) to the NCD(s) as well.

Register of NCD Holders

No transfer of title of NCD will be valid unless and until entered on the Register of NCD Holders or the register and index of NCD Holders maintained by the Depository prior to the Record Date. In the absence of transfer being registered, interest and/or Maturity Amount, as the case may be, will be paid to the person, whose name appears first in the Register of NCD Holders maintained by the Depositories and/or our Company and/or the Registrar, as the case may be. In such cases, claims, if any, by the purchasers of the NCDs will need to be settled with the seller of the NCDs and not with our Company or the Registrar. The provisions relating to transfer and transmission and other related matters in respect of our Company's shares contained in the Articles of Association of our Company and the Companies Act shall apply, mutatis mutandis (to the extent applicable) to the NCDs as well.

Succession

Where NCDs are held in joint names and one of the joint holders dies, the survivor(s) will be recognized as the NCD Holder(s). It will be sufficient for our Company to delete the name of the deceased NCD Holder after obtaining satisfactory evidence of his death. Provided, a third person may call on our Company to register his name as successor of the deceased NCD Holder after obtaining evidence such as probate of a will for the purpose of proving his title to the debentures. In the event of demise of the sole or first holder of the Debentures, the Company will recognise the executors or administrator of the deceased NCD Holders, or the holder of the succession certificate or other legal representative as having title to the Debentures only if such executor or administrator obtains and produces probate or letter of administration or is the holder of the succession certificate or other legal representation, as the case may be, from an appropriate court in India. The directors of the Company in their absolute discretion may, in any case, dispense with production of probate or letter of administration or succession certificate or other legal representation. In case of death of NCD Holders who are holding NCDs in

dematerialised form, third person is not required to approach the Company to register his name as successor of the deceased NCD Holder. He shall approach the respective Depository Participant of the NCD Holder for this purpose and submit necessary documents as required by the Depository Participant.

Where a non-resident Indian becomes entitled to the NCDs by way of succession, the following steps have to be complied with:

- 1. Documentary evidence to be submitted to the Legacy Cell of the RBI to the effect that the NCDs were acquired by the non-resident Indian as part of the legacy left by the deceased NCD Holder.
- 2. Proof that the non-resident Indian is an Indian national or is of Indian origin.
- 3. Such holding by a non-resident Indian will be on a non-repatriation basis.

Joint-holders

Where two or more persons are holders of any NCD(s), they shall be deemed to hold the same as joint holders with benefits of survivorship subject to other provisions contained in the Articles.

Procedure for Re-materialization of NCDs

NCD Holders who wish to hold the NCDs in physical form may do so by submitting a request to their DP at any time after Allotment in accordance with the applicable procedure stipulated by the DP, in accordance with the Depositories Act and/or rules as notified by the Depositories from time to time. Holders of NCDs who propose to rematerialise their NCDs, would have to mandatorily submit details of their bank mandate along with a copy of any document evidencing that the bank account is in the name of the holder of such NCDs and their Permanent Account Number to the Company and the DP. No proposal for rematerialisation of NCDs would be considered if the aforementioned documents and details are not submitted along with the request for such rematerialisation.

Restriction on transfer of NCDs

There are no restrictions on transfers and transmission of NCDs allotted pursuant to this Issue. Pursuant to the SEBI Listing Regulations, NCDs held in physical form, pursuant to any rematerialisation, as above, cannot be transferred except by way of transmission or transposition, with effect from April 1, 2019.

Period of Subscription

Issue Opening Date	As specified in the Prospectus
Issue Closing Date	As specified in the Prospectus#
Pay In Date	Application Date. The entire Application Amount is payable on Application
Deemed Date of Allotment	The date on which the Board of Directors or the Committee thereof authorised
	by the Board approves the Allotment of the NCDs for the Issue or such date
	as may be determined by the Board of Directors/ Committee authorised by
	the Board thereof and notified to the Designated Stock Exchange. The actual
	Allotment of NCDs may take place on a date other than the Deemed Date of
	Allotment. All benefits relating to the NCDs including interest on NCDs shall
	be available to the Debenture Holders from the Deemed Date of Allotment.

#This Issue shall remain open for subscription on Working Days from 10:00 a.m. to 5:00 p.m. (Indian Standard Time) during the period indicated in the Prospectus,, except that this Issue may close on such earlier date or extended date(subject to a minimum period of three Working Days and a maximum period of 10 Working Days from the date of opening of the Issue and subject to not exceeding thirty days from filing the Prospectus with ROC as may be decided by the Board of Directors of our Company or Debenture Committee of the Board thereof, subject to compliance with Regulation 33A of the SEBI NCS Regulations. In the event of such early closure or extension of the Issue, our Company shall ensure that notice of the same is provided to the prospective investors

through an advertisement in all the newspapers in which pre-issue advertisement for opening of this Issue has been given on or before such earlier or initial date of Issue closure.

Applications Forms for the Issue will be accepted only from 10:00 a.m. to 5:00 p.m. (Indian Standard Time) or such extended time as may be permitted by the Stock Exchange, on Working Days during the Issue Period. On the Issue Closing Date, the Application Forms will be accepted only between 10:00 a.m. and 3:00 p.m. (Indian Standard Time) and uploaded until 5:00 p.m. or such extended time as may be permitted by the Stock Exchange.

Further, pending mandate requests for bids placed on the last day of bidding will be validated by 5:00 p.m. (Indian Standard Time) on one Working Day after the Issue Closing Date. For further details please refer to the chapter titled "Issue Related Information" on page 158 of this Draft Prospectus. Applications Forms for the Issue will be accepted only from 10:00 a.m. and 5:00 p.m. (Indian Standard Time) ("Bidding Period") during the Issue Period as mentioned above on all days between Monday and Friday (both inclusive barring public holiday) (a) by the Designated Intermediaries at the Bidding Centres, or (b) by the SCSBs directly at the Designated Branches of the SCSBs. Additionally, an Investor may also submit the Application Form, through the app or web interface of the Stock Exchange. On the Issue Closing Date Application Forms will be accepted only between 10.00 a.m. to 3.00 p.m. and until 5:00 p.m. (Indian Standard Time) or such extended time as may be permitted by Stock Exchange. It is clarified that the Applications not uploaded on the Stock Exchange Platform would be rejected. Further, pending mandate requests for bids placed on the last day of bidding will be validated by 5:00 p.m. (Indian Standard Time) on one Working Day post the Issue Closing Date.

Due to limitation of time available for uploading the Applications on the Issue Closing Date, Applicants are advised to submit their Application Forms one day prior to the Issue Closing Date and, no later than 3:00 p.m. (Indian Standard Time) on the Issue Closing Date. Applicants are cautioned that in the event a large number of Applications are received on the Issue Closing Date, there may be some Applications which are not uploaded due to lack of sufficient time to upload.

Such Applications that cannot be uploaded will not be considered for allocation under the Issue. Application Forms will only be accepted on Working Days during the Issue Period. Neither our Company, nor the Lead Manager, or Trading Members of the Stock Exchange are liable for any failure in uploading the Applications due to failure in any software/hardware systems or otherwise. Please note that the Basis of Allotment under the Issue will be on the basis of date of upload of each application into the electronic book of the Stock Exchange in accordance with the SEBI Master Circular. However, from the date of oversubscription and thereafter, the allotments will be made to the applicants on proportionate basis.

Basis of payment of Interest

NCDs once Allotted under any particular category of NCDs shall continue to bear the applicable tenor, Coupon/Yield and Redemption Amount as at the time of original Allotment irrespective of the category of Debenture Holder on any Record Date, and such Tenor, Coupon/Yield and Redemption Amount as at the time of original Allotment will not be impacted by trading of any options of NCDs between the categories of persons or entities in the secondary market.

Payment of Interest/Maturity Amount will be made to those NCD Holders whose names appear in the register of Debenture Holders (or to first holder in case of joint-holders) as on Record Date.

We may enter into an arrangement with one or more banks in one or more cities for direct credit of interest to the account of the Investors. In such cases, interest, on the interest payment date, would be directly credited to the account of those Investors who have given their bank mandate.

We may offer the facility of NACH, NEFT, RTGS, Direct Credit and any other method permitted by RBI and SEBI from time to time to help NCD Holders. The terms of this facility (including towns where this facility would be available) would be as prescribed by RBI. Please see, "Terms of the Issue – Manner of Payment of Interest / Redemption Amounts" at page 176.

Taxation

Income Tax is deductible at source at the rate of 10% on interest on debentures held by resident Indians as per the provisions of Section 193 of the IT Act (in case where interest is paid to Individual or HUF, no TDS will be deducted where interest paid is less than 5,000 and interest is paid by way of account payee cheque). Further, Tax will be deducted at source at reduced rate, or no tax will be deducted at source in the following cases:

- a) When the Assessing Officer issues a certificate on an application by a Debenture Holder on satisfaction that the total income of the Debenture holder justifies no/lower deduction of tax at source as per the provisions of Section 197(1) of the IT Act; and that a valid certificate is filed with the Company/ Registrar, at least 7 days before the relevant record date for payment of debenture interest;
- b) When the resident Debenture Holder with Permanent Account Number ('PAN') (not being a company or a firm) submits a declaration as per the provisions of section 197A(1A) of the IT Act in the prescribed Form 15G verified in the prescribed manner to the effect that the tax on his estimated total income of the financial year in which such income is to be included in computing his total income will be Nil. However, under section 197A(1B) of the IT Act, Form 15G cannot be submitted nor considered for exemption from tax deduction at source if the dividend income referred to in section 194, interest on securities, interest, withdrawal from NSS and income from units of mutual fund or of 236 Unit Trust of India as the case may be or the aggregate of the amounts of such incomes credited or paid or likely to be credited or paid during the financial year in which such income is to be included exceeds the maximum amount which is not chargeable to income tax;
- c) Senior citizens, who are 60 or more years of age at any time during the financial year, enjoy the special privilege to submit a self-declaration in the prescribed Form 15H for non-deduction of tax at source in accordance with the provisions of section 197A(1C) of the Act even if the aggregate income credited or paid or likely to be credited or paid exceeds the maximum amount not chargeable to tax, provided thatthe tax due on the estimated total income of the year concerned will be Nil.

In all other situations, tax would be deducted at source as per prevailing provisions of the IT Act. However, in case of NCD Holders claiming non-deduction or lower deduction of tax at source, as the case may be, the NCD Holder should furnish either (a) a declaration (in duplicate) in the prescribed form i.e. (i) Form 15H which can be given by individuals who are of the age of 60 years or more (ii) Form 15G which can be given by all applicants (other than companies, and firms), or (b) a certificate, from the Assessing Officer which can be obtained by all applicants (including companies and firms) by making an application in the prescribed form i.e. Form No.13. Further, eligible NCD Holders other than resident individuals or resident HUF investors, the following documents should be submitted with the Company/ Registrar, at least 7 days before the relevant record date for payment of debenture interest (i) copy of registration certificate issued by the regulatory authority under which the investor is registered, (ii) self-declaration for non-deduction of tax at source, and (iii) such other document a may be required under the Income Tax Act, for claiming non-deduction / lower deduction of tax at source and/or specified by the Company/Registrar, from time to time.

The aforesaid documents, as may be applicable, should be submitted at least 7 days before the relevant Record Date for payment of interest on the NCDs quoting the name of the sole/ first NCD Holder, NCD folio number and the distinctive number(s) of the NCD held, to ensure non-deduction/lower deduction of tax at source from interest on the NCD. The aforesaid documents for claiming non-deduction or lower deduction of tax at source, as the case may be, shall be submitted to the Registrar as per below details or any other details as may be updated on the website of the Issuer at www.klmaxiva.com or the Registrar at www.kfintech.com, from time to time. The investors need to submit Form 15H/ 15G/certificate in original from the Assessing Officer for each Fiscal during the currency of the NCD to claim non-deduction or lower deduction of tax at source from interest on the NCD. Tax exemption certificate/document, if any, must be lodged at the office of the Registrar to the Issue at least seven days prior to the Record Date or as specifically required, failing which tax applicable on interest will be deducted at source on accrual thereof in our Company's books and/or on payment thereof, in accordance with the provisions of the IT Act and/or any other statutory modification, enactment or notification as the case may be.

A tax deduction certificate will be issued for the amount of tax so deducted. Subject to the terms and conditions in connection with computation of applicable interest on the Record Date, please note that in case the NCDs are transferred and/or transmitted in accordance with the provisions of this Draft Prospectus read with the provisions of the Articles of Association of our Company, the transferee of such NCDs or the deceased holder of NCDs, as the case may be, shall be entitled to any interest which may have accrued on the NCDs.

Subject to the terms and conditions in connection with computation of applicable interest on the Record Date as stated in the section titled "Issue Procedure" on page [•], please note that in case the NCDs are transferred and/or transmitted in accordance with the provisions of this Prospectus read with the provisions of the Articles of Association of our Company, the transferee of such NCDs or the deceased holder of NCDs, as the case may be, shall be entitled to any interest which may have accrued on the NCDs.

Day Count Convention:

Interest shall be computed on actual/actual basis i.e. on the principal outstanding on the NCDs as per the SEBI Master Circular.

Effect of holidays on payments

If the date of payment of interest does not fall on a Working Day, then the interest payment will be made on succeeding Working Day (the "Effective Date"), however the calculation for payment of interest will be only till the originally stipulated Interest Payment Date. The dates of the future interest payments would be as per the originally stipulated schedule. Payment of interest will be subject to the deduction of tax as per Income Tax Act or any statutory modification or re-enactment thereof for the time being in force. In case the Maturity Date (also being the last Interest Payment Date) does not fall on a Working Day, the payment will be made on the immediately preceding Working Day, along with coupon/interest accrued on the NCDs until but excluding the date of such payment.

Illustration for guidance in respect of the day count convention and effect of holidays on payments.

The illustration for guidance in respect of the day count convention and effect of holidays on payments, as required by SEBI Master Circular is disclosed at page 290.

Maturity and Redemption

The NCDs issued pursuant to this Draft Prospectus have a fixed maturity date. The NCDs will be redeemed at the expiry of [•]days from the Deemed Date of Allotment. There is no put or call option available to any Investor.

Application Size

Each application should be for a minimum of 5 NCDs and multiples of one NCD thereof. The minimum application size for each application would be ₹ 5,000 (for all kinds of Options [\bullet] NCDs either taken individually or collectively) and in multiples of ₹ 1,000 thereafter.

Applicants can apply for any or all options of NCDs offered hereunder provided the Applicant has applied for minimum application size using the same Application Form.

Applicants are advised to ensure that application made by them do not exceed the investment limits or maximum number of NCDs that can be held by them under applicable statutory and or regulatory provisions.

Terms of Payment

The entire issue price of \gtrless 1,000 per NCD is blocked in the ASBA Account on application itself. In case of allotment of lesser number of NCDs than the number of NCDs applied for, our Company shall instruct the SCSBs to unblock the excess amount blocked on application in accordance with the terms of this Draft Prospectus.

Manner of Payment of Interest / Redemption Amounts

The manner of payment of interest / redemption in connection with the NCDs is set out below:

For NCDs held in dematerialised form:

The bank details will be obtained from the Depositories for payment of Interest / redemption amount as the case may be. Holders of the NCDs, are advised to keep their bank account details as appearing on the records of the depository participant updated at all points of time. Please note that failure to do so could result in delays in credit of Interest/ Redemption Amounts at the Applicant's sole risk, and the Lead Manager, our Company or the Registrar shall have no any responsibility and undertake no liability for the same.

For NCDs held in physical form on account of re-materialization:

In case of NCDs held in physical form, on account of rematerialisation, the bank details will be obtained from the documents submitted to the Company along with the rematerialisation request. For further details, please see "— *Procedure for Re-materialization of NCDs*" on page 173.

The mode of payment of Interest/Redemption Amount shall be undertaken in the following order of preference:

- 1. **Direct Credit/ NACH/ RTGS:** Investors having their bank account details updated with the Depository shall be eligible to receive payment of Interest / Redemption Amount, through:
 - i. **Direct Credit**. Interest / Redemption Amount would be credited directly to the bank accounts of the Investors, if held with the same bank as the Company.
 - ii. NACH: National Automated Clearing House which is a consolidated system of ECS. Payment of Interest / Redemption Amount would be done through NACH for Applicants having an account at one of the centres specified by the RBI, where such facility has been made available. This would be subject to availability of complete bank account details including Magnetic Ink Character Recognition (MICR) code wherever applicable from the depository. The payment of Interest / Redemption Amount through NACH is mandatory for Applicants having a bank account at any of the centres where NACH facility has been made available by the RBI (subject to availability of all information for crediting the Interest / Redemption Amount through NACH including the MICR code as appearing on a cheque leaf, from the depositories), except where applicant is otherwise disclosed as eligible to get Interest / Redemption Amount through NEFT or Direct Credit or RTGS.
 - iii. RTGS: Applicants having a bank account with a participating bank and whose Interest / Redemption Amount exceeds ₹ 2 lakhs, or such amount as may be fixed by RBI from time to time, have the option to receive the Interest / Redemption Amount through RTGS. Such eligible Applicants who indicate their preference to receive Interest / Redemption Amount through RTGS are required to provide the IFSC code in the Application Form or intimate our Company and the Registrar to the Issue at least 7 (seven) working days before the Record Date. Charges, if any, levied by the Applicant's bank receiving the credit would be borne by the Applicant. In the event the same is not provided, Interest / Redemption Amount shall be made through NECS subject to availability of complete bank account details for the same as stated above.
 - iv. NEFT: Payment of interest / redemption amount shall be undertaken through NEFT wherever the Applicants' bank has been assigned the Indian Financial System Code ("IFSC"), which can be linked to a Magnetic Ink Character Recognition ("MICR"), if any, available to that particular bank branch. IFSC Code will be obtained from the website of RBI as on a date immediately prior to the date of payment of the Interest / Redemption Amounts, duly mapped with MICR numbers. Wherever the Applicants have registered their nine-digit MICR number and their bank account number while opening and operating the de-mat account, the same will be duly mapped with the IFSC Code of that particular bank branch and the payment of Interest / Redemption Amount will be made to the Applicants through this method.
- 2. **Registered Post/Speed Post:** For all other NCD Holders, including those who have not updated their bank particulars with the MICR code, the Interest Payment / Redemption Amount shall be paid by way of Interest/ Redemption warrants dispatched through speed post/ registered post only to Applicants that have provided details of a registered address in India.

Printing of Bank Particulars on Interest/Redemption Warrants

As a matter of precaution against possible fraudulent encashment of Interest/ Redemption warrants due to loss or misplacement, the particulars of the Applicant's bank account are mandatorily required to be given for printing on the orders/ warrants. In relation to NCDs held dematerialised form, these particulars would be taken directly from the depositories. In case of NCDs held in physical form on account of rematerialisation, the investors are advised to submit their bank account details with our Company / Registrar at least 7 (seven) working days prior to the Record Date failing which the orders / warrants will be dispatched to the postal address of the holder of the NCD as available in the records of our Company. Bank account particulars will be printed on the warrants which can then be deposited only in the account specified.

Loan against NCDs

Pursuant to RBI Circular dated June 27, 2013, our Company, being an NBFC, is not permitted to extend any loans against the security of its NCDs.

Buy Back of NCDs

Our Company may, at its sole discretion, from time to time, consider, subject to applicable statutory and/or regulatory requirements, buyback of NCDs, upon such terms and conditions as may be decided by our Company.

Our Company may from time to time invite the NCD Holders to offer the NCDs held by them through one or more buy-back schemes and/or letters of offer upon such terms and conditions as our Company may from time to time determine, subject to applicable statutory and/or regulatory requirements. Such NCDs which are bought back may be extinguished, re-issued and/or resold in the open market with a view of strengthening the liquidity of the NCDs in the market, subject to applicable statutory and/or regulatory requirements.

Procedure for Redemption by NCD Holders

The procedure for redemption is set out below:

NCDs held in physical form on account of re-materialization:

No action would ordinarily be required on the part of the NCD Holder at the time of redemption and the redemption proceeds would be paid to those NCD Holders whose names stand in the register of NCD Holders maintained by us on the Record Date fixed for the purpose of Redemption. However, our Company may require that the NCD certificate(s), duly discharged by the sole holder/all the joint-holders (signed on the reverse of the NCD certificate(s)) be surrendered for redemption on maturity and should be sent by the NCD Holder(s) by Registered Post with acknowledgment due or by hand delivery to our office or to such persons at such addresses as may be notified by us from time to time. NCD Holder(s) may be requested to surrender the NCD certificate(s) in the manner as stated above, not more than three months and not less than one month prior to the redemption date so as to facilitate timely payment.

We may at our discretion redeem the NCDs without the requirement of surrendering of the NCD certificates by the holder(s) thereof. In case we decide to do so, the holders of NCDs need not submit the NCD certificates to us and the redemption proceeds would be paid to those NCD Holders whose names stand in the register of NCD Holders maintained by us on the Record Date fixed for the purpose of redemption of NCDs. In such case, the NCD certificates would be deemed to have been cancelled. Also see "Payment on Redemption" on page 178.

NCDs held in electronic form:

No action is required on the part of NCD Holder(s) at the time of redemption of NCDs.

Payment on Redemption

The manner of payment of redemption is set out below:

NCDs held in physical form on account of re-materialisation:

The payment on redemption of the NCDs will be made by way of cheque/pay order/ electronic modes. However, if our Company so requires, the aforementioned payment would only be made on the surrender of NCD certificate(s), duly discharged by the sole holder / all the joint-holders (signed on the reverse of the NCD certificate(s). Dispatch of cheques/pay order, etc. in respect of such payment will be made on the Redemption Date or (if so requested by our Company in this regard) within a period of 30 days from the date of receipt of the duly discharged NCD certificate.

In case we decide to do so, the redemption proceeds in the manner stated above would be paid on the redemption date to those NCD Holders whose names stand in the register of debenture holders maintained by us on the Record Date fixed for the purpose of Redemption. Hence the transferees, if any, should ensure lodgment of the transfer documents with us at least seven working days prior to the Record Date. In case the transfer documents are not lodged with us at least seven working days prior to the Record Date and we dispatch the redemption proceeds to the transferor, claims in respect of the redemption proceeds should be settled amongst the parties inter se and no claim or action shall lie against us or the Registrar to the Issue.

Our liability to holder(s) towards their rights including for payment or otherwise shall stand extinguished from the date of redemption in all events and when we dispatch the redemption amounts to the NCD Holder(s).

Further, we will not be liable to pay any interest, income or compensation of any kind from the date of redemption of the NCD(s).

NCDs held in electronic form:

On the redemption date, redemption proceeds would be paid by cheque /pay order / electronic mode to those NCD Holders whose names appear on the list of beneficial owners given by the Depositories to us. These names would be as per the Depositories' records on the Record Date fixed for the purpose of redemption. These NCDs will be simultaneously extinguished to the extent of the amount redeemed through appropriate debit corporate action upon redemption of the corresponding value of the NCDs. It may be noted that in the entire process mentioned above, no action is required on the part of NCD Holders.

Our liability to NCD Holder(s) towards his/their rights including for payment or otherwise shall stand extinguished from the date of redemption in all events and when we dispatch the redemption amounts to the NCD Holder(s).

Further, we will not be liable to pay any interest, income or compensation of any kind from the date of redemption of the NCD(s).

Right to reissue NCD(s)

Subject to the provisions of the Companies Act, 2013, where we have fully redeemed or repurchased any NCD(s), we shall have and shall be deemed always to have had the right to keep such NCDs in effect without extinguishment thereof, for the purpose of resale or reissue and in exercising such right, we shall have and be deemed always to have had the power to resell or reissue such NCDs either by reselling or reissuing the same NCDs or by issuing other NCDs in their place. The aforementioned right includes the right to reissue original NCDs.

Sharing of information

We may, at our option, use on our own, as well as exchange, share or part with any financial or other information about the NCD Holders available with us and affiliates and other banks, financial institutions, credit bureaus, agencies, statutory bodies, as may be required and neither we or our affiliates nor their agents shall be liable for use of the aforesaid information.

Notices

All notices to the NCD Holder(s) required to be given by us or the Debenture Trustee shall be published in one English language newspaper having wide circulation and one regional language daily newspaper in Telangana and/or will be sent by post/ courier or through email or other electronic media to the Registered Holders of the NCD(s) from time to time.

Issue of duplicate NCD Certificate(s)

If any NCD certificate(s), issued pursuant to rematerialisation, if any, is/are mutilated or defaced or the cages for recording transfers of NCDs are fully utilised, the same may be replaced by us against the surrender of such certificate(s). Provided, where the NCD certificate(s) are mutilated or defaced, the same will be replaced as aforesaid only if the certificate numbers and the distinctive numbers are legible.

If any NCD certificate is destroyed, stolen or lost then upon production of proof thereof to our satisfaction and upon furnishing such indemnity/security and/or documents as we may deem adequate, duplicate NCD certificate(s) shall be issued. Upon issuance of a duplicate NCD certificate, the original NCD certificate shall stand cancelled.

Future Borrowings

We will be entitled to borrow/raise loans or avail of financial assistance in whatever form as also to issue debentures/ NCDs/other securities in any manner having such ranking in priority, *pari passu* or otherwise, subject to applicable consents, approvals or permissions that may be required under any statutory/regulatory/contractual requirement, and change the capital structure including the issue of shares of any class, on such terms and conditions as we may think appropriate, provided stipulated security cover is maintained on the NCDs and after obtaining the consent of, or intimation to, the NCD Holders or the Debenture Trustee regarding the creation of a charge over such security.

Impersonation

Attention of the Investors is specifically drawn to the provisions of sub-section (1) of Section 38 of the Companies Act, 2013 which is reproduced below:

"Any person who:

- a) makes or abets making of an application in a fictitious name to a company for acquiring, or subscribing for, its securities; or
- b) makes or abets making of multiple applications to a company in different names or in different combinations of his name or surname for acquiring or subscribing for its securities; or
- c) otherwise induces directly or indirectly a company to allot, or register any transfer of, securities to him, or to any other person in a fictitious name,

shall be liable for action under Section 447."

The liability prescribed under Section 447 of the Companies Act 2013 for fraud involving an amount of at least ₹ 10 lakh or 1.00% of the turnover of the Company, whichever is lower, includes imprisonment for a term which shall not be less than six months extending up to 10 years (provided that where the fraud involves public interest, such term shall not be less than three years) and fine of an amount not less than the amount involved in the fraud, extending up to three times of such amount. In case the fraud involves (i) an amount which is less than ₹ 10 lakh or 1.00% of the turnover of the Company, whichever is lower; and (ii) does not involve public interest, then such fraud is punishable with an imprisonment for a term extending up to five years or a fine of an amount extending up to ₹ 50 lakh or with both.

Pre-closure

Our Company, in consultation with the Lead Manager reserves the right to close this Issue at any time prior to the

Issue Closing Date, subject to receipt of Minimum Subscription (75% of the Base Issue, i.e. ₹ 5,625 lakhs). Our Company shall allot NCDs with respect to the Application Forms received at the time of such pre-closure in accordance with the Basis of Allotment as described herein and subject to applicable statutory and/or regulatory requirements. In the event of such early closure of this Issue, our Company shall ensure that public notice of such early closure is published on or before such early date of closure or the Issue Closing Date for this Issue, as applicable, through advertisement(s) in all those newspapers in which pre-issue advertisement and advertisement for opening or closure of the issue have been given.

Minimum Subscription

If our Company does not receive the minimum subscription of 75% of Base Issue Size i.e. ₹ 5,625 lakhs prior to the Issue Closing Date and as prescribed under the Companies Act and any rules thereto, the entire Application Amount blocked shall be unblocked in the relevant ASBA Account(s) of the Applicants within eight working days from the Issue Closing Date provided wherein, the Application Amount has been transferred to the Public Issue Account from the respective ASBA Accounts, such Application Amount shall be refunded from the Refund Account to the relevant ASBA Accounts(s) of the Applicants within eight working days from the Issue Closing Date, failing which the Company will become liable to refund the Application Amount along with interest at the rate 15 (fifteen) percent per annum for the delayed period.

Under Section 39(3) of the Companies Act, 2013 read with Rule 11(2) of the Companies (Prospectus and Allotment of Securities) Rules, 2014 if the stated minimum subscription amount is not received within the specified period, the application money received is to be credited only to the bank account from which the subscription was remitted. To the extent possible, where the required information for making such refunds is available with our Company and/or Registrar, refunds will be made to the account prescribed. However, where our Company and/or Registrar does not have the necessary information for making such refunds, our Company and/or Registrar will follow the guidelines prescribed by SEBI in this regard included in the SEBI Master Circular.

Pre-Issue Advertisement

Subject to Section 30 of the Companies Act, 2013, our Company will issue a statutory advertisement on or before the Issue Opening Date. This advertisement will contain the information as prescribed in Schedule V of SEBI NCS Regulations in compliance with the Regulation 30 of SEBI NCS Regulations. Material updates, if any, between the date of filing of this Draft Prospectus with RoC and the date of release of the statutory advertisement, will be included in the statutory advertisement.

Listing

The NCDs offered through this Draft Prospectus are proposed to be listed on the BSE. Our Company has obtained an 'in-principle' approval for the Issue from the BSE *vide* its letter dated [●]. For the purposes of the Issue, BSE shall be the Designated Stock Exchange.

Our Company will use best efforts to ensure that all steps for the completion of the necessary formalities for listing at the Stock Exchange is taken within six Working Days of the Issue Closing Date. For the avoidance of doubt, it is hereby clarified that in the event of non-subscription to any one or more of the Options, such Options(s) of NCDs shall not be listed. If permissions to deal in and for an official quotation of our NCDs are not granted by the Stock Exchange, our Company will forthwith repay, without interest, all moneys received from the applicants in pursuance of this Draft Prospectus.

Guarantee/Letter of Comfort

This Issue is not backed by a guarantee or letter of comfort or any other document and/or letter with similar intent.

Arrangers

No arrangers have been appointed for this Issue.

Monitoring & Reporting of Utilisation of Issue Proceeds

There is no requirement for appointment of a monitoring agency in terms of the SEBI NCS Regulations. Our Board shall monitor the utilisation of the proceeds of this Issue. Our Company will disclose in the Company's financial statements for the relevant financial year commencing from Financial Year 2023-24, the utilisation of the net proceeds of this Issue under a separate head along with details, if any, in relation to all such proceeds of this Issue that have not been utilized thereby also indicating investments, if any, of such unutilized proceeds of this Issue.

Lien

Not Applicable

Lien on Pledge of NCDs

Subject to applicable laws, our Company, at its discretion, may note a lien on pledge of NCDs if such pledge of NCDs is accepted by any bank or institution for any loan provided to the NCD Holder against pledge of such NCDs as part of the funding.

ISSUE PROCEDURE

This chapter applies to all Applicants. Pursuant to the SEBI Master Circular issued by SEBI, all Applicants are required to apply for in the Issue through the ASBA process and an amount equivalent to the full Application Amount as mentioned in the Application Form will be blocked by the Designated Branches of the SCSBs. Further, UPI Mechanism as a payment mechanism is applicable for the Issue, wherein a UPI Investor, may submit the Application Form with a SCSB or a Designated Intermediary or through the app/web based interface platform of the Stock Exchange and use their bank account linked UPI ID for the purpose of blocking of funds, if the Application being made is for a value of ₹ 5 lakhs or less. The UPI Mechanism is applicable for public issue of debt securities which open for subscription on or after January 1, 2021. An additional mode for application in public issues of debt securities through an online (app/web) interface to be provided by the stock exchanges. In this regard, SEBI has also stipulated that the stock exchanges formulate and disclose the operational procedure for applying through the app/web based interface developed by them for making applications in public issues through the stock exchange's website. Since, BSE is the Designated Stock Exchange for the Issue, BSE's online platform BSE Direct, shall be available to UPI Investors to make an application under the UPI Mechanism, in accordance with the operational procedures notified by BSE vide notifications dated December 28, 2020.

Applicants should note that they may submit their Application Forms (including in cases where Applications are being made under the UPI mechanism) at (i) the Designated Branches of the SCSBs or (ii) at the Collection Centres, i.e., to the respective Members of the Consortium at the Specified Locations, the Trading Members at the Broker Centres, the CRTA at the Designated RTA Locations or CDP at the Designated CDP Locations or (iii) through BSE Direct, the app and/or web based interface/platform of the Stock Exchange, as applicable. For further information, please see "Issue Procedure- Submission of Completed Application Forms" on page 202.

Applicants are advised to make their independent investigations and ensure that their Application do not exceed the investment limits or maximum number of NCDs that can be held by them under applicable law or as specified in this Draft Prospectus.

Please note that this section has been prepared based on the requirements notified the SEBI Operational Circular and the notifications issued by BSE, in relation to the UPI Mechanism, dated December 28, 2020.

ASBA Applicants must ensure that their respective ASBA Accounts can be blocked by the SCSBs, in the relevant ASBA accounts for the full Application Amount. Applicants should note that they may submit their Applications to the Designated Intermediaries at the Designated CDP Locations or the RTAs at the Designated RTA Locations or designated branches of SCSBs as mentioned on the Application Form. Applicants are advised to make their independent investigations and ensure that their Applications do not exceed the investment limits or maximum number of NCDs that can be held by them under applicable law or as specified in this Draft Prospectus.

Specific attention is drawn to the SEBI Master Circular which provides for all allotment in public issues of debt securities to be made on the basis of the date of upload of each application into the electronic book of the Stock Exchange, as opposed to the date and time of upload of each such application.

Our Company and the Lead Manager do not accept any responsibility for the completeness and accuracy of the information stated in this section and are not liable for any amendment, modification or change in the applicable law which may occur after the date of the Issue. Investors are advised to make their independent investigations and ensure that their Bids are submitted in accordance with the applicable law.

Further, our Company, the Lead Manager and the Members of the Syndicate do not accept any responsibility for any adverse occurrence consequent to the implementation of the UPI Mechanism for application in the Issue.

PLEASE NOTE THAT ALL DESIGNATED INTERMEDIARIES WHO WISH TO COLLECT AND UPLOAD APPLICATION IN THIS ISSUE ON THE ELECTRONIC APPLICATION PLATFORM PROVIDED BY THE STOCK EXCHANGE WILL NEED TO APPROACH THE STOCK EXCHANGE(S) AND FOLLOW THE REQUISITE PROCEDURES AS MAY BE PRESCRIBED BY THE STOCK EXCHANGE. THE FOLLOWING SECTION MAY CONSEQUENTLY UNDERGO CHANGE BETWEEN THE DATES OF THE DRAFT PROSPECTUS / PROSPECTUS, THE ISSUE OPENING DATE AND THE ISSUE CLOSING DATE.

THE DESIGNATED INTERMEDIARIES (OTHER THAN TRADING MEMBERS), SCSBS AND OUR COMPANY SHALL NOT BE RESPONSIBLE OR LIABLE FOR ANY ERRORS OR OMISSIONS ON THE PART OF THE TRADING MEMBERS IN CONNECTION WITH THE RESPONSIBILITIES OF SUCH TRADING MEMBERS INCLUDING BUT NOT LIMITED TO COLLECTION AND UPLOAD OF APPLICATION FORMS IN THIS ISSUE ON THE ELECTRONIC APPLICATION PLATFORM PROVIDED BY THE STOCK EXCHANGE. FURTHER, THE STOCK EXCHANGE SHALL BE RESPONSIBLE FOR ADDRESSING INVESTOR GRIEVANCES ARISING FROM APPLICATION THROUGH TRADING MEMBERS REGISTERED WITH THE STOCK EXCHANGE.

For purposes of this Issue, the term "Working Day" shall mean all days excluding Sundays or a holiday of commercial banks in Mumbai and/or Kochi, except with reference to Issue Period, where Working Days shall mean all days, excluding Saturdays, Sundays and public holiday in Mumbai. Furthermore, for the purpose of post issue period, i.e., period beginning from the Issue Closure to listing of the NCDs on the Stock Exchange, Working Day shall mean all trading days of the Stock Exchange, excluding Sundays and bank holidays in Mumbai, as per the SEBI NCS Regulations.

The information below is given for the benefit of the Investors. Our Company and the Members of Syndicate are not liable for any amendment or modification or changes in applicable laws or regulations, which may occur after the date of this Draft Prospectus.

PROCEDURE FOR APPLICATION

Availability of the Abridged Prospectus and Application Forms

The Abridged Prospectus containing the salient features of this Draft Prospectus together with Application Form may be obtained from:

- (a) Our Company's Registered Office and Corporate Office;
- (b) Offices of the Lead Manager/Syndicate Member;
- (c) the CRTA at the Designated RTA Locations;
- (d) the CDPs at the Designated CDP Locations;
- (e) Trading Members at the Broker Centres; and
- (f) Designated Branches of the SCSBs.

Electronic copies of this Draft Prospectus along with the downloadable version of the Application Form will be available on the websites of the Lead Manager, the Stock Exchange, SEBI and the SCSBs.

Electronic Application Forms may be available for download on the website of the Stock Exchange and on the websites of the SCSBs that permit submission of Application Forms electronically. A unique application number ("UAN") will be generated for every Application Form downloaded from the website of the Stock Exchange. Our Company may also provide Application Forms for being downloaded and filled at such website as it may deem fit. In addition, brokers having online demat account portals may also provide a facility of submitting the Application Forms virtually online to their account holders.

Trading Members of the Stock Exchange can download Application Forms from the website of the Stock Exchange. Further, Application Forms will be provided to Trading Members of the Stock Exchange at their request.

UPI Investors making an Application upto ₹ 5 lakhs, using the UPI Mechanism, must provide the UPI ID in the relevant space provided in the Application Form. Application Forms that do not contain the UPI ID are liable to be rejected. UPI Investors applying using the UPI Mechanism may also apply through the SCSBs and mobile applications using the UPI handles as provided on the website of SEBI.

Who can apply?

The following categories of persons are eligible to apply in this Issue:

Category I

- Resident public financial institutions as defined in Section 2(72) of the Companies act 2013, statutory
 corporations including state industrial development corporations, scheduled commercial banks, co-operative
 banks and regional rural banks, and multilateral and bilateral development financial institutions which are
 authorised to invest in the NCDs;
- Provident funds of minimum corpus of ₹ 2,500 lakhs, pension funds of minimum corpus of ₹ 2,500 lakhs, superannuation funds and gratuity funds, which are authorised to invest in the NCDs;
- Alternative investment funds, subject to investment conditions applicable to them under the Securities and Exchange Board of India (Alternative Investment Funds) Regulations, 2012;
- Resident venture capital funds registered with SEBI;
- Insurance companies registered with the IRDAI;
- National Investment Fund (set up by resolution no. F. No. 2/3/2005-DDII dated November 23, 2005 of the Government of India and published in the Gazette of India);
- Insurance funds set up and managed by the Indian army, navy or the air force of the Union of India or by the Department of Posts, India;
- Mutual funds registered with SEBI; and
- Systemically Important NBFCs.

Category II

- Companies falling within the meaning of Section 2(20) of the Companies Act 2013; bodies corporate and societies registered under the applicable laws in India and authorised to invest in the NCDs;
- Educational institutions and associations of persons and/or bodies established pursuant to or registered under any central or state statutory enactment; which are authorised to invest in the NCDs;
- Trust including public/private charitable/religious trusts which are authorised to invest in the NCDs;
- Association of persons;
- Scientific and/or industrial research organisations, which are authorised to invest in the NCDs;
- Partnership firms in the name of the partners;
- Limited liability partnerships formed and registered under the provisions of the Limited Liability Partnership Act, 2008 (No. 6 of 2009); and
- Resident Indian individuals and Hindu undivided families through the Karta applying for an amount aggregating to a value exceeding ₹ 5 lakhs.

Category III*#

- Resident Indian individuals; and
- Hindu undivided families through the Karta.
- * applications aggregating to a value not more than ₹ 5 lakhs.

For Applicants applying for NCDs, the Registrar shall verify the above on the basis of the records provided by the Depositories based on the DP ID, Client ID and where applicable the UPI ID provided by the Applicants in the Application Form and uploaded onto the electronic system of the Stock Exchange by the Members of the Syndicate or the Trading Members, as the case may be.

Participation of any of the aforementioned categories of persons or entities is subject to the applicable statutory and/or regulatory requirements in connection with the subscription to Indian securities by such categories of persons or entities. Applicants are advised to ensure that Application made by them do not exceed the investment limits or maximum number of NCDs that can be held by them under applicable statutory and or regulatory provisions. Applicants are advised to ensure that they have obtained the necessary statutory and/or regulatory permissions/consents/approvals in connection with applying for, subscribing to, or seeking Allotment of NCDs pursuant to this Issue.

The Lead Manager and its respective associates and affiliates are permitted to subscribe in the Issue.

 $^{^{\#}}$ applications upto a value of ₹ 5 lakhs can be made under the UPI Mechanism.

Who are not eligible to apply for NCDs?

The following categories of persons, and entities, shall not be eligible to participate in this Issue and any Application from such persons and entities are liable to be rejected:

- (a) Minors without a guardian name*(A guardian may apply on behalf of a minor. However, Application by minors must be made through Application Forms that contain the names of both the minor Applicant and the guardian);
- (b) Foreign nationals, NRI *inter-alia* including any NRIs who are (i) based in the USA, and/or, (ii) domiciled in the USA, and/or, (iii) residents/citizens of the USA, and/or, (iv) subject to any taxation laws of the USA;
- (c) Persons resident outside India and other foreign entities;
- (d) Foreign Portfolio Investors;
- (e) Foreign Venture Capital Investors;
- (f) Qualified Foreign Investors;
- (g) Overseas Corporate Bodies; and
- (h) Persons ineligible to contract under applicable statutory/regulatory requirements.

Based on the information provided by the Depositories, our Company shall have the right to accept Application Forms belonging to an account for the benefit of a minor (under guardianship). In case of such Application, the Registrar to the Issue shall verify the above on the basis of the records provided by the Depositories based on the DP ID and Client ID provided by the Applicants in the Application Form and uploaded onto the electronic system of the Stock Exchange.

The concept of Overseas Corporate Bodies (meaning any company, partnership firm, society and other corporate body or overseas trust irrevocably owned/held directly or indirectly to the extent of at least 60% by NRIs), which was in existence until 2003, was withdrawn by the Foreign Exchange Management (Withdrawal of General Permission to Overseas Corporate Bodies) Regulations, 2003. Accordingly, OCBs are not permitted to invest in this Issue.

Please see "Issue Procedure - Rejection of Applications" on page 205 for information on rejection of Applications.

Method of Application

Eligible investor desirous of applying in the Issue can make Applications through the ASBA mechanism only.

Further, the Application may also be submitted through the app or web interface developed by Stock Exchange wherein the Application is automatically uploaded onto the Stock Exchange bidding platform and the amount is blocked using the UPI mechanism, as applicable.

All Applicants shall mandatorily apply in the Issue through the ASBA process only. Applicants intending to subscribe in the Issue shall submit a duly filled Application form to any of the Designated Intermediaries. Designated Intermediaries (other than SCSBs) shall submit/deliver the Bid cum Application Form (except the Bid cum Application Form from a Retail Individual Investor bidding using the UPI mechanism) to the respective SCSB, where the Bidder has a bank account and shall not submit it to any non-SCSB bank or any Escrow Bank.

Applicants should submit the Application Form only at the Bidding Centres, i.e., to the respective Syndicate Members at the Specified Locations, the SCSBs at the Designated Branches, the Registered Broker at the Broker Centres, the RTAs at the Designated RTA Locations or CDPs at the Designated CDP Locations. Kindly note that Application Forms submitted by Applicants at the Specified Locations will not be accepted if the SCSB with which the ASBA Account, as specified in the Application Form is maintained has not named at least one branch at that location for the Designated Intermediaries for deposit of the Application Forms. A list of such branches is available at http://www.sebi.gov.in.

The relevant Designated Intermediaries, upon receipt of physical Application Forms from Applicants, shall upload

^{*}Applicant shall ensure that guardian is competent to contract under Indian Contract Act, 1872

the details of these Application Forms to the online platform of the Stock Exchange and submit these Application Forms (except a Bid cum Application Form from RIIs using the UPI Mechanism) with the SCSB with whom the relevant ASBA Accounts are maintained.

Designated Intermediaries (other than SCSBs) shall not accept any ASBA Form from a RII who is not Bidding using the UPI Mechanism.

For RIIs using UPI Mechanism, the Stock Exchange shall share the bid details (including UPI ID) with the Sponsor Bank on a continuous basis to enable the Sponsor Bank to initiate UPI Mandate Request to RIIs for blocking of funds.

An Applicant shall submit the Application Form, which shall be stamped at the relevant Designated Branch of the SCSB. Application Forms in physical mode, which shall be stamped, can also be submitted to be the Designated Intermediaries at the Specified Locations. The SCSB shall block an amount in the ASBA Account equal to the Application Amount specified in the Application Form.

The Sponsor Bank shall provide details of the UPI linked bank account of the Bidders to the Registrar to the Issue for purpose of reconciliation.

RIIs using the UPI Mechanism must provide the UPI ID in the relevant space provided in the Bid cum Application Form and the Bid cum Application Form that does not contain the UPI ID are liable to be rejected.

RIIs using UPI Mechanism, submitting a Bid-cum Application Form to any Designated Intermediary (other than SCSBs) should ensure that only the UPI ID is mentioned in the field for Payment Details in the Bid cum Application Form. Application Forms submitted by RIIs using UPI Mechanism to Designated Intermediary (other than SCSBs) with ASBA Account details, are liable to be rejected.

Further, such Bidders including RIIs using the UPI Mechanism, shall ensure that the Bids are submitted at the Bidding Centres only on Bid cum Application Forms bearing the stamp of the relevant Designated Intermediary (except in case of electronic Bid-cum-Application Forms) and Bid cum Application Forms (except electronic Bid-cum-Application Forms) not bearing such specified stamp may be liable for rejection. Bidders must ensure that the ASBA Account has sufficient credit balance such that an amount equivalent to the full Bid Amount can be blocked by the SCSB or the Sponsor Bank, as applicable, at the time of submitting the Bid. Designated Intermediaries (other than SCSBs) shall not accept any ASBA Form from a RII who is not Bidding using the UPI Mechanism.

Our Company, the Directors, affiliates, associates and their respective directors and officers, Lead Managers and the Registrar to the Issue shall not take any responsibility for acts, mistakes, errors, omissions and commissions etc. in relation to ASBA Applications accepted by the Designated Intermediaries, Applications uploaded by SCSBs, Applications accepted but not uploaded by SCSBs or Applications accepted and uploaded without blocking funds in the ASBA Accounts. It shall be presumed that for Applications uploaded by SCSBs, the Application Amount has been blocked in the relevant ASBA Account. Further, all grievances against Designated Intermediaries in relation to the Issue should be made by Applicants directly to the relevant Stock Exchange.

In terms of the SEBI Master Circular, an eligible investor desirous of applying in this Issue can make Applications through the following modes:

- 1. Through Self-Certified Syndicate Bank (SCSB) or intermediaries (viz. Syndicate members, Registered Stock Brokers, Registrar and Transfer agent and Depository Participants)
 - a. An investor may submit the bid-cum-application form, with ASBA as the sole mechanism for making payment, physically at the branch of a SCSB, i.e., investor's bank. For such applications, the existing process of uploading of bid on the Stock Exchange bidding platform and blocking of funds in investors account by the SCSB would continue.
 - b. An investor may submit the completed bid-cum-application form to intermediaries mentioned above along with details of his/her bank account for blocking of funds. The intermediary shall upload the bid on the

Stock Exchange bidding platform and forward the application form to a branch of a SCSB for blocking of funds

c. An investor may submit the bid-cum-application form with a SCSB or the intermediaries mentioned above and use his / her bank account linked UPI ID for the purpose of blocking of funds, if the application value is ₹ 5 lakhs or less. The intermediary shall upload the bid on the Stock Exchange bidding platform. The application amount would be blocked through the UPI mechanism in this case.

2. Through Stock Exchange

- a. An investor may submit the bid-cum-application form through the App or web interface developed by Stock Exchange (or any other permitted methods) wherein the bid is automatically uploaded onto the Stock Exchange bidding platform and the amount is blocked using the UPI Mechanism.
- b. BSE extended their web-based platforms i.e. 'BSEDirect' to facilitate investors to apply in public issues of debt securities through the web based platform and mobile app with a facility to block funds through Unified Payments Interface (UPI) mechanism for application value upto ₹ 5 lakhs. To place bid through 'BSEDirect' platform/ mobile app the eligible investor is required to register himself/ herself with BSE Direct.
- c. An investor may use the following links to access the web-based interface developed by the Stock Exchange to bid using the UPI Mechanism: BSE: https://www.bsedirect.com.
- d. The BSE Direct mobile application can be downloaded from play store in android phones. Kindly search for 'BSEdirect' on Google Playstore for downloading mobile applications.
- e. For further details on the registration process and the submission of bids through the App or web interface, the Stock Exchange have issued operational guidelines and circulars available at BSE: https://www.bseindia.com/markets/MarketInfo/DispNewNoticesCirculars.aspx?page=20201228-60, and https://www.bseindia.com/markets/MarketInfo/DispNewNoticesCirculars.aspx?page=20201228-61.

APPLICATIONS FOR ALLOTMENT OF NCDs

Details for Applications by certain categories of Applicants including documents to be submitted are summarized below.

Applications by Mutual Funds

Pursuant to the SEBI circular SEBI/HO/IMD/IMD-PoD-1/P/CIR/2023/74dated May 19, 2023 ("SEBI Mutual Fund Master Circular"), mutual funds are required to ensure that the total exposure of debt schemes of mutual funds in a particular sector shall not exceed 20% of the net assets value of the scheme. Further, the additional exposure limit provided for financial services sector not exceeding 10% of net assets value of scheme shall be allowed only by way of increase in exposure to HFCs. However, the overall exposure in HFCs shall not exceed the sector exposure limit of 20% of the net assets of the scheme Further, the group level limits for debt schemes and the ceiling be fixed at 10% of net assets value extendable to 15% of net assets value after prior approval of the board of trustees.

A separate Application can be made in respect of each scheme of an Indian mutual fund registered with SEBI and such Applications shall not be treated as multiple Applications. Applications made by the AMCs or custodians of a mutual fund shall clearly indicate the name of the concerned scheme for which Application is being made. In case of Applications made by Mutual Fund registered with SEBI, a certified copy of their SEBI registration certificate must be submitted with the Application Form. Failing this, our Company reserves the right to accept or reject any Application in whole or in part, in either case, without assigning any reason therefor.

Application by Non-Banking Financial Companies – Middle Layer

Non-Banking Financial Company – Middle Layer, a non-banking financial company registered with the Reserve Bank of India and having a net-worth of more than thousand crore rupees as per the last audited financial statements can apply in this Issue based on their own investment limits and approvals. The Application Form must be accompanied by a certified copy of the certificate of registration issued by the RBI, a certified copy of its last audited financial statements on a standalone basis and a net worth certificate from its statutory auditor(s). Failing this, our Company reserves the right to accept or reject any Application in whole or in part, in either case, without assigning any reason therefor.

Application by commercial banks, co-operative banks and regional rural banks

Commercial banks, co-operative banks and regional rural banks can apply in this Issue based on their own investment limits and approvals. The Application Form must be accompanied by certified true copies of their (i) the certificate of registration issued by RBI, and (ii) the approval of such banking company's investment committee is required to be attached to the Application Form. Failing this, our Company reserves the right to accept or reject any Application in whole or in part, in either case, without assigning any reason therefor.

Pursuant to SEBI Circular no. CIR/CFD/DIL/1/2013 dated January 2, 2013, SCSBs making Applications on their own account using ASBA Facility, should have a separate account in their own name with any other SEBI registered SCSB. Further, such account shall be used solely for the purpose of making Application in public issues and clear demarcated funds should be available in such account for applications.

Application by Insurance Companies

In case of Applications made by insurance companies registered with the Insurance Regulatory and Development Authority of India ("IRDAI"), a certified copy of certificate of registration issued by IRDAI must be lodged along with Application Form. Failing this, our Company reserves the right to accept or reject any Application in whole or in part, in either case, without assigning any reason, therefore.

Insurance companies participating in this Issue shall comply with all applicable regulations, guidelines and circulars issued by the IRDAI from time to time to time including the IRDA (Investment) Regulations, 2000.

Application by Indian Alternative Investment Funds

Applications made by Alternative Investment Funds eligible to invest in accordance with the Securities and Exchange Board of India (Alternative Investment Fund) Regulations, 2012, as amended (the "SEBI AIF Regulations") for Allotment of the NCDs must be accompanied by certified true copies of SEBI registration certificate. The Alternative Investment Funds shall at all times comply with the requirements applicable to it under the SEBI AIF Regulations and the relevant notifications issued by SEBI. Failing this, our Company reserves the right to accept or reject any Application in whole or in part, in either case, without assigning any reason, therefor.

Applications by associations of persons and/or bodies established pursuant to or registered under any central or state statutory enactment

In case of Applications made by 'Associations of Persons' and/or bodies established pursuant to or registered under any central or state statutory enactment, must submit a (i) certified copy of the certificate of registration or proof of constitution, as applicable, (ii) power of attorney, if any, in favour of one or more persons thereof, (iii) such other documents evidencing registration thereof under applicable statutory/regulatory requirements. Further, any trusts applying for NCDs pursuant to this Issue must ensure that (a) they are authorized under applicable statutory/regulatory requirements and their constitution instrument to hold and invest in debentures, (b) they have obtained all necessary approvals, consents or other authorisations, which may be required under applicable statutory and/or regulatory requirements to invest in debentures, and (c) Applications made by them do not exceed the investment limits or maximum number of NCDs that can be held by them under applicable statutory and or regulatory provisions. Failing this, our Company reserves the right to accept or reject any Applications in

whole or in part, in either case, without assigning any reason therefor.

Applications by Trusts

In case of Applications made by trusts, settled under the Indian Trusts Act, 1882, as amended, or any other statutory and/or regulatory provision governing the settlement of trusts in India, must submit a (i) certified copy of the registered instrument for creation of such trust, (ii) power of attorney, if any, in favour of one or more trustees thereof, (iii) such other documents evidencing registration thereof under applicable statutory/regulatory requirements. Further, any trusts applying for NCDs pursuant to this Issue must ensure that (a) they are authorized under applicable statutory/regulatory requirements and their constitution instrument to hold and invest in debentures, (b) they have obtained all necessary approvals, consents or other authorisations, which may be required under applicable statutory and/or regulatory requirements to invest in debentures, and (c) Applications made by them do not exceed the investment limits or maximum number of NCDs that can be held by them under applicable statutory and or regulatory provisions. Failing this, our Company reserves the right to accept or reject any Applications in whole or in part, in either case, without assigning any reason therefor.

Applications by Public Financial Institutions or Statutory Corporations, which are authorised to invest in the NCDs

The Application must be accompanied by certified true copies of: (i) any act/ rules under which they are incorporated; (ii) board resolution authorising investments; and (iii) specimen signature of authorised person. Failing this, our Company reserves the right to accept or reject any Applications in whole or in part, in either case, without assigning any reason therefor.

Applications by Provident Funds, Pension Funds, Superannuation Funds and Gratuity Fund, which are authorized to invest in the NCDs

The Application must be accompanied by certified true copies of incorporation/ registration under any act/rules under which they are incorporated. Failing this, our Company reserves the right to accept or reject any Application in whole or in part, in either case, without assigning any reason therefor.

Applications by National Investment Fund

The Application must be accompanied by certified true copies of: (i) resolution authorising investment and containing operating instructions; and (ii) specimen signature of authorized person. Failing this, our Company reserves the right to accept or reject any Application in whole or in part, in either case, without assigning any reason therefor.

Companies, bodies corporate and societies registered under the applicable laws in India

The Application must be accompanied by certified true copies of the registration under the act/ rules under which they are incorporated. Failing this, our Company reserves the right to accept or reject any Applications in whole or in part, in either case, without assigning any reason therefor.

Applications by Indian Scientific and/or industrial research organizations, which are authorized to invest in the NCDs

The Application must be accompanied by certified true copies of the registration under the act/ rules under which they are incorporated. Failing this, our Company reserves the right to accept or reject any Applications in whole or in part, in either case, without assigning any reason therefor.

Applications by Partnership firms formed under applicable Indian laws in the name of the partners and Limited Liability Partnerships formed and registered under the provisions of the Limited Liability Partnership Act, 2008

The Application must be accompanied by certified true copies of certified copy of certificate of the partnership deed or registration issued under the Limited Liability Partnership Act, 2008, as applicable. **Failing this, our**

Company reserves the right to accept or reject any Applications in whole or in part, in either case, without assigning any reason therefor.

Applications under Power of Attorney

In case of Applications made pursuant to a power of attorney by Applicants who are Institutional Investors or Non-Institutional Investors, a certified copy of the power of attorney or the relevant resolution or authority, as the case may be, with a certified copy of the memorandum of association and articles of association and/or bye laws must be submitted with the Application Form. In case of Applications made pursuant to a power of attorney by Applicants, a certified copy of the power of attorney must be submitted with the Application Form. Failing this, our Company reserves the right to accept or reject any Application in whole or in part, in either case, without assigning any reason therefor. Our Company, in its absolute discretion, reserves the right to relax the above condition of attaching the power of attorney with the Application Forms subject to such terms and conditions that our Company and the Lead Manager may deem fit.

Brokers having online demat account portals may also provide a facility of submitting the Application Forms online to their account holders. Under this facility, a broker receives an online instruction through its portal from the Applicant for making an Application on his/ her behalf. Based on such instruction, and a power of attorney granted by the Applicant to authorise the broker, the broker makes an Application on behalf of the Applicant.

APPLICATIONS FOR ALLOTMENT OF NCDs

This section is for the information of the Applicants proposing to subscribe to the Issue. The Lead Manager and our Company are not liable for any amendments or modifications or changes in applicable laws or regulations, which may occur after the date of this Draft Prospectus. Investors are advised to make their independent investigations and to ensure that the Application Form is correctly filled up.

Our Company, our Directors, affiliates, associates and their respective directors and officers, the Lead Manager and the Registrar to the Issue shall not take any responsibility for acts, mistakes, errors, omissions and commissions etc. in relation to Applications (including Applications under the UPI Mechanism) accepted by and/or uploaded by and/or accepted but not uploaded by Trading Members, registered brokers, CDPs, RTAs and SCSBs who are authorised to collect Application Forms from the Applicants in the Issue, or Applications accepted and uploaded without blocking funds in the ASBA Accounts by SCSBs or failure to block the Application Amount under the UPI Mechanism. It shall be presumed that for Applications uploaded by SCSBs (other than UPI Applications), the Application Amount payable on Application has been blocked in the relevant ASBA Account and for Applications by UPI Investors under the UPI Mechanism, uploaded by Designated Intermediaries, the Application Amount payable on Application has been blocked under the UPI Mechanism.

The list of branches of the SCSBs at the Specified Locations named by the respective SCSBs to receive Application Forms from the Members of the Syndicate is available on the website of SEBI (https://www.sebi.gov.in) and updated from time to time or any such other website as may be prescribed by SEBI from time to time. For more information on such branches collecting Application Forms from the Syndicate at Specified Locations, see the website of the SEBI (https://www.sebi.gov.in) as updated from time to time or any such other website as may be prescribed by SEBI from time to time. The list of registered brokers at the Broker Centres, CDPs at the Designated CDP Locations or the RTAs at the Designated RTA Locations, respective lists of which, including details such as address and telephone number, are available at the website of the Stock Exchange at www.bseindia.com. The list of branches of the SCSBs at the Broker Centres, named by the respective SCSBs to receive deposits of the Application Forms from the registered brokers will be available on the website of the SEBI (www.sebi.gov.in) and updated from time to time.

Submission of Applications

Applications can be submitted through either of the following modes:

(a) Physically or electronically to the Designated Branches of the SCSB(s) with whom an Applicant's ASBA Account is maintained. In case of Application in physical mode, the Applicant shall submit the Application Form at the relevant Designated Branch of the SCSB(s). The Designated Branch shall verify if sufficient

funds equal to the Application Amount are available in the ASBA Account and shall also verify that the signature on the Application Form matches with the Investor's bank records, as mentioned in the Application Form, prior to uploading such Application into the electronic system of the Stock Exchange. If sufficient funds are not available in the ASBA Account, the respective Designated Branch shall reject such Application and shall not upload such Application in the electronic system of the Stock Exchange. If sufficient funds are available in the ASBA Account, the Designated Branch shall block an amount equivalent to the Application Amount and upload details of the Application in the electronic system of the Stock Exchange. The Designated Branch of the SCSBs shall stamp the Application Form and issue an acknowledgement as proof of having accepted the Application.

In case of Application being made in the electronic mode, the Applicant shall submit the Application either through the internet banking facility available with the SCSB, or such other electronically enabled mechanism for application and blocking funds in the ASBA Account held with SCSB, and accordingly registering such Application.

- (b) Physically through the Designated Intermediaries at the respective Collection Centres. Kindly note that above Applications submitted to any of the Designated Intermediaries will not be accepted if the SCSB where the ASBA Account is maintained, as specified in the Application Form, has not named at least one branch at that Collection Center where the Application Form is submitted (a list of such branches is available at https://www.sebi.gov.in).
- (c) A UPI Investor making an Application in the Issue under the UPI Mechanism, where the Application Amount is upto ₹ 5 lakhs, can submit his Application Form physically to a SCSB or a Designated Intermediary. The Designated Intermediary shall upload the application details along with the UPI ID on the Stock Exchange's bidding platform using appropriate protocols. Kindly note that in this case, the Application Amount will be blocked through the UPI Mechanism.
- (d) A UPI Investor may also submit the Application Form for the Issue through BSE Direct, wherein the Application will be automatically uploaded onto the Stock Exchange's bidding platform and an amount equivalent to the Application Amount shall be blocked using the UPI Mechanism.

Upon receipt of the Application Form by the Designated Intermediaries, an acknowledgement shall be issued by the relevant Designated Intermediary, giving the counter foil of the Application Form to the Applicant as proof of having accepted the Application. Thereafter, the details of the Application shall be uploaded in the electronic system of the Stock Exchange. Post which:

- (i) for Applications other than under the UPI Mechanism the Application Form shall be forwarded to the relevant branch of the SCSB, in the relevant Collection Center, named by such SCSB to accept such Applications from the Designated Intermediaries (a list of such branches is available at https://www.sebi.gov.in). Upon receipt of the Application Form, the relevant branch of the SCSB shall perform verification procedures including verification of the Applicant's signature with his bank records and check if sufficient funds equal to the Application Amount are available in the ASBA Account, as mentioned in the Application Form. If sufficient funds are not available in the ASBA Account, the relevant Application Form is liable to be rejected. If sufficient funds are available in the ASBA Account, the relevant branch of the SCSB shall block an amount equivalent to the Application Amount mentioned in the Application Form.
- (ii) *for Applications under the UPI Mechanism* once the Application details have been entered in the bidding platform through Designated Intermediaries or BSE Direct, the Stock Exchange shall undertake validation of the PAN and Demat account combination details of the Applicant with the Depository. The Depository shall validate the PAN and Demat account details and send response to the Stock Exchange which would be shared by the Stock Exchange with the relevant Designated Intermediary through its platform, for corrections, if any. Post uploading of the Application details on the Stock Exchange's platform, the Stock Exchange shall send an SMS to the Applicant regarding submission of the Application. Post undertaking validation with the Depository, the Stock Exchange shall, on a continuous basis, electronically share the bid details along with the Applicants UPI ID, with the Sponsor Bank appointed by our Company. The Sponsor Bank shall then initiate a UPI Mandate Request on the Applicant. The request raised by the Sponsor Bank, would be electronically received by the Applicant as an SMS or on the mobile app, associated with the UPI ID linked

bank account. The Applicant shall then be required to authorise the UPI Mandate Request. Upon successful validation of block request by the Applicant, the information would be electronically received by the Applicants' bank, where the funds, equivalent to Application Amount, would get blocked in the Applicant's ASBA Account. The status of block request would also be shared with the Sponsor Bank, which in turn would be shared with the Stock Exchange. The block request status would also be displayed on the Stock Exchange platform for information of the Designated Intermediary.

The Application Amount shall remain blocked in the ASBA Account until approval of the Basis of Allotment and consequent transfer of the amount against the Allotted NCDs to the Public Issue Account(s), or until withdrawal/failure of this Issue or until withdrawal/ rejection of the Application Form, as the case may be.

Applicants must note that:

- (a) Application Forms will be available with the Designated Branches of the SCSBs and with the Designated Intermediaries at the respective Collection Centres; and electronic Application Forms will be available on the websites of the SCSBs and the Stock Exchange at least one day prior to the Issue Opening Date. Physical Application Forms will also be provided to the Trading Members of the Stock Exchange at their request. The Application Forms would be serially numbered. Further, the SCSBs will ensure that this Draft Prospectus is made available on their websites. The physical Application Form submitted to the Designated Intermediaries shall bear the stamp of the relevant Designated Intermediary. In the event the Application Form does not bear any stamp, the same shall be liable to be rejected.
- (b) The Designated Branches of the SCSBs shall accept Application Forms directly from Applicants only during the Issue Period. The SCSBs shall not accept any Application Forms directly from Applicants after the closing time of acceptance of Applications on the Issue Closing Date. However, the relevant branches of the SCSBs at Specified Locations can accept Application Forms from the Designated Intermediaries, after the closing time of acceptance of Applications on the Issue Closing Date, if the Applications have been uploaded. For further information on the Issue programme, please see "General Information Issue Programme" on page 45. Physical Application Forms directly submitted to SCSBs should bear the stamp of SCSBs, if not, the same are liable to be rejected.

Please note that Applicants can make an Application for Allotment of NCDs in the dematerialised form only.

INSTRUCTIONS FOR FILLING-UP THE APPLICATION FORM

General Instructions

A. General instructions for completing the Application Form

- Applications must be made in prescribed Application Form only;
- All Applicants need to tick the Series of NCDs in the Application Form that they wish to apply for. Applications for all the Series of the NCDs may be made in a single Application Form only.
- Application Forms must be completed in BLOCK LETTERS IN ENGLISH, as per the instructions contained in this Draft Prospectus and the Application Form;
- If the Application is submitted in joint names, the Application Form should contain only the name of the first Applicant whose name should also appear as the first holder of the depository account held in joint names;
- It shall be mandatory for subscribers to the Issue to furnish their PAN and any Application Form, without the PAN is liable to be rejected, irrespective of the amount of transaction
- Applications should be in single or joint names and not exceeding three names, and in the same order as their Depository Participant details (in case of Applicants applying for Allotment of the Bonds in

dematerialised form) and Applications should be made by Karta in case the Applicant is an HUF. The Applicant is required to specify the name of an Applicant in the Application Form as 'XYZ Hindu Undivided Family applying through PQR', where PQR is the name of the Karta. Please ensure that such Applications contain the PAN of the HUF and not of the Karta;

- Applicants must provide details of valid and active DP ID, Client ID and PAN, clearly and without error.
 On the basis of such Applicant's active DP ID, Client ID and PAN provided in the Application Form,
 and as entered into the electronic Application system of the Stock Exchange by SCSBs, the Designated
 Intermediaries, the Registrar will obtain from the Depository the Demographic Details. Invalid accounts,
 suspended accounts or where such account is classified as invalid or suspended may not be considered
 for Allotment of the NCDs;
- Applications must be for a minimum of 5 NCDs and in multiples of one NCD thereafter. For the purpose
 of fulfilling the requirement of minimum application size of 5 NCDs, an Applicant may choose to apply
 for 5 NCDs of the same option or across different option;
- If the ASBA Account holder is different from the Applicant, the Application Form should be signed by the ASBA Account holder also, in accordance with the instructions provided in the Application Form;
- If the depository account is held in joint names, the Application Form should contain the name and PAN of the person whose name appears first in the depository account and signature of only this person would be required in the Application Form. This Applicant would be deemed to have signed on behalf of joint holders and would be required to give confirmation to this effect in the Application Form;
- Thumb impressions and signatures other than in English/Hindi/Gujarati/Marathi or any other languages specified in the 8th Schedule of the Constitution needs to be attested by a Magistrate or Notary Public or a Special Executive Magistrate under his/her seal;
- All Applicants are required to ensure that the Application Forms are submitted at the Designated Branches of SCSBs or the Collection Centres provided in the Application Forms, bearing the stamp of the relevant Designated Intermediary/Designated Branch of the SCSB;
- The Designated Intermediaries or the Designated Branches of the SCSBs, as the case may be, will acknowledge the receipt of the Application Forms by stamping and returning to the Applicants the Acknowledgement Slip. This Acknowledgement Slip will serve as the duplicate of the Application Form for the records of the Applicant;
- Applicants must ensure that the requisite documents are attached to the Application Form prior to submission and receipt of acknowledgement from the relevant Designated Intermediaries or the Designated Branch of the SCSBs, as the case may be;
- All Applicants are required to check if they are eligible to apply as per the terms of this Draft Prospectus
 and applicable law, rules, regulations, guidelines and approvals;
- All Applicants are required to tick the relevant column of "Category of Investor" in the Application Form; and
- All Applicants should correctly mention the ASBA Account number (including bank account number/bank name and branch) and ensure that funds equal to the Application Amount are available in the ASBA Account before submitting the Application Form to the Designated Branch and also ensure that the signature in the Application Form matches with the signature in Applicant's bank records, otherwise the Application is liable to be rejected;
- A system generated acknowledgement (TRS) will be given to the Applicant as a proof of the registration of each Application. It is the Applicant's responsibility to obtain the acknowledgement from the Designated Intermediaries and the Designated Branches of the SCSBs, as the case may be.

• In case of any revision of Application in connection with any of the fields which are not allowed to be modified on the electronic application platform of the Stock Exchanges as per the procedures and requirements prescribed by each relevant Stock Exchange, the Applicants should ensure that they have first withdrawn their original Application and submit a fresh Application.

The option, mode of allotment, PAN, demat account no. etc. should be captured by the relevant Designated Intermediaries in the data entries as such data entries will be considered for Allotment.

Applicants should note that neither the Designated Intermediaries nor the SCSBs, as the case may be, will be liable for error in data entry due to incomplete or illegible Application Forms.

B. Applicant's Beneficiary Account Details

Applicants must mention their DP ID, Client ID and UPI ID (wherever applicable) in the Application Form and ensure that the name provided in the Application Form is exactly the same as the name in which the Beneficiary Account is held. In case the Application Form is submitted in the first Applicant's name, it should be ensured that the Beneficiary Account is held in the same joint names and in the same sequence in which they appear in the Application Form. In case the DP ID, Client ID, PAN and UPI ID (wherever applicable) mentioned in the Application Form and entered into the electronic system of the Stock Exchange do not match with the DP ID, Client ID, PAN and UPI ID (wherever applicable) available in the Depository database or in case PAN is not available in the Depository database, the Application Form is liable to be rejected. Further, Application Forms submitted by Applicants whose beneficiary accounts are inactive, will be rejected.

On the basis of the Demographic Details as appearing on the records of the DP, the Registrar to the Issue will take steps towards demat credit of NCDs. Hence, Applicants are advised to immediately update their Demographic Details as appearing on the records of the DP and ensure that they are true and correct, and carefully fill in their Beneficiary Account details in the Application Form. Failure to do so could result in delays in demat credit and neither our Company, Designated Intermediaries, SCSBs, Registrar to the Issue nor the Stock Exchange will bear any responsibility or liability for the same.

In case of Applications made under power of attorney, our Company in its absolute discretion, reserves the right to permit the holder of power of attorney to request the Registrar that for the purpose of printing particulars on the Allotment Advice, the Demographic Details obtained from the Depository of the Applicant shall be used.

By signing the Application Form, the Applicant would have deemed to have authorized the Depositories to provide, upon request, to the Registrar to the Issue, the required Demographic Details as available on its records. The Demographic Details given by Applicant in the Application Form would not be used for any other purpose by the Registrar to the Issue except in relation to this Issue. Allotment Advice would be mailed by speed post or registered post at the address of the Applicants as per the Demographic Details received from the Depositories. Applicants may note that delivery of Allotment Advice may get delayed if the same once sent to the address obtained from the Depositories are returned undelivered. Further, please note that any such delay shall be at such Applicants' sole risk and neither our Company, Registrar to the Issue, Public Issue Account Bank, Sponsor Bank nor the Lead Manager shall be liable to compensate the Applicant for any losses caused to the Applicants due to any such delay or liable to pay any interest for such delay. In case of refunds through electronic modes as detailed in this Draft Prospectus, refunds may be delayed if bank particulars obtained from the Depository Participant are incorrect.

With effect from August 16, 2010, the beneficiary accounts of Applicants for whom PAN details have not been verified shall be suspended for credit and no credit of NCDs pursuant to this Issue will be made into the accounts of such Applicants. Application Forms submitted by Applicants whose beneficiary accounts are inactive shall be rejected. Furthermore, in case no corresponding record is available with the Depositories, which matches the parameters, namely, DP ID, Client ID, PAN and UPI ID (wherever applicable) then such Application are liable to be rejected.

C. Permanent Account Number

The Applicant should mention his or her Permanent Account Number allotted under the IT Act. For minor Applicants, applying through the guardian, it is mandatory to mention the PAN of the minor Applicant. However, Applications on behalf of the Central or State Government officials and the officials appointed by the courts in terms of a SEBI circular dated June 30, 2008 and Applicants residing in the state of Sikkim who in terms of a SEBI circular dated July 20, 2006 may be exempt from specifying their PAN for transacting in the securities market. In accordance with Circular No. MRD/DOP/Cir-05/2007 dated April 27, 2007 issued by SEBI, the PAN would be the sole identification number for the participants transacting in the securities market, irrespective of the amount of transaction. Any Application Form, without the PAN is liable to be rejected, irrespective of the amount of transaction. It is to be specifically noted that the Applicants should not submit the GIR number instead of the PAN as the Application is liable to be rejected on this ground.

However, the exemption for the Central or State Government and the officials appointed by the courts and for investors residing in the State of Sikkim is subject to the Depository Participants' verifying the veracity of such claims by collecting sufficient documentary evidence in support of their claims. At the time of ascertaining the validity of these Applications, the Registrar to the Issue will check under the Depository records for the appropriate description under the PAN Field i.e., either Sikkim category or exempt category.

D. Joint Applications

Applications may be made in single or joint names (not exceeding three). In the case of joint Applications all interest / redemption amount payments will be made out in favour of the first Applicant. All communications will be addressed to the first named Applicant whose name appears in the Application Form and at the address mentioned therein. If the depository account is held in joint names, the Application Form should contain the name and PAN of the person whose name appears first in the depository account and signature of only this person would be required in the Application Form. This Applicant would be deemed to have signed on behalf of joint holders and would be required to give confirmation to this effect in the Application Form.

E. Additional/Multiple Applications

An Applicant is allowed to make one or more Applications for the NCDs for the same or other option of NCDs, subject to a minimum Application size as specified in this Draft Prospectus and in multiples of thereafter as specified in this Draft Prospectus. Any Application for an amount below the aforesaid minimum Application size will be deemed as an invalid Application and shall be rejected. However, multiple Applications by the same individual Applicant aggregating to a value exceeding ₹ 5 lakhs shall be deemed such individual Applicant to be an HNI Applicant and all such Applications shall be grouped in the HNI Portion, for the purpose of determining the Basis of Allotment to such Applicant. However, any Application made by any person in his individual capacity and an Application made by such person in his capacity as a Karta of a Hindu Undivided family and/or as Applicant (second or third Applicant), shall not be deemed to be a multiple Application. For the purposes of allotment of NCDs under this Issue, Applications shall be grouped based on the PAN, i.e., Applications under the same PAN shall be grouped together and treated as one Application. Two or more Applications will be deemed to be multiple Applications if the sole or first Applicant is one and the same. For the sake of clarity, two or more applications shall be deemed to be a multiple Application for the aforesaid purpose if the PAN number of the sole or the first Applicant is one and the same.

Process for investor application submitted with UPI as mode of payment

- a. Before submission of the application with the intermediary, the investor would be required to have / create a UPI ID, with a maximum length of 45 characters including the handle (Example: InvestorID@bankname).
- b. An investor shall fill in the bid details in the application form along with his/ her bank account linked UPI ID and submit the application with any of the intermediaries or through the stock exchange App/ Web interface, or any other methods as may be permitted.
- c. The intermediary, upon receipt of form, shall upload the bid details along with the UPI ID on the stock exchange bidding platform using appropriate protocols.

- d. Once the bid has been entered in the bidding platform, the Stock Exchange shall undertake validation of the PAN and Demat account combination details of investor with the depository.
- e. The Depository shall validate the aforesaid PAN and Demat account details on a near real time basis and send response to stock exchange which would be shared by stock exchange with intermediary through its platform, for corrections, if any.
- f. Once the bid details are uploaded on the Stock Exchange platform, the Stock Exchange shall send an SMS to the investor regarding submission of his / her application, at the end of day, during the bidding period. For the last day of bidding, the SMS may be sent the next working day.
- g. Post undertaking validation with the Depository, the Stock Exchange shall, on a continuous basis, electronically share the bid details along with investors UPI ID, with the Sponsor Bank appointed by the issuer.
- h. The Sponsor Bank shall initiate a mandate request on the investor
- i. The request raised by the Sponsor Bank, would be electronically received by the investor as a SMS / intimation on his / her mobile no. / mobile app, associated with the UPI ID linked bank account.
- j. The investor shall be able to view the amount to be blocked as per his / her bid in such intimation. The investor shall be able to view an attachment wherein the public issue bid details submitted by investor will be visible. After reviewing the details properly, the investor shall be required to proceed to authorize the mandate. Such mandate raised by sponsor bank would be a one-time mandate for each application in the public issue.
- k. An investor is required to accept the UPI mandate latest by 5 pm on the third working day from the day of bidding on the stock exchange platform except for the last day of the issue period or any other modified closure date of the issue period in which case, he / she is required to accept the UPI mandate latest by 5 pm the next working day.
- 1. An investor shall not be allowed to add or modify the bid(s) of the application except for modification of either DP ID/Client ID, or PAN ID but not both. However, the investor can withdraw the bid(s) and reapply.
- m. For mismatch bids, on successful validation of PAN and DP ID/ Client ID combination during T+1 modification session, such bids will be sent to Sponsor Bank for further processing by the Exchange on T+1 day till 1 PM.
- n. The facility of re-initiation/resending the UPI mandate shall be available only till 5 pm on the day of bidding.
- o. Upon successful validation of block request by the investor, as above, the said information would be electronically received by the investors' bank, where the funds, equivalent to application amount, would get blocked in investors account. Intimation regarding confirmation of such block of funds in investors account would also be received by the investor.
- p. The information containing status of block request (e.g. accepted / decline / pending) would also be shared with the Sponsor Bank, which in turn would be shared with the Stock Exchange. The block request status would also be displayed on the Stock Exchange platform for information of the intermediary.
- q. The information received from Sponsor Bank, would be shared by stock exchange with RTA in the form of a file for the purpose of reconciliation.
- r. Post closure of the offer, the Stock Exchange shall share the bid details with RTA. Further, the Stock Exchange shall also provide the RTA, the final file received from the Sponsor Bank, containing status of blocked funds or otherwise, along with the bank account details with respect to applications made using UPI ID.
- s. The allotment of NCDs shall be done as per SEBI Master Circular
- t. The RTA, based on information of bidding and blocking received from the Stock Exchange, shall undertake reconciliation of the bid data and block confirmation corresponding to the bids by all investor category applications (with and without the use of UPI) and prepare the basis of allotment.

- u. Upon approval of the basis of allotment, the RTA shall share the 'debit' file with Sponsor bank (through Stock Exchange) and SCSBs, as applicable, for credit of funds in the public issue account and unblocking of excess funds in the investor's account. The Sponsor Bank, based on the mandate approved by the investor at the time of blocking of funds, shall raise the debit / collect request from the investor's bank account, whereupon funds will be transferred from investor's account to the public issue account and remaining funds, if any, will be unblocked without any manual intervention by investor or their bank.
- v. Upon confirmation of receipt of funds in the public issue account, the securities would be credited to the investor's account. The investor will be notified for full/partial allotment. For partial allotment, the remaining funds would be unblocked. For no allotment, mandate would be revoked and application amount would be unblocked for the investor.
- w. Thereafter, Stock Exchange will issue the listing and trading approval.
- x. Further, in accordance with the Operational Instructions and Guidelines for Making Application for Public Issue of Debt Securities through BSE Direct issued by BSE on December 28, 2020 the investor shall also be responsible for the following:
 - i. Investor shall check the Issue details before placing desired bids;
 - ii. Investor shall check and understand the UPI mandate acceptance and block of funds process before placing the bid;
 - iii. The receipt of the SMS for mandate acceptance is dependent upon the system response/ integration of UPI on Debt Public Issue System;
 - iv. Investor shall accept the UPI Mandate Requests within the stipulated timeline;
 - v. Investor shall note that the transaction will be treated as completed only after the acceptance of mandates by the investor by way of authorising the transaction by entering their UPI pin and successfully blocking funds through the ASBA process by the investor's bank;
 - vi. Investor shall check the status of their bid with respect to the mandate acceptance and blocking of funds for the completion of the transaction; and
 - vii. In case the investor does not accept the mandate within stipulated timelines, in such case their bid willnot be considered for allocation.
- y. The Investors are advised to read the operational guidelines mentioned for Making Application for Public Issue of Debt Securities through BSE Direct issued by BSE on December 28, 2020 before investing through the through the app/ web interface of Stock Exchange(s).

Do's and Don'ts

Applicants are advised to take note of the following while filling and submitting the Application Form:

Do's

- 1. Check if you are eligible to apply as per the terms of this Draft Prospectus and applicable law, rules, regulations, guidelines and approvals.
- 2. Read all the instructions carefully and complete the Application Form in the prescribed form.
- 3. Ensure that you have obtained all necessary approvals from the relevant statutory and/or regulatory authorities to apply for, subscribe to and/or seek Allotment of NCDs pursuant to this Issue.
- 4. Ensure that the DP ID, the Client ID and the PAN mentioned in the Application Form, which shall be entered into the electronic system of the Stock Exchange are correct and match with the DP ID, Client ID and PAN available in the Depository database. Ensure that the DP ID, Client ID, PAN and UPI ID (wherever applicable) are correct and the depository account is active as Allotment of the Equity Shares will be in dematerialized form only. The requirement for providing Depository Participant details is mandatory for all Applicants.
- 5. Ensure that you have mentioned the correct ASBA Account number (for all Applicants other than UPI Investors applying using the UPI Mechanism) in the Application Form. Further, UPI Investors using the UPI Mechanism must also mention their UPI ID.

- 6. UPI Investors applying using the UPI Mechanism shall ensure that the bank, with which they have their bank account, where the funds equivalent to the application amount are available for blocking, is certified by NPCI before submitting the ASBA Form to any of the Designated Intermediaries.
- 7. UPI Investors applying using the UPI Mechanism through the SCSBs and mobile applications shall ensure that the name of the bank appears in the list of SCSBs which are live on UPI, as displayed on the SEBI website. UPI Investors shall ensure that the name of the app and the UPI handle which is used for making the application appears on the list displayed on the SEBI website. An application made using incorrect UPI handle or using a bank account of an SCSB or bank which is not mentioned on the SEBI website is liable to be rejected.
- 8. Ensure that the Application Form is signed by the ASBA Account holder (or the UPI-linked bank account holder, as the case may be) in case the Applicant is not the ASBA account holder. Applicants (except UPI Investors making an Application using the UPI Mechanism) should ensure that they have an account with an SCSB and have mentioned the correct bank account number of that SCSB in the Application Form. UPI Investors applying using the UPI Mechanism should ensure that they have mentioned the correct UPI-linked bank account number and their correct UPI ID in the Application Form.
- 9. Ensure that you have funds equal to the Application Amount in the ASBA Account before submitting the Application Form to the respective Designated Branch of the SCSB, or to the Designated Intermediaries, as the case may be.
- 10. UPI Investors making an Application using the UPI Mechanism, should ensure that they approve the UPI Mandate Request generated by the Sponsor Bank to authorise blocking of funds equivalent to Application Amount and subsequent debit of funds in case of Allotment, in a timely manner.
- 11. UPI Investors making an Application using the UPI Mechanism shall ensure that details of the Application are reviewed and verified by opening the attachment in the UPI Mandate Request and then proceed to authorise the UPI Mandate Request using their UPI PIN. Upon the authorization of the mandate using their UPI PIN, the UPI Investor may be deemed to have verified the attachment containing the application details of the UPI Investor making and Application using the UPI Mechanism in the UPI Mandate Request and have agreed to block the entire Application Amount and authorized the Sponsor Bank to issue a request to block the Application Amount mentioned in the ASBA Form in their ASBA Account.
- 12. UPI Investors making an Application using the UPI Mechanism should mention valid UPI ID of only the Applicants (in case of single account) and of the first Applicant (in case of joint account) in the ASBA Form.
- 13. UPI Investors making an Application using the UPI Mechanism, who have revised their Application subsequent to making the initial Application, should also approve the revised UPI Mandate Request generated by the Sponsor Bank to authorise blocking of funds equivalent to the revised Application Amount in their account and in case of Allotment in a timely manner.
- 14. Ensure that the Application Forms are submitted at the Designated Branches of SCSBs or the Collection Centres provided in the Application Forms, bearing the stamp of the relevant Designated Intermediary/Designated Branch of the SCSB.
- 15. Before submitting the Application Form with the Designated Intermediaries ensure that the SCSB, whose name has been filled in the Application Form, has named a branch in that relevant Collection Centre.
- 16. Ensure that you have been given an acknowledgement as proof of having accepted the Application Form.
- 17. Ensure that signatures other than in the languages specified in the Eighth Schedule to the Constitution of India is attested by a Magistrate or a Notary Public or a Special Executive Magistrate under official seal.
- 18. In case of an HUF applying through its Karta, the Applicant is required to specify the name of an Applicant in the Application Form as 'XYZ Hindu Undivided Family applying through PQR', where PQR is the name of the Karta. However, the PAN number of the HUF should be mentioned in the Application Form and not

that of the Karta.

- 19. Ensure that the Applications are submitted to the Designated Intermediaries or Designated Branches of the SCSBs, as the case may be, before the closure of application hours on the Issue Closing Date. For further information on the Issue programme, please see "General Information Issue Programme" on page 45.
- 20. **Permanent Account Number:** Except for Application (i) on behalf of the Central or State Government and officials appointed by the courts, and (ii) (subject to SEBI circular dated April 3, 2008) from the residents of the state of Sikkim, each of the Applicants should provide their PAN. Application Forms in which the PAN is not provided will be rejected. The exemption for the Central or State Government and officials appointed by the courts and for investors residing in the State of Sikkim is subject to (a) the Demographic Details received from the respective depositories confirming the exemption granted to the beneficiary owner by a suitable description in the PAN field and the beneficiary account remaining in "active status"; and (b) in the case of residents of Sikkim, the address as per the Demographic Details evidencing the same.
- 21. Ensure that if the depository account is held in joint names, the Application Form should contain the name and PAN of the person whose name appears first in the depository account and signature of only this person would be required in the Application Form. This Applicant would be deemed to have signed on behalf of joint holders and would be required to give confirmation to this effect in the Application Form.
- 22. All Applicants should choose the relevant option in the column "Category of Investor" in the Application Form.
- 23. Choose and mark the option of NCDs in the Application Form that you wish to apply for.

In terms of SEBI Circular no. CIR/CFD/DIL/1/2013 dated January 2, 2013, SCSBs making applications on their own account using ASBA facility, should have a separate account in their own name with any other SEBI registered SCSB. Further, such account shall be used solely for the purpose of making application in public issues and clear demarcated funds should be available in such account for Applications.

Don'ts:

- 1. Do not apply for lower than the minimum Application size.
- 2. Do not pay the Application Amount in cash, by cheque, by money order or by postal order or by stock invest.
- 3. Do not send Application Forms by post. Instead submit the same to the Designated Intermediaries or Designated Branches of the SCSBs, as the case may be.
- 4. Do not submit the Application Form to any non-SCSB bank or our Company.
- 5. Do not apply through an Application Form that does not have the stamp of the relevant Designated Intermediary or the Designated Branch of the SCSB, as the case may be.
- 6. Do not fill up the Application Form such that the NCDs applied for exceeds the Issue Size and/or investment limit or maximum number of NCDs that can be held under the applicable laws or regulations or maximum amount permissible under the applicable regulations.
- 7. Do not submit the GIR number instead of the PAN as the Application is liable to be rejected on this ground.
- 8. Do not submit incorrect details of the DP ID, Client ID, PAN and UPI ID (wherever applicable) or provide details for a beneficiary account which is suspended or for which details cannot be verified by the Registrar to the Issue.
- 9. Do not submit the Application Form without ensuring that funds equivalent to the entire Application Amount are available for blocking in the relevant ASBA Account or in the case of UPI Investors making and Application using the UPI Mechanism, in the UPI-linked bank account where funds for making the

Application are available.

- 10. Do not submit Applications on plain paper or on incomplete or illegible Application Forms.
- 11. Do not apply if you are not competent to contract under the Indian Contract Act, 1872.
- 12. Do not submit an Application in case you are not eligible to acquire NCDs under applicable law or your relevant constitutional documents or otherwise.
- 13. Do not submit Applications to a Designated Intermediary at a location other than Collection Centres.
- 14. Do not submit an Application that does not comply with the securities law of your respective jurisdiction.
- 15. Do not apply if you are a person ineligible to apply for NCDs under this Issue including Applications by Persons Resident Outside India, NRI (inter-alia including NRIs who are (i) based in the USA, and/or, (ii) domiciled in the USA, and/or, (iii) residents/citizens of the USA, and/or, (iv) subject to any taxation laws of the USA).
- 16. Do not make an Application of the NCD on multiple copies taken of a single form.
- 17. Payment of Application Amount in any mode other than through blocking of Application Amount in the ASBA Accounts shall not be accepted in the Issue.
- 18. Do not link the UPI ID with a bank account maintained with a bank that is not UPI 2.0 certified by the NPCI in case of Bids submitted by UPI Investors using the UPI Mechanism.
- 19. Do not submit more than five Application Forms per ASBA Account.

Please also see "Key Regulations and Policies – Operational Instructions" on page 272.

Kindly note that Applications submitted to the Designated Intermediaries will not be accepted if the SCSB where the ASBA Account, as specified in the Application Form, is maintained has not named at least one branch at that location for the Designated Intermediaries, to deposit such Application Forms (A list of such branches is available at https://www.sebi.gov.in).

Please see "Issue Procedure - Rejection of Applications" on page 205 for information on rejection of Applications.

TERMS OF PAYMENT

The Application Forms will be uploaded onto the electronic system of the Stock Exchange and deposited with the relevant branch of the SCSB at the Collection Centres, named by such SCSB to accept such Applications from the Designated Intermediaries, as the case may be (a list of such branches is available at https://www.sebi.gov.in).

For Applications other than those under the UPI Mechanism, the relevant branch of the SCSB shall perform verification procedures and block an amount in the ASBA Account equal to the Application Amount specified in the Application. For Applications under the UPI Mechanism, i.e., upto ₹ 5 lakhs, the Stock Exchange shall undertake validation of the PAN and Demat account combination details of the Applicant with the Depository. The Depository shall validate the PAN and Demat account details and send response to the Stock Exchange which would be shared by the Stock Exchange with the relevant Designated Intermediary through its platform, for corrections, if any. The blocking of funds in such case (not exceeding ₹ 5 lakhs) shall happen under the UPI Mechanism.

The entire Application Amount for the NCDs is payable on Application only. The relevant SCSB shall block an amount equivalent to the entire Application Amount in the ASBA Account at the time of upload of the Application Form. In case of Allotment of lesser number of NCDs than the number applied, the Registrar to the Issue shall instruct the SCSBs or the Sponsor Bank (as the case maybe) to unblock the excess amount in the ASBA Account.

For Applications submitted directly to the SCSBs, the relevant SCSB shall block an amount in the ASBA Account equal to the Application Amount specified in the Application, before entering the Application into the electronic system of the Stock Exchange. SCSBs may provide the electronic mode of application either through an internet enabled application and banking facility or such other secured, electronically enabled mechanism for application and blocking of funds in the ASBA Account.

For Applications submitted under the UPI Mechanism, post the successful validation of the UPI Mandate Request by the Applicant, the information would be electronically received by the Applicants' bank, where the funds, equivalent to Application Amount, would get blocked in the Applicant's ASBA Account.

Applicants should ensure that they have funds equal to the Application Amount in the ASBA Account before submitting the Application. An Application where the corresponding ASBA Account does not have sufficient funds equal to the Application Amount at the time of blocking the ASBA Account is liable to be rejected.

A UPI Investor applying through the UPI Mechanism should ensure that, they check the relevant SMS generated for the UPI Mandate Request and all other steps required for successful blocking of funds in the UPI linked bank account, which includes accepting the UPI Mandate Request by 5:00 pm on the third Working Day from the day of bidding on the Stock Exchange (except on the last day of the Issue Period, where the UPI Mandate Request not having been accepted by 5:00 pm of the next Working Day), have been completed.

The Application Amount shall remain blocked in the ASBA Account until approval of the Basis of Allotment and consequent transfer of the amount against the Allotted NCDs to the Public Issue Account(s), or until withdrawal/failure of this Issue or until withdrawal/rejection of the Application Form, as the case may be. Once the Basis of Allotment is approved, and upon receipt of intimation from the Registrar, the controlling branch of the SCSB shall, on the Designated Date, transfer such blocked amount from the ASBA Account to the Public Issue Account. The balance amount remaining after the finalisation of the Basis of Allotment shall be unblocked by the SCSBs or the Sponsor Bank (in case of Applications under the UPI Mechanism) on the basis of the instructions issued in this regard by the Registrar to the respective SCSB or the Sponsor Bank, within six Working Days of the Issue Closing Date. The Application Amount shall remain blocked in the ASBA Account until transfer of the Application, as the case may be.

SUBMISSION OF COMPLETED APPLICATION FORMS

Mode of Submission of	To	whom the Application Form has to be submitted
Application Forms		
ASBA Applications	(i)	If using <u>physical Application Form</u> , (a) to the Designated Intermediaries at relevant Collection Centres, or (b) to the Designated Branches of the SCSBs where the ASBA Account is maintained; or
	(ii)	If using <u>electronic Application Form</u> , to the SCSBs, electronically through internet banking facility, if available.
Applications under the UPI Mechanism	(i)	Through the Designated Intermediary, physically or electronically, as applicable; or
	(ii)	Through BSE Direct

No separate receipts will be issued for the Application Amount payable on submission of Application Form. However, the Designated Intermediaries will acknowledge the receipt of the Application Forms by stamping the date and returning to the Applicants an Acknowledgement Slips which will serve as a duplicate Application Form for the records of the Applicant.

Electronic Registration of Applications

(a) The Designated Intermediaries and Designated Branches of the SCSBs, as the case may be, will register the

Applications (including those under the UPI Mechanism) using the on-line facilities of the Stock Exchange. The Members of Syndicate, our Company and the Registrar to the Issue or the Lead Manager is not responsible for any acts, mistakes or errors or omission and commissions in relation to, (i) the Applications accepted by the SCSBs, (ii) the Applications uploaded by the SCSBs, (iii) the Applications accepted and uploaded by the SCSBs without blocking funds in the ASBA Accounts, (v) any Applications accepted and uploaded and/or not uploaded by the Trading Members of the Stock Exchange or (vi) any Application made under the UPI Mechanism, accepted or uploaded or failed to be uploaded by a Designated Intermediary or through the app/web based interface of the Stock Exchange and the corresponding failure for blocking of funds under the UPI Mechanism.

In case of apparent data entry error by the Designated Intermediaries or Designated Branches of the SCSBs, as the case may be, in entering the Application Form number in their respective schedules other things remaining unchanged, the Application Form may be considered as valid and such exceptions may be recorded in minutes of the meeting submitted to the Designated Stock Exchange. However, the option, mode of allotment, PAN, demat account no. etc. should be captured by the relevant Designated Intermediaries or Designated Branches of the SCSBs in the data entries as such data entries will be considered for Allotment/rejection of Application.

- (b) The Stock Exchange will offer an electronic facility for registering Applications for this Issue. This facility will be available on the terminals of Designated Intermediaries and the SCSBs during the Issue Period. The Designated Intermediaries can also set up facilities for off-line electronic registration of Applications subject to the condition that they will subsequently upload the off-line data file into the on-line facilities for Applications on a regular basis, and before the expiry of the allocated time on this Issue Closing Date. On the Issue Closing Date, the Designated Intermediaries and the Designated Branches of the SCSBs shall upload the Applications till such time as may be permitted by the Stock Exchange. This information will be available with the Designated Intermediaries and the Designated Branches of the SCSBs on a regular basis. Applicants are cautioned that a high inflow of high volumes on the last day of the Issue Period may lead to some Applications received on the last day not being uploaded and such Applications will not be considered for allocation. For further information on the Issue programme, please see "General Information Issue Programme" on page 45.
- (c) With respect to Applications submitted directly to the SCSBs at the time of registering each Application, the Designated Branches of the SCSBs shall enter the requisite details of the Applicants in the on-line system including:
 - Application Form number
 - PAN (of the first Applicant, in case of more than one Applicant)
 - Investor category and sub-category
 - DP ID
 - Client ID
 - UPI ID (if applicable)
 - Option of NCDs applied for
 - Number of NCDs Applied for in each option of NCD
 - Price per NCD
 - Bank code for the SCSB where the ASBA Account is maintained
 - Bank account number

- Location
- Application amount
- (d) With respect to Applications submitted to the Designated Intermediaries, at the time of registering each Application, the requisite details of the Applicants shall be entered in the on-line system including:
 - Application Form number
 - PAN (of the first Applicant, in case of more than one Applicant)
 - Investor category and sub-category
 - DP ID
 - Client ID
 - UPI ID (if applicable)
 - Option of NCDs applied for
 - Number of NCDs Applied for in each option of NCD
 - Price per NCD
 - Bank code for the SCSB where the ASBA Account is maintained
 - Bank account number
 - Location
 - Application amount
- (e) A system generated acknowledgement (TRS) will be given to the Applicant as a proof of the registration of each Application. It is the Applicant's responsibility to obtain the acknowledgement from the Designated Intermediaries and the Designated Branches of the SCSBs, as the case may be. The registration of the Application by the Designated Intermediaries and the Designated Branches of the SCSBs, as the case may be, does not guarantee that the NCDs shall be allocated/ Allotted by our Company. The acknowledgement will be non-negotiable and by itself will not create any obligation of any kind.
- (f) Applications can be rejected on the technical grounds listed below or if all required information is not provided or the Application Form is incomplete in any respect.
- (g) The permission given by the Stock Exchange to use its network and software of the online system should not in any way be deemed or construed to mean that the compliance with various statutory and other requirements by our Company, the Lead Manager are cleared or approved by the Stock Exchange; nor does it in any manner warrant, certify or endorse the correctness or completeness of any of the compliance with the statutory and other requirements nor does it take any responsibility for the financial or other soundness of our Company, the management or any scheme or project of our Company; nor does it in any manner warrant, certify or endorse the correctness or completeness of any of the contents of this Draft Prospectus; nor does it warrant that the NCDs will be listed or will continue to be listed on the Stock Exchange
- (h) Only Applications that are uploaded on the online system of the Stock Exchange shall be considered for allocation/ Allotment. The Designated Intermediaries and the Designated Branches of the SCSBs shall capture all data relevant for the purposes of finalizing the Basis of Allotment while uploading Application

data in the electronic systems of the Stock Exchange. In order that the data so captured is accurate the Designated Intermediaries and the Designated Branches of the SCSBs will be given up to one Working Day after the Issue Closing Date to modify/ verify certain selected fields uploaded in the online system during the Issue Period after which the data will be sent to the Registrar for reconciliation with the data available with the NSDL and CDSL.

REJECTION OF APPLICATIONS

Applications would be liable to be rejected on the technical grounds listed below or if all required information is not provided or the Application Form is incomplete in any respect. The Board of Directors and/or the Debenture Committee thereof, reserves its full, unqualified and absolute right to accept or reject any Application in whole or in part and in either case without assigning any reason thereof.

Application may be rejected on one or more technical grounds, including but not restricted to:

- (a) Application by persons not competent to contract under the Indian Contract Act, 1872, as amended, (other than minors having valid Depository Account as per Demographic Details provided by Depositories);
- (b) Applications by persons prohibited from buying, selling or dealing in securities, directly or indirectly, by SEBI or any other regulatory authority;
- (c) Applications accompanied by cash, draft, cheques, money order or any other mode of payment other than amounts blocked in the Applicants' ASBA Account maintained with an SCSB;
- (d) Applications not being signed by the sole/joint Applicant(s);
- (e) Investor Category in the Application Form not being ticked;
- (f) Application Amount blocked being higher or lower than the value of NCDs Applied for. However, our Company may Allot NCDs up to the number of NCDs Applied for, if the value of such NCDs Applied for exceeds the minimum Application size;
- (g) Applications where a registered address in India is not provided for the non-Individual Applicants;
- (h) In case of partnership firms (except LLPs), NCDs applied for in the name of the partnership and not the names of the individual partner(s);
- (i) Minor Applicants (applying through the guardian) without mentioning the PAN of the minor Applicant;
- (j) PAN not mentioned in the Application Form, except for Applications by or on behalf of the Central or State Government and the officials appointed by the courts and by investors residing in the State of Sikkim, provided such claims have been verified by the Depository Participants. In case of minor Applicants applying through guardian when PAN of the Applicant is not mentioned;
- (k) DP ID, Client ID or UPI ID (wherever applicable) not mentioned in the Application Form;
- (l) GIR number furnished instead of PAN;
- (m) Applications by OCBs;
- (n) Applications for an amount below the minimum Application size;
- (o) Submission of more than five ASBA Forms per ASBA Account;
- (p) Applications by persons who are not eligible to acquire NCDs of our Company in terms of applicable laws, rules, regulations, guidelines and approvals;

- (q) Applications under power of attorney or by limited companies, corporate, trust etc. submitted without relevant documents;
- (r) Applications accompanied by stockinvest/ cheque/ money order/ postal order/ cash;
- (s) Signature of sole Applicant missing, or in case of joint Applicants, the Application Forms not being signed by the first Applicant (as per the order appearing in the records of the Depository);
- (t) Applications by persons debarred from accessing capital markets, by SEBI or any other appropriate regulatory authority;
- (u) Application Forms not being signed by the ASBA Account holder, if the account holder is different from the Applicant;
- (v) Signature of the ASBA Account holder on the Application Form does not match with the signature available on the SCSB bank's records where the ASBA Account mentioned in the Application Form is maintained;
- (w) Application Forms submitted to the Designated Intermediaries or to the Designated Branches of the SCSBs does not bear the stamp of the SCSB and/or the Designated Intermediary, as the case may be;
- (x) ASBA Applications not having details of the ASBA Account or the UPI-linked Account to be blocked;
- (y) In case no corresponding record is available with the Depositories that matches the parameters namely, DP ID, Client ID, UPI ID and PAN;
- (z) Inadequate funds in the ASBA Account to enable the SCSB to block the Application Amount specified in the Application Form at the time of blocking such Application Amount in the ASBA Account or no confirmation is received from the SCSB for blocking of funds;
- (aa) SCSB making an Application (a) through an ASBA account maintained with its own self or (b) through an ASBA Account maintained through a different SCSB not in its own name or (c) through an ASBA Account maintained through a different SCSB in its own name, where clear demarcated funds are not present or (d) through an ASBA Account maintained through a different SCSB in its own name which ASBA Account is not utilised solely for the purpose of applying in public issues;
- (bb) Applications for amounts greater than the maximum permissible amount prescribed by the regulations and applicable law;
- (cc) Authorization to the SCSB for blocking funds in the ASBA Account not provided;
- (dd) Applications by any person outside India;
- (ee) Applications not uploaded on the online platform of the Stock Exchange;
- (ff) Applications uploaded after the expiry of the allocated time on the Issue Closing Date, unless extended by the Stock Exchange, as applicable;
- (gg) Application Forms not delivered by the Applicant within the time prescribed as per the Application Form, this Draft Prospectus and as per the instructions in the Application Form and this Draft Prospectus;
- (hh) Applications by Applicants whose demat accounts have been 'suspended for credit' pursuant to the circular issued by SEBI on July 29, 2010 bearing number CIR/MRD/DP/22/2010;
- (ii) Applications providing an inoperative demat account number;
- (jj) Applications submitted to the Designated Intermediaries other than the Collection Centres or at a Branch of a SCSB which is not a Designated Branch;

- (kk) Applications submitted directly to the Public Issue Bank (except in case the ASBA Account is maintained with the said bank as a SCSB);
- (ll) Investor category not ticked;
- (mm)In case of cancellation of one or more orders (series) within an Application, leading to total order quantity falling under the minimum quantity required for a single Application;
- (nn) A UPI Investor applying through the UPI Mechanism, not having accepted the UPI Mandate Request by 5:00 pm on the third Working Day from the day of bidding on the stock exchange except on the last day of the Issue Period, where the UPI Mandate Request not having been accepted by 5:00 pm of the next Working Day; and
- (oo) A non-UPI Investor making an Application under the UPI Mechanism, i.e., an Application for an amount more than ₹ 5 lakhs.
- (pp) Kindly note that Applications submitted to the Lead Manager, or Trading Members of the Stock Exchanges, Members of the Syndicate, Designated Intermediaries at the Specified Cities will not be accepted if the SCSB where the ASBA Account, as specified in the ASBA Form, is maintained has not named at least one branch at that Specified City for the Lead Manager, or Trading Members of the Stock Exchanges, Members of the Syndicate, Designated Intermediaries, as the case may be, to deposit Applications.

For information on certain procedures to be carried out by the Registrar to the Issue for finalization of the Basis of Allotment, please see "Information for Applicants" below.

Mode of making refunds

The Registrar shall instruct the relevant SCSB to unblock the funds in the relevant ASBA Account to the extent of the Application Amount specified in the Application Forms for withdrawn, rejected or unsuccessful or partially successful Applications within 5 (five) Working Days of the Issue Closing Date.

Our Company and the Registrar shall credit the allotted NCDs to the respective beneficiary accounts, within 5 (five) Working Days from the Issue Closing Date.

Further.

- a. Allotment of NCDs in the Issue shall be made within a time period of 4 (four) Working Days from the Issue Closing Date;
- b. Credit to dematerialised accounts will be given within one Working Day from the Date of Allotment;
- c. Interest at a rate of 15% per annum will be paid if the Allotment has not been made and/or the refund has not been effected within 5 (five) Working Days from the Issue Closing Date, for the delay beyond 5 (five) Working Days; and
- d. Our Company will provide adequate funds to the Registrar for this purpose

Information for Applicants

Upon the closure of the Issue, the Registrar to the Issue will reconcile the compiled data received from the Stock Exchange and all SCSBs and match the same with the Depository database for correctness of DP ID, Client ID, UPI ID (where applicable) and PAN. The Registrar to the Issue will undertake technical rejections based on the electronic details and the Depository database and prepare list of technical rejection cases. In case of any discrepancy between the electronic data and the Depository records, our Company, in consultation with the Designated Stock Exchange, the Lead Manager and the Registrar to the Issue, reserves the right to proceed as per the Depository records for such Applications or treat such Applications as rejected.

Based on the information provided by the Depositories, our Company shall have the right to accept Applications belonging to an account for the benefit of a minor (under guardianship).

In case of Applications for a higher number of NCDs than specified for that category of Applicant, only the maximum amount permissible for such category of Applicant will be considered for Allotment.

BASIS OF ALLOTMENT

Basis of Allotment for NCDs

The Registrar will aggregate the Applications, based on the applications received through an electronic book from the Stock Exchange and determine the valid Application for the purpose of drawing the basis of allocation.

Allocation Ratio

The Registrar will aggregate the Applications based on the Applications received through an electronic book from the Stock Exchange and determine the valid applications for the purpose of drawing the basis of allocation. Grouping of the application received will be then done in the following manner:

Grouping of Applications and Allocation Ratio: Applications received from various applicants shall be grouped together on the following basis:

- (a) Applications received from Category I applicants: Applications received from Category I, shall be grouped together, ("Institutional Portion");
- (b) Applications received from Category II applicants: Applications received from Category II, shall be grouped together, ("Non-Institutional Portion");
- (c) Applications received from Category III applicants: Applications received from Category III, shall be grouped together, ("Retail Individual Portion").

For removal of doubt, "Institutional Portion", "Non-Institutional Portion" and "Retail Individual Portion" are individually referred to as "Portion" and collectively referred to as "Portions".

For the purposes of determining the number of NCDs available for allocation to each of the abovementioned Portions, our Company shall have the discretion of determining the number of NCDs to be Allotted over and above the Base Issue Size, in case our Company opts to retain any oversubscription in the Issue up to ₹ 7,500 lakhs. The aggregate value of NCDs decided to be allotted over and above the Base Issue Size, (in case our Company opts to retain any oversubscription in the Issue), and/or the aggregate value of NCDs up to the Base Issue Size shall be collectively termed as the "Overall Issue Size".

Basis of Allotment for NCDs

Allotments in the first instance:

- (i) Applicants belonging to the Category I, in the first instance, will be allocated NCDs up to 10% of overall Issue Size on first come first serve basis (determined on the basis of date of receipt of each Application duly acknowledged by the Lead Manager and their respective affiliates/SCSB (Designated Branch or online acknowledgement));
- (ii) Applicants belonging to the Category II, in the first instance, will be allocated NCDs up to 40% of Overall Issue Size on first come first serve basis (determined on the basis of date of receipt of each Application duly acknowledged by the Members of the Syndicate/Trading Members/SCSB (Designated Branch or online acknowledgement));
- (iii) Applicants belonging to the Category III, in the first instance, will be allocated NCDs up to 50% of Overall Issue Size on first come first serve basis (determined on the basis of date of receipt of each Application duly acknowledged by the Members of the Syndicate/Trading Members/SCSB (Designated Branch or online acknowledgement));

Allotments, in consultation with the Designated Stock Exchange, shall be made on date priority basis i.e., a first-come first-serve basis, based on the date of upload of each Application in to the electronic book with Stock Exchange, in each Portion subject to the Allocation Ratio. However, on the date of oversubscription, the Allotments would be made to the Applicants on proportionate basis.

(a) Under Subscription:

Under subscription, if any, in any Portion, priority in Allotments will be given in the following order:

- (i) Individual Portion
- (ii) Non-Institutional Portion and Resident Indian individuals and Hindu undivided families through the Karta applying who apply for NCDs aggregating to a value exceeding ₹ 5 lakhs;
- (iii) Institutional Portion
- (iv) on a first come first serve basis.

Within each Portion, priority in Allotments will be given on a first-come-first-serve basis, based on the date of upload of each Application into the electronic system of the Stock Exchange.

For each Portion, all Applications uploaded into the electronic book with the Stock Exchange would be treated at par with each other. Allotment would be on proportionate basis, where Applications uploaded into the Platform of the Stock Exchange on a particular date exceeds NCDs to be allotted for each Portion, respectively.

Minimum allotment of 5 NCD and in multiples of 1 (one) NCD thereafter would be made in case of each valid Application.

(b) Allotments in case of oversubscription:

In case of an oversubscription, Allotments to the maximum extent, as possible, will be made on a first-come first-serve basis and thereafter on proportionate basis, i.e. full Allotment of NCDs to the valid Applicants on a first come first serve basis for forms uploaded up to 5 pm of the date falling 1 (one) day prior to the date of oversubscription and proportionate allotment of NCDs to the valid Applicants on the date of oversubscription (based on the date of upload of the Application on the Stock Exchange Platform, in each Portion). In case of over subscription on date of opening of the Issue, the Allotment shall be made on a proportionate basis. Applications received for the NCDs after the date of oversubscription will not be considered for Allotment.

In view of the same, the Investors are advised to refer to the Stock Exchanges website at www.bseindia.com for details in respect of subscription.

(c) Proportionate Allotments: For each Portion, on the date of oversubscription:

- (i) Allotments to the Applicants shall be made in proportion to their respective Application size, rounded off to the nearest integer;
- (ii) If the process of rounding off to the nearest integer results in the actual allocation of NCDs being higher than the Issue Size, not all Applicants will be allotted the number of NCDs arrived at after such rounding off. Rather, each Applicant whose Allotment size, prior to rounding off, had the highest decimal point would be given preference; and
- (iii) In the event, there are more than one Applicant whose entitlement remain equal after the manner of distribution referred to above, our Company will ensure that the Basis of Allotment is finalised by draw of lots in a fair and equitable manner.

(d) Applicant applying for more than one Options of NCDs:

If an Applicant has applied for more than one Options of NCDs, and in case such Applicant is entitled to allocation of only a part of the aggregate number of NCDs applied for due to such Applications received on the date of oversubscription, the option-wise allocation of NCDs to such Applicants shall be in

proportion to the number of NCDs with respect to each option, applied for by such Applicant, subject to rounding off to the nearest integer, as appropriate in consultation with Lead Manager and Designated Stock Exchange.

In cases of odd proportion for Allotment made, our Company in consultation with the Lead Manager will Allot the residual NCD (s) in the following order:

- (i) first with monthly interest payment in decreasing order of tenor i.e., [●];
- (ii) second with payment on annual interest payment in decreasing order of tenor i.e., [•];
- (iii) Followed by payment on cumulative options in decreasing order of tenor i.e., [●].

Hence using the above procedure, the order of Allotment for the residual NCD(s) will be: [•].

All decisions pertaining to the Basis of Allotment of NCDs pursuant to the Issue shall be taken by our Company in consultation with the Lead Manager, and the Designated Stock Exchange and in compliance with the aforementioned provisions of this Draft Prospectus.

Our Company would Allot Option [•] NCDs to all valid applications, wherein the Applicants have not indicated their choice of the relevant options of the NCDs.

Valid applications where the Application Amount received does not tally with or is less than the amount equivalent to value of number of NCDs applied for, may be considered for Allotment, to the extent of the Application Amount paid rounded down to the nearest ₹ 1,000 in accordance with the pecking order mentioned above.

Retention of oversubscription

Our Company shall have an option to retain over-subscription up to the Issue limit.

Unblocking of Funds for withdrawn, rejected or unsuccessful or partially successful Applications

The Registrar shall, pursuant to preparation of Basis of Allotment, instruct the relevant SCSB or the Sponsor Bank (for Applications under the UPI Mechanism), as applicable, to unblock the funds in the relevant ASBA Account/UPI linked bank account, for withdrawn, rejected or unsuccessful or partially successful Applications within six Working Days of the Issue Closing Date.

ISSUANCE OF ALLOTMENT ADVICE

Our Company shall ensure dispatch of Allotment Advice and/ or give instructions for credit of NCDs to the beneficiary account with Depository Participants upon approval of Basis of Allotment. The Allotment Advice for successful Applicants will be mailed by speed post/registered post to their addresses as per the Demographic Details received from the Depositories.

Our Company shall use best efforts to ensure that all steps for completion of the necessary formalities for commencement of trading at the Stock Exchange where the NCDs are proposed to be listed are taken within six Working Days from the Issue Closing Date.

Application Amount shall be unblocked within six Working Days from the Issue Closing Date or such lesser time as may be specified by SEBI or else the Application Amount shall be unblocked in the ASBA Accounts or the UPI linked bank accounts (for Applications under the UPI Mechanism) of the Applicants forthwith, failing which interest shall be due to be paid to the Applicants at the rate of 15% per annum for the delayed period.

Our Company will provide adequate funds required for dispatch of Allotment Advice to the Registrar to the Issue.

OTHER INFORMATION

Withdrawal of Applications during the Issue Period

Applicants can withdraw their Applications until the Issue Closing Date. In case an Applicant wishes to withdraw the Application during the Issue Period, the same can be done by submitting a request for the same to the concerned Designated Intermediary who shall do the requisite.

In case of Applications (other than under the UPI Mechanism) were submitted to the Designated Intermediaries, upon receipt of the request for withdrawal from the Applicant, the relevant Designated Intermediary, as the case may be, shall do the requisite, including deletion of details of the withdrawn Application Form from the electronic system of the Stock Exchange and intimating the Designated Branch of the SCSB unblock of the funds blocked in the ASBA Account at the time of making the Application. In case of Applications (other than under the UPI Mechanism) submitted directly to the Designated Branch of the SCSB, upon receipt of the request for withdraw from the Applicant, the relevant Designated Branch shall do the requisite, including deletion of details of the withdrawn Application Form from the electronic system of the Stock Exchange and unblocking of the funds in the ASBA Account, directly.

Withdrawal of Applications after the Issue Period

In case an Applicant wishes to withdraw the Application after the Issue Closing Date or early closure date, the same can be done by submitting a withdrawal request to the Registrar to the Issue prior to the finalisation of the Basis of Allotment.

Revision of Applications

Cancellation of one or more orders (series) within an Application is permitted during the Issue Period as long as the total order quantity does not fall under the minimum quantity required for a single Application. Please note that in case of cancellation of one or more orders (series) within an Application, leading to total order quantity falling under the minimum quantity required for a single Application will be liable for rejection by the Registrar.

Applicants may revise/ modify their Application details during the Issue Period, as allowed/permitted by the Stock Exchange, by submitting a written request to the Designated Intermediary and the Designated Branch of the SCSBs, as the case may be. For Applications made under the UPI Mechanism, an Applicant shall not be allowed to add or modify the details of the Application except for modification of either DP ID/Client ID, or PAN ID but not both. However, the Applicant may withdraw the Application and reapply.

However, for the purpose of Allotment, the date of original upload of the Application will be considered in case of such revision/ modification. In case of any revision of Application in connection with any of the fields which are not allowed to be modified on the electronic Application platform of the Stock Exchange as per the procedures and requirements prescribed by the Stock Exchange, Applicants should ensure that they first withdraw their original Application and submit a fresh Application. In such a case the date of the new Application will be considered for date priority for Allotment purposes.

Revision of Applications is not permitted after the expiry of the time for acceptance of Application Forms on the Issue Closing Date. However, in order that the data so captured is accurate, the Designated Intermediaries and/or the Designated Branches of the SCSBs will be given up to one Working Day after the Issue Closing Date to modify/verify certain selected fields uploaded in the online system during the Issue Period, after which the data will be sent to the Registrar for reconciliation with the data available with the NSDL and CDSL. Please also see, "Key regulations and Policies" on page 255.

Depository Arrangements

We have made depository arrangements with NSDL and CDSL. Please note that Tripartite Agreements have been executed between our Company, the Registrar and both the depositories.

As per the provisions of the Depositories Act, 1996, the NCDs issued by us can be held in a dematerialised form.

In this context:

- (i) Tripartite agreement dated April 25, 2018 among our Company, the Registrar and CDSL and tripartite agreement dated August 24, 2018 among our Company, the Registrar and NSDL, respectively for offering depository option to the investors.
- (ii) An Applicant must have at least one beneficiary account with any of the Depository Participants (DPs) of NSDL or CDSL prior to making the Application.
- (iii) The Applicant must necessarily provide the DP ID and Client ID details in the Application Form.
- (iv) NCDs Allotted to an Applicant in the electronic form will be credited directly to the Applicant's respective beneficiary account(s) with the DP.
- (v) Non-transferable Allotment Advice will be directly sent to the Applicant by the Registrar to this Issue.
- (vi) It may be noted that NCDs in electronic form can be traded only on the Stock Exchange having electronic connectivity with NSDL or CDSL. The Stock Exchange has connectivity with NSDL and CDSL.
- (vii) Interest or other benefits with respect to the NCDs held in dematerialised form would be paid to those Debenture Holders whose names appear on the list of beneficial owners given by the Depositories to us as on Record Date. In case of those NCDs for which the beneficial owner is not identified by the Depository as on the Record Date/ book closure date, we would keep in abeyance the payment of interest or other benefits, till such time that the beneficial owner is identified by the Depository and conveyed to us, whereupon the interest or benefits will be paid to the beneficiaries, as identified, within a period of 30 days.
- (viii) The trading of the Secured NCDs on the floor of the Stock Exchanges shall be in dematerialized form only.

Please note that the NCDs shall cease to trade from the Record Date (for payment of the principal amount and the applicable premium and interest for such NCDs) prior to redemption of the NCDs.

PLEASE NOTE THAT TRADING OF NCDs ON THE FLOOR OF THE STOCK EXCHANGE SHALL BE IN DEMATERIALISED FORM ONLY IN MULTIPLE OF ONE NCD.

Allottees will have the option to re-materialize the NCDs Allotted under the Issue as per the provisions of the Companies Act, 2013 and the Depositories Act.

Communications

All future communications in connection with Applications made in this Issue (except the Applications made through the Trading Members of the Stock Exchange) should be addressed to the Registrar to the Issue, quoting the full name of the sole or first Applicant, Application Form number, Applicant's DP ID and Client ID, Applicant's PAN, number of NCDs applied for, ASBA Account number in which the amount equivalent to the Application Amount was blocked or the UPI ID (for UPI Investors who make the payment of Application Amount through the UPI Mechanism), date of the Application Form, name and address of the Designated Intermediary or Designated Branch of the SCSBs, as the case may be, where the Application was submitted.

Applicants may contact our Compliance Officer and Company Secretary or the Registrar to the Issue in case of any pre-Issue or post-Issue related problems such as non-receipt of Allotment Advice or credit of NCDs in the respective beneficiary accounts, as the case may be.

Interest in case of delay

Our Company undertakes to pay interest, in connection with any delay in Allotment and demat credit, beyond the time limit as may be prescribed under applicable statutory and/or regulatory requirements, at such rates as stipulated under such applicable statutory and/or regulatory requirements.

Undertaking by the Issuer

Our Company undertakes that:

- (a) All monies received pursuant to this Issue shall be transferred to a separate bank account as referred to in sub-section (3) of section 40 of the Companies Act, 2013;
- (b) Details of all monies utilised out of this Issue referred to in sub-item (a) shall be disclosed under an appropriate separate head in our balance sheet indicating the purpose for which such monies had been utilised;
- (c) Details of all unutilised monies out of issue of NCDs, if any, referred to in sub-item (a) shall be disclosed under an appropriate separate head in our balance sheet indicating the form in which such unutilised monies have been invested:
- (d) Details of all utilized and unutilised monies out of the monies collected in the previous issue made by way of public offer shall be disclosed and continued to be disclosed in the balance sheet till the time any part of the proceeds of such previous issue remains unutilized indicating the purpose for which such monies have been utilized, and the securities or other forms of financial assets in which such unutilized monies have been invested:
- (e) Undertaking by our Company for execution of the Debenture Trust Deeds. Further, as per Regulation 18 of SEBI NCS Regulations, in the event our Company fails to execute the Debenture Trust Deeds within a timeline specified under Regulation 18 of SEBI NCS Regulations, our Company shall pay interest of at least 2% p.a. over and above the agreed coupon rate, to each NCD Holder, till the execution of the Debenture Trust Deed;
- (f) We shall utilize the Issue proceeds only upon execution of the Debenture Trust Deed as stated in the Draft Prospectus, on receipt of the minimum subscription of 75% of the Base Issue i.e., ₹ 5,625 lakhs and receipt of listing and trading approval from the Stock Exchange;
- (g) The Issue proceeds shall not be utilized towards full or part consideration for the purchase or any other acquisition, *inter alia* by way of a lease, of any immovable property business, dealing in equity of listed companies or lending/investment in group companies; and
- (h) Application money shall be unblocked within six Working Days from the closure of this Issue or such lesser time as may be specified by SEBI, or else the Application money shall be refunded to the Applicants in accordance with applicable law, failing which interest shall be due to be paid to the Applicants for the delayed period, if applicable in accordance with applicable law.
- (i) The allotment letter shall be issued, or Application Amount shall be unblocked within 15 days from the closure of the Issue or such lesser time as may be specified by SEBI, or else the Application Amount shall be refunded to the applicants forthwith, failing which interest shall be due to be paid to the applicants at the rate of 15% per annum for the delayed period

Investors are advised to read the Risk Factors carefully before taking an investment decision in this Issue. For taking an investment decision, investors must rely on their own examination of our Company and the Issue including the risks involved. The Draft Prospectus has not been recommended or approved by any regulatory authority in India, including any registrar of companies, stock exchange or SEBI nor does SEBI guarantee the accuracy or adequacy of this Draft Prospectus. Specific attention of investors is invited to the section 'Risk factors' on page 17.

Our Company has no side letter with any NCD holder. Any covenants later added shall be disclosed on the stock exchanges' website where the NCDs are listed.

Other undertakings by our Company

Our Company undertakes that:

- (a) Complaints received in respect of this Issue (except for complaints in relation to Applications submitted to Trading Members) will be attended to by our Company expeditiously and satisfactorily;
- (b) Necessary cooperation to the relevant credit rating agency(ies) will be extended in providing true and adequate information until the obligations in respect of the NCDs are outstanding;
- (c) Our Company will take necessary steps for the purpose of getting the NCDs listed within the specified time, i.e., within six Working Days of this Issue Closing Date;
- (d) Funds required for dispatch of Allotment Advice/NCD Certificates (only upon rematerialisation of NCDs at the specific request of the Allottee/ Holder of NCDs) will be made available by our Company to the Registrar to the Issue;
- (e) Our Company will forward details of utilisation of the proceeds of this Issue, duly certified by the Statutory Auditor, to the Debenture Trustee as required under applicable laws;
- (f) Our Company will provide a compliance certificate to the Debenture Trustee on an annual basis in respect of compliance with the terms and conditions of this Issue as contained in this Draft Prospectus;
- (g) Our Company will disclose the complete name and address of the Debenture Trustee in its annual report;
- (h) Our Company shall make necessary disclosures/ reporting under any other legal or regulatory requirement as may be required by our Company from time to time.
- (i) The allotment of NCDs will be done on a first come, first serve basis. On the successful allotment of the NCDs, the issue proceeds will be released to the issuer to use in pursuance of the objects specified in this Draft Prospectus.

SECTION VII - LEGAL AND OTHER INFORMATION

OUTSTANDING LITIGATION

Except as stated in this section, there are no outstanding: (i) criminal proceedings; (ii) actions by statutory/regulatory authorities; (iii) claims for any indirect and direct tax liability; and (iv) other litigations which are identified as material in terms of the Materiality Threshold (as defined hereinafter below), each involving our Company, Directors or Promoter.

Our Debenture Committee of the Board, in its meeting held on January 12, 2022, has adopted a threshold for the identification of material litigations ("Materiality Threshold"). As per the Materiality Threshold, other than for the purposes of (i) to (iii) above, all outstanding litigation, wherein:

- (a) the monetary amount of claim by or against the Company, its directors, its promoter(s) or its group companies in any such pending litigation exceeds the lower of the following:
 - a) 0.5% (half percent) of the total assets for Fiscal 2024. The total assets of our Company for Fiscal 2024 is ₹ 1,96,034.43 lakhs and half percent of the same is ₹ 980.17 lakhs or
 - *b)* 3% (three percent) of the total income for Fiscal 2024. The total income of our Company for Fiscal 2024 is ₹ 31,592.32 lakhs and three percent of the same is ₹ 947.77 lakhs or
 - c) $\not\equiv$ 5,00,00,000 (Rupees five crores only)

as per the latest audited annual standalone financial statements of the Company.

Accordingly, all litigation involving monetary amount of claim exceeding 5,00,00,000/- (Rupees five crores only) ("Material Threshold") has been considered as material;

(b) such pending litigation is material from the perspective of Company's business, operations, prospects or reputation,

has been considered as 'material litigation', and accordingly has been disclosed in this Draft Prospectus.

Further, except as mentioned in this section, there are no proceedings involving our Group Companies, which may have a material adverse effect on the position of our Company.

It is clarified that for the purposes of the above, pre-litigation notices received by our Company, Directors, Promoter or Group Companies shall, unless otherwise decided by our Board of Directors including committee thereof, not be considered as litigation until such time that our Company or Directors or Promoter or Group Companies, as the case may be, is impleaded as a defendant in litigation proceedings before any judicial forum.

Further, except as stated in this section, there are no: (i) litigation or legal action pending or taken by any Ministry or Department of the Government or a statutory authority against our Promoter during the last three years immediately preceding the year of the issue of this Draft Prospectus and any direction issued by such Ministry or Department or statutory authority; (ii) pending litigation involving our Company, our Promoter, our Directors, Group Companies or any other person, whose outcome could have material adverse effect on the position of our Company; (iii) pending proceedings initiated against our Company for economic offences; (iv) default and non-payment of statutory dues, etc; (v) inquiries, inspections or investigations initiated or conducted against our Company under the Companies Act or any previous companies law in the three years immediately preceding the year of this Draft Prospectus; (vi) prosecutions filed (whether pending or completed), fines imposed or compounding of offences done in the three years immediately preceding the year of this Draft Prospectus; and (vii) material frauds committed against our Company in the last three years.

Further from time to time, we have been and shall continue to be involved in legal proceedings filed by and/or against us, arising in the ordinary course of our business. We believe that the number of proceedings in which we are/were involved is not unusual for a company of our size doing business in India.

Unless stated to the contrary, the information provided below is as of the date of this Draft Prospectus.

All terms defined in a particular litigation disclosure below are for that particular litigation only.

A. Litigations involving our Company

Litigations against our Company

Tax proceedings

Settlement applications filed by Our Company, KMLM Chits India Limited and KLM Fincorp Limited ("Applicants"), before the additional bench of the Income Tax Settlement Commission, Chennai ("Settlement Commission") for the following Assessment Years:

- 1. For our Company Assessment Years 2013 2014 to 2016 2017;
- 2. For KMLM Chits India Limited Assessment Years 2010 2011 to 2016 2017; and
- 3. For KLM Fincorp Limited Assessment Years 2010 2011 to 2016 2017.

A search was conducted under section 132 of the I.T. Act on October 5, 2015 in the business premises of the Applicants at Kothamangalam, Thirupunithura, Piravom and Kaloor. Simultaneously, search was also conducted in the residential premises of Shibu Theckumpurath Varghese and Josekutty Xavier. Further, a survey under section 133A of the I.T. Act was conducted in the business premises of the concerns of the Applicants at Kolenchery, Aluva, Thodupuzha, Pala, Athani, Thirussur, Muvattupuzha, Perumbavoor and Pallithazham. During the search, certain documents and items were seized by the department and sworn statements were recorded from Shibu Theckumpurath Varghese, Josekutty Xavier, and other employees of the Applicants. It was alleged that the Applicants have generated the undisclosed income and utilized the same over the period and therefore the Applicants have filed the settlement application before the Settlement Commission.

Further, the Applicants have declared additional income of (i) ₹ 1,241.45 Lakhs in the case of KMLM Chits India Limited, (ii) ₹ 401.64 Lakhs in the case of KLM Axiva Finvest Limited, and (iii) ₹ 1385.62 Lakhs in the case of KLM Fincorp Limited before the Settlement Commission and the additional tax thereon arrived at by the Applicants exceeds the prescribed threshold limit of tax payable by the Applicants. The Settlement Commission through its order dated December 28, 2017 allowed the settlement applications of Applicants to be proceeded with further. The aggregate tax liability of the Company for the Assessment Years 2014-15, 2015-16 and 2016-17 was ₹ 116.87 Lakhs, which was ordered by the Settlement Commission to be paid in six instalments, and the same is fully paid as of date.

KLM Fincorp Limited and KMLM Chits India Limited have outstanding tax liabilities of ₹ 238.65 Lakhs and ₹ 239.86 Lakhs respectively and have been ordered by the Settlement Commission to pay the same in six instalments and have also made payments of their respective tax liabilities.

Criminal Cases

NIL

Material Civil Cases

NIL

Statutory and Regulatory Proceedings

On October 4, 2023, the Reserve Bank of India (RBI) issued a Show Cause Notice (SCN) to our company under Section 45-IA(6) of the RBI Act, 1934. The notice alleged certain violations and non-compliance in our company's operations that could potentially be detrimental to public interest. The RBI claimed that our company failed to accurately report the Net Owned Funds as of March 31, 2022, and did not maintain the Tier I capital above the regulatory minimum Capital to Risk-weighted Assets Ratio (CRAR) of 12%. Additionally, the RBI alleged that our company incorrectly reported the outstanding subordinate debt, the gross loans and advances, and the gross and net Non-Performing Assets (NPA) as of March 31, 2022, contrary to the RBI's instructions. The RBI also claimed that our company failed to disclose a related entity with a common director in the annual report.

In response to these allegations, our company submitted comprehensive replies on October 31, 2023, and December 31, 2023. After reviewing our responses, the RBI issued a letter on April 4, 2024, advising our company to implement specific corrective measures by June 30, 2024. The RBI also advised our company to refrain from further expansion of the balance sheet until the implementation of these corrective measures.

Our company has taken significant steps to address these concerns, including refunding insurance premiums to ineligible borrowers, recovering misallocated funds, verifying financial data, rectifying IT system issues, and properly disclosing the related entity. Currently, our company is actively working towards full compliance with the RBI's corrective measures by the designated deadline.

Litigations by our Company

Criminal cases

- 1. Our Company has filed various complaints and notices under Section 138 of the Negotiable Instruments Act, 1881 for recovering amounts due from various individuals and entities ("**Persons**") on account of dishonouring of cheques issued by such Persons due to insufficiency of the funds. As of the date of this Draft Prospectus, there are 96 such complaints pending before various courts. The total amount involved in such cases is approximately ₹ 4,21,70,000.
- 2. Our Company has filed a police complaint against Mr. Robin Lalu ("Accused") at Sulthan Bathery Police Station, Wayanad. The same was registered as FIR No: 0775/2021 dated 1-10-2021 under section 420 IPC. Our Company states that during the periodic verification of the ornaments pledged by the Accused, it was found that the ornaments weighing 60 grams is Spurious. The Loan Amount was ₹ 2,07,000. Our Company has prayed for punishment to the Accused. The police had filed the Charge Sheet/Final Report. The same was registered at Judicial First-Class Magistrate Court-I Sulthanbathery as CC 100576/2023 dated 14-06-2023. The Case was called/summoned on 12-09-2023 and now pending.
- 3. Our Company has filed a police complaint against Mr. Noufal Naushad ("Accused") at Kattappana Police Station, Idukki. The same was registered as FIR No: 0307/2023 dated 14-03-2023 under sections 420 & 408 IPC. In this case an Amount of Rs 6,91,350 looted by the Accused-collection Staff, from daily collection. ₹ 2,00,000 was recovered from the staff and immediately dismissed him. Our Company has prayed for punishment to the Accused. The police had filed the Charge Sheet/Final Report. The same was registered at Judicial First-Class Magistrate Court-I Kattappana as CC 1500319/2023 dated 11-09-2023. The Case called/summoned on 1-12-2023 and the matter is currently pending.
- 4. Our Company has filed a police complaint against Ms. Risa K V ("Accused 1"), Mr. Venugopalan K P ("Accused-2"), Mr. Ajal P ("Accused-3"), Mr. Akhil P ("Accused-4") at Feroke Police Station, Kozhikode. The same was registered as FIR No: 0740/2021 dated 27-10-2021 under sections 420 & 34 IPC. Our Company states that during the periodic verification of the ornaments pledged by the accused, it was found that the ornaments weighing 436.04 grams is Spurious. The Loan Amount was ₹ 15,69,000. Our Company has prayed for punishment to the Accused. The police had filed the Charge Sheet/Final Report. The same was registered at Judicial First-Class Magistrate Court-V Kozhikode as CC 418/2023 dated 28-04-2023. The Case called/summoned on 07-09-2023 and now the case is made-over ("Transferred") to Judicial First-Class Magistrate Court-II Kozhikode on 26-06-2024 and new number not received yet.
- 5. Our Company has filed a police complaint against Mr. Anandkumar ("Accused") at Ramamurthy Nagar Police Station, Karnataka. The same was registered as FIR No: 0275/2022 dated 22-07-2022 under sections 406 & 420 IPC. Our Company states that, Branch Manager transferred ₹ 12,00,000 to Accused customer's account for a takeover gold loan and the Accused customer diverted the funds to other means. Our Company has prayed for punishment to the Accused. The police had filed the Charge Sheet/Final Report. The same was registered at Chief Metropolitan Magistrate Court, Bangalore as CC 33305/2023 dated 18-12-2023. The Case called/summoned on 12-02-2024 and the matter is currently pending.
- 6. Our Company has filed a police complaint against Mr. Sumesh ("Accused") at Pattambi Police Station, Palakkad. The same was registered as FIR No: 0292/2023 dated 20-04-2023 under section 420 IPC. Our Company states that during the periodic verification of the ornaments pledged by the Accused, it was found that the ornaments weighing 152.91 grams is Spurious. The Loan Amount was ₹ 3,50,000. Our Company has prayed for punishment to the Accused. The police had filed the Charge Sheet/Final Report. The same was

registered at Judicial First-Class Magistrate Court, Pattambi as CC/0200726/2023 dated 05-10-2023. The Case was called/summoned on 07-02-2024 and the matter is currently pending.

- 7. Our Company has filed a police complaint against Mr. Biju MB ("Accused-1") & Mr. Abdul Khalam ("Accused-2") at Attingal Police Station, Thiruvananthapuram. The same was registered as FIR No: 2476/2023 dated 07-11-2023 under sections 420,468, 471 & 34 IPC. Our Company states that during the periodic verification of the ornaments pledged by the Accused, it was found that the ornaments weighing 57.33 grams is Spurious. The Loan Amount was ₹ 2,55,000. Our Company has prayed for punishment to the Accused. The police had filed the Charge Sheet/Final Report. The same was registered at Judicial First-Class Magistrate Court-I, Attingal as CC/329/2024 dated 07-05-2024. The Case called/summoned on 25-06-2024 and the matter is currently pending.
- 8. Our Company has filed a police complaint against Mr. Ilyas ("Accused") at Palarivattom Police Station, Ernakulam. The same was registered as FIR No: 2311/2023 dated 06-10-2023 under sections 420 & 406 IPC. Our Company states that during the periodic verification of the ornaments pledged by the Accused, it was found that the ornaments weighing 31.6 grams is Spurious. The Loan Amount was ₹ 1,28,000. Our Company has prayed for punishment to the Accused. The police had filed the Charge Sheet/Final Report. The same was registered at Judicial First-Class Magistrate Court-IX Ernakulam as CC/1400862/2023 dated 01-12-2023. The Case was called/summoned on 15-12-2023 and the matter is currently pending.

Material Civil cases

Nil

B. Litigations involving our Group Companies

Litigations against our Group Companies

1. A writ petition bearing number 8317 of 2018 was filed by Dinesan N.V and others ("Petitioners") under Article 226 of the Constitution of India against the State of Kerala, Payyoli Granites Private Limited ("our Group Company") and others before the High Court of Kerala at Ernakulam. The Petitioners being residents of Keezhariyur Grama Panchayath claimed that they were deprived of the comfortable use and enjoyment of their home, property, air, water and livelihood due to the ongoing alleged unauthorised and illegal mining and quarrying operations of granite building stone undertaken by our Group Company amounting to an alleged violation of Rule 29(1) of Kerala Minor Mineral Concession Rules, 1967. The Petitioners prayed for directions, *inter alia*, for non-renewal of the quarrying license and cancellation of the permit and environmental clearance issued to our Group Company. Presently the writ petition is pending before the High Court of Kerala at Ernakulam.

Litigations by our Group Companies

Criminal Cases

NIL

Material Civil Cases

NIL

C. Litigations involving our Promoter

Litigations against our Promoter

Tax proceedings

NIL

Crimina Cases
NIL
Material Civil Cases
NIL
Statutory and Regulatory Proceedings
NIL
Litigations by our Promoter
Criminal Cases
NIL
Material Civil Cases
NIL
D. Litigations involving our Directors
Litigation against our Director
Tax Proceedings
NIL
Criminal Cases
NIL
Material Civil Cases
NIL
Litigations by our Directors
Criminal Cases
a. A Criminal Complaint was filed by Shibu Theckumpurath Varghese, Whole Time Director ("Complainant") against Noushad Alathur, owner of Grande Film Corporation ("Accused No 1") and Symon, owner of Empire Video ("Accused No 2") (together with Accused No. 1 "Defendants") before the Judicial Magistrate Court Ernakulam. The complaint was filed due to non-compliance of the order dated October 06, 2016 in the OS 21/2016 restraining the Defendants from selling video rights to any other person than the Complainant. The

Criminal Cases

- Video ("Accused No 2") (together with Accused No. 1 "Defendants") before the Judicial Magistrate Court, Ernakulam. The complaint was filed due to non-compliance of the order dated October 06, 2016 in the OS 21/2016, restraining the Defendants from selling video rights to any other person than the Complainant. The cause of action arose when the Complainant had seen the CD of the movie in a shop which was sold by Accused No 2, thus violating the order. Therefore, the Complainant has filed a complaint CC/60/2017 under section 120B, 418 and 34 of the Indian Penal Code, 1860. The matter is posted for hearing on February 25, 2023 and currently pending before the Judicial First Class Magistrate, Ernakulam.
- b. There are 9 complaints initiated by the Directors of our Company against different parties for alleged violation of Section 138 read with Section 141 and 142 of the Negotiable Instruments Act, 1881 for dishonour of cheques. The aggregate consolidated amount involved in such cases is ₹ 33.65 Lakhs and our Directors have sought for appropriate reliefs under the NI Act. All such proceedings are currently pending.

Material Civil Cases

NIL

Notices received by the Company:

NIL

Litigation or legal action pending or taken by any ministry or government department or statutory authority against our Promoter during the last three years immediately preceding the year of the issue of this Draft Prospectus and any direction issued by any such ministry or department or statutory authority upon conclusion of such litigation or legal action

NIL

Inquiries, inspections or investigations initiated or conducted under the Companies Act or any previous companies' law in the last three years immediately preceding the year of issue of this Draft Prospectus against our Company (whether pending or not); fines imposed or compounding of offences done by our Company in the last three years immediately preceding the year of this Draft Prospectus

NIL

Reservations or qualifications or adverse remarks or emphasis of matter or other observations of the auditors of our Company in the last three financial years and their impact on the financial statements and financial position of our Company and the corrective steps taken and proposed to be taken by our Company for each of the said reservations or qualifications or adverse remarks or emphasis of matter or other observations:

Financial Year	Basis of Financial Statements	Summary of Qualifications or reservations or emphasis of matter or adverse remarks or other observations by auditors in the audit reports/CARO	Impact on the financial statements and financial position of the Company	Corrective steps taken and proposed to be taken by the Company
FY 2023- 24	Standalone	Emphasis Of Matter We draw attention to Note 3 to the Standalone Financial Statements, which describes that the Company has recognised impairment on financial assets to reflect the adverse business impact and uncertainties arising from the COVID-19 pandemic. Such estimates are based on current facts and circumstances and may not necessarily reflect the future uncertainties and events arising from the full impact of the COVID-19 pandemic. Our opinion is not modified in respect of these matters.	The COVID-19 pandemic will impact the Company's provision on financial assets is dependent on the future developments which are highly uncertain and cannot be quantified at this point of time	In accordance with the regulatory package announced by RBI, the company has offered an optional moratorium to the eligible customers. The Honourable Supreme court by its order dated 03.09.2020 ordered, the accounts which were not declared as NPA till 31.08.2020 shall not be declared NPA till further orders. Considering the Honourable Supreme court's order the loan accounts are not downgraded; no right back of impairment on

Financial Year	Basis of Financial Statements	Summary of Qualifications or reservations or emphasis of matter or adverse remarks or other observations by auditors in the audit reports/CARO	Impact on the financial statements and financial position of the Company	Corrective steps taken and proposed to be taken by the Company
				financial instruments has been done considering the possibility of future downgrade when the Honourable Supreme Court's order is withdrawn.
	Standalone	Report on Other Legal and Regulatory Requirements: • During the financial year, an amount aggregating to ₹ 119.95 lakhs resulting from various fraud cases on the company has been reported. The same are intimated by the Company with Reserve Bank of India. • According to the information and explanations given to us and based on the valuation report issued by a registered valuer, the value of one of the property has been enhanced from ₹113.09 lakhs to ₹146.18 lakhs. The Purchase value accounts to 77.36% of its revalued figure. A change up to 0.50% in net carrying value of class of asset is affected by such enhancement. • According to the information and explanations given to us and based on the audit procedures performed by us, there is an overdue amount of ₹2,753.14 lakhs for more than ninety days. Reasonable steps have been taken by the Company for the recovery of	Recovery measures and legal actions are at its early stage and loss cannot be ascertained at this stage. The difference in book value and amount as per valuation report has been transferred to revaluation reserve. Financial statements are prepared as per IND AS. Difference between these norms and IRAC is shown in note 40.	Recovery measures are being taken by the vigilance department of the company. The Company has filed police complaints and matters are pending with Honourable court. Company is preparing a policy for revaluation of properties. Company is trying to enhance collection of non -performing accounts.
FY 2022- 23	Standalone	principal and interest. Emphasis Of Matter We draw attention to Note 3 to the Standalone Financial Statements, which describes that the Company has recognised impairment on financial assets to reflect the adverse business	The COVID-19 pandemic will impact the Company's provision on financial assets is dependent on the future developments	In accordance with the regulatory package announced by RBI, the company has offered an optional moratorium to the eligible customers.

Financial Year	Basis of Financial Statements	Summary of Qualifications or reservations or emphasis of matter or adverse remarks or other observations by auditors in the audit reports/CARO	Impact on the financial statements and financial position of the Company	Corrective steps taken and proposed to be taken by the Company
		impact and uncertainties arising from the COVID-19 pandemic. Such estimates are based on current facts and circumstances and may not necessarily reflect the future uncertainties and events arising from the full impact of the COVID-19 pandemic. Our opinion is not modified in respect of these matters.	which are highly uncertain and cannot be quantified at this point of time	The Honourable Supreme court by its order dated 03.09.2020 ordered, the accounts which were not declared as NPA till 31.08.2020 shall not be declared NPA till further orders. Considering the Honourable Supreme court's order the loan accounts are not downgraded; no right back of impairment on financial instruments has been done considering the possibility of future downgrade when the Honourable Supreme Court's order is withdrawn.
	Standalone	Report on Other Legal and Regulatory Requirements: • During the financial year, an amount aggregating to ₹ 164.59 lakhs resulting from various fraud cases on the company has been reported. The same are intimated by the Company with Reserve Bank of India. • According to the information and explanations given to us and based on the valuation report issued by a registered valuer the value of one of the	Recovery measures and legal actions are at its early stage and loss cannot be ascertained at this stage. The difference in book value and amount as per valuation report has	Recovery measures are being taken by the vigilance department of the company. The Company has filed police complaints and matters are pending with Honourable court. Company is preparing a policy for revaluation of properties.
		valuer, the value of one of the property has been enhanced from ₹917.47 lakhs to ₹988.83 lakhs which accounts to 92.78% of its purchase value. A change up to 1.12% in net carrying value of class of asset is affected by such enhancement. • According to the information and explanations given to us	been transferred to revaluation reserve.	Company is trying to enhance collection of

Financial Year	Basis of Financial Statements	Summary of Qualifications or reservations or emphasis of matter or adverse remarks or other observations by auditors in the audit reports/CARO and based on the audit procedures performed by us, there is an overdue amount of ₹2,692.13 lakhs for more than ninety days. Reasonable steps have been taken by the Company for the recovery of	Impact on the financial statements and financial position of the Company Financial statements are prepared as per IND AS. Difference between these norms and IRAC is shown in note 40.	Corrective steps taken and proposed to be taken by the Company non -performing accounts.
FY 2021- 22	Standalone	principal and interest. Emphasis Of Matter We draw attention to Note 3 to the Standalone Financial Statements, which describes that the Company has recognised impairment on financial assets to reflect the adverse business impact and uncertainties arising from the COVID-19 pandemic. Such estimates are based on current facts and circumstances and may not necessarily reflect the future uncertainties and events arising from the full impact of the COVID-19 pandemic. Due to the Covid-I9 pandemic, we were not able to visit the branches of the Company and hence could not verify the underlying security in respect of gold loans. We are relying on the internal control system in force and management representation with respect to the same. Our opinion is not modified in respect of these matters.	The COVID-19 pandemic will impact the Company's provision on financial assets is dependent on the future developments which are highly uncertain and cannot be quantified at this point of time	In accordance with the regulatory package announced by RBI, the company has offered an optional moratorium to the eligible customers. The Honourable Supreme court by its order dated 03.09.2020 ordered, the accounts which were not declared as NPA till 31.08.2020 shall not be declared NPA till further orders. Considering the Honourable Supreme court's order the loan accounts are not downgraded; no right back of impairment on financial instruments has been done considering the possibility of future downgrade when the Honourable Supreme Court's order is withdrawn. Countrywide and region wise lockdown, declaration of containment zones/hotspots, shut down of offices, spurt of disease among staff etc, caused lot of difficulty in regular operations of the Company. As per the explanation
		222		provided, the

Financial Year	Basis of Financial Statements	Summary of Qualifications or reservations or emphasis of matter or adverse remarks or other observations by auditors in the audit reports/CARO	Impact on the financial statements and financial position of the Company	Corrective steps taken and proposed to be taken by the Company
		Report on Other Legal and Regulatory Requirements: As required by Section 143(3) of the Act, we report that: In our opinion, the financial statements comply with the Indian Accounting Standards specified under Section 133 of the Act, read with relevant rules issued there under Except Ind AS-19 -	The impact of non-adherence could not be ascertained as actuarial valuation was not conducted.	Company has approached Life Insurance Corporation of India to adopt actuarial valuation for the compliance of Ind AS-19. The report was received on June 7, 2022.
		Employee Benefits. • According to the information and explanations given to us and based on the valuation report issued by a registered valuer, the value of one of the property has been enhanced from ₹172.48 lakhs to ₹328.48 lakhs which accounts to 90.70% of its purchase value. A change up to 4.18% in net carrying value of class of asset is affected by such enhancement. • According to the information	The difference in book value and amount as per valuation report has been transferred to revaluation reserve.	Company is preparing a policy for revaluation of properties.
		and explanations given to us and based on the audit procedures performed by us, there is an overdue amount of ₹4,292.53 lakhs for more than ninety days. Reasonable steps have been taken by the Company for the recovery of principal and interest.	Financial statements are prepared as per IND AS. Difference between these norms and IRAC is shown in note 40.	Company is trying to enhance collection of non -performing accounts.

Details of acts of material frauds committed against our Company in the last three years, if any, and if so, the action taken by our Company

Sr	Fina	Branch	Date	Of	Gross		Modus Operandi	Reco	Amount	Provisio	Action
No	ncial		Detecti	on /	Amou	nt	& Action Taken	very	Written	n	taken by
	Year/		Date	of	(₹	in		amou	Off	(₹ in	the
	Perio		Report	ing	lakhs)			nt	(₹ in	lakh)	Company
	d		To RB	I				(₹ in	lakhs)		
								lakh)			

Curre nt finan cial year as on June 25, 2024	Andraha	April 2024	12,	17.86	CASH SHORTAGE: While verifying the cash we found an amount of Rs. 1,75,317/- was short in cash tray balance. FUND SHORTAGE AT BANK: The 8 accounts are closed in bank mode without collecting cash from customers. PACKET MISSING: While doing the packet counting, we are unable to find one of the gold loan accounts. SPURIOUS: During the gold packet verification, we found 37.4 gm spurious ornaments in gold loan accounts.	NIL	NIL	NIL	Police complaint filed against the staff & Insurance claim reported.
	Kazakoo ttam	April 2 2024	27,	8.09	04 Gold packet contain 121.16 gm missing involvement of branch head Mr. BIBIN BINOY, FIR filed against BM.	NIL	NIL	NIL	Staff under the police custody & insurance claim reported.
	Virugam bakkam	April 2024	15,	20.42	Branch Manager appraised and sanctioned gold loan against 469.43 grams spurious gold, ₹ 20,42,844/- through 09 accounts from our Virugambakkam branch Chennai region.	NIL	NIL	NIL	Police complaint filed against the staff & Insurance claim reported.
2023- 24	Nagamal a Pudukott ai	July 12, 2023		2.26	The customer Balasubramanian pledged theft gold weight 55.40 gm in our branch loan amount ₹2,25,550/- FIR NO 0082/2023.	NIL	NIL	NIL	Show cause notice sent to the concerned staff. Police case filed.

2023- 24	Kengeri	July 31, 2023	1.08	Customer named Santhosh pledged theft gold in our kengeri branch under Banglore 1 region Gross weight - 39.8gms. Loan sanctioned ₹1,08,000/-	0.83	NIL	NIL	Letter sent to police to file case against the customer.
2023- 24	Hebbago di	August30, 2023	3.21	Customer omsai Pledged Theft gold in our Hebbagodi branch under Banglore 2 region. Gross weight - 72.8 gms loan sanctioned ₹4,94,092/-	NIL	NIL	NIL	Letter sent to police to file case against the customer.
2023- 24	Palarivat tom	September 14, 2023	1.28	Customer Ilyas pledged spurious Bangle Nos 03. gross weight 31.6 gms.	NIL	NIL	NIL	Letter sent to police to file case against the customer.
2023- 24	Kallamb alam	October 21, 2023	3.69	Spurious pledged customer - saleena beevi and Abdhul kalam.	NIL	NIL	NIL	Letter sent to police to file case against the customer.
2023- 24	Alamcod e	October 21, 2023	5.81	Spurious gold pledged under various customer name total 06 a/c.	NIL	NIL	NIL	Letter sent to police to file case against the customer.
2023- 24	R T Nagar	October 30, 2023	1.97	Theft case - 05 Pkts Seized By Police On 30-10- 2023 Customer Name : Raziya Sulthana, Nagina Taj.	NIL	NIL	NIL	Letter sent to police to file case against the customer.
2023- 24	West Maredap aly	November 24, 2023	15.53	BM Vijaya lakshmi and Joint custodian R. Kumar tampered the packets and pledged new loans - cash shortage.	NIL	NIL	NIL	Terminati on letter sent to the concerned staff. Police case filed.
2023 - 2024	Konanak unte	December 15, 2023	85.12	KLM AXIVA FINVEST - Employee dishonesty at Konanakunte- 760304462324000 00031 FIR NO 0529/2023.	NIL	NIL	NIL	Terminati on letter sent to the concerned staff. Police case filed.

3	2022- 2023	Anekkal	August08, 2022	0.80	The accused pledged theft gold	NIL	NIL	NIL	Letter sent to police to
	2023		2022		at Anekal Branch				file case
					-Karnataka in the Month of May				against the customer.
					2022 for ₹79,600/-				
					The police, seized the pledged items				
					on 30.06.2022				
					under crime No.0030/2022				
					registered before				
					the Hon'bleAddl. Civil				
					Judge(Jr.Dn)JMF				
					C court Anekkal				
					Banglore Rural Dist.Meanwhile,				
					our insurance				
					claim is under process as				
					intimation has				
					been given to the insurance				
					company through				
					the agency. Instructions have				
					been given to BM				
					for insurance follow-up. The				
					matter engaged to				
					a local Adv. Chandrashekaran				
					for claiming the				
					items through				
					court. He advised for sending				
					registered notice				
					and subsequently for filing petition				
					for claiming assets				
	2022	Hubli	August08,	0.52	under our custody. The accused	NIL	NIL	NIL	Letter sent
	_	Old	2022	0.52	pledged theft gold	INIL	NIL	IVIL	to police to
	2023	Market			at Hubli old Market Road				file case
					Branch -				against the customer.
					Karnataka in the				
					Month of May, June, July &				
					August 2022 for				
					₹52,000/- The police, seized the				
					pledged items on				
					01.07.2022 under crime No.0070				
					/2022 registered				
					before the Hon'ble 2nd addl. CJ&				
					CJM (Jr.Div)				
					Court & JMFC				
					3rd Court Hubli Dharwad				

		1	1	1		1	1		1
1					.Meanwhile, our				
					insurance claim is				
					under process as				
					intimation has				
					been given to the				
					insurance				
					company through				
					the agency.				
					Instructions have				
					been given to BM				
					for insurance				
					follow-up. The				
					matter engaged to				
					a local Adv.				
					Chandrashekaran				
					for claiming the				
					items through				
					court. He advised				
					for sending				
					registered notice				
					and subsequently				
					for filing petition				
					for claiming assets				
					under our custody.				
1	2022	Jigeni	August08,	1.04	The accused	1.04	NIL	NIL	Letter sent
	_		2022		pledged theft gold				to police to
	2023				at Anekal Branch				file case
					-Karnataka in the				against the
					Month of July				customer.
					2022 for				
					₹1,04,000/- The				
					police, seized the				
					pledged items on				
					02.08.2022 under				
					crime				
					No.0154/2022regi				
					stered before the				
					Hon'bleAddl.Civil				
					Judge(Jr.Dn)JMF				
					C court Anekkal				
					Banglore Rural				
					Dist.Meanwhile,				
					our insurance				
					claim is under				
					process as				
					intimation has				
					been given to the				
					insurance				
					company through				
					the agency.				
					Instructions have				
					been given to BM				
					for insurance				
					follow-up. The				
					matter engaged to				
					a local Adv.				
	1	1			Chandrashekaran				
					for claiming the				
					for claiming the items through				
					items through				
					items through court. He advised				
					items through court. He advised for sending				

				for filing petition				
				for claiming assets under our custody.				
				under our custody.				
2022	I	A +00	56.59	T11	56.50	NIII	NIII	T -44-114
2022	Jayanaga r	August08, 2022	30.39	The accused pledged theft gold	56.59	NIL	NIL	Letter sent to police to
2023				at Jaya Nagar				file case
				Branch - Karnataka in the Month of				against the customer.
				January ,March &				
				April 2022 for ₹56,58,649/- The				
				police, seized the				
				pledged items on 08.07.2022 under				
				crime				
				No.0083/2022				
				registered before the Hon'ble 24th				
				Addl. CMM Court				
				Nrupatunga Road Banglore				
				cityMeanwhile,				
				our insurance claim is under				
				process as				
				intimation has been given to the				
				insurance				
				company through				
				the agency. Instructions have				
				been given to BM				
				for insurance follow-up. The				
				matter engaged to				
				a local Adv. Chandrashekaran				
				for claiming the				
				items through court. He advised				
				for sending				
				registered notice and subsequently				
				for filing petition				
				for claiming assets				
2022	R T	September	2.73	under our custody. The accused	2.53	NIL	NIL	Letter sent
_	Nagar	13,		pledged theft gold				to police to
2023		2022		at RT Nagar Branch - Karnataka				file case against the
				in the Month of				customer.
				May,June, July & August 2022 for				
				₹2,73,300/- The				
				police, seized the pledged items on				
				13.09.2022 under				
				crime No.0351				
				/2022 registered before the				
	I		1	, the	1	1	1	ı

				Hon'ble11th				
				addl.CMM Court				
				MayoHall				
				Banglore city				
				.Meanwhile, our				
				insurance claim is				
				under process as				
				intimation has				
				been given to the				
				insurance				
				company through				
				the agency.				
				Instructions have				
				been given to BM				
				for insurance				
				follow-up. The				
				matter engaged to				
				a local Adv.				
				Chandrashekaran				
				for claiming the items through				
				items through court. He advised				
				for sending				
				registered notice				
				and subsequently				
				for filing petition				
				for claiming assets				
				under our custody.				
2022	Banergi	October	0.79	The accused	NIL	NIL	NIL	Letter sent
_	Road	20,		pledged theft gold				to police to
_ 2023	Road	20, 2022		pledged theft gold at Banerji Road				to police to file case
	Road			pledged theft gold at Banerji Road Branch -				
	Road			at Banerji Road				file case
	Road			at Banerji Road Branch - Ernakulma in the Month of October				file case against the
	Road			at Banerji Road Branch - Ernakulma in the Month of October 2022 for ₹79,000/-				file case against the
	Road			at Banerji Road Branch - Ernakulma in the Month of October 2022 for ₹79,000/- . The police,				file case against the
	Road			at Banerji Road Branch - Ernakulma in the Month of October 2022 for ₹79,000/- . The police, seized the pledged				file case against the
	Road			at Banerji Road Branch - Ernakulma in the Month of October 2022 for ₹79,000/- . The police, seized the pledged items on				file case against the
	Road			at Banerji Road Branch - Ernakulma in the Month of October 2022 for ₹79,000/- . The police, seized the pledged items on 20.10.2022 under				file case against the
	Road			at Banerji Road Branch - Ernakulma in the Month of October 2022 for ₹79,000/- . The police, seized the pledged items on 20.10.2022 under crime				file case against the
	Road			at Banerji Road Branch - Ernakulma in the Month of October 2022 for ₹79,000/ The police, seized the pledged items on 20.10.2022 under crime No.1202/2022				file case against the
	Road			at Banerji Road Branch - Ernakulma in the Month of October 2022 for ₹79,000/ The police, seized the pledged items on 20.10.2022 under crime No.1202/2022 registered before				file case against the
	Road			at Banerji Road Branch - Ernakulma in the Month of October 2022 for ₹79,000/ The police, seized the pledged items on 20.10.2022 under crime No.1202/2022 registered before the Hon'ble				file case against the
	Road			at Banerji Road Branch - Ernakulma in the Month of October 2022 for ₹79,000/ The police, seized the pledged items on 20.10.2022 under crime No.1202/2022 registered before the Hon'ble JUDICIAL				file case against the
	Road			at Banerji Road Branch - Ernakulma in the Month of October 2022 for ₹79,000/ The police, seized the pledged items on 20.10.2022 under crime No.1202/2022 registered before the Hon'ble JUDICIAL FIRST-CLASS				file case against the
	Road			at Banerji Road Branch - Ernakulma in the Month of October 2022 for ₹79,000/ The police, seized the pledged items on 20.10.2022 under crime No.1202/2022 registered before the Hon'ble JUDICIAL FIRST-CLASS MAGISTRATE				file case against the
	Road			at Banerji Road Branch - Ernakulma in the Month of October 2022 for ₹79,000/ The police, seized the pledged items on 20.10.2022 under crime No.1202/2022 registered before the Hon'ble JUDICIAL FIRST-CLASS MAGISTRATE COURT				file case against the
	Road			at Banerji Road Branch - Ernakulma in the Month of October 2022 for ₹79,000/ The police, seized the pledged items on 20.10.2022 under crime No.1202/2022 registered before the Hon'ble JUDICIAL FIRST-CLASS MAGISTRATE COURT NJARAKKAL.				file case against the
	Road			at Banerji Road Branch - Ernakulma in the Month of October 2022 for ₹79,000/ The police, seized the pledged items on 20.10.2022 under crime No.1202/2022 registered before the Hon'ble JUDICIAL FIRST-CLASS MAGISTRATE COURT NJARAKKAL. Meanwhile, our				file case against the
	Road			at Banerji Road Branch - Ernakulma in the Month of October 2022 for ₹79,000/ The police, seized the pledged items on 20.10.2022 under crime No.1202/2022 registered before the Hon'ble JUDICIAL FIRST-CLASS MAGISTRATE COURT NJARAKKAL. Meanwhile, our insurance claim is				file case against the
	Road			at Banerji Road Branch - Ernakulma in the Month of October 2022 for ₹79,000/ The police, seized the pledged items on 20.10.2022 under crime No.1202/2022 registered before the Hon'ble JUDICIAL FIRST-CLASS MAGISTRATE COURT NJARAKKAL. Meanwhile, our				file case against the
	Road			at Banerji Road Branch - Ernakulma in the Month of October 2022 for ₹79,000/ The police, seized the pledged items on 20.10.2022 under crime No.1202/2022 registered before the Hon'ble JUDICIAL FIRST-CLASS MAGISTRATE COURT NJARAKKAL. Meanwhile, our insurance claim is under process as				file case against the
	Road			at Banerji Road Branch - Ernakulma in the Month of October 2022 for ₹79,000/ The police, seized the pledged items on 20.10.2022 under crime No.1202/2022 registered before the Hon'ble JUDICIAL FIRST-CLASS MAGISTRATE COURT NJARAKKAL. Meanwhile, our insurance claim is under process as intimation has				file case against the
	Road			at Banerji Road Branch - Ernakulma in the Month of October 2022 for ₹79,000/ The police, seized the pledged items on 20.10.2022 under crime No.1202/2022 registered before the Hon'ble JUDICIAL FIRST-CLASS MAGISTRATE COURT NJARAKKAL. Meanwhile, our insurance claim is under process as intimation has been given to the				file case against the
	Road			at Banerji Road Branch - Ernakulma in the Month of October 2022 for ₹79,000/ The police, seized the pledged items on 20.10.2022 under crime No.1202/2022 registered before the Hon'ble JUDICIAL FIRST-CLASS MAGISTRATE COURT NJARAKKAL. Meanwhile, our insurance claim is under process as intimation has been given to the insurance company through the agency.				file case against the
	Road			at Banerji Road Branch - Ernakulma in the Month of October 2022 for ₹79,000/ The police, seized the pledged items on 20.10.2022 under crime No.1202/2022 registered before the Hon'ble JUDICIAL FIRST-CLASS MAGISTRATE COURT NJARAKKAL. Meanwhile, our insurance claim is under process as intimation has been given to the insurance company through the agency. Instructions have				file case against the
	Road			at Banerji Road Branch - Ernakulma in the Month of October 2022 for ₹79,000/ The police, seized the pledged items on 20.10.2022 under crime No.1202/2022 registered before the Hon'ble JUDICIAL FIRST-CLASS MAGISTRATE COURT NJARAKKAL. Meanwhile, our insurance claim is under process as intimation has been given to the insurance company through the agency. Instructions have been given to BM				file case against the
	Road			at Banerji Road Branch - Ernakulma in the Month of October 2022 for ₹79,000/ The police, seized the pledged items on 20.10.2022 under crime No.1202/2022 registered before the Hon'ble JUDICIAL FIRST-CLASS MAGISTRATE COURT NJARAKKAL. Meanwhile, our insurance claim is under process as intimation has been given to the insurance company through the agency. Instructions have				file case against the

20	022 Vattiyo	oo October	1.81	The customer	NIL	NIL	NIL	Terminati
200	rkavu	27, 2022		pledged theft gold at Vattiyoorkkav Branch - Trivandrum in the month of August, September and October 2022 for ₹18,19,000/ The police, seized the pledged items on 27.10.2022 under crime No.0788/2022 registered before Hon'ble JUDICIAL FIRST-CLASS MAGISTRATE COURT- III ATTINGAL. Meanwhile, our insurance claim is under process as intimation has been given to the insurance company through the agency. Instructions have been given to BM for insurance follow-up.				on letter sent to the concerned staff.Polic e case filed.
20	Pallitha ham	11, 2022	43.52	Employee transferred an amount ₹4,31,685/- without loan acc. In the loan module to different customer accounts.	NIL	NIL	NIL	Case registered under section 406,408& 420 by Kothamng alam police .The accused is under judicial custody from 29-01-2023.
20	Korala unta	g November 19, 2022	54.03	Employee Shanthi Kumar robbed the pledged ornaments weight 1013.08 and cash ₹6.41,620/- (4700*1013.08).	43.53	NIL	NIL	Terminati on letter sent to the concerned staff.Polic e case filed.
-	D22 Jigani D23	January18, 2023	1.52	Customer Somashekar pledged the stolen gold loan amount Rs. 1,52,150/- police seized the packets fir no:	NIL	NIL	NIL	Letter sent to police to file case against the customer.

				0020/2023.				
2022 - 2023	Virudh Nagar	January18, 2023	1.19	Customer Krishnaveni pledged the stolen gold loan amount Rs. 1,19,900/- police seized the packets fir no: 0030/2023.	NIL	NIL	NIL	Letter sent to police to file case against the customer.
2022 - 2023	Old Panvel	March 02, 2023	31.53	Customer pledged spurious gold ₹31,52,552/- in the help of branch manager.	6.00	NIL	NIL	Letter sent to police to file case against the customer.

 $Details \ of \ disciplinary \ action \ taken \ by \ SEBI \ or \ Stock \ Exchanges \ against \ the \ Promoters/\ Group \ companies in the last five financial years, including outstanding action.$

NIL

OTHER REGULATORY AND STATUTORY DISCLOSURES

Issuer's Absolute Responsibility

"The Issuer, having made all reasonable inquiries, accepts responsibility for and confirms that this Draft Prospectus contains all information with regard to the Issuer and the issue which is material in the context of the issue, that the information contained in this Draft Prospectus is true and correct in all material aspects and is not misleading in any material respect, that the opinions and intentions expressed herein are honestly stated and that there are no other facts, the omission of which make this document as a whole or any of such information or the expression of any such opinions or intentions misleading in any material respect."

Authority for the Issue

At the meeting of the Board of Directors of our Company, held April 1, 2024, the Board approved the Issue of Secured, Redeemable NCDs to the public for an amount of ₹ 7,500 lakhs, with an option to retain oversubscription up to ₹ 7,500 lakhs aggregating up to ₹ 15,000 lakhs.

Prohibition by SEBI

Our Company, persons in control of our Company, our Directors and/or our Promoter has not been restrained, prohibited or debarred by SEBI from accessing the securities market or dealing in securities and no such order or direction is in force. Further, no member of our promoter group has been prohibited or debarred by SEBI from accessing the securities market or dealing in securities due to fraud.

Categorisation as a Wilful Defaulter

Our Company, our Directors and/or our Promoter have not been categorised as a Wilful Defaulter nor are they in default of payment of interest or repayment of principal amount in respect of debt securities issued to the public, for a period of more than six-months.

Declaration as a Fugitive Economic Offender

None of our Promoter or Directors has been declared as a Fugitive Economic Offender under Section 12 of the Fugitive Economic Offenders Act, 2018 (17 of 2018).

Other confirmations

None of our Company or our Directors or our Promoter, or person(s) in control of our Company was a promoter, director or person in control of any company which was delisted within a period of ten years preceding the date of this Draft Prospectus, in accordance with the SEBI Delisting Regulations, as amended.

Disclaimer

Disclaimer statement from our Company, our Directors, and the Lead Manager

Our Company, our Directors and the Lead Manager accepts no responsibility for statements made other than in this Draft Prospectus or in the advertisements or any other material issued by or at our Company's instance in connection with the Issue of the NCDs and anyone placing reliance on any other source of information including our Company's website, or any website of any affiliate of our Company would be doing so at their own risk. The Lead Manager accept no responsibility, save to the limited extent as provided in the Issue Agreement.

None among our Company or the Lead Manager or any Member of the Syndicate is liable for any failure in uploading the Application due to faults in any software/hardware system or otherwise; the blocking of Application Amount in the ASBA Account on receipt of instructions from the Sponsor Bank on account of any errors, omissions or non-compliance by various parties involved in, or any other fault, malfunctioning or breakdown in, or otherwise, in the UPI Mechanism.

Investors who make an Application in the Issue will be required to confirm and will be deemed to have represented to our Company, the Lead Manager and their respective directors, officers, agents, affiliates, and representatives that they are eligible under all applicable laws, rules, regulations, guidelines and approvals to acquire the NCDs and will not issue, sell, pledge, or transfer the NCDs to any person who is not eligible under any applicable laws, rules, regulations, guidelines and approvals to acquire the NCDs. Our Company, the Lead Manager and their respective directors, officers, agents, affiliates, and representatives accept no responsibility or liability for advising any investor on whether such investor is eligible to acquire the NCDs being offered in the Issue.

Disclaimer Clause of SEBI

IT IS TO BE DISTINCTLY UNDERSTOOD THAT FILING OF OFFER DOCUMENT TO THE SECURITIES AND EXCHANGE BOARD OF INDIA (SEBI) SHOULD NOT IN ANY WAY BE DEEMED OR CONSTRUED THAT THE SAME HAS BEEN CLEARED OR APPROVED BY SEBI. SEBI DOES NOT TAKE ANY RESPONSIBILITY EITHER FOR THE FINANCIAL SOUNDNESS OF ANY SCHEME OR THE PROJECT FOR WHICH THE ISSUE IS PROPOSED TO BE MADE OR FOR THE CORRECTNESS OF THE STATEMENTS MADE OR OPINIONS EXPRESSED IN THE OFFER DOCUMENT. THE LEAD MANAGER, VIVRO FINANCIAL SERVICES PRIVATE LIMITED, HAS CERTIFIED THAT THE DISCLOSURES MADE IN THE OFFER DOCUMENT ARE GENERALLY ADEQUATE AND ARE IN CONFORMITY WITH THE SEBI (ISSUE AND LISTING OF NON CONVERTIBLE SECURITIES) REGULATIONS, 2021. THIS REQUIREMENT IS TO FACILITATE INVESTORS TO TAKE AN INFORMED DECISION FOR MAKING INVESTMENT IN THE PROPOSED ISSUE.

IT SHOULD ALSO BE CLEARLY UNDERSTOOD THAT WHILE THE ISSUER IS PRIMARILY RESPONSIBLE FOR THE CORRECTNESS, ADEQUACY AND DISCLOSURE OF ALL RELEVANT INFORMATION IN THE OFFER DOCUMENT, THE LEAD MERCHANT BANKER IS EXPECTED TO EXERCISE DUE DILIGENCE TO ENSURE THAT THE ISSUER DISCHARGES ITS RESPONSIBILITY ADEQUATELY IN THIS BEHALF AND TOWARDS THIS PURPOSE, THE LEAD MANAGER VIVRO FINANCIAL SERVICES PRIVATE LIMITED, HAS FURNISHED TO SEBI A DUE DILIGENCE CERTIFICATE DATED [•], WHICH READS AS FOLLOWS:

- 1. WE CONFIRM THAT NEITHER THE ISSUER NOR ITS PROMOTER OR DIRECTORS HAVE BEEN PROHIBITED FROM ACCESSING THE CAPITAL MARKET UNDER ANY ORDER OR DIRECTION PASSED BY THE BOARD. WE ALSO CONFIRM THAT NONE OF THE INTERMEDIARIES NAMED IN THE OFFER DOCUMENT HAVE BEEN DEBARRED FROM FUNCTIONING BY ANY REGULATORY AUTHORITY.
- 2. WE CONFIRM THAT ALL THE MATERIAL DISCLOSURES IN RESPECT OF THE ISSUER HAVE BEEN MADE IN THE OFFER DOCUMENT AND CERTIFY THAT ANY MATERIAL DEVELOPMENT IN THE ISSUE OR RELATING TO THE ISSUE UP TO THE COMMENCEMENT OF LISTING AND TRADING OF THE NCDs OFFERED THROUGH THIS ISSUE SHALL BE INFORMED THROUGH PUBLIC NOTICES/ADVERTISEMENTS IN ALL THOSE NEWSPAPERS IN WHICH PRE-ISSUE ADVERTISEMENT AND ADVERTISEMENT FOR OPENING OR CLOSURE OF THE ISSUE HAVE BEEN GIVEN.
- 3. WE CONFIRM THAT THE OFFER DOCUMENT CONTAINS ALL DISCLOSURES AS SPECIFIED IN THE SECURITIES AND EXCHANGE BOARD OF INDIA (ISSUE AND LISTING OF NON-CONVERTIBLE SECURITIES) REGULATIONS, 2021, AS AMENDED.
- 4. WE ALSO CONFIRM THAT ALL RELEVANT PROVISIONS OF THE COMPANIES ACT, 1956, COMPANIES ACT, 2013, SECURITIES CONTRACTS, (REGULATION) ACT, 1956, SECURITIES AND EXCHANGE BOARD OF INDIA ACT, 1992 AND THE RULES, REGULATIONS, GUIDELINES, CIRCULARS ISSUED THEREUNDER ARE COMPLIED WITH.

WE CONFIRM THAT NO COMMENTS/COMPLAINTS WERE RECEIVED ON THE DRAFT PROSPECTUS HOSTED ON THE WEBSITE OF BSE LIMITED (DESIGNATED STOCK

EXCHANGE).

Disclaimer Clause of BSE

As required, a copy of this Draft Prospectus has been submitted to the BSE. The Disclaimer Clause as will be intimated by the BSE to us, post scrutiny of this Draft Prospectus, shall be included in the Prospectus prior to filing with the RoC.

Disclaimer Clause of RBI

THE COMPANY IS HAVING A VALID CERTIFICATE OF REGISTRATION DATED MARCH 15, 2016 BEARING REGISTRATION NO. 09.00006 ISSUED BY THE RESERVE BANK OF INDIA UNDER SECTION 45 IA OF THE RESERVE BANK OF INDIA ACT, 1934. HOWEVER, RBI DOES NOT ACCEPT ANY RESPONSIBILITY OR GUARANTEE ABOUT THE PRESENT POSITION AS TO THE FINANCIAL SOUNDNESS OF THE COMPANY OR FOR THE CORRECTNESS OF ANY OF THE STATEMENTS OR REPRESENTATIONS MADE OR OPINIONS EXPRESSED BY THE COMPANY AND FOR REPAYMENT OF DEPOSITS/DISCHARGE OF LIABILITY BY THE COMPANY.

Disclaimer Clause of Acuité Ratings

An Acuite rating does not constitute an audit of the rated entity and should not be treated as a recommendation or opinion that is intended to substitute for a financial adviser's or investor's independent assessment of whether to buy, sell or hold any security. Acuite ratings are based on the data and information provided by the issuer and obtained from other reliable sources. Although reasonable care has been taken to ensure that the data and information is true, Acuite in particular, makes no representation or warranty, expressed or implied with respect to the adequacy, accuracy or completeness of the information relied upon. Acuite is not responsible for any errors or omissions and especially states that it has no financial liability whatsoever for any direct, indirect or consequential loss of any kind arising from the use of its ratings. Acuite ratings are subject to a process of surveillance which may lead to a revision in ratings as and when the circumstances so warrant. Please visit our website (www.acuite.in) for the latest information on any instrument rated by Acuite, Acuite's rating scale and its definitions. Any inadvertent omission or error in the rating letter which is discovered or brought to the notice of Acuite shall be rectified as soon as reasonably practicable not later than 48 hours of such discovery or notice. Such error or omission shall not render Acuite liable to any person for any kind of loss or damage including, but not limited to, any special, incidental, indirect or consequential damages caused by errors or omissions, provided such omission or error is rectified as soon as possible after discovery/notice.

Disclaimer Clause of India Ratings

Users of IRRPL ratings should understand that neither an enhanced factual investigation nor any third-party verification can ensure that all of the information India Ratings relies on in connection with a rating will be accurate and complete. Ultimately, the issuer and its advisers are responsible for the accuracy of the information they provide to India Ratings and to the market in offering documents and other reports. In issuing its ratings India Ratings must rely on the work of experts, including independent auditors with respect to financial statements and attorneys with respect to legal and tax matters. Further, ratings are inherently forward-looking and embody assumptions and predictions about future events that by their nature cannot be verified as facts. As a result, despite any verification of current facts, ratings can be affected by future events or conditions that were not anticipated at the time a rating was issued or affirmed.

Ratings are not a recommendation or suggestion, directly or indirectly, to you or any other person, to buy, sell, make or hold any investment, loan or security or to undertake any investment strategy with respect to any investment, loan or security or any issuer. Ratings do not comment on the adequacy of market price, the suitability of any investment, loan or security for a particular investor (including without limitation, any accounting and/or regulatory treatment), or the tax-exempt nature or taxability of payments made in respect of any investment, loan or security. The Rating Agency shall neither construed to be nor acting under the capacity or nature of an 'expert' as defined under Section 2(38) of the Companies Act, 2013. India Ratings is not your advisor, nor is India Ratings providing to you or any other party any financial advice, or any legal, auditing, accounting, appraisal, valuation or actuarial services. A rating should not be viewed as a replacement for such advice or services. Investors may find India Ratings to be important information, and India Ratings notes that you are responsible for communicating the contents of this letter, and any changes with respect to the rating, to investors.

Disclaimer Clause of CRISIL

CRISIL Market Intelligence & Analytics (CRISIL MI&A), a division of CRISIL Limited (CRISIL) has taken due care and caution in preparing this report (Report) based on the Information obtained by CRISIL from sources which it considers reliable (Data). This Report is not a recommendation to invest / disinvest in any entity covered in the Report and no part of this Report should be construed as an expert advice or investment advice or any form of investment banking within the meaning of any law or regulation. Without limiting the generality of the foregoing, nothing in the Report is to be construed as CRISIL providing or intending to provide any services in jurisdictions where CRISIL does not have the necessary permission and/or registration to carry out its business activities in this regard. KLM Axiva Finvest Limited will be responsible for ensuring compliances and consequences of non-compliances for use of the Report or part thereof outside India. CRISIL MI&A operates independently of, and does not have access to information obtained by CRISIL Ratings Limited, which may, in their regular operations, obtain information of a confidential nature. The views expressed in this Report are that of CRISIL MI&A and not of CRISIL Ratings Limited. No part of this Report may be published/reproduced in any form without CRISIL's prior written approval.

Track record of past public issues handled by the Lead Manager

The track record of past issues handled by the Lead Manager, as required by SEBI Merchant Banking Master Circular are available at the following website:

Name of Lead Manager	Website
Vivro Financial Services Private Limited	http://www.vivro.net/offerdocuments

Listing

An application will be made to BSE for permission to deal in and for an official quotation of our NCDs. BSE has been appointed as the Designated Stock Exchange.

If permissions to deal in and for an official quotation of our NCDs are not granted by BSE, our Company will forthwith repay, without interest, all moneys received from the applicants in pursuance of this Draft Prospectus.

Our Company shall ensure that all steps for the completion of the necessary formalities for listing and commencement of trading at the Stock Exchange mentioned above are taken within 6 working days from the date of closure of the issue.

Consents

The written consents of (a) Directors of our Company; (b) Company Secretary and Compliance Officer; (c) Chief Executive Officer; (d) Chief Financial Officer; (e) Statutory Auditors; (f) Legal counsel to the Issue; (g) Lead Manager; (h) the Registrar to the Issue; (i) Public Issue Account Banks; (j) Refund Banks; (k) Credit Rating Agencies; (l) CRISIL Limited; (m) the Banker to our Company; (n) the Debenture Trustee; (o) Sponsor Bank and (p) the Syndicate Member to act in their respective capacities, have been obtained and will be filed along with a copy of this Draft Prospectus with the RoC as required under Section 26 of the Companies Act, 2013 and such consents have not been withdrawn as on the date of this Draft Prospectus.

Expert Opinion

Except as stated below, our Company has not obtained any expert opinion:

Our Company has received written consent from the Statutory Auditor, namely M/s. RB Jain and Associates, Chartered Accountants, to include its name as required under Section 26(1)(a)(v) of the Companies Act, 2013 in this Draft Prospectus and as an "expert" as defined under Section 2(38) of the Companies Act, 2013 to the extent and in its capacity as a statutory auditor, in respect of the Audited Financial Statements and their audit report thereon. The consent of the Statutory Auditors has not been withdrawn as on the date of this Draft Prospectus.

Common form of Transfer

We undertake that there shall be a common form of transfer for the NCDs held in dematerialised form shall be transferred subject to and in accordance with the rules/procedures as prescribed by NSDL/CDSL and the relevant Depositary Participants of the transferor or transferee and any other applicable laws and rules notified in respect thereof.

Filing of this Draft Prospectus

This Draft Prospectus is being filed with the Designated Stock Exchange in terms of Regulation 27 of the SEBI NCS Regulations for dissemination on its website(s) prior to the opening of the Issue.

Filing of the Prospectus

The Prospectus shall be filed with RoC in accordance with Section 26 of the Companies Act, 2013.

Debenture Redemption Reserve ("DRR")

Pursuant to Regulation 16 of the SEBI NCS Regulations and Section 71(4) of the Companies Act, 2013 states that where debentures are issued by any company, the company shall create a debenture redemption reserve out of the profits of the company available for payment of dividend. Rule 18(7) of the Companies (Share Capital and Debentures) Rules, 2014, as amended by Companies (Share Capital and Debentures) Amendment Rules, 2019, listed NBFC is not required to create a DRR in case of public issue of debentures. The rules further mandate that the company which is coming with a Public Issue shall deposit or invest, as the case may be, before the 30th day of April of each year a sum which shall not be less than 15% of the amount of its debentures maturing during the year ending on the 31st day of March of the next year in any one or more prescribed methods.

Accordingly, our Company is not required to create a DRR for the NCDs proposed to be issued through this Issue. Further, our Company shall deposit or invest, as the case may be, before the 30th day of April of each year a sum which shall not be less than 15% of the amount of its debentures maturing during the year ending on the 31st day of March of the next year in any one or more following methods: (a) in deposits with any scheduled bank, free from charge or lien; (b) in unencumbered securities of the Central Government or of any State Government; (c) in unencumbered securities mentioned in clauses (a) to (d) and (ee) of Section 20 of the Indian Trusts Act, 1882; (d) in unencumbered bonds issued by any other company which is notified under clause (f) of Section 20 of the Indian Trusts Act, 1882. The abovementioned amount deposited or invested, must not be utilized for any purpose other than for the repayment of debentures maturing during the year provided that the amount remaining deposited or invested must not at any time fall below 15% of the amount of debentures maturing during year ending on the 31st day of March of that year, in terms of the applicable laws

Issue Related Expenses

For details of Issue related expenses, see "Objects of the Issue" on page 91.

Reservation

No portion of this Issue has been reserved.

Terms and Conditions of Debenture Trustee Agreement

Fees charged by Debenture Trustee

The Debenture Trustee has agreed for one time acceptance fee amounting to ₹1,50,000/- (plus the applicable taxes) with Annual fee of 0.015% of the outstanding balance of secured NCDs at the end of each quarter payable on quarterly basis for the services as agreed in the engagement letter dated September 21, 2024.

Terms of carrying out due diligence

As per the SEBI Circular "SEBI/HO/MIRSD/CRADT/CIR/P/2020/218 dated November 03, 2020 titled "Creation of Security in issuance of listed debt securities and due diligence by debenture trustee(s)", the Debenture Trustee is required to exercise independent due diligence to ensure that the assets of the Issuer company are sufficient to discharge the interest and principal amount with respect to the debt securities of the Issuer at all times. Accordingly, the Debenture Trustee shall exercise due diligence as per the following process, for which our company has consented to.

- a. The Debenture Trustee, either through itself or its agents /advisors/ consultants, shall carry out requisite diligence to verify the status of encumbrance and valuation of the assets and whether all permissions or consents (if any) as may be required to create the security as stipulated in the offer document /disclosure document / information memorandum / private placement memorandum, has been obtained. For the purpose of carrying out the due diligence as required in terms of the Relevant Laws, the Debenture Trustee, either through itself or its agents /advisors/consultants, shall have the power to examine the books of account of the Company and to have the Company's assets inspected by its officers and/or external auditors/valuers/consultants/lawyers/technical experts/management consultants appointed by the Debenture Trustee.
- b. The Company shall provide all assistance to the Debenture Trustee to enable verification from the Registrar of Companies, Sub-registrar of Assurances (as applicable), CERSAI, depositories, information utility or any other authority, as may be relevant, where the assets and/or encumbrances in relation to the assets of the Company or any third party security provider are registered / disclosed.
- c. Further, in the event that existing charge holders have provided conditional consent / permissions to the Company to create further charge on the assets, the Debenture Trustee shall also have the power to verify KLM Axiva Finvest Limited such conditions by reviewing the relevant transaction documents or any other documents executed between existing charge holders and the Company. The Debenture Trustee shall also have the power to intimate the existing charge holders about proposal of creation of further encumbrance and seeking their comments/ objections, if any.
- d. Without prejudice to the aforesaid, the Company shall ensure that it provides and procures all information, representations, confirmations and disclosures as may be required in the sole discretion of the Debenture Trustee to carry out the requisite diligence in connection with the issuance and allotment of the Debentures, in accordance with the relevant laws/ Applicable Law.

The Debenture Trustee shall have the power to either independently appoint, or direct the Company to (after consultation with the Debenture Trustee) appoint intermediaries, valuers, chartered accountant firms, practicing company secretaries, consultants, lawyers, and other entities in order to assist in the diligence by the Debenture Trustee. All costs, charges, fees and expenses that are associated with and incurred in relation to the diligence as well as preparation of the reports/certificates/documentation, including all out of pocket expenses towards legal or inspection costs, travelling and other costs, shall be solely borne by the Company. Process of Due Diligence to be carried out by the Debenture Trustee Due Diligence will be carried out as per SEBI Debt Regulations and circulars issued by SEBI from time to time. This would broadly include the following:

- A Chartered Accountant ("CA") appointed by Debenture Trustee will conduct independent due diligence as per scope provided, regarding security offered by the Issuer.
- CA will ascertain, verify, and ensure that the assets offered as security by the Issuer is free from any encumbrances or necessary permission / consent / NOC has been obtained from all existing charge holders.
- CA will conduct independent due diligence on the basis of data / information provided by the Issuer.
- CA will, periodically undertake due diligence as envisaged in SEBI circulars depending on the nature of security.
- On basis of the CA's report / finding Due Diligence certificate will be issued by Debenture Trustee and will be filed with relevant Stock Exchanges.
- Due Diligence conducted is premised on data / information made available to the Debenture Trustee appointed agency and there is no onus of responsibility on Debenture Trustee or its appointed agency for

any acts of omission / commission on the part of the Issuer.

While the NCD is secured as per terms of the Offer Document and charge is held in favour of the Debenture Trustee, the extent of recovery would depend upon realization of asset value and the Debenture Trustee in no way guarantees / assures full recovery / partial of either principal or interest.

Other Confirmations

The Debenture Trustee confirms that they have undertaken the necessary due diligence in accordance with Applicable Law, including the SEBI (Debenture Trustees) Regulations, 1993, read with the SEBI circulars titled (i) "Creation of Security in issuance of listed debt securities and 'due diligence' by debenture trustee(s)" dated November 3, 2020; and (ii) "Monitoring and Disclosures by Debenture Trustee(s)" dated November 12, 2020.

VISTRA ITCL (INDIA) LIMITED HAVE FURNISHED TO STOCK EXCHANGES A DUE DILIGENCE CERTIFICATE DATED JUNE 28, 2024, AS PER THE FORMAT SPECIFIED IN ANNEXURE A TO THE DT CIRCULAR WHICH READS AS FOLLOWS:

- 1. We have examined documents pertaining to the said issue and other such relevant documents, reports and certifications as provided to us.
- 2. On the basis of such examination and of the discussions with the Issuer, its directors and other officers, other agencies and on independent verification of the various relevant documents, reports and certifications provided to us, WE CONFIRM that as on date:
 - a. The Issuer has made adequate provisions for and/or has taken steps to provide for adequate security for the debt securities to be issued.
 - b. The Issuer has obtained the permissions / consents necessary for creating security on the said property(ies).
 - c. The Issuer has made all the relevant disclosures about the security and also its continued obligations towards the holders of debt securities to the best of our knowledge basis the information provided to us.
 - d. Issuer has adequately disclosed all consents/permissions required for creation of further charge on assets in offer document and all disclosures made in the offer document with respect to creation of security are in confirmation with the clauses of debenture trustee agreement.
 - e. Issuer has disclosed all covenants proposed to be included in debenture trust deed (including any side letter, accelerated payment clause etc.), offer document and has given an undertaking that debenture trust deed shall be executed before filing of listing application.
 - f. Issuer has given an undertaking that charge shall be created in favour of Debenture Trustee as per terms of issue before filing of listing application.
 - g. All disclosures made in the draft offer document with respect to the debt securities are true, fair and adequate to enable the investors to make a well-informed decision as to the investment in the proposed issue.

We have satisfied ourselves about the ability of the Issuer to service the debt securities as on date, basis the information/documents shared with us as on date.

Our Company undertakes that it shall submit the due diligence certificate from Debenture Trustee to the Stock Exchange as per format specified in Annexure A of the DT Circular.

Details regarding the Company and other listed companies which are associate companies as described under the Companies Act, 2013, which made any capital issue during the last three years.

There are no other listed companies under the same management / associate companies as described under the Companies Act, 2013, during the last three years. Other than the Public Issue I, Public Issue II, Public Issue III, Public Issue IV, Public Issue V, Public Issue VI, Public Issue VII, Public Issue VIII and Public Issue IX, our Company has previously not made any public issues of non-convertible debentures.

Public Issue of Equity Shares

Our Company has not made any public issue of Equity Shares or rights issuances in the last five years.

Previous Issue

Other than the Public Issue I, Public Issue II, Public Issue IV, Public Issue V, Public Issue VI, Public Issue VI, Public Issue VII, Public Issue VIII and Public Issue IX, our Company has previously not made any public issues of non-convertible debentures

Other than as specifically disclosed in this Draft Prospectus, our Company has not issued any securities for consideration other than cash in last two years preceding the date of this Draft Prospectus.

Dividend

Our Company has no formal dividend policy. The declaration and payment of dividends on our Equity Shares will be recommended by the Board of Directors and approved by our shareholders, at their discretion, and will depend on a number of factors, including but not limited to our profits, capital requirements and overall financial condition. For details of dividend declared and paid for during the last three Fiscals i.e. 2022 to 2024, please refer table below:

(₹ in lakhs, except per share data)

Particulars	31/03/2024	31/03/2023	31/03/2022
On Equity Shares			
Fully Paid-up Share Capital (Nos.)	20,54,00,857	18,67,28,078	11,48,75,128
Face Value / Paid Up Value (₹)	10.00	10.00	10.00
Equity Share Capital	20,540.09	18,672.81	11,487.51
Rate of Dividend	5%	3%	0%
Dividend	1,027.00	560.18	-

Jurisdiction

Exclusive jurisdiction for the purpose of the Issue is with the competent courts of jurisdiction in Kochi, India.

Details regarding lending out of issue proceeds of Previous Issues

A. Lending Policy

Please see "Our Business - Gold Loans" on page 92.

B. Utilisation of Issue Proceeds of the previous Issues by our Company

I. KLM Axiva Finvest Limited ('the Company')

i. Public issue of equity shares by the Company

The Company has not undertaken any public issue of equity shares in the last three years prior to June 25,2024.

ii. Previous public issues of non-convertible debentures by the Company

Except as given below, the Company has not undertaken the public issues of non-convertible debentures till June 25,2024.

Public Issue I

Sr. No.	Particulars	Amount utilised (₹ in lakhs)
	Issue Proceeds	10,000.00
	Utilisation of Issue Proceeds	
1.	Onward Lending and for repayment of interest and principal of existing borrowings	10,000.00
2.	General Corporate Purpose	0.00
	Total	10,000.00

Our Company has incurred an amount of ₹89.99 lakhs towards issue related expenses consisting of professional fees, statutory payments and other incidental and ancillary expenses related with the Public Issue I. These expenses have been met from the internal sources of the Company and not from the Issue proceeds.

Public Issue II

Sr. No.	Particulars	Amount utilised (₹ in lakhs)
	Issue Proceeds	9,383.38
	Utilisation of Issue Proceeds	
1.	Onward Lending and for repayment of interest and principal of existing borrowings	9,383.38
2.	General Corporate Purpose	0.00
	Total	9,383.38

Our Company has incurred an amount of ₹ 104.99 lakhs towards issue related expenses consisting of professional fees, statutory payments and other incidental and ancillary expenses related with the Public Issue II. These expenses have been met from the internal sources of the Company and not from the Issue proceeds.

Public Issue III

Sl. No.	Particulars	Amount utilised (₹ in lakhs)
	Issue Proceeds	12,428.93
	Utilisation of Issue Proceeds	
1.	Onward Lending and repayment of interest and principal of existing borrowings	12,428.93
2.	General Corporate Purpose	0.00
	Total	12,428.93

The Company has incurred an amount of ₹88.09 lakhs towards issue related expenses consisting of professional fees, statutory payments and other incidental and ancillary expenses related with the Public Issue. These expenses have been met from the internal sources of the Company and not from the Issue proceeds.

Public Issue IV

Sl. No.	Particulars	Amount utilised	
		(₹ in lakhs)	
	Issue Proceeds	15,000.00	
	Utilisation of Issue Proceeds		
1.	Onward Lending, financing and repayment/ repayment of principal	15,000.00	
	and interest of existing borrowings		
2.	General Corporate Purpose	0.00	
	Total	15,000.00	

The Company has incurred an amount of \mathfrak{F} 63.54 lakks towards issue related expenses consisting of professional fees, statutory payments and other incidental and ancillary expenses related with the Public Issue. These expenses have been met from the internal sources of the Company and not from the Issue proceeds.

Public Issue V

Sl. No.	Particulars	Amount utilised (₹ in lakhs)
	Issue Proceeds	16,210.77
	Utilisation of Issue Proceeds	
1.	Onward Lending, financing and repayment/ repayment of principal and interest of existing borrowings	16,210.77
2.	General Corporate purpose	0.00
	Total	16,210.77

The Company has incurred an amount of ₹ 92.65 lakhs towards issue related expenses consisting of professional fees, statutory payments and other incidental and ancillary expenses related with the Public Issue. These expenses have been met from the internal sources of the Company and not from the Issue proceeds.

Public Issue VI

Sl. No.	Particulars	Amount utilised (₹ in lakhs)
	Issue Proceeds	17,765.22
	Utilisation of Issue Proceeds	
1.	Onward Lending, financing and repayment/ repayment of principal and interest of existing borrowings	17,765.22
2.	General Corporate purpose	0.00
	Total	17,765.22

The Company has incurred an amount of $\not\in$ 63.65 lakks towards issue related expenses consisting of professional fees, statutory payments and other incidental and ancillary expenses related with the Public Issue. These expenses have been met from the internal sources of the Company and not from the Issue proceeds.

Public Issue VII

Sl. No.	Particulars	Amount utilised (₹ in lakhs)	
	Issue Proceeds	18,798.56	
	Utilisation of Issue Proceeds		
1.	Onward Lending, financing and repayment/ repayment of principal	14,740.00	
	and interest of existing borrowings		
2.	General Corporate Purpose	58.38	
3.	Balance with Bank	4,000.18	
	Total	18,798.56	

The Company has incurred an amount of $\not\in$ 74.25 lakks towards issue related expenses consisting of professional fees, statutory payments and other incidental and ancillary expenses related with the Public Issue. These expenses have been met from the internal sources of the Company and not from the Issue proceeds.

Public Issue VIII

Sl. No.	Particulars	Amount utilised (₹ in lakhs)
	Issue Proceeds	13,612.96
	Utilisation of Issue Proceeds	
1.	Onward Lending, financing and repayment/ repayment of principal	13,612.96
	and interest of existing borrowings	
2.	General Corporate Purpose	-
3.	Balance with Bank	
	Total	13,612.96

The Company has incurred an amount of ₹ 101.19 lakhs towards issue related expenses consisting of professional fees, statutory payments and other incidental and ancillary expenses related with the Public Issue. These expenses have been met from the internal sources of the Company and not from the Issue proceeds.

Public Issue IX

Sl. No.	Particulars	Amount utilised (₹ in lakhs)
	Issue Proceeds	8,678.38
	Utilisation of Issue Proceeds	
1.	Onward Lending, financing and repayment/ repayment of principal and interest of existing borrowings	8,678.38
2.	General Corporate Purpose	-
3.	Balance with Bank	-
	Total	8,678.38

The Company has incurred an amount of ₹49.04 lakhs towards issue related expenses consisting of professional fees, statutory payments and other incidental and ancillary expenses related with the Public Issue. These expenses have been met from the internal sources of the Company and not from the Issue proceeds.

iii. Previous private placement of non-convertible debentures by the Company

The issue proceeds of the previous issues of non-convertible debentures issued on private placement basis made on or after April 1, 2021 till the Cut-off Date have been utilized by the Company; towards the objects of the issue, as per the respective offer documents.

iv. Rights issue by the Company

The Company has not undertaken any rights issue of equity shares in the last three years prior to June 25,2024.

II. Subsidiary Company ('the Company')

NIL

III. Group Companies (the Company')

a. KLM Tiana Gold & Diamonds Private Limited

- i. Public issue of equity shares by the KLM Tiana Gold & Diamonds Private Limited KLM Tiana Gold & Diamonds Private Limited has not undertaken any equity public issue in the last three years prior to June 25,2024.
- ii. Previous public issues of non-convertible debentures by KLM Tiana Gold & Diamonds Private Limited

KLM Tiana Gold & Diamonds Private Limited has not undertaken the public issue of non-convertible debentures in the last three years prior to June 25,2024.

iii. Previous private placement of non-convertible debentures by KLM Tiana Gold & Diamonds Private Limited in the last three years

KLM Tiana Gold & Diamonds Private Limited has not undertaken any private placement of non-convertible debentures in the last three years prior to June 25,2024.

iv. Rights Issue by KLM Tiana Gold & Diamonds Private Limited in the last three years KLM Tiana Gold & Diamonds Private Limited has not undertaken any rights issue of equity shares in the last three years prior to June 25,2024

b. Ente Naadu Nidhi Limited

- i. Public issue of equity shares by Ente Naadu Nidhi Limited Ente Naadu Nidhi Limited has not undertaken any equity public issue in the last three years prior to June 25,2024.
 - ii. Previous public issues of non-convertible debentures by Ente Naadu Nidhi Limited

Ente Naadu Nidhi Limited has not undertaken the public issue of non-convertible debentures in the last three years prior to June 25,2024

iii. Previous private placement of non-convertible debentures by Ente Naadu Nidhi Limited Limited in the last three years

Ente Naadu Nidhi Limited has not undertaken any private placement of non-convertible debentures in the last three years prior to June 25,2024.

iv. Rights Issue by Ente Naadu Nidhi Limited in the last three years

Ente Naadu Nidhi Limited has not undertaken any rights issue of equity shares in the last three years prior to June 25,2024.

- c. Payyoli Granites Private Limited
 - Public issue of equity shares by the Payyoli Granites Private Limited
 Payyoli Granites Private Limited has not undertaken any equity public issue in the last three years prior to June 25,2024.
 - ii. Previous public issues of non-convertible debentures by Payyoli Granites Private Limited Payyoli Granites Private Limited has not undertaken the public issue of non-convertible debentures in the last three years prior to June 25,2024
 - iii. Previous private placement of non-convertible debentures by Payyoli Granites Private Limited in the last three years

Payyoli Granites Private Limited has not undertaken any private placement of non-convertible debentures in the last three years prior to June 25,

iv. Rights Issue by Payyoli Granites Private Limited in the last three years Payyoli Granites Private Limited has not undertaken any rights issue of equity shares in the last three years prior to June 25,2024.

d. Carbomix Polymers (India) Private Limited

- Public issue of equity shares by Carbomix Polymers (India) Private Limited
 Carbomix Polymers (India) Private Limited has not undertaken any equity public issue in
 the last three years prior to June 25,2024
 - ii. Previous public issues of non-convertible debentures by Carbomix Polymers (India) Private Limited

Carbomix Polymers (India) Private Limited has not undertaken the public issue of non-convertible debentures in the last three years prior to June 25,2024

iii. Previous private placement of non-convertible debentures by Carbomix Polymers (India) Private Limited in the last three years

Carbomix Polymers (India) Private Limited has not undertaken any private placement of non-convertible debentures in the last three years prior to June 25,2024

iv. Rights Issue by Carbomix Polymers (India) Private Limited in the last three years Carbomix Polymers (India) Private Limited has not undertaken any rights issue of equity shares in the last three years prior to June 25,2024

Description of our loan portfolio

1. Loans given by the Company:

The Company has not provided any loans/advances to associates, entities/persons relating to Board, senior management or Promoter out of the proceeds of previous issues public issues and private placements of debentures.

2. Types of Loans

Classification of loans/advances given to:

a. The detailed breakup of the types of loans given by the Company as on March 31, 2024 is as follows:

(₹ in lakhs)

Sr. No.	Type of Loans	Amount
1.	Secured	
	i) Gold Loan	1,06,750.72
	ii) MSME and other receivables	46,080.21
2.	Unsecured	
	i) Microfinance Loan	19,264.89
	Total assets under management (AUM)	1,72,095.82

b. Sectoral Exposure as on March 31, 2024:

Sr. No	o. Segment-wise break-up of AUM	Percentage of AUM
1	Retail	

Sr. No	o. Segment-wise break-up of AUM	Percentage of AUM
A	-Mortgages (home loans and loans against property)	-
В	-Gold loans	62.03%
С	-Vehicle finance	-
D	-MFI	11.19%
Е	-M&SME Loans	26.78%
F	-Capital market funding (loans against shares, margin funding)	-
G	-Others (Personal Loans)	-
2	Wholesale	
A	-Infrastructure	-
В	-Real estate (including builder loans)	-
С	-Promoter funding	-
D	-Any other sector (as applicable)	-
Е	-Others	-
	Total	100.00%

c. Denomination of loans outstanding by ticket size as on March 31, 2024*:

Sr. No.	Ticket size**	Percentage of AUM
1	Up to ₹2 lakh	56.07
2	₹2-5 lakh	19.83
3	₹5-10 lakh	4.82
4	₹10-25 lakh	2.62
5	₹25-50 lakh	1.69
6	₹50 lakh -1 crore	2.29
7	₹1-5 crore	7.56
8	₹5-25 crore	5.13
9	₹25-100 crore	-
10	Above ₹100 crore	-
	Total	100.00%

^{*}Ticket size at the time of origination

d. Denomination of loans outstanding by LTV as on March 31, 2024*:

Sr. No.	LTV	Percentage of AUM
1	Up to 40%	1.84%
2	40-50%	0.86%
3	50-60%	1.72%
4	60-70%	10.55%
5	70-80%	84.86%
6	80-90%	0.11%
7	More than 90%	0.06%
	Total	100.00%

^{*}LTV at the time of origination

e. Geographical classification of borrowers as on March 31, 2024:

Sr. No	. Top 4 states	Percentage
1	Tamil Nadu	17.59

^{**}The details provided are as per borrower and not as per loan account

Sr. No.	Top 4 states	Percentage
2	Telangana	6.32
3	Karnataka	47.62
4	Kerala	23.44
5	Maharashtra	0.66
6	Andhra Pradesh	4.37
	Total	100.00%

f. (i) Details of top 20 borrowers with respect to concentration of advances as on March 31, 2024:

(₹ in lakhs)

Particulars	Amount
Total advances to twenty largest borrowers	17,100.25
Percentage of advances to twenty largest borrowers to total advances to our Company	9.94%

(ii) Details of top 20 borrowers with respect to concentration of exposure as on March 31, 2024.

(₹ in lakhs)

Particulars	Amount		
	Secured	Unsecured	
Total exposure to twenty largest borrowers	17,100.25	NIL	
Percentage of exposure to twenty largest borrowers to total exposure to our Company	9.94%	NIL	

g. Details of loans overdue and classified as non-performing in accordance with the RBI's guidelines as on March 31, 2024.

(₹ in lakhs)

	(\tan takns
Movement of NPA	Amount
Movement of gross NPA	
Opening gross NPA	2,692.14
- Additions during the year	61.01
- Reductions during the year	-
Closing balance of gross NPA	2,753.14
Movement of net NPA	
Opening net NPA	1,123.75
- Additions during the year	20.41
- Reductions during the year	-
Closing balance of net NPA	1,144.16
Movement of provisions for NPA	
Opening balance	1,501.58
- Provisions made during the year	102.85
- Write-off/write-back of excess provisions	-
Closing balance	1,604.43

h. Segment-wise gross NPA as on March 31, 2024

Sr.	Segment-wise gross NPA	Gross NPA (%)*
1	Retail	
A	-Mortgages (home loans and loans against property)	-
В	-Gold loans	0.52%
С	-Vehicle finance	=
D	-MFI	6.43%
Е	-M&SME	2.07%
F	-Capital market funding (loans against shares, margin funding)	
G	-Others	-
2	Wholesale	-
A	-Infrastructure	-
В	-Real estate (including builder loans)	-
С	-Promoter funding	-
D	-Any other sector (as applicable)	-
Е	-Others	-
-	Total	1.60%

^{*}Gross NPA means percentage of NPAs to total advances in that sector

i. Classification of loans/advances given to Group Companies as on March 31, 2024:

(₹ in lakhs)

			(C VIV CCUCIUS)
	Name of Borrower	Amount of Advance/ exposure	Percentage of Exposure
		to such borrower (₹ in lakhs)	(A/ Total AUM)
		(A)	
_	<u>-</u>	-	<u>-</u>

3. **Residual maturity profile of assets and liabilities as on** March 31, 2024:

(₹ in lakhs)

	W. 4. 20	Over 1 month	Over 2 months	Over 3 months &	Over 6 months	Over 1 year	Over 3 years		í
Particulars	Up to 30 / 31 Days	upto 2 months	upto 3 months	upto 6 months	&	&	&	Over 5 years	Total
					upto 1 year	upto 3 years	upto 5 years		
Deposits	-	-	-	-	3,086.45	-	-	-	3,086.45
Advances	5,933.85	3,337.16	4,331.89	17,878.79	92,386.53	30,745.09	6,886.23	10,596.29	1,72,095.82
Investments	-	-	-	-	-	-	-	-	-
Borrowings									
a) Debt Securities	2,971.71	-	-	7,596.76	17,624.13	23,913.92	14,021.2 8	1,996.30	68,124.10
b) Borrowings									
(other than debt securities)	320.49	320.50	320.52	961.65	5,963.42	6,375.35	1,515.33	-	15,777.26

	Up to 30	Over 1 month	Over 2 months	Over 3 months &	Over 6 months	Over 1 year	Over 3 years		
Particulars	/ 31 Days	upto 2 months	upto 3 months	upto 6 months	&	&	&	Over 5 years	Total
					upto 1 year	upto 3 years	upto 5 years		
c) Subordinated liabilities	906.75	717.10	900.50	1,029.69	6,335.79	44,297.17	17,658.5 7	5,314.18	77,159.75
Foreign Currency Assets	-	-	-	-	-	-	-	-	-
Foreign Currency Liabilities	-	-	-	-	-	-	-	-	-

^{*} Represents adjustments on account of EIR/ECL

4. Others

LOAN POLICY

Introduction:-

The Loan Policy shall act as a guiding post for the top management of the Company in conducting the business within acceptable risk, Long Term Profitability and Stability in lending operations.

Objectives:-

- 1. Ensure a healthy balance between loan levels, profits and quality of assets.
- 2. Comply with the regulatory requirements / directives such as Capital Adequacy, LTV, Interest rates
- 3. Lay down controls for assumption and monitoring of large exposures.
- 4. Develop and inculcate 'internal values' in the business of lending.
- 5. Facilitate sustained growth without deterioration in the asset quality.
- 6. Lay down proper system & procedures, appraisal standards at various levels in the organization with sturdy internal controls.
- 7. Adequately protect the collaterals pledged from any possible loss.
- 8. Detail risk management practices and internal audit procedures into the Lending Policy
- 9. Enable the Company to successfully and consistently cope with competition.
- 10. Improve the capabilities and credit skills of the employees and officers connected with loan portfolio at various levels.
- 11. Meet with the expectations on corporate social responsibility and actively participate in 'financial inclusion' programme.

Loans

- 1. Gold Loan
- 2. Business Loan
- 3. Personal Loan

Gold Loan: -

Product and target Segment: -

To provide short term loans to the customers against gold jewellery as collateral.

NB- Gold ornaments to be accepted as per RBI Guidelines.

Individual who is owner of the ornament and fulfill the KYC norms as per RBI norms can pledge. He/ She need to give declaration about the ownership.

Purposes: -

The loan can be extended for one or more of the following purposes

- Personal Needs
- 2. Agricultural
- 3. Marriage Expenses
- 4. Business Purposes
- Medical Needs

Area of Operation: -

The Branch will be entitled to consider the request customers whose residence or place of employment within a radius of 20 kilometers from the branch. The person who is working near to branch but from other states will consider for loan by case to case.

Quantity of Finance: -

Minimum Amount: ₹ 1,000/-Maximum Amount: No Limit.

If the loan is above ₹ 5,00,000/- Address Verification is mandatory.

Branches to maintain LTV ratio 75% as per RBI new guidelines. The Maximum permissible loan amount will be only the intrinsic value of the gold content there in and no other cost elements should be added while evaluating the value of Gold.

Period: -

Minimum Period – 7 Days

Maximum Period – 365 days

Up on maturity of the loan, the pledge may be renewed at the request from the borrower and subject to the direction of KLM.

Interest and Charges: -

Interest and other charges to be charged upon shall be as per the schemes circulated time to time. The interest rates decided based on gradation of risk policy.

The interest shall be calculated for the number of days the loan remains outstanding, including the date of disbursement and the date of repayment. However the borrower closing the loan within 7 days he/she has to pay 7 day's interest or ₹ 10/- whichever is high.

Borrower to pay interest on a monthly basis or as per the scheme.

Documentation: -

- KYC- ID and Address Proof To Submit the KYC document copy after checking the original. (one document of identity proof (such as ration card, driving license, PAN Card, Voter ID card, passport etc.) and one document of residential proof.)
- 2. Also customer should sign the below documents.
- Loan Application or Agreement form
- DPN and Ownership Declaration form
- Weight measurement
- Payment receipt voucher after post disbursement of cash
- Pawn ticket

Mode of Payment: Up to ₹ 1,99,999/- will pay as cash and if it is above this limit will pay as cheque.

Stone weight: Actual or estimated weight of the stone will mention in the form/agreement/in pawn ticket. The loan only to the net weight of the ornament.

Rate Per Gram: Gold rate per gram for disbursing the loan will be announced by the CO on a daily basis.

Items to be avoided for Disbursement:-

- 1. Gold Coins
- 2. Gold Bars
- 3. Item with more than 40% stone
- 4. A new customer coming with all broken items.
- 5. Karmanimala
- 6. Items Below 20 Ct

Release of Jewellery: - The jewellery shall be released to the same customer on receipt of full dues including the principal, interest, penal interest and charges, if any. In case of part payment proportionate Jewellery wherever possible can be released. Any Release of partial or full only after the verification of original pawn ticket.

The ornament shall normally be released only to the person who had tendered the security to the branch. In exceptional cases it can be released to other person duly authorized by the customer in the prescribed format, subject to verification of the identity and signature of the person. In all the cases original pawn ticket is mandatory.

In case of death of the borrower Jewellery to be released to the legal heir on submission of the proper certification in this regard.

Staff Training to Avoid Loss or Fraud: - Gold ornaments offered by loan applicants for availing loan there against will be correctly appraised for actual gold content i.e. purity. Employees at the branches will be provided regular and effective training from time to time to improve their gold appraisal skills using traditional tests such as nitric acid, smell, colour, sound etc.

Auction:- If any customer fails to pay the interest within 365 days and above will go for auction. The following Process will follow.

- Prepare Region Auction Schedules as per the Hotlist in all Auction centres.
- Take approval from Chairman through Auction Dept.
- Approved auction schedules circulating to concerned Territory & all other dept. (Audit, System, Vigilance, Security, Brand Mgr. & Accounts).
- Prepare Tentative Schedules for receiving auction Gold packets from concerned branches under the auction venues.
- Before receiving the packets should verify the Original DPN, Registered letter, AD Card & Auction

Intimation Letter.

- After verification Return all DPN along with Documents to concerned Branches for maintaining separate auction file.
- Collect Gold packets as per approved schedule through systems with the presence of Audit Manager & Gold Appraisers.
- Should receive only the Gold purity (18Ct& above)- Low Qty & Spurious Gold should kept separately and remark through system and submit the report to H.O(Operation & Auction Dept.).
- If any weight difference (0.500gm & above) found while receiving auction packets immediately reported through concerned Operation /Auction dept. at H.O.
- After completion of receiving the packets, make lots- as per the Weight (1500-2500 grams)
- Make arrangements for release News paper advertisement, prior 15 Days from the public auction.(English & Local Languages).
- After collecting EMD (Earnest Money Deposit) & required documents we can show the lots to bidder for verification. After verifications of all lots by the bidders immediately pack and seals with the presence of audit Manager and keep it in Strong Room.
- Once amount received from Bidder will release the ornaments to them.

Revaluation of assets

Our Company has not revalued its assets in last three financial years.

Mechanism for redressal of investor grievances

Agreement dated June 26, 2024 between the Registrar to the Issue and our Company provides for settling of investor grievances in a timely manner and for retention of records with the Registrar to the Issue for a period of eight years.

All grievances relating to the Issue may be addressed to the Registrar to the Issue and Compliance Officer giving full details such as name, address of the applicant, number of NCDs applied for, amount paid on application and the details of Member of Syndicate or Trading Member of the Stock Exchange where the application was submitted.

All grievances relating to the ASBA process may be addressed to the Registrar to the Issue with a copy to either (a) the relevant Designated Branch of the SCSB where the Application Form was submitted by the ASBA Applicant, or (b) the concerned Member of the Syndicate and the relevant Designated Branch of the SCSB in the event of an Application submitted by an ASBA Applicant at any of the Syndicate ASBA Application Locations, giving full details such as name, address of Applicant, Application Form number, option applied for, number of NCDs applied for, amount blocked on Application.

All grievances related to the UPI process may be addressed to the Stock Exchange, which shall be responsible for addressing investor grievances arising from applications submitted online through the App based/ web interface platform of stock exchange or through their Trading Members. The intermediaries shall be responsible for addressing any investor grievances arising from the applications uploaded by them in respect of quantity, price or any other data entry or other errors made by them.

We estimate that the average time required by us or the Registrar to the Issue for the redressal of routine investor grievances will be three (3) working days from the date of receipt of the complaint. In case of non-routine complaints and complaints where external agencies are involved, we will seek to redress these complaints as expeditiously as possible.

The contact details of Registrar to the Issue are as follows:

KFin Technologies Limited

Selenium Tower-B, Plot No – 31 & 32, Financial District, Nanakramguda, Serilingampally Hyderabad, Rangareddi –500 032, Telangana, India

Telephone: +91 40 6716 2222 facsimile: +91 40 6716 1563 Toll free number: 18003094001 Email: klmaxiva.ncdipo@kfintech.com

Investor grievance e-mail: einward.ris@kfintech.com

Website: www.kfintech.com Contact Person: M Murali Krishna SEBI Registration No.: INR000000221

Compliance Officer of our Company

Ms. Naveena P. Thampi has been appointed as the Compliance Officer of our Company for this issue.

The contact details of Compliance officer of our Company are as follows:

Naveena P. Thampi

KLM Axiva Finvest Limited KLM Grand Estate, Bypass Road, Edappally, Ernakulam – 682024

Kerala, India

Telephone: +91-484-4281182 **E-mail:** cs@klmaxiva.com

Change in Auditors of our Company during the last three years and current financial year

Name of the Auditor	Address	Date of appointment	Date of cessation, if applicable	Date of resignation, if applicable
M/s Balan & Co.	Bank Road, Aluva,	-	-	April 12, 2021
Chartered	Kochi-683 101,			
Accountants	Kerala, India			
M/s R B Jain and	Kosseril House,	May 21, 2021*	-	-
Associates,	Civil Lane Road,			
Chartered	Palarivattom,			
Accountants	Kochi – 682 025			

^{*}Re-appointed on August 18, 2023

Undertaking by our Company

Investors are advised to read the risk factors carefully before taking an investment decision in this issue. For taking an investment decision, investors must rely on their own examination of the Issuer and the offer including the risks involved. The securities have not been recommended or approved by any regulatory authority in India, including the Securities and Exchange Board of India (SEBI) nor does SEBI guarantee the accuracy or adequacy of this document. Specific attention of investors is invited to the statement of 'Risk factors' on page 17.

The Issuer, having made all reasonable inquiries, accepts responsibility for, and confirms that this Draft Prospectus contains all information with regard to the Issuer and the Issue, that the information contained in this Draft Prospectus is true and correct in all material aspects and is not misleading in any material respect, that the opinions and intentions expressed herein are honestly held and that there are no other facts, the omission of which make this document as a whole or any of such information or the expression of any such opinions or intentions misleading in any material respect.

The Issuer has no side letter with any debt securities holder. Any covenants later added shall be disclosed on the stock exchange website where the debt is listed.

Latest ALM statement

The following table describes the ALM of our Company as on March 31, 2024:

(₹ in lakhs)

		Over 1 month	Over 2 months	Over 3 months &	Over 6 months	Over 1 year	Over 3 years		
Particulars	Up to 30 / 31 Days	upto 2 month s	upto 3 months	upto 6 months	&	&	&	Over 5 years	Total
					upto 1 year	upto 3 years	upto 5 years		
Deposits	-	-	-	-	3,086.45	-	-	-	3,086.45
Advances	5,933.85	3,337. 16	4,331.8 9	17,878.79	92,386.53	30,745.09	6,886.23	10,596.29	1,72,095 .82
Investments	-	-	-	-	-	-	-	-	-
Borrowings									
a) Debt Securities	2,971.71	-	-	7,596.76	17,624.13	23,913.92	14,021.2 8	1,996.30	68,124.1 0
b) Borrowings		320.5 0	320.52	961.65	5,963.42	6,375.35	1,515.33	-	15,777.2
(other than debt securities)	320.49								6
c) Subordinated liabilities	906.75	717.1 0	900.50	1,029.69	6,335.79	44,297.17	17,658.5 7	5,314.18	77,159.7 5
Foreign Currency Assets	-	-	-	-	-	-	-	-	-
Foreign Currency Liabilities	-	-	-	-	-	-	-	-	-

KEY REGULATIONS AND POLICIES

The regulations summarised below are not exhaustive and are only intended to provide general information to Investors and are neither designed nor intended to be a substitute for any professional legal advice. Taxation statutes such as the IT Act, GST laws (including CGST, SGST and IGST) and applicable local sales tax statutes, labour regulations such as the Employees State Insurance Act, 1948 and the Employees Provident Fund and Miscellaneous Provisions Act, 1952, and other miscellaneous regulations such as the Trade Marks Act, 1999 and applicable Shops and Establishments statutes apply to us as they do to any other Indian company and therefore have not been detailed below.

The following description is a summary of certain sector specific laws and regulations in India, which are applicable to our Company. The information detailed in this chapter has been obtained from publications available in the public domain. The regulations set out below may not be exhaustive, and are only intended to provide general information to the investors and are neither designed nor intended to substitute for professional legal advice. The statements below are based on the current provisions of the Indian law, and the judicial and administrative interpretations thereof, which are subject to change or modification by subsequent legislative, regulatory, administrative or judicial decisions.

Regulations governing NBFCs

Reserve Bank of India Act, 1934

As per the RBI Act, a financial institution has been defined as a company which includes a non-banking institution carrying on as its business or part of its business the financing activities, whether by way of making loans or advances or otherwise, of any activity, other than its own and it is engaged in the activities of loans and advances, acquisition of shares/ stock/ bonds/ debentures/ securities issued by the Government of India or other local authorities or other marketable securities of like nature, leasing, hire-purchase, insurance business, chit business but does not include any institution whose principal business is that of carrying out any agricultural or industrial activities or the sale/ purchase/ construction of immovable property.

As per prescribed law any company that carries on the business of a non-banking financial institution as its 'principal business' is to be treated as an NBFC. The term 'principal businesses has not been defined in any statute, however, RBI has clarified through a press release (Ref. No. 1998-99/1269) issued in 1999, that in order to identify a particular company as an NBFC, it will consider both the assets and the income pattern as evidenced from the last audited balance sheet of the company to decide a company's principal business. The company will be treated as an NBFC if its financial assets are more than 50 percent of its total assets (netted off by intangible assets) and income from financial assets should be more than 50 percent of the gross income. Both these tests are required to be satisfied in order to determine the principal business of a company.

Every NBFC is required to submit to the RBI a certificate, from its statutory auditor within one month from the date of finalisation of the balance sheet and in any case, not later than December 30 of that year, stating that it is engaged in the business of non-banking financial institution requiring it to hold a certificate of registration.

NBFCs are primarily governed by the RBI Act and the Master Directions – Reserve Bank of India (Non-Banking Financial Company – Scale Based Regulation) Directions, 2023, Peer to Peer Lending Platform (Reserve Bank) Directions 2017, Master Direction– Non-Banking Financial Company - Account Aggregator (Reserve Bank) Directions, 2016, Reserve Bank Commercial Paper Directions, 2017 and the Non-Banking Financial Companies Acceptance of Public Deposits (Reserve Bank) Directions, 2016. In addition to these regulations, NBFCs are also governed by various circulars, notifications, guidelines and directions issued by the RBI from time to time.

Although by definition, NBFCs are permitted to operate in similar sphere of activities as banks, there are a few important and key differences. The most important distinctions are:

• An NBFC cannot accept deposits repayable on demand – in other words, NBFCs can only accept fixed term deposits. Thus, NBFCs are not permitted to issue negotiable instruments, such as cheques which are payable on demand; and

• NBFCs are not allowed to deal in foreign exchange, even if they specifically apply to the RBI for approval in this regard.

Types of NBFCs

Section 45-IA of the RBI Act makes it mandatory for every NBFC to get itself registered with the Reserve Bank in order to be able to commence any of the aforementioned activities.

The major regulations governing our Company are detailed below:

On October 19, 2023, the RBI issued a Master Direction – Reserve Bank of India (Non-Banking Financial Company – Scale Based Regulation) Directions, 2023, as amended from time to time ("SBR Directions"). A Revised Regulatory Framework for NBFCs ("SBR Framework"), whereby NBFCs have been categorised into following four layers based on their size, activity, and perceived riskiness by the RBI:

- i) NBFC- Base Layer ("NBFC-BL");
- ii) NBFC- Middle Layer ("NBFC-ML");
- iii) NBFC- Upper layer ("NBFC-UL"); and
- iv) NBFC- Top Layer ("NBFC-TL")

The NBFC-BL comprise of (a) non-deposit taking NBFCs below the asset size of ₹ 1,00,000 lakh and (b) NBFCs undertaking the following activities- (i) NBFC-Peer to Peer Lending Platform (NBFC-P2P), (ii) NBFC-Account Aggregator (NBFC-AA), (iii) Non-Operative Financial Holding Company (NOFHC) and (iv) NBFCs not availing public funds and not having any customer interface.

The NBFC- ML consist of (a) all deposit taking NBFCs ("NBFC-D"), irrespective of asset size, (b) non-deposit taking NBFCs with asset size of ₹ 1,00,000 lakh and above and (c) NBFCs undertaking the following activities (i) Standalone Primary Dealers (SPD), (ii) Infrastructure Debt Fund - Non-Banking Financial Companies (IDF-NBFC), (iii) Core Investment Companies (CIC), (iv) Housing Finance Companies (HFC) and (v) Infrastructure Finance Companies (NBFC-IFC).

The NBFC-UL comprise of those NBFCs which are specifically identified by RBI as warranting enhanced regulatory requirement based on a set of parameters and scoring methodology as provided in appendix to SBR Framework. The top ten eligible NBFCs in terms of their asset size shall always reside in the upper layer, irrespective of any other factor.

The NBFC-TL will ideally remain empty. This layer can get populated if RBI is of the opinion that there is a substantial increase in the potential systemic risk from specific NBFC-UL. Such NBFCs shall move to the NBFC-TL.

Pursuant the SBR Framework the criteria of asset size of non-deposit NBFCs for classification as non-systemically important has been increased from ₹ 50,000 lakh to ₹ 1,00,000 lakh ("NBFC-ND"). Therefore, non-deposit NBFCs with asset size of over ₹ 1,00,000 lakh will be considered as risky and will fall under middle layer ("NBFC-ND-SI/ NBFC-ML"). The SBR Framework came into effect from October 01, 2022 and provides that from October 01, 2022 references to NBFC-ND shall mean NBFC-BL and all references to NBFC-D and NBFC-ND-SI shall mean NBFC-ML or NBFC-UL, as the case may be. The SBR Framework clarified that existing NBFC-ND-SIs having asset size of ₹ 50,000 lakhs and above but below ₹ 1,00,000 lakh (except those necessarily featuring in NBFC-Middle Layer) will be known as NBFC-BL.

As on the date of this Draft Prospectus, our Company falls under the category of NBFC-BL as its asset size is below 1,00,000 lakhs as per the last audited balance sheet. SBR Directions provide that NBFC-BL shall be subject to regulations as specified in Section II, unless stated otherwise.

As the regulatory structure envisages scale based as well as activity-based regulation under the SBR Framework, the following prescriptions shall apply in respect of the NBFCs:

- i) NBFC-P2P, NBFC-AA, NOFHC and NBFCs without public funds and customer interface will always remain in the base layer of the regulatory structure.
- ii) NBFC-D, CIC, IFC and HFC will be included in middle layer or the upper layer (and not in the base layer), as the case may be. SPD and IDF-NBFC will always remain in the middle layer.
- iii) The remaining NBFCs, viz., Investment and Credit Companies (NBFC-ICC), Micro Finance Institution (NBFC-MFI), NBFC-Factors and Mortgage Guarantee Companies (NBFC-MGC) could lie in any of the layers of the regulatory structure depending on the parameters of the scale based regulatory framework.
- iv) Government owned NBFCs shall be placed in the base layer or middle layer, as the case may be. RBI Master Directions define 'NBFC ICC' to mean a company which is a financial institution carrying on as its principal business of asset finance, the providing of finance whether by making loans or advances or otherwise for any activity other than its own and the acquisition of securities.

Further, an NBFC may be registered as a NBFC-D or as a NBFC-ND. The RBI has recently harmonised the categories of NBFCs into: (i) investment and credit companies (which erstwhile consisted of asset finance companies, investment companies, and loan companies); (ii) infrastructure finance companies; (iii) infrastructure debt funds; (iv) NBFC – micro finance institutions; and (v) NBFC – factors.

Regulatory Requirements of an NBFC under the RBI Act

Our Company has been classified as an NBFC-ND-SI pursuant to a Board resolution of the Company dated March 9, 2020. As on date of filing of this Draft Prospectus the Company falls under the category of NBFC ML, as its assets size is above ₹ 1,00,000 lakh, as per the last audited balance sheet. The SBR Framework provide that NBFC-ML shall comply with regulatory instructions specified in Section III along with regulatory instructions applicable to NBFC-BL as specified in Section II of the SBR Master Directions, unless provided otherwise .

NBFC-ML

NBFC-ML shall maintain a minimum capital ratio consisting of Tier 1 and Tier 2 capital which shall not be less than 15 percent of its aggregate risk weighted assets on balance sheet and of risk adjusted value of off-balance sheet items.

Rating of NBFCs

Pursuant to the SBR Directions, NBFCs with asset size of ₹100 crore and above shall furnish information about downgrading/upgrading of assigned rating of any financial product issued by them, within fifteen days of such a change in rating, to the Regional Office of the Reserve Bank under whose jurisdiction their registered office is functioning.

Prudential Norms

The SBR Master Directions amongst other requirements prescribe guidelines on NBFCs regarding capital requirement, income recognition, asset classification, provisioning requirements, constitution of audit committee, capital adequacy requirements, concentration credit/ investment and norms relating gold loans. Further the concentration of credit/ investment norms shall not apply to non-banking financial company not accessing public funds in India, either directly or indirectly, and not issuing guarantees.

Corporate governance norms

As per the SBR Directions, all NBFC-MLs are required to adhere to certain corporate governance norms, including constitution of an audit committee, a nomination and remuneration committee, an asset liability management committee and risk management committee. NBFCs are required to furnish to the RBI a quarterly statement on change of directors, and a certificate from the managing director of the NBFC that fit and proper criteria in selection of the directors has been followed. Further, all applicable NBFCs shall have to frame their

internal guidelines on corporate governance with the approval of its board of directors, enhancing the scope of the guidelines without sacrificing the spirit underlying the above guidelines and it shall be published on the company's web-site, if any, for the information of various stakeholders constitution of a nomination committee, a risk management committee and certain other norms in connection with disclosure, transparency and connected lending has also been prescribed in the RBI Master Circular. Further, RBI *vide* notification dated 10 November 2014 has mandated the Audit Committee to ensure that an information systems audit of the internal systems and processes is conducted at least once in two years to assess operational risks faced by the company. RBI has also mandated the NBFCs to have a policy to ascertain the 'fit and proper criteria' at the time of appointment of directors and on a continuing basis.

Under the terms of SBR Framework following additional corporate governance compliances have been stipulated for NBFC-ML and NBFC-UL:

- (a) Key Managerial Personnel Except for directorship in a subsidiary, key managerial personnel shall not hold any office (including directorships) in any other NBFC-ML or NBFC-UL. A timeline of two years is provided with effect from October 01, 2022 to ensure compliance with these norms. However, they can assume directorship in NBFC-BLs.
- (b) Independent Director Within the permissible limits in terms of Companies Act, 2013, an independent director shall not be on the board of more than three NBFCs (NBFC-ML or NBFC-UL) at the same time. Further, the Board of the NBFC shall ensure that there is no conflict arising out of their independent directors being on the board of another NBFC at the same time. A timeline of two years is provided with effect from October 01, 2022 to ensure compliance with these norms. There shall be no restriction to directorship on the boards of NBFC-BLs, subject to applicable provisions of Companies Act, 2013.
- (c) Disclosures NBFCs shall, in addition to the existing regulatory disclosures, disclose the following in their annual financial statements, with effect from March 31, 2023:
 - i. Corporate governance report containing composition and category of directors, shareholding of nonexecutive directors, etc.
 - ii. Disclosure on modified opinion, if any, expressed by auditors, its impact on various financial items and views of management on audit qualifications.
 - iii. Items of income and expenditure of exceptional nature.
 - iv. Breaches in terms of covenants in respect of loans availed by the NBFC or debt securities issued by the NBFC including incidence/s of default.
 - v. Divergence in asset classification and provisioning above a certain threshold to be decided by RBI.
- (d) Chief Compliance Officer In order to ensure an effective compliance culture, it is necessary to have an independent compliance function and a strong compliance risk management framework in NBFCs. NBFCs are, therefore, required to appoint a chief compliance officer (CCO), who should be sufficiently senior in the organization hierarchy. NBFCs shall put in place a board approved policy laying down the role and responsibilities of the CCO with the objective of promoting better compliance culture in the organization.
- (e) Compensation guidelines In order to address issues arising out of excessive risk taking caused by misaligned compensation packages, NBFCs shall put in place a board approved compensation policy. The guidelines shall at the minimum include, a) constitution of a remuneration committee, b) principles for fixed/ variable pay structures, and c) malus/ claw back provisions. The nomination and remuneration committee shall ensure that there is no conflict of interest.
- (f) Other Governance matters NBFCs shall comply with the following:
 - i. The board shall delineate the role of various committees (audit committee, nomination and remuneration committee, risk management committee or any other committee) and lay down a calendar of reviews.

- ii. NBFCs shall formulate a whistle blower mechanism for directors and employees to report genuine concerns.
- iii. The board shall ensure good corporate governance practices in the subsidiaries of the NBFC.

Core Banking Solution - NBFCs with 10 and more branches are mandated to adopt core banking solution in accordance with a glide path of 3 years with effect from October 01, 2022.

Provisioning Requirements

An NBFC-ML, after taking into account the time lag between an account becoming non-performing, its recognition, the realisation of the security and erosion overtime in the value of the security charged, shall make provisions against sub-standard assets, doubtful assets and loss assets in the manner provided for in the SBR Directions.

As per the SBR Directions every applicable NBFC-ML shall make provision for standard assets at 0.40 per cent of the outstanding, which shall not be reckoned for arriving at net NPAs. The provision towards standard assets need not be netted from gross advances but shall be shown separately as 'Contingent Provisions against Standard Assets' in the balance sheet.

Capital Adequacy Norms

Under the terms of SBR Master Directions, NBFCs primarily engaged in lending against gold jewellery (such loans comprising 50 per cent or more of their financial assets) shall maintain a minimum Tier l capital of 12 percent.

"Tier I Capital" means owned fund as reduced by investment in shares of other non-banking financial companies and in shares, debentures, bonds, outstanding loans and advances including hire purchase and lease finance made to and deposits with subsidiaries and companies in the same group exceeding, in aggregate, ten per cent of the owned fund.

Owned Funds, are defined as paid up equity capital, preference shares which are compulsorily convertible into equity, free reserves, balance in share premium account and capital reserves representing surplus arising out of sale proceeds of asset, excluding reserves created by revaluation of asset, as reduced by accumulated loss balance, book value of intangible assets and deferred revenue expenditure, if any.

Internal Capital Adequacy Assessment Process (ICAAP)

Under the SBR Framework, NBFC-ML and NBFC-UL are required to make a thorough internal assessment of the need for capital, commensurate with the risks in their business. The internal assessment shall be on similar lines as ICAAP prescribed for commercial banks under Pillar 2 (Master Circular – Basel III Capital Regulations dated July 01, 2015). While Pillar 2 capital will not be insisted upon, however, NBFCs are required to make a realistic assessment of risks. Internal capital assessment shall factor in credit risk, market risk, operational risk and all other residual risks as per methodology to be determined internally. The methodology for internal assessment of capital shall be proportionate to the scale and complexity of operations as per the NBFCs board approved policy. The objective of ICAAP is to ensure availability of adequate capital to support all risks in business as also to encourage NBFCs to develop and use better internal risk management techniques for monitoring and managing of the risks.

Hybrid debt means, capital instrument, which possess certain characteristics of equity as well as debt.

Subordinated debt means a fully paid up capital instrument, which is unsecured and is subordinated to the claims of other creditors and is free from restrictive clauses and is not redeemable at the instance of the holder or without the consent of the supervisory authority of the NBFC. The book value of such instrument is subjected to discounting as prescribed.

Concentration of credit/investment

The erstwhile credit concentration limits prescribed for NBFCs were separate for lending and investments, however, under the SBR Framework the lending and investments exposure limits have been merged into a single exposure limit of 25% for single borrower/ party and 40% for single group of borrowers/ parties, of the Tier 1 capital of the NBFC.

Exposure Norms

In order to ensure better risk management and avoidance of concentration of credit risks, the RBI has, in terms of the Master Direction, prescribed credit exposure limits for financial institutions in respect of their lending to single/group borrowers. Credit exposure to a single borrower shall not exceed 15 per cent of the owned funds of the systemically important NBFC-ND, while the credit exposure to a single group of borrowers shall not exceed 25 per cent of the owned funds of the systemically important NBFC-ND. Further, the systemically important NBFC-ND may not invest in the shares of another company exceeding 15 per cent of its owned funds, and in the shares of a single group of companies exceeding 25 per cent of its owned funds. However, this prescribed ceiling shall not be applicable on a NBFC-ND-SI for investments in the equity capital of an insurance company to the extent specifically permitted by the RBI. Any NBFC-ND-SI not accessing public funds, either directly or indirectly may make an application to the RBI for modifications in the prescribed ceilings Any systemically important NBFC-ND classified as asset finance company by RBI, may in exceptional circumstances, exceed the above ceilings by 5 per cent of its owned fund, with the approval of its Board of Directors. The loans and investments of the systemically important NBFC-ND taken together may not exceed 25 per cent of its owned funds to or in single party and 40 per cent of its owned funds to or in single group of parties. A systemically important ND-NBFC may, make an application to the RBI for modification in the prescribed ceilings. Further, NBFC ND SI may exceed the concentration of credit/investment norms, by 5 per cent for any single party and by 10 per cent for a single group of parties, if the additional exposure is on account of infrastructure loan and/or investment.

Asset Classification

The Prudential Norms Directions require that every NBFC shall, after taking into account the degree of well defined credit weaknesses and extent of dependence on collateral security for realisation, classify its lease/hire purchase assets, loans and advances and any other forms of credit into the following classes:

- Standard assets:
- Sub-standard Assets;
- Doubtful Assets; and
- Loss assets

Further, such class of assets would not be entitled to be upgraded merely as a result of rescheduling, unless it satisfies the conditions required for such upgradation. At present every NBFC is required to make a provision for standard assets at 0.40 per cent by March 31, 2018 and onwards.

Other stipulations

All NBFCs are required to frame a policy for demand and call loan that includes provisions on the cut-off date for recalling the loans, the rate of interest, periodicity of such interest and periodical reviews of such performance.

The prudential norms also specifically prohibit NBFCs from lending against its own shares.

Net Owned Fund

Section 45-IA of the RBI Act provides that to carry on the business of a NBFC, an entity would have to register as an NBFC with the RBI and would be required to have a minimum net owned fund of ₹ 200 lakhs. For this purpose, the RBI Act has defined "net owned fund" to mean:

Net Owned Fund - The aggregate of the paid-up equity capital and free reserves as disclosed in the latest balance sheet of the company, after deducting (i) accumulated balance of losses, (ii) deferred revenue expenditure, (iii) deferred tax asset (net); and (iv) other intangible assets; and further reduced by the amounts representing,

- (i) investment by such companies in shares of (i) its subsidiaries, (ii) companies in the same group, (iii) other NBFCs; and
- (ii) the book value of debentures, bonds, outstanding loans and advances (including hire purchase and lease finance) made to, and deposits with (i) subsidiaries of such companies; and (ii) companies in the same group, to the extent such amount exceeds 10 per cent of (a) above.

Further, in accordance with RBI Notification No DNBR.007/CGM (CDS) 2015 dated 27 March 2015 which provides that a non-banking financial company holding a certificate of registration issued by the RBI and having net owned fund of less than 200 lakhs may continue to carry on the business of non-banking financial institution, if such company achieves net owned fund of:

- i. ₹100 lakhs before April 1, 2016; and
- ii. ₹200 lakhs before April 1, 2017

Reserve Fund

In addition to the above, Section 45-IC of the RBI Act requires NBFCs to create a reserve fund and transfer therein a sum of not less than 20% of its net profits earned annually before declaration of dividend. Such a fund is to be created by every NBFC irrespective of whether it is a ND NBFC or not. Such sum cannot be appropriated by the NBFC except for the purpose as may be specified by the RBI from time to time and every such appropriation is required to be reported to the RBI within 21 days from the date of such appropriation.

Maintenance of liquid assets

The RBI through notification dated January 31, 1998, as amended has prescribed that every NBFC shall invest and continue to invest in unencumbered approved securities valued at a price not exceeding the current market price of such securities an amount which shall, at the close of business on any day be not less than 10% in approved securities and the remaining in unencumbered term deposits in any scheduled commercial bank; the aggregate of which shall not be less than 15% of the public deposit outstanding at the last working day of the second preceding quarter.

NBFCs such as the Company, which do not accept public deposits, are subject to lesser degree of regulation as compared to a NBFC-ML and NBFC-UL and are governed by the SBR Directions.

An NBFC-ML is required to inform the RBI of any change in the address, telephone no's, etc. of its Registered Office, names and addresses of its directors/auditors, names and designations of its principal officers, the specimen signatures of its authorised signatories, within one month from the occurrence of such an event. Further, an NBFC-ND would need to ensure that its registration with the RBI remains current.

All NBFCs (whether accepting public deposits or not) having an asset base of $\stackrel{<}{_{\sim}}$ 10,000 lakhs or more or holding public deposits of $\stackrel{<}{_{\sim}}$ 20,000 lakhs or more (irrespective of asset size) as per their last audited balance sheet are required to comply with the RBI Guidelines for an Asset-Liability Management System.

Similarly, all NBFCs are required to comply with "Know Your Customer Guidelines - Anti Money Laundering Standards" issued by the RBI, with suitable modifications depending upon the activity undertaken by the NBFC concerned.

RBI, *vide* circular bearing reference number RBI/2018-19/130 DNBR (PD) CC.No.097/03.10.001/2018-19 dated February 22, 2019, has harmonised different categories of NBFCs into fewer ones, based on the principle of regulation by activity rather than regulation by entity. Accordingly, RBI has merged the three categories of NBFCs viz. Asset Finance Companies (AFC), Loan Companies (LCs) and Investment Companies (ICs) into a new category called NBFC - Investment and Credit Company (NBFC-ICC). Further differential regulations relating to

bank's exposure to the three categories of NBFCs viz., AFCs, LCs and ICs were harmonised. Further, a deposit taking NBFC-ICC shall invest in unquoted shares of another company which is not a subsidiary company or a company in the same group of the NBFC, an amount not exceeding twenty per cent of its owned fund.

Lending against security of gold

The RBI pursuant to the SBR Direction has prescribed that all NBFCs shall maintain a loan to value ratio not exceeding 75% for loans granted against the collateral of gold jewellery. Provided that the value of gold jewellery for the purpose of determining the maximum permissible loan amount shall be the intrinsic value of the gold content therein and no other cost elements shall be added thereto. NBFCs primarily engaged in lending against gold jewellery (such loans comprising 50% or more of their financial assets) shall maintain a minimum Tier l capital of 12%. The SBR Directions has issued guidelines with regard to the following:

Where the gold jewellery pledged by a borrower at any one time or cumulatively on loan outstanding is more than 20 grams, NBFCs shall keep a record of the verification of the ownership of the jewellery. The ownership verification need not necessarily be through original receipts for the jewellery pledged but a suitable document shall be prepared to explain how the ownership of the jewellery has been determined, particularly in each and every case where the gold jewellery pledged by a borrower at any one time or cumulatively on loan outstanding is more than 20 grams.

The gold jewellery accepted as collateral by the NBFC shall be valued by the following method:

The gold jewellery accepted as collateral by the NBFC shall be valued by taking into account the preceding 30 days' average of the closing price of 22 carat gold as per the rate as quoted by the Bombay Bullion Association Ltd. (BBA) or the historical spot gold price data publicly disseminated by a commodity exchange regulated by the Forward Markets Commission.

If the purity of the gold is less than 22 carats, the NBFC shall convert the collateral into 22 carat and state the exact grams of the collateral. In other words, jewellery of lower purity of gold shall be valued proportionately. NBFC, while accepting gold as collateral, shall give a certificate to the borrower on their letterhead, of having assayed the gold and state the purity (in terms of carats) and the weight of the gold pledged. NBFCs may have suitable caveats to protect themselves against disputes during redemption, but the certified purity shall be applied both for determining the maximum permissible loan and the reserve price for auction.

The auction shall be conducted in the same town or taluka in which the branch that has extended the loan is located. NBFCs can however pool gold jewellery from different branches in a district and auction it at any location within the district, subject to meeting the following conditions:

- The first auction has failed.
- The NBFC shall ensure that all other requirements of the extant directions regarding auction (prior notice, reserve price, arms-length relationship, disclosures, etc.) are met. Non-adherence to the above conditions will attract strict enforcement action

While auctioning the gold the NBFC must declare a reserve price for the pledged ornaments. The reserve price for the pledged ornaments shall not be less than 85 percent of the previous 30 day average closing price of 22 carat gold as declared by the Bombay Bullion Association Ltd. (BBA) or the historical spot gold price data publicly disseminated by a commodity exchange regulated by the Forward Markets Commission and value of the jewellery of lower purity in terms of carats shall be proportionately reduced.

It shall be mandatory on the part of the NBFCs to provide full details of the value fetched in the auction and the outstanding dues adjusted and any amount over and above the loan outstanding shall be payable to the borrower.

NBFCs shall disclose in their annual reports the details of the auctions conducted during the financial year including the number of loan accounts, outstanding amounts, value fetched and whether any of its sister concerns participated in the auction.

NBFCs, which are in the business of lending against collateral of gold jewellery, shall ensure that necessary infrastructure and facilities are put in place, including safe deposit vault and appropriate security measures for operating the vault, in each of its branches where gold jewellery is accepted as collateral. This is required to safeguard the gold jewellery accepted as collateral and to ensure convenience of borrowers. No new branch/es shall be opened without suitable arrangements for security and for storage of gold jewellery, including safe deposit vault

Reserve Bank of India (Know Your Customer (KYC)) Master Directions, 2016 dated February 25, 2016, as amended ("RBI KYC Directions")

The RBI KYC Directions are applicable to every entity regulated by the RBI, specifically, scheduled commercial banks, regional rural banks, local area banks, primary (urban) co-operative banks, state and central co-operative banks, all India financial institutions, NBFCs, miscellaneous non-banking companies and residuary non-banking companies, amongst others. In terms of the RBI KYC Directions, every entity regulated thereunder is required to formulate a KYC policy which is duly approved by the board of directors of such entity or a duly constituted committee thereof. The KYC policy formulated in terms of the RBI KYC Directions is required to include four key elements, being customer acceptance policy, risk management, customer identification procedures and monitoring of transactions. It is advised that all NBFC'S adopt the same with suitable modifications depending upon the activity undertaken by them and ensure that a proper policy framework of anti-money laundering measures is put in place. The RBI KYC Directions provide for a simplified procedure for opening accounts by NBFCs. It also provides for an enhanced and simplified due diligence procedure. It has prescribed detailed instructions in relation to, inter alia, the due diligence of customers, record management, and reporting requirements to Financial Intelligence Unit - India. The RBI KYC Directions have also issued instructions on sharing of information while ensuring secrecy and confidentiality of information held by Banks and NBFCs. The regulated entities must also adhere to the reporting requirements under Foreign Account Tax Compliance Act and Common Reporting Standards. The RBI KYC Directions also require the regulated entities to ensure compliance with the requirements/obligations under international agreements. The regulated entities must also pay adequate attention to any money-laundering and financing of terrorism threats that may arise from new or developing technologies, and ensure that appropriate KYC procedures issued from time to time are duly applied before introducing new products/services/technologies. The RBI KYC Directions were updated on April 20, 2018 to enhance the disclosure requirements under the Prevention of Money-Laundering Act, 2002 and in accordance with the Prevention of Money-Laundering Rules vide Gazette Notification GSR 538 (E) dated June 1, 2017 and the final judgment of the Supreme Court in the case of Justice K.S. Puttaswamy (Retd.) & Another v. Union of India (Writ Petition (Civil) 494/2012). The Directions were updated to accommodate authentication as per the AADHAR (Targeted Delivery of Financial and Other Subsidies, Benefits and Services) Act, 2016 and use of an Indian resident's Aadhar number as a document for the purposes of fulfilling KYC requirement. The RBI KYC Directions were further amended on January 9, 2020, in view of Government of India Gazette Notification No. G.S.R. 582(E) dated August 19, 2019 and Gazette Notification G.S.R. 840(E) dated November 13, 2019, notifying amendment to the Prevention of Money-laundering (Maintenance of Records) Rules, 2005. With a view to leveraging the digital channels for Customer Identification Process (CIP) by Regulated Entities (REs), the Reserve Bank has decided to permit Video based Customer Identification Process (V-CIP) as a consent based alternate method of establishing the customer's identity, for customer on boarding.

Master Direction - Reserve Bank of India (Regulatory Framework for Microfinance Loans) Directions, 2022 dated March 14, 2022

Applicability

The master directions are applicable to the following entities:

- i) All Commercial Banks (including Small Finance Banks, Local Area Banks, and Regional Rural Banks) excluding Payments Banks;
- ii) All Primary (Urban) Co-operative Banks/ State Co-operative Banks/ District Central Cooperative Banks; and
- iii) All Non-Banking Financial Companies (including Microfinance Institutions and Housing Finance Companies).

Definition of microfinance loan

Pricing of loans

According to the directions, each of the regulated entities must implement a board-approved policy on microfinance loan pricing, on microfinance loans, interest rates and other charges/fees should not be usurious and shall be subjected to the supervisory scrutiny of the Reserve Bank. Further, according to the master directions each of the regulated entities shall also disclose pricing related information in a standardised format.

The master directions also lay down the guidelines on conduct towards microfinance borrowers.

Qualifying asset criteria

Under the earlier guidelines, an NBFC that does not qualify as an NBFC-MFI, cannot extend microfinance loans exceeding 10 per cent of its total assets. As per the master directions, the maximum limit on microfinance loans for such NBFCs (i.e., NBFCs other than NBFC-MFIs) is now revised to 25 per cent of the total assets.

Implementation of Green Initiative of the Government

All NBFCs are required take proactive steps for increasing the use of electronic payment systems, elimination of post-dated cheques and gradual phase-out of cheques in their day to day business transactions which would result in more cost-effective transactions and faster and accurate settlements.

Master Circular - Non-Banking Financial Companies - Corporate Governance (Reserve Bank) Directions, 2015 - Corporate Governance Directions 2015

All NBFC-ND-NSI are required to adhere to certain corporate governance norms, including constitution of an audit committee, a nomination committee, an asset liability management committee and risk management committee. RBI vide its recent Master Circular dated July 1, 2015, introduced the Non-Banking Financial Companies - Corporate Governance (Reserve Bank) Directions, 2015 which requires all systemically important ND NBFCs having an asset size above ₹ 50,000 lakhs are required to consider adopting best practices and transparency in their systems as specified below. RBI pursuant to its Master Circular No. DNBR (PD) CC.No.053/03.10.119/2015-16 dated July 1, 2015 mandated that all NBFC having assets of ₹ 50,000 lakhs and above as per its last audited balance sheet are required to constitute an audit committee, consisting of not less than three members of its Board of Directors. NBFCs are required to furnish to the RBI a quarterly statement on change of directors, and a certificate from the managing director of the NBFC that fit and proper criteria in selection of the directors has been followed. Further, all applicable NBFCs shall have to frame their internal guidelines on corporate governance with the approval of its board of directors, enhancing the scope of the guidelines without sacrificing the spirit underlying the above guidelines and it shall be published on the company's web-site, if any, for the information of various stakeholders constitution of a nomination committee, a risk management committee and certain other norms in connection with disclosure, transparency and connected lending has also been prescribed in the RBI Master Circular. Further, the Audit Committee are required to ensure that an Information Systems Audit of the internal systems and processes is conducted at least once in two years to assess operational risks.

Know Your Customers Guidelines

The RBI has extended the KYC Guidelines to NBFCs and advised all NBFCs to adopt the same with suitable modifications depending upon the activity undertaken by such NBFCs and ensure that a proper policy framework of anti-money laundering measures is put in place. The know your customer policies are required to have certain key elements, including a customer acceptance policy, customer identification procedures, monitoring of transactions and risk management, adherence to KYC Guidelines and the exercise of due diligence by persons

authorised by the NBFC, including its brokers and agents.

Accounting Standards & Accounting policies

NBFCs that are required to implement Ind AS as per the Companies (Indian Accounting Standards) Rules, 2015 ("Accounting Standard Rules") shall prepare their financial statements in accordance with Ind AS notified by the Government of India and shall comply with the regulatory guidance specified in the Master Directions. Disclosure requirements for notes to accounts specified in the Master Directions shall continue to apply. Other NBFCs shall comply with the requirements of notified Accounting Standards (AS) insofar as they are not inconsistent with Master Directions. The Ministry of Corporate Affairs ("MCA"), in its press release dated January 18, 2016, issued a roadmap for implementation of Ind AS converged with IFRS for non-banking financial companies, scheduled commercial banks, insurers, and insurance companies, which was subsequently confirmed by the RBI through its circular dated February 11, 2016. The Accounting Standard Rules were subsequently amended by MCA press release dated March 30, 2016. The Accounting Standard Rules stipulates that NBFCs whose equity and/or debt securities are listed or in the process of listing on any stock exchange in India or outside India and having a net worth of less than ₹50,000 lakh, shall comply with Ind AS for accounting periods beginning from April 1, 2023 onwards with comparatives for the periods ending on March 31, 2023 or thereafter. Accordingly, Ind AS is applicable to our Company with effect from April 1, 2023.

Implementation of Indian Accounting Standards: RBI Notification

The Reserve bank of India *vide* notification number RBI/2019-20/170 DOR (NBFC).CC.PD.No.109/22.10.106/2019-20 dated March 13, 2020 framed regulatory guidance on Ind AS which will be applicable on Ind AS implementing NBFCs and Asset Reconstruction Companies (ARCs) for preparation of their financial statements from financial year 2019-20 onwards. These guidelines focus on the need to ensure consistency in the application of the accounting standards in specific areas, including asset classification and provisioning, and provide clarifications on regulatory capital in the light of Ind AS implementation.

The guidelines cover aspects on Governance Framework, Prudential Floor for ECL and Computation of Regulatory Capital and Regulatory Ratios.

$Master\ Direction\ dated\ September\ 29, 2016\ on\ Monitoring\ of\ Frauds\ in\ NBFCs\ (Reserve\ Bank)\ Directions, 2016$

All NBFC-ND-NSIs shall put in place a reporting system for frauds and fix staff accountability in respect of delays in reporting of fraud cases to the RBI. An NBFC-ND-NSI is required to report all cases of fraud of $\stackrel{?}{\stackrel{?}{$}}$ 1 lakh and above, and if the fraud is of $\stackrel{?}{\stackrel{?}{$}}$ 100 lakhs or above, the report should be sent in the prescribed format within three weeks from the date of detection thereof. The NBFC-ND-NSI shall also report cases of fraud by unscrupulous borrowers and cases of attempted fraud.

Master Circular dated July 1, 2015 - Frauds - Future approach towards monitoring of frauds in NBFCs

In order to prevent the incidence of frauds in NBFCs, the RBI established a reporting requirement to be followed by NBFCs, both NBFCs-Deposit taking and NBFCs-ND-NSI. In terms of the circular, all NBFCs-ND-NSI shall disclose the amount related to fraud, reported in the company for the year in their balance sheets. NBFCs failing to report fraud cases to the RBI would be liable for penal action prescribed under the provisions of Chapter V of the RBI Act. Additionally, the circular provides for categorisation of frauds and the reporting formats in order to ensure uniformity in reporting.

Master Circular dated July 1, 2015 on returns to be submitted by NBFCs

The circular lists down detailed instructions in relation to submission of returns, including their periodicity, reporting time, due date, purpose and the requirement of filing such returns by various categories of NBFCs, including an NBFC-ND-NSI. RBI, *vide* notification dated November 26, 2015 titled "Online Returns to be submitted by NBFCs-Revised" changed the periodicity of NDSI returns from monthly to quarterly.

Reporting by Statutory Auditor

The statutory auditor of the NBFC-ND is required to submit to the Board of Directors of the company along with the statutory audit report, a special report certifying that the Directors have passed the requisite resolution mentioned above, not accepted any public deposits during the year and has complied with the prudential norms relating to income recognition, accounting standards, asset classification and provisioning for bad and doubtful debts as applicable to it. In the event of non-compliance, the statutory auditors are required to directly report the same to the RBI.

Master Direction - Non-Banking Financial Companies Auditor's Report (Reserve Bank) Directions, 2016

In addition to the report made by the auditor under Section 143 of the Companies Act, 2013 on the accounts of an NBFC-ND-NSI, the auditor shall made a separate report to the Board of Directors of the company on inter alia examination of validity of certificate of registration obtained from the RBI, whether the NBFC is entitled to continue to hold such certificate of registration in terms of its Principal Business Criteria (financial asset / income pattern) as on March 31 of the applicable year, whether the NBFC is meeting the required net owned fund requirement, whether the board of directors has passed a resolution for non-acceptance of public deposits, whether the company has accepted any public deposits during the applicable year, whether the company has complied with the prudential norms relating to income recognition, accounting standards, asset classification and provisioning for bad and doubtful debts as applicable to it, whether the capital adequacy ratio as disclosed in the return submitted to the Bank in form NBS-7, has been correctly arrived at and whether such ratio is in compliance with the minimum CRAR prescribed by the Bank, whether the company has furnished to the Bank the annual statement of capital funds, risk assets/exposures and risk asset ratio (NBS-7) within the stipulated period, and whether the non-banking financial company has been correctly classified as NBFC Micro Finance Institutions (MFI).

Master Direction- Non-Banking Financial Company Returns (Reserve Bank) Directions, 2016

All NBFCs are required to put in place a reporting system for filing various returns with the RBI. An NBFC-ND-NSI is required to file on a quarterly basis a return on important financial parameters, including components of assets and liabilities, profit and loss account, exposure to sensitive sectors etc., NBS-7 on prudential norms on a quarterly basis, multiple returns on asset-liability management to address concerns regarding inter alia asset liability mismatches and interest rate risk, quarterly report on branch information, and CRILC on a quarterly basis as well as all SMA-2 accounts to facilitate early recognition of financial distress, prompt steps for resolution and fair recovery for lenders.

Ombudsman scheme for customers of NBFCs

The RBI had under its Statement on Development and Regulatory Policies-February 2018 dated February 7, 2018 announced the proposed ombudsman scheme for NBFCs to provide cost-free and expeditious grievance redressal to customers of all NBFC-Ds and all NBFCs with customer interface having an asset size exceeding ₹ 1 billion ("Covered NBFCs").

The RBI has on February 23, 2018 introduced the Ombudsman Scheme for Non-Banking Financial Companies, 2018 (the "Scheme"). The stated objective of the Scheme is to enable the resolution of complaints free of cost, relating to certain aspects of services rendered by certain categories of NBFCs registered with the RBI to facilitate the satisfaction or settlement of such complaints, and matters connected therewith. The Scheme provides for the appointment by RBI of one or more officers not below the rank of general manager as ombudsmen (the "Ombudsmen") for a period not exceeding three years at a time, to carry out the functions entrusted to Ombudsmen under the Scheme. The Scheme describes the nature of complaints which any person could file with an Ombudsman alleging deficiency in services by an Covered NBFC, which include inter alia failure to convey in writing the amount of loan sanctioned along with the terms and conditions including annualised rate of interest and method of application thereof, failure or refusal to provide adequate notice on proposed changes being made in the sanctioned terms in vernacular or a language understood by the borrower, levying of charges without adequate prior notice to the borrower/customer and failure or inordinate delay in releasing the securities documents to the borrower on repayment of all dues. The complaints may be settled by the Covered NBFC within a specified period or may be decided by an award passed by Ombudsman after affording the parties a reasonable opportunity to present their case, either in writing or in a meeting. Where the Ombudsman decides to allow the complaint, the award passed is required to contain the direction/s, if any, to the Covered NBFC for specific

performance of its obligations and in addition to or otherwise, the amount, if any, to be paid by the Covered NBFC to the complainant by way of compensation for any loss suffered by the complainant, arising directly out of the act or omission of the Covered NBFC. The Covered NBFC is required to implement the settlement arrived at with the complainant or the award passed by the Ombudsman when it becomes final and send a report in this regard to the RBI within 15 days of the award becoming final. The Ombudsman is required to send a report to the RBI governor annually (as on June 30 every year) containing general review of the activities of his office during the preceding financial year and provide such other information as may be required by the RBI.

Master Direction on Information Technology Framework for the NBFC Sector, 2017

All systemically important NBFCs must implement the security enhancement requirements under the Master Direction with respect to enhancing security of its Information Technology/Information Security Framework ("IT") business continuity planning, disaster recovery and management. NBFCs must constitute a IT Strategy Committee and IT Steering Committee and formulate an IT and Information Security Policy in furtherance of the same. Further, a Cyber Crisis Management Plan must be formulated to address cyber intrusions and attacks.

Directions on Managing Risks and Code of Conduct in Outsourcing of Financial Services by NBFCs, 2017

With a view to put in place necessary safeguards applicable to outsourcing of activities by NBFCs, the RBI has issued directions on managing risks and code of conduct in outsourcing of financial services by NBFCs ("Risk Management Directions"). The Risk Management Directions specify that core management functions like internal auditing, compliance functions, decision making functions such as compliance with KYC norms shall not be outsourced by NBFCs. Further, the Risk Management Directions specify that outsourcing of functions shall not limit its obligations to its customers.

Financing of NBFCs by bank

The RBI has issued guidelines *vide* a circular dated bearing number DBOD No. FSD. BC.46/24.01.028/2006-07 dated December 12, 2006 relating to the financial regulation of non-systemically important NBFC-NDs and the relationship of banks with such institutions. In particular, these guidelines prohibit banks from lending to NBFCs for the financing of certain activities, such as (i) bill discounting or rediscounting, except where such discounting arises from the sale of commercial vehicles and two wheelers or three wheelers, subject to certain conditions; (ii) unsecured loans or corporate deposits by NBFCs to any company; (iii) investments by NBFCs both of current and long term nature, in any company; (iv) further lending to individuals for the purpose of subscribing to an initial public offer.

In addition to the above the RBI has issued guidelines *vide* a circular dated bearing number DBR.BP.BC.No.5/21.04.172/2015-16 dated July 1, 2015 relating to bank financing of NBFCs predominantly engaged in lending against Gold has directed banks to (i) reduce their regulatory exposure ceiling on a single NBFC, having gold loans to the extent of 50% or more of its total financial assets 10% of banks' capital funds. However, the exposure ceiling may go up by 5%, i.e., up to 15% of banks' capital funds if the additional exposure is on account of funds on-lent by NBFCs to the infrastructure sector and (ii) to have an internal sub-limit on their aggregate exposures to all such NBFCs, having gold loans to the extent of 50% or more of their total financial assets, taken together. The sub-limits should be within the internal limit fixed by the banks for their aggregate exposure to all NBFCs put together.

Norms for excessive interest rates

In addition, the RBI has introduced *vide* a circular bearing reference number RBI/ 2006-07/ 414 dated May 24, 2007 whereby RBI has requested all NBFCs to put in place appropriate internal principles and procedures in determining interest rates and processing and other charges. In addition to the aforesaid instruction, the RBI has issued a Master Circular on Fair Practices Code dated July 1, 2015 read with the Master Directions for regulating the rates of interest charged by the NBFCs. These circulars stipulate that the board of each NBFC is required to adopt an interest rate model taking into account the various relevant factors including cost of funds, margin and risk premium. The rate of interest and the approach for gradation of risk and the rationale for charging different rates of interest for different categories of borrowers are required to be disclosed to the borrowers in the application form and expressly communicated in the sanction letter. Further, this is also required to be made available on the

NBFCs website or published in newspapers and is required to be updated in the event of any change therein. Further, the rate of interest would have to be an annualised rate so that the borrower is aware of the exact rates that would be charged to the account.

Supervisory Framework

In order to ensure adherence to the regulatory framework by non-systemically important ND-NBFCs, the RBI has directed such NBFCs to put in place a system for submission of an annual statement of capital funds, and risk asset ratio etc. as at the end of March every year, in a prescribed format. This return is to be submitted electronically within a period of three months from the close of every financial year. Further, a NBFC is required to submit a certificate from its statutory auditor that it is engaged in the business of non-banking financial institution with requirement to hold a certificate of registration under the RBI Act. This certificate is required to be submitted within one month of the date of finalisation of the balance sheet and in any other case not later than December 30 of that particular year. Further, in addition to the auditor's report under Section 143 of the Companies Act, 2013 the auditors are also required to make a separate report to the Board of Directors on certain matters, including correctness of the capital adequacy ratio as disclosed in the return NBS-7 to be filed with the RBI and its compliance with the minimum CRAR, as may be prescribed by the RBI. Where the statement regarding any of the items referred relating to the above, is unfavorable or qualified, or in the opinion of the auditor the company has not complied with the regulations issued by RBI, it shall be the obligation of the auditor to make a report containing the details of such unfavourable or qualified statements and/or about the noncompliance, as the case may be, in respect of the company to the concerned Regional Office of the Department of Non-Banking Supervision of the Bank under whose jurisdiction the registered office of the company is located.

Asset Liability Management

The RBI has prescribed the Guidelines for Asset Liability Management ("ALM") System in relation to NBFCs ("ALM Guidelines") that are applicable to all NBFCs through a Master Circular on Miscellaneous Instructions to All Non-Banking Financial Companies dated July 1, 2015. As per this Master Circular, the NBFCs (engaged in and classified as equipment leasing, hire purchase finance, loan, investment and residuary non-banking companies) meeting certain criteria, including, an asset base of ₹ 10,000 lakhs, irrespective of whether they are accepting / holding public deposits or not, or holding public deposits of ₹ 2,000 lakhs or more (irrespective of the asset size) as per their audited balance sheet as of March 31, 2001, are required to put in place an ALM system. The ALM Guidelines mainly address liquidity and interest rate risks. In case of structural liquidity, the negative gap (i.e. where outflows exceed inflows) in the 1 to 30/31 days' time-bucket should not exceed the prudential limit of 15% of cash outflows of each time-bucket and the cumulative gap of up to one year should not exceed 15% of the cumulative cash outflows of up to one year. In case these limits are exceeded, the measures proposed for bringing the gaps within the limit should be shown by a footnote in the relevant statement.

The Recovery of Debts due to Banks and Financial Institutions Act, 1993

The Recovery of Debts due to Banks and Financial Institutions Act, 1993 (the "DRT Act") provides for establishment of the Debts Recovery Tribunals (the "DRTs") for expeditious adjudication and recovery of debts due to banks and public financial institutions or to a consortium of banks and public financial institutions. Under the DRT Act, the procedures for recovery of debt have been simplified and time frames have been fixed for speedy disposal of cases. The DRT Act lays down the rules for establishment of DRTs, procedure for making application to the DRTs, powers of the DRTs and modes of recovery of debts determined by DRTs. These include attachment and sale of movable and immovable property of the defendant, arrest of the defendant and his detention in prison and appointment of receiver for management of the movable or immovable properties of the defendant.

The DRT Act also provides that a bank or public financial institution having a claim to recover its debt, may join an ongoing proceeding filed by some other bank or public financial institution, against its debtor, at any stage of the proceedings before the final order is passed, by making an application to the DRT.

Anti-Money Laundering

The RBI has issued a Master Circular dated July 1, 2015 to ensure that a proper policy frame work for the Prevention of Money Laundering Act, 2002 ("PMLA") is put into place. The PMLA seeks to prevent money

laundering and provides for confiscation of property derived from, or involved in money laundering and for other matters connected therewith or incidental thereto. It extends to all banking companies, financial institutions, including NBFCs and intermediaries. Pursuant to the provisions of PMLA and the RBI guidelines, all NBFCs are advised to appoint a principal officer for internal reporting of suspicious transactions and cash transactions and to maintain a system of proper record (i) for all cash transactions of value of more than ₹ 10 lakhs; (ii) all series of cash transactions integrally connected to each other which have been valued below ₹ 10 lakhs where such series of transactions have taken place within one month and the aggregate value of such transaction exceeds ₹ 10 lakhs. Further, all NBFCs are required to take appropriate steps to evolve a system for proper maintenance and preservation of account information in a manner that allows data to be retrieved easily and quickly whenever required or when requested by the competent authorities. Further, NBFCs are also required to maintain for at least ten years from the date of transaction between the NBFCs and the client, all necessary records of transactions, both domestic or international, which will permit reconstruction of individual transactions (including the amounts and types of currency involved if any) so as to provide, if necessary, evidence for prosecution of persons involved in criminal activity.

Additionally, NBFCs should ensure that records pertaining to the identification of their customers and their address are obtained while opening the account and during the course of business relationship, and that the same are properly preserved for at least ten years after the business relationship is ended. The identification records and transaction data is to be made available to the competent authorities upon request.

RBI Notification dated December 3, 2015 titled "Anti-Money Laundering (AML)/ Combating of Financing of Terrorism (CFT) – Standards" states that all regulated entities (including NBFCs) are to comply with the updated FATF Public Statement and document 'Improving Global AML/CFT Compliance: on-going process' as on October 23, 2015.

Securitisation and Reconstruction of Financial Assets and Enforcement of Security Interest Act, 2002 ("SARFAESI")

The SARFAESI Act regulates the securitization and reconstruction of financial assets of banks and financial institutions. The SARFAESI Act provides for measures in relation to enforcement of security interests and rights of the secured creditor in case of default.

The RBI has issued guidelines to banks and financial institutions on the process to be followed for sales of financial assets to asset reconstruction companies. These guidelines provide that a bank or a financial institution or an NBFC may sell financial assets to an asset reconstruction company provided the asset is an NPA. A bank or financial institution or NBFC may sell a financial asset only if the borrower has a consortium or multiple banking arrangements and at least 75% by value of the total loans to the borrower are classified as an NPA and at least 75% by the value of the banks and financial institutions in the consortium or multiple banking arrangement agree to the sale. In addition to the above, a financial asset may be sold by any bank or financial institution where the asset is reported, by the bank financial institution to Central Repository for Information on Large Credit, as an NPA wherein the principal or interest payment is overdue between 61-90 days.

As per the SARFAESI Amendment Act of 2004, the constitutional validity of which was upheld in a recent Supreme Court ruling, non-performing assets have been defined as an asset or account of a borrower, which has been classified by a bank or financial institution as sub-standard, doubtful or loss asset in accordance with directions or guidelines issued by the RBI. In case the bank or financial institution is regulated by a statutory body/authority, NPAs must be classified by such bank in accordance with guidelines issues by such regulatory authority. The RBI has issued guidelines on classification of assets as NPAs. Further, these assets are to be sold on a "without recourse" basis only.

The SARFAESI Act provides for the acquisition of financial assets by Securitization Company or Reconstruction Company from any bank or financial institution on such terms and conditions as may be agreed upon between them. A securitization company or reconstruction company having regard to the guidelines framed by the RBI may, for the purposes of asset reconstruction, provide for measures such as the proper management of the business of the borrower by change in or takeover of the management of the business of the borrower, the sale or lease of a part or whole of the business of the borrower and certain other measures such as rescheduling of payment of debts payable by the borrower; enforcement of security.

Additionally, under the provisions of the SARFAESI Act, any securitisation company or reconstruction company may act as an agent for any bank or financial institution for the purpose of recovering its dues from the borrower on payment of such fee or charges as may be mutually agreed between the parties.

Various provisions of the SARFAESI Act have been amended by the Enforcement of Security Interest and Recovery of Debt Laws and Miscellaneous Provisions (Amendment) Act, 2016 as also the Insolvency and Bankruptcy Code, 2016 (which amended S.13 of SARFAESI). As per this amendment, the Adjudicating Authority under the Insolvency and Bankruptcy Code, 2016 shall by order declare moratorium for prohibiting inter alia any action to foreclose, recover or enforce any security interest created by the corporate debtor in respect of its property including any action under the SARFAESI Act.

Further, in accordance with Ministry of Finance notification no. S.O. 856(E) dated February 24, 2020, the eligibility limit for to enforcement of security interest with respect to secured debt recovery by NBFCs (having assets worth ₹ 100 Crores and above) has been reduced from ₹ 1 Crore to ₹ 50 Lakhs.

Insolvency and Bankruptcy Code, 2016

The Insolvency and Bankruptcy Code, 2016 ("Code") consolidates laws relating to insolvency, reorganisation and liquidation/ bankruptcy of all persons, including companies, individuals, partnership firms and Limited Liability Partnerships ("LLPs"). The Code has established an Insolvency and Bankruptcy Board of India to function as the regulator for all matters pertaining to insolvency and bankruptcy. The Code prescribes a timeline of 330 days for the insolvency resolution process, which begins from the date the application is admitted by the NCLT. During this period, the creditors and the debtor shall negotiate and finalise a resolution plan (accepted by 66% of the financial creditors) and in the event, they fail, the debtor is placed in liquidation and the moratorium lifted. The Code stipulates an interim-moratorium period which would commence after filing of the application for a fresh start process and shall cease to exist after elapse of a period of 180 days from the date of application. During such period, all legal proceedings against such debtor should be stayed and no fresh suits, proceedings, recovery or enforcement action may be initiated against such debtor. However, the Code has also imposed certain restrictions on the debtor during the moratorium period such as the debtor shall not be permitted to act as a director of any company or be involved in the promotion or management of a company during the moratorium period. In light of the COVID-19 pandemic, the Government of India, introduced economic reforms to contribute to the ease of doing business. One of the reforms introduced is the suspension of the Code for a period of one year. An ordinance detailing the changes pursuant to this reform is expected to be introduced by the government. Further, the GoI vide notification dated March 24, 2020 ("Notification") has amended section 4 of the Code due the lingering impact of the COVID-19 pandemic. Pursuant to the said Notification, Government of India has increased the minimum amount of default under the insolvency matters from ₹ 1,00,000 to ₹ 1,00,00,000.

The Insolvency and Bankruptcy (Insolvency and Liquidation Proceedings of Financial Service Providers and Application to Adjudicating Authority) Rules 2019 ("IBC Rules, 2019")

The Code, which regulates the insolvency resolution process for "corporate persons" previously excluded financial service providers from its purview. With the notification of the IBC Rules, 2019, the provisions of the Code will apply to financial service providers as well, which are subject to modifications and additional conditions as set out in the IBC Rules, 2019. Financial service providers are defined to mean persons engaged in the business of providing financial services in terms of authorisation issued or registration granted by a financial sector regulator under the Code. "Financial services" is broadly defined in the Code, and includes, inter alia, services in the nature of acceptance of deposits, administration of assets, underwriting services, advisory services with respect to dealings in financial products, operation of an investment scheme, and maintenance of records of ownership of a financial product. The IBC Rules, 2019, lays down the provisions for setting up an advisory committee, resolution plan and the liquidation process of financial service providers.

Foreign Investment Regulations

Master Circular – Foreign Investments in India, issued by RBI dated January 04, 2018 (updated as on March 17, 2022), read with the Consolidated FDI Policy Circular of 2020, issued by the Department of Industrial

Policy and Promotion, Ministry of Commerce and Industry, Government of India, dated October 15, 2020 ("FDI Policy")

Foreign investment into NBFCs, carrying on activities approved for FDI, will be subject to the provisions of the FEMA regulations including the FEMA (Non-Debt Instruments) Rules, 2019 and conditions specified in paragraph 3.8.3 of the FDI Policy and foreign investment of up to 100% is permitted under the automatic route.

Master Circular No.10/2015-16 on Memorandum of Instructions governing money changing activities, issued by RBI dated July 1, 2015 and updated on September 10, 2015.

Guidelines for Licencing and other Approvals for Authorised Money Changers (AMCs)

Full Fledged Money Changers (FFMCs) are authorised by the Reserve Bank to deal in foreign exchange for specified purposes, to widen the access of foreign exchange facilities to residents and tourists while ensuring efficient customer service through competition. FFMCs are authorised to purchase foreign exchange from residents and non-residents visiting India and to sell foreign exchange for certain approved purposes. AD Category –I Banks/ADs Category – II/FFMCs may appoint franchisees to undertake purchase of foreign currency*. No person shall carry on or advertise that he carries on money changing business unless he is in possession of a valid money changer's licence issued by the Reserve Bank.

* Note: -Franchisees of AD Category – I Banks/ADs Category – II/FFMCs functioning within 10 kilometres from the borders of Pakistan and Bangladesh may also sell the currency of the bordering country, with the prior approval of the Regional offices concerned of the Reserve Bank. Other franchises of AD Category –I Banks/ADs Category – II/FFMCs cannot sell foreign currency.

Guidelines for Licencing and other Approvals for Authorised Money Changers (AMCs)

Full Fledged Money Changers (FFMCs) are authorised by the Reserve Bank to deal in foreign exchange for specified purposes, to widen the access of foreign exchange facilities to residents and tourists while ensuring efficient customer service through competition. FFMCs are authorised to purchase foreign exchange from residents and non-residents visiting India and to sell foreign exchange for certain approved purposes. AD Category –I Banks/ADs Category – II/FFMCs may appoint franchisees to undertake purchase of foreign currency*. No person shall carry on or advertise that he carries on money changing business unless he is in possession of a valid money changer's licence issued by the Reserve Bank.

* Note: -Franchisees of AD Category –I Banks/ADs Category – II/FFMCs functioning within 10 kilometres from the borders of Pakistan and Bangladesh may also sell the currency of the bordering country, with the prior approval of the Regional offices concerned of the Reserve Bank. Other franchises of AD Category –I Banks/ADs Category – II/FFMCs cannot sell foreign currency.

Guidelines for appointment of Agents/ Franchisees by Authorised Dealer Category - FFMCs.

Under the Scheme, the Reserve Bank permits FFMCs to enter into franchisee/agency agreements at their option for the purpose of carrying on Restricted Money Changing business i.e. conversion of foreign currency notes, coins or travellers' cheques into Indian Rupees.

A franchisee can be any entity which has a place of business and a minimum Net Owned Funds of ₹ 10 lakhs. Franchisees can undertake only restricted money changing business.

FFMCs as the franchisers are free to decide on the tenor of the arrangement as also the commission or fee through mutual agreement with the franchisee. The Agency/Franchisee agreement to be entered into should include the salient features as mentioned under the master circular. The master circular also prescribes the procedure for application, due diligence of franchisees, selection of centres, training, reporting, audit and inspection of franchisees and Anti Money Laundering (AML)/Know Your Customer (KYC)/Combating the Financing of Terrorism (CFT) Guidelines.

Note: No licence for appointment of franchisees will be issued to any FFMC, against whom any major

DoE/DRI/CBI/Police case is pending. In case where any FFMC has received one-time approval for appointing franchisees and subsequent to the date of approval, any DoE/DRI/CBI/Police case is filed, the FFMC should not appoint any further franchisees and bring the matter to the notice of the Reserve Bank immediately. A decision will be taken by the Reserve Bank regarding allowing the FFMC to appoint franchisees.

Operational Instructions

Foreign exchange in any form can be brought into India freely without limit provided it is declared on the Currency Declaration Form (CDF) on arrival to the Custom Authorities. When foreign exchange brought in the form of currency notes or travellers' cheques does not exceed US \$10,000 or its equivalent and/or the value of foreign currency notes does not exceed US \$5,000 or its equivalent, declaration thereof on CDF is not insisted upon.

Taking out foreign exchange in any form, other than foreign exchange obtained from an authorised dealer or a money changer is prohibited unless it is covered by a general or special permission of the Reserve Bank. Non-residents, however, have general permission to take out an amount not exceeding the amount originally brought in by them, subject to compliance with the provisions of sub-para above.

Authorised Money Changers (AMCs)/franchisees may freely purchase foreign currency notes, coins and traveller's cheques from residents as well as non-residents. Where the foreign currency was brought in by declaring on form CDF, the tenderer should be asked to produce the same. The AMC should invariably insist on production of declaration in CDF.

AMCs may sell Indian Rupees to foreign tourists/visitors against International Credit Cards/International Debit Cards and take prompt steps to obtain reimbursement through normal banking channels.

AMCs may issue certificate of encashment when asked for in cases of purchases of foreign currency notes, coins and travellers cheques from residents as well as non-residents. These certificates bearing authorised signatures should be issued on the letter head of the money changer and proper record should be maintained.

In cases where encashment certificate is not issued, attention of the customers should be drawn to the fact that unspent local currency held by non-residents will be allowed to be converted into foreign currency only against production of a valid encashment certificate.

AMCs may purchase from other AMCs and ADs any foreign currency notes, coins and encashed travellers' cheques tendered in the normal course of business. Rupee equivalent of the amount of foreign exchange purchased should be paid only by way of crossed account payee cheque/demand draft/bankers' cheque/Pay order.

AMCs may sell foreign exchange up to the prescribed ceiling (currently US \$ 10,000) specified in Schedule III to the Foreign Exchange Management (Current Account Transaction) Rules, 2000 during a financial year to persons resident in India for undertaking one or more private visits to any country abroad (except Nepal and Bhutan). Exchange for such private visits will be available on a self-declaration basis to the traveller regarding the amount of foreign exchange availed during a financial year. Foreign nationals permanently resident in India are also eligible to avail of this quota for private visits provided the applicant is not availing of facilities for remittance of his salary, savings, etc., abroad in terms of extant regulations.

AMCs may sell foreign exchange to persons' resident in India for undertaking business travel or for attending a conference or specialised training or for maintenance expenses of a patient going abroad for medical treatment or check-up abroad or for accompanying as attendant to a patient going abroad for medical treatment/check-up up to the limits as specified in Schedule III to FEMA (Current Account Transactions) Rules, 2000.

AMCs may convert into foreign currency, unspent Indian currency held by non-residents at the time of their departure from India, provided a valid Encashment Certificate is produced.

AMCs may convert at their discretion, unspent Indian currency up to ₹ 10,000 in the possession of non-residents if, for bona fide reasons, the person is unable to produce an Encashment Certificate after ensuring that the departure is scheduled to take place within the following seven days. FFMCs may provide facility for reconversion of Indian Rupees to the extent of ₹ 50,000/- to foreign tourists (not NRIs) against ATM Receipts based on the

following documents- Valid passport and visa, ticket confirmed for departure within 7 days, Original ATM slip.

AMCs may issue a cash memo, if asked for, on official letterhead to travellers to whom foreign currency is sold by them. The cash memo may be required for production to emigration authorities while leaving the country.

AMCs may put through transactions relating to foreign currency notes and travellers' cheques at rates of exchange determined by market conditions and in alignment with the ongoing market rates.

AMCs should display at a prominent place in or near the public counter, a chart indicating the rates for purchase/sale of foreign currency notes and travellers' cheques for all the major currencies and the card rates for any day, should be updated, latest by 10:30 a.m.

AMCs should keep balances in foreign currencies at reasonable levels and avoid build-up of idle balances with a view to speculating on currency movements.

Franchisees should surrender foreign currency notes, coins and travellers' cheques purchased only to their franchisers within seven working days.

The transactions between authorised dealers and FFMCs should be settled by way of account payee crossed cheques/demand drafts. Under no circumstances should settlement be made in cash.

AMCs may obtain their normal business requirements of foreign currency notes from other AMCs/authorised dealers in foreign exchange in India, against payment in rupees made by way of account payee crossed cheque/demand draft.

Where AMCs are unable to replenish their stock in this manner, they may make an application to the Forex Markets Division, Foreign Exchange Department, Central Office, RBI, Mumbai through an AD Category-I for permission to import foreign currency into India. The import should take place through the designated AD Category-I through whom the application is made.

AMCs may export surplus foreign currency notes/encashed travellers' cheques to an overseas bank through designated Authorised Dealer Category - I in foreign exchange for realisation of their value through the latter. FFMCs may also export surplus foreign currency to private money changers abroad subject to the condition that either the realisable value is credited in advance to the AD Category -I bank's nostro account or a guarantee is issued by an international bank of repute covering the full value of the foreign currency notes/coins to be exported.

In the event of foreign currency notes purchased being found fake/forged subsequently, AMCs may write-off up to US \$ 2000 per financial year after approval of their Top Management after exhausting all available options for recovery of the amount. Any write-off in excess of the above amount, would require the approval of the Regional Office concerned of the Foreign Exchange Department of the Reserve Bank.

Further, provisions regarding the following are also mentioned-

- Registers and Books of Accounts of Money-changing Business
- Submission of Statements to the Reserve Bank
- Inspection of Transactions of AMCs
- Concurrent Audit
- Temporary Money Changing Facilities

Opening of Foreign Currency Accounts by AMCs

AMCs, with the approval of the respective Regional Offices of the Foreign Exchange Department, may be allowed to open Foreign Currency Accounts in India, subject to the following conditions: -

- ii. Only one account may be permitted at a particular centre.
- iii. Only the value of foreign currency notes/encashed TCs exported through the specific bank and realised can be credited to the account.

- iv. Balances in the accounts shall be utilised only for settlement of liabilities on account of:
- (a) TCs sold by the AMCs and
- (b) Foreign currency notes acquired by the AMCs from AD Category-I banks.
- (c) No idle balance shall be maintained in the said account.

All AMCs are required to submit their annual audited balance sheet to the respective Regional office of the Reserve Bank for the purpose of verification of their Net Owned Funds along-with a certificate from the statutory auditors regarding the NOF as on the date of the balance sheet. As AMCs are expected to maintain the minimum NOF on an ongoing basis, if there is any erosion in their NOF below the minimum level, they are required to bring it to the notice of the Reserve Bank immediately along with a detailed time bound plan for restoring the Net Owned Funds to the minimum required level.

FFMCs, which are not Regional Rural Banks (RRBs), Local Area Banks (LABs), Urban Co-operative Banks (UCBs) and Non-Banking Financial Companies (NBFCs) having a minimum net worth of ₹ 500 lakhs, may participate in the designated currency futures and currency options on exchanges recognised by the Securities and Exchange Board of India (SEBI) as clients only for the purpose of hedging their underlying foreign exchange exposures. FFMCs and ADs Category–II which are RRBs, LABs, UCBs and NBFCs, may be guided by the instructions issued by the respective regulatory Departments of the Reserve Bank in this regard.

Shops and Establishments legislations in various states

The provisions of various Shops and Establishments legislations, as applicable, regulate the conditions of work and employment in shops and commercial establishments and generally prescribe obligations in respect of interalia registration, opening and closing hours, daily and weekly working hours, holidays, leave, health, termination of services and safety measures and wages for overtime work.

Labour Laws

India has stringent labour related legislations. We are required to comply with certain labour laws, which include the Employees' Provident Funds and Miscellaneous Provisions Act 1952, the Minimum Wages Act, 1948, the Payment of Bonus Act, 1965, Employees' Compensation Act, 1923, the Payment of Gratuity Act, 1972 and the Payment of Wages Act, 1936, amongst others.

Intellectual Property

Intellectual Property in India enjoys protection under both common law and statute. Under statute, India provides for patent protection under the Patents Act, 1970, copyright protection under the Copyright Act, 1957 and trademark protection under the Trade Marks Act, 1999. The above enactments provide for protection of intellectual property by imposing civil and criminal liability for infringement.

SECTION VIII – SUMMARY OF MAIN PROVISIONS OF THE ARTICLES OF ASSOCIATION

Capitalised terms used in this section have the meaning that has been given to such terms in the Articles of Association of our Company. In case of any inconsistency between the Articles of Association of our Company and the Companies Act, 1956 and Companies Act, 2013, the provisions of the Companies Act, 1956 and the Companies Act 2013 shall prevail over the Articles of Association of our Company. Pursuant to Schedule II of the Companies Act, 1956 and the SEBI Regulations, the main provisions of the Articles of Association of our Company are detailed below:

SHARE CAPITAL AND VARIATION OF RIGHTS

- 1. The Authorised Share Capital of the Company shall be such sum as may be prescribed under Clause V of Memorandum of Association divided into such number of shares of prescribed face value as amended from time to time, which may be increased or reduced in accordance with the provisions of the Companies Act, 2013.
 - Subject to the provisions of the Act and these Articles, the shares in the capital of the company shall be under the control of the Directors who may issue, allot or otherwise dispose of the same or any of them to such persons, in such proportion and on such terms and conditions and either at a premium or at par and at such time as they may from time to time think fit.
- 2. (i) Every person whose name is entered as a member in the register of members shall be entitled to receive within two months after incorporation, in case of subscribers to the memorandum or after allotment or within one month after the application for the registration of transfer or transmission or within such other period as the conditions of issue shall be provided,
 - a. one certificate for all his shares without payment of any charges; or
 - b. several certificates, each for one or more of his shares, upon payment of twenty rupees for each certificate after the first.
 - (ii) Every certificate shall be under the seal and shall specify the shares to which it relates and the amount paid-up thereon.
 - (iii)In respect of any share or shares held jointly by several persons, the company shall not be bound to issue more than one certificate, and delivery of a certificate for a share to one of several joint holders shall be sufficient delivery to all such holders.
- 3. (i) If any share certificate be worn out, defaced, mutilated or torn or if there be no further space on the back for endorsement of transfer, then upon production and surrender thereof to the company, a new certificate may be issued in lieu thereof, and if any certificate is lost or destroyed then upon proof thereof to the satisfaction of the company and on execution of such indemnity as the company deem adequate, a new certificate in lieu thereof shall be given. Every certificate under this Article shall be issued on payment of twenty rupees for each certificate.
 - (ii) The provisions of Articles (2) and (3) shall mutatis mutandis apply to debentures of the company.
- 4. Except as required by law, no person shall be recognised by the company as holding any share upon any trust, and the company shall not be bound by, or be compelled in any way to recognise (even when having notice thereof) any equitable, contingent, future or partial interest in any share, or any interest in any fractional part of a share, or (except only as by these regulations or by law otherwise provided) any other rights in respect of any share except an absolute right to the entirety thereof in the registered holder.
- 5. (i) The company may exercise the powers of paying commissions conferred by sub-section (6) of section 40, provided that the rate per cent or the amount of the commission paid or agreed to be paid shall be disclosed in the manner required by that section and rules made there under.
 - (ii) The rate or amount of the commission shall not exceed the rate or amount prescribed in rules made under sub-section (6) of section 40.
 - (iii)The commission may be satisfied by the payment of cash or the allotment of fully or partly paid shares

or partly in the one way and partly in the other.

- 6. (i) If at any time the share capital is divided into different classes of shares, the rights attached to any class (unless otherwise provided by the terms of issue of the shares of that class) may, subject to the provisions of section 48, and whether or not the company is being wound up, be varied with the consent in writing of the holders of three-fourths of the issued shares of that class, or with the sanction of a special resolution passed at a separate meeting of the holders of the shares of that class.
 - (ii) To every such separate meeting, the provisions of these regulations relating general meetings shall mutatis mutandis apply, but so that the necessary quorum shall be at least two persons holding at least one-third of the issued shares of the class in question.
- 7. The rights conferred upon the holders of the shares of any class issued with preferred or other rights shall not, unless otherwise expressly provided by the terms of issue of the shares of that class, be deemed to be varied by the creation or issue of further share ranking pari passu therewith.
- 8. Subject to the provisions of section 55, any preference shares may, with the sanction of an ordinary resolution, be issued on the terms that they are to be redeemed on such terms and in such manner as the company before the issue of the shares may, by special resolution, determine.

LIEN

- 9. (i) The company shall have a first and paramount lien—
 - (a) on every share (not being a fully paid share), for all monies (whether presently payable or not) called, or payable at a fixed time, in respect of that share; and
 - (b) on all shares (not being fully paid shares) standing registered in the name of a single person, for all monies presently payable by him or his estate to the company:

Provided that the Board of directors may at any time declare any share to be wholly or in part exempt from the provisions of this clause.

- (ii) The company's lien, if any, on a share shall extend to all dividend bonuses declared from time to time in respect of such shares.
- 10. The company may sell, in such manner as the Board thinks fit, any shares on which the company has a lien:

Provided that no sale shall be made—

- (a) unless a sum in respect of which the lien exists is presently payable; or
- (b) until the expiration of fourteen days after a notice in writing stating and demanding payment of such part of the amount in respect of which the lien exists as is presently

payable, has been given to the registered holder for the time being of the share or the person entitled thereto by reason of his death or insolvency.

- 11. (i) To give effect to any such sale, the Board may authorise some person to transfer the shares sold to the purchaser thereof.
 - (ii) The purchaser shall be registered as the holder of the shares comprised in any such transfer.
 - (iii)The purchaser shall not be bound to see to the application of the purchase money nor shall his title to the shares be affected by any irregularity or invalidity in the proceedings in reference to the sale.
- 12. (i) The proceeds of the sale shall be received by the company and applied in payment of such part of the amount in respect of which the lien exists as is presently payable.

(ii) The residue, if any, shall, subject to a like lien for sums not presently payable as existed upon the shares before the sale, be paid to the person entitled to the shares at the date of the sale

CALLS ON SHARES

13. (i) The Board may, from time to time, make calls upon the members in respect of any monies unpaid on their shares (whether on account of the nominal value of the shares or by way of premium) and not by the conditions of allotment thereof made payable at fixed times:

Provided that no call shall exceed one-fourth of the nominal value of the share or be payable at less than one month from the date fixed for the payment of the last preceding call

- (ii)Each member shall, subject to receiving at least fourteen days' notice specifying the time or times and place of payment, pay to the company, at the time or times and place so specified, the amount called on his shares.
- (iii) A call may be revoked or postponed at the discretion of the Board
- 14. A call shall be deemed to have been made at the time when the resolution of the Board authorising the call was passed and may be required to be paid by instalments.
- 15. The joint holders of a share shall be jointly and severally liable to pay all calls in respect thereof.
- 16. (i) If a sum called in respect of a share is not paid before or on the day appointed for payment thereof, the person from whom the sum is due shall pay interest thereon from the day appointed for payment thereof to the time of actual payment at ten per cent per annum or at such lower rate, if any, as the Board may determine.
 - (ii) The Board shall be at liberty to waive payment of any such interest wholly or in part.
- 17. (i) Any sum which by the terms of issue of a share becomes payable on allotment or at any fixed date, whether on account of the nominal value of the share or by way of premium,
 - shall, for the purposes of these regulations, be deemed to be a call duly made and payable on the date on which by the terms of issue such sum becomes payable.
 - (ii) In case of non-payment of such sum, all the relevant provisions of these regulations as to payment of interest and expenses, forfeiture or otherwise shall apply as if such sum had become payable by virtue of a call duly made and notified.

18. The Board—

(a)may, if it thinks fit, receive from any member willing to advance the same, all or any part of the monies uncalled and unpaid upon any shares held by him; and

(b)upon all or any of the monies so advanced, may (until the same would, but for such advance, become presently payable) pay interest at such rate not exceeding, unless the company in general meeting shall otherwise direct, twelve per cent. per annum, as may be agreed upon between the Board and the member paying the sum in advance.

TRANSFER OF SHARES

- 19. (i) The instrument of transfer of any share in the company shall be executed by or on behalf of both the transferor and transferee.
 - (ii) The transferor shall be deemed to remain a holder of the share until the name of the transferee is entered in the register of members in respect thereof.

- 20. The Board may, subject to the right of appeal conferred by section 58 decline to register—
 - (a) the transfer of a share, not being a fully paid share, to a person of whom they do not approve; or
 - (b)any transfer of shares on which the company has a lien.
- 21. The Board may decline to recognise any instrument of transfer unless—
 - (a) the instrument of transfer is in the form as prescribed in rules made under sub-section (1) of section 56;
 - (b)the instrument of transfer is accompanied by the certificate of the shares to which it relates, and such other evidence as the Board may reasonably require to show the right of the transferor to make the transfer; and
 - (c)the instrument of transfer is in respect of only one class of shares.
- 22. On giving not less than seven days' previous notice in accordance with section 91 and rules made thereunder, the registration of transfers may be suspended at such times and for such periods as the Board may from time to time determine:

Provided that such registration shall not be suspended for more than thirty days at any one time or for more than forty-five days in the aggregate in any year.

TRANSMISSION OF SHARES

- 23. (i) On the death of a member, the survivor or survivors where the member was a joint holder, and his nominee or nominees or legal representatives where he was a shareholder, shall be the only persons recognized by the company as having any title to his interest in the shares.
 - (ii) Nothing in clause (i) shall release the estate of a deceased joint holder from any liability in respect of any share which had been jointly held by him with other persons.
- 24. (i) Any person becoming entitled to a share in consequence of the death or insolvency of a member may, upon such evidence being produced as may from time to time properly be required by the Board and subject as hereinafter provided, elect, either—
 - (a)to be registered himself as holder of the share; or
 - (b)to make such transfer of the share as the deceased or insolvent member could have made.
 - (ii) The Board shall, in either case, have the same right to decline or suspend registration as it would have had, if the deceased or insolvent member had transferred the share before his death or insolvency.
- 25. (i) If the person so becoming entitled shall elect to be registered as holder of the share himself, he shall deliver or send to the company a notice in writing signed by him stating that he so elects.
 - (ii)If the person aforesaid shall elect to transfer the share, he shall testify his election by executing a transfer of the share.
 - (iii)All the limitations, restrictions and provisions of these regulations relating to the right to transfer and the registration of transfers of shares shall be applicable to any such notice or transfer as aforesaid as if the death or insolvency of the member had not occurred and the notice or transfer were a transfer signed by that member.
- 26. A person becoming entitled to a share by reason of the death or insolvency of the holder shall be entitled to the same dividends and other advantages to which he would be entitled if he were the registered holder of the

share, except that he shall not, before being registered as a member in respect of the share, be entitled in respect of it to exercise any right conferred by membership in relation to meetings of the company:

Provided that the Board may, at any time, give notice requiring any such person to elect either to be registered himself or to transfer the share, and if the notice is not complied with within ninety days, the Board may thereafter withhold payment of all dividends, bonuses or other monies payable in respect of the share, until the requirements of the notice have complied with.

FORFEITURE OF SHARES

- 27. If a member fails to pay any call, or instalment of a call, on the day appointed for payment thereof, the Board may, at any time thereafter during such time as any part of the call or installment remains unpaid, serve a notice on him requiring payment of so much of the call or installment as is unpaid, together with any interest which may have accrued.
- 28. The notice aforesaid shall—
 - (a)name a further day (not being earlier than the expiry of fourteen days from the date of service of the notice) on or before which the payment required by the notice is to be made; and
 - (b)state that, in the event of non-payment on or before the day so named, the shares in respect of which the call was made shall be liable to be forfeited.
- 29. If the requirements of any such notice as aforesaid are not complied with, any share in respect of which the notice has been given may, at any time thereafter, before the payment required by the notice has been made, be forfeited by a resolution of the Board to that effect
- 30. (i) A forfeited share may be sold or otherwise disposed of on such terms and in such manner as the Board thinks fit.
 - (ii) At any time before a sale or disposal as aforesaid, the Board may cancel the forfeiture on such terms as it thinks fit.
- 31. (i) A person whose shares have been forfeited shall cease to be a member in respect of the forfeited shares, but shall, notwithstanding the forfeiture, remain liable to pay to the company all monies which, at the date of forfeiture, were presently payable by him to the company in respect of the shares.
 - (ii) The liability of such person shall cease if and when the company shall have received payment in full of all such monies in respect of the shares.
- 32. (i) A duly verified declaration in writing that the declarant is a director, the manager or the secretary, of the company, and that a share in the company has been duly forfeited on a date stated in the declaration, shall be conclusive evidence of the facts therein stated as against all persons claiming to be entitled to the share;
 - (ii) The company may receive the consideration, if any, given for the share on any sale or disposal thereof and may execute a transfer of the share in favour of the person to whom the share is sold or disposed of;
 - (iii) The transferee shall thereupon be registered as the holder of the share; and
 - (iv)The transferee shall not be bound to see to the application of the purchase money, if any, nor shall his title to the share be affected by any irregularity or invalidity in the proceedings in reference to the forfeiture, sale or disposal of the share.
- 33. The provisions of these regulations as to forfeiture shall apply in the case of non payment of any sum which, by the terms of issue of a share, becomes payable at a fixed time, whether on account of the nominal value of the share or by way of premium, as if the same had been payable by virtue of a call duly made and notified.

ALTERATION OF CAPITAL

- 34. The company may, from time to time, by ordinary resolution increase the share capital by such sum, to be divided into shares of such amount, as may be specified in the resolution.
- 35. Subject to the provisions of section 61, the company may, by ordinary resolution,-
 - (a) consolidate and divide all or any of its share capital into shares of larger amount than its existing shares;
 - (b)convert all or any of its fully paid-up shares into stock, and reconvert that stock into fully paid-up shares of any denomination;
 - (c)sub-divide its existing shares or any of them into shares of smaller amount than is fixed by the memorandum;
 - (d)cancel any shares which, at the date of the passing of the resolution, have not been taken or agreed to be taken by any person.
- 36. Where shares are converted into stock,—

(a)the holders of stock may transfer the same or any part thereof in the same manner as, and subject to the same regulations under which, the shares from which the stock arose might before the conversion have been transferred, or as near thereto as circumstances admit:

Provided that the Board may, from time to time, fix the minimum amount of stock transferable, so, however, that such minimum shall not exceed the nominal amount of the shares from which the stock arose.

(b)the holders of stock shall, according to the amount of stock held by them, have the same rights, privileges and advantages as regards dividends, voting at meetings of the company, and other matters, as if they held the shares from which the stock arose; but no such privilege or advantage (except participation in the dividends and profits of the company and in the assets on winding up) shall be conferred by an amount of stock which would not, if existing in shares, have conferred that privilege or advantage.

- (c)such of the regulations of the company as are applicable to paid-up shares shall apply to stock and the words —share and —shareholder in those regulations shall include- stock and stock-holder respectively.
- 37. The company may, by special resolution, reduce in any manner and with, and subject to, any incident authorised and consent required by law,—
 - (a)its share capital;
 - (b)any capital redemption reserve account; or
 - (c)any share premium account.

CAPITALISATION OF PROFITS

- 38. The company may, from time to time, by ordinary resolution increase the share capital by such sum, to be divided into shares of such amount, as may be specified in the resolution.
- 39. Subject to the provisions of section 61, the company may, by ordinary resolution,—
 - (a) consolidate and divide all or any of its share capital into shares of larger amount than its existing shares;
 - (b)convert all or any of its fully paid-up shares into stock, and reconvert that stock into fully paid-up shares of any denomination;
 - (c)sub-divide its existing shares or any of them into shares of smaller amount than is fixed by the memorandum:

(d)cancel any shares which, at the date of the passing of the resolution, have not been taken or agreed to be taken by any person.

40. Where shares are converted into stock,—

(a) the holders of stock may transfer the same or any part thereof in the same manner as, and subject to the same regulations under which, the shares from which the stock arose might before the conversion have been transferred, or as near thereto as circumstances admit:

Provided that the Board may, from time to time, fix the minimum amount of stock transferable, so, however, that such minimum shall not exceed the nominal amount of the shares from which the stock arose.

(b)the holders of stock shall, according to the amount of stock held by them, have the same rights, privileges and advantages as regards dividends, voting at meetings of the company, and other matters, as if they held the shares from which the stock arose; but no such privilege or advantage (except participation in the dividends and profits of the company and in the assets on winding up) shall be conferred by an amount of stock which would not, if existing in shares, have conferred that privilege or advantage.

(c)such of the regulations of the company as are applicable to paid-up shares shall apply to stock and the words share and shareholder in those regulations shall include stock and stock-holder respectively.

- 41. The company may, by special resolution, reduce in any manner and with, and subject to, any incident authorised and consent required by law,—
 - (a) its share capital;
 - (b) any capital redemption reserve account; or
 - (c) any share premium account.

BUY-BACK OF SHARES

42. Notwithstanding anything contained in these articles but subject to the provisions of sections 68 to 70 and any other applicable provision of the Act or any other law for the time being in force, the company may purchase its own shares or other specified securities.

GENERAL MEETINGS

- 43. All general meetings other than annual general meeting shall be called extraordinary general meeting.
- 44. (i) The Board may, whenever it thinks fit, call an extraordinary general meeting.
 - (ii) If at any time directors capable of acting who are sufficient in number to form a quorum are not within India, any director or any two members of the company may call an extraordinary general meeting in the same manner, as nearly as possible, as that in which such a meeting may be called by the Board.

PROCEEDINGS AT GENERAL MEETINGS

- 45. (i) No business shall be transacted at any general meeting unless a quorum of members is present at the time when the meeting proceeds to business.
 - (ii) Save as otherwise provided herein, the quorum for the general meetings shall be as provided in section 103.
- 46. The chairperson, if any, of the Board shall preside as Chairperson at every general meeting of the company.
- 47. If there is no such Chairperson, or if he is not present within fifteen minutes after the time appointed for holding the meeting, or is unwilling to act as chairperson of the meeting, the directors present shall elect one of their members to be Chairperson of the meeting.

48. If at any meeting no director is willing to act as Chairperson or if no director is present within fifteen minutes after the time appointed for holding the meeting, the members present shall choose one of their members to be Chairperson of the meeting.

ADJOURNMENT OF MEETING

- 49. (i) The Chairperson may, with the consent of any meeting at which a quorum is present, and shall, if so, directed by the meeting, adjourn the meeting from time to time and from place to place.
 - (ii)No business shall be transacted at any adjourned meeting other than the business left unfinished at the meeting from which the adjournment took place.
 - (iii)When a meeting is adjourned for thirty days or more, notice of the adjourned meeting shall be given as in the case of an original meeting.
 - (iv)Save as aforesaid, and as provided in section 103 of the Act, it shall not be necessary to give any notice of an adjournment or of the business to be transacted at an adjourned meeting.

VOTING RIGHTS

- 50. Subject to any rights or restrictions for the time being attached to any class or classes of shares,—
 - (a)on a show of hands, every member present in person shall have one vote; and
 - (b)on a poll, the voting rights of members shall be in proportion to his share in the paid-up equity share capital of the company.
- 51. A member may exercise his vote at a meeting by electronic means in accordance with section 108 and shall vote only once.
- 52. (i) In the case of joint holders, the vote of the senior who tenders a vote, whether in person or by proxy, shall be accepted to the exclusion of the votes of the other joint holders.
 - (ii) For this purpose, seniority shall be determined by the order in which the names stand in the register of members.
- 53. A member of unsound mind, or in respect of whom an order has been made by any court having jurisdiction in lunacy, may vote, whether on a show of hands or on a poll, by his committee or other legal guardian, and any such committee or guardian may, on a poll, vote by proxy.
- 54. Any business other than that upon which a poll has been demanded may be proceeded with, pending the taking of the poll.
- 55. No member shall be entitled to vote at any general meeting unless all calls or other sums presently payable by him in respect of shares in the company have been paid.
- 56. (i) No objection shall be raised to the qualification of any voter except at the meeting or adjourned meeting at which the vote objected to is given or tendered, and every vote not disallowed at such meeting shall be valid for all purposes.
 - (ii) Any such objection made in due time shall be referred to the Chairperson of the meeting, whose decision shall be final and conclusive.

PROXY

57. The instrument appointing a proxy and the power-of-attorney or other authority, if any, under which it is

signed or a notarised copy of that power or authority, shall be deposited at the registered office of the company not less than 48 hours before the time for holding the meeting or adjourned meeting at which the person named in the instrument proposes to vote, or, in the case of a poll, not less than 24 hours before the time appointed for the taking of the poll; and in default the instrument of proxy shall not be treated as valid.

- 58. An instrument appointing a proxy shall be in the form as prescribed in the rules made under section 105.
- 59. A vote given in accordance with the terms of an instrument of proxy shall be valid, notwithstanding the previous death or insanity of the principal or the revocation of the proxy or of the authority under which the proxy was executed, or the transfer of the shares in respect of which the proxy is given:

Provided that no intimation in writing of such death, insanity, revocation or transfer shall have been received by the company at its office before the commencement of the meeting or adjourned meeting at which the proxy is used.

BOARD OF DIRECTORS

- 60. The first directors of the company as on the date of the Incorporation were:
 - 1. K. Varalakshmi
 - 2. Ramamurthy
 - 3. Ashwini Kumar
 - 4. K.V. Reddy Panthulu
- 61. The number of the directors and the names of the first directors shall be determined in writing by the subscribers of the memorandum or a majority of them.
- 62. (i) The remuneration of the directors shall, in so far as it consists of a monthly payment, be deemed to accrue from day-to-day.
 - (ii) In addition to the remuneration payable to them in pursuance of the Act, the directors may be paid all travelling, hotel and other expenses properly incurred by them—
 - (a)in attending and returning from meetings of the Board of Directors or any committee thereof or general meetings of the company; or
 - (b)in connection with the business of the company.
- 63. The Board may pay all expenses incurred in getting up and registering the company.
- 64. The company may exercise the powers conferred on it by section 88 with regard to the keeping of a foreign register; and the Board may (subject to the provisions of that section) make and vary such regulations as it may thinks fit respecting the keeping of any such register.
- 65. All cheques, promissory notes, drafts, hundis, bills of exchange and other negotiable instruments, and all receipts for monies paid to the company, shall be signed, drawn, accepted, endorsed, or otherwise executed, as the case may be, by such person and in such manner as the Board shall from time to time by resolution determine.
- 66. Every director present at any meeting of the Board or of a committee thereof shall sign his name in a book to be kept for that purpose.
- 67. (i) Subject to the provisions of section 149, the Board shall have power at any time, and from time to time, to appoint a person as an additional director, provided the number of the directors and additional directors together shall not at any time exceed the maximum strength fixed for the Board by the articles.
 - (ii) Such person shall hold office only up to the date of the next annual general meeting of the company but

shall be eligible for appointment by the company as a director at that meeting subject to the provisions of the Act.

65A. Subject to the provisions of Securities and Exchange Board of India (Debenture Trustees) Regulations, 1993 read with Securities and Exchange Board of India (Issue and Listing of Non-Convertible Securities) Regulations, 2021 (including any amendments or re-enactment thereof, for the time being in force), the Board is required to appoint a person nominated by the debenture trustee(s) as a director on the Board of Directors of the Company within such period from the date of receipt of nomination from the debenture trustee(s) as applicable from time to time.

PROCEEDINGS OF THE BOARD

- 68. (i) The Board of Directors may meet for the conduct of business, adjourn and otherwise regulate its meetings, as it thinks fit.
 - (ii) A director may, and the manager or secretary on the requisition of a director shall, at any time, summon a meeting of the Board.
- 69. (i) Save as otherwise expressly provided in the Act, questions arising at any meeting of the Board shall be decided by a majority of votes.
 - (ii) In case of an equality of votes, the Chairperson of the Board, if any, shall have a second or casting vote.
- 70. The continuing directors may act notwithstanding any vacancy in the Board; but, if and so long as their number is reduced below the quorum fixed by the Act for a meeting of the Board, the continuing directors or director may act for the purpose of increasing the number of directors to that fixed for the quorum, or of summoning a general meeting of the company, but for no other purpose.
- 71. (i) The Board may elect a Chairperson of its meetings and determine the period for which he is to hold office.
 - (ii) If no such Chairperson is elected, or if at any meeting the Chairperson is not present within five minutes after the time appointed for holding the meeting, the directors present may choose one of their number to be Chairperson of the meeting.
- 72. (i) The Board may, subject to the provisions of the Act, delegate any of its powers to committees consisting of such member or members of its body as it thinks fit.
 - (ii) Any committee so formed shall, in the exercise of the powers so delegated, conform to any regulations that may be imposed on it by the Board.
- 73. (i) A committee may elect a Chairperson of its meetings.
 - (ii) If no such Chairperson is elected, or if at any meeting the Chairperson is not present within five minutes after the time appointed for holding the meeting, the members present may choose one of their members to be Chairperson of the meeting.
- 74. (i) A committee may meet and adjourn as it thinks fit.
 - (ii) Questions arising at any meeting of a committee shall be determined by a majority of votes of the members present, and in case of an equality of votes, the Chairperson shall have a second or casting vote.
- 75. All acts done in any meeting of the Board or of a committee thereof or by any person acting as a director, shall, notwithstanding that it may be afterwards discovered that there was some defect in the appointment of any one or more of such directors or of any person acting as aforesaid, or that they or any of them were disqualified, be as valid as if every such director or such person had been duly appointed and was qualified to be a director.

76. Save as otherwise expressly provided in the Act, a resolution in writing, signed by all the members of the Board or of a committee thereof, for the time being entitled to receive notice of a meeting of the Board or committee, shall be valid and effective as if it had been passed at a meeting of the Board or committee, duly convened and held.

CHIEF EXECUTIVE OFFICER, MANAGER, COMPANY SECRETARY OR CHIEF FINANCIAL OFFICER

- 77. Subject to the provisions of the Act,—
 - (i)A chief executive officer, manager, company secretary or chief financial officer may be appointed by the Board for such term, at such remuneration and upon such conditions as it may thinks fit; and any chief executive officer, manager, company secretary or chief financial officer so appointed may be removed by means of a resolution of the Board:
 - (ii)A director may be appointed as chief executive officer, manager, company secretary or chief financial officer.
- 78. A provision of the Act or these regulations requiring or authorising a thing to be done by or to a director and chief executive officer, manager, company secretary or chief financial officer shall not be satisfied by its being done by or to the same person acting both as director and as, or in place of, chief executive officer, manager, company secretary or chief financial officer.

THE SEAL

- 79. (i) The Board shall provide for the safe custody of the seal.
 - (ii) The seal of the company shall not be affixed to any instrument except by the authority of a resolution of the Board or of a Committee of the Board authorised by it in that behalf, and except in the presence of at least two directors and of the secretary or chief executive officer or chief financial officer or functional heads or such other person as the Board or Committee of the Board may appoint for the purpose; and those two directors and the secretary or the chief executive officer or chief financial officer or functional heads or other person aforesaid shall sign every instrument to which the seal of the company is so affixed in their presence.

DIVIDENDS AND RESERVE

- 80. The company in general meeting may declare dividends, but no dividend shall exceed the amount recommended by the Board.
- 81. Subject to the provisions of section 123, the Board may from time to time pay to the members such interim dividends as appear to it to be justified by the profits of the company.
- 82. (i) The Board may, before recommending any dividend, set aside out of the profits of the company such sums as it thinks fit as a reserve or reserves which shall, at the discretion of the Board, be applicable for any purpose to which the profits of the company may be properly applied, including provision for meeting contingencies or for equalizing dividends; and pending such application, may, at the like discretion, either be employed in the business of the company or be invested in such investments (other than shares of the company) as the Board may, from time to time, thinks fit.
 - (ii) The Board may also carry forward any profits which it may consider necessary not to divide, without setting them aside as a reserve.
- 83. (i) Subject to the rights of persons, if any, entitled to shares with special rights as to dividends, all dividends shall be declared and paid according to the amounts paid or credited as paid on the shares in respect whereof the dividend is paid, but if and so long as nothing is paid upon any of the shares in the company, dividends may be declared and paid according to the amounts of the shares.

- (ii) No amount paid or credited as paid on a share in advance of calls shall be treated for the purposes of this regulation as paid on the share.
- (iii)All dividends shall be apportioned and paid proportionately to the amounts paid or credited as paid on the shares during any portion or portions of the period in respect of which the dividend is paid; but if any share is issued on terms providing that it shall rank for dividend as from a particular date such share shall rank for dividend accordingly.
- 84. The Board may deduct from any dividend payable to any member all sums of money, if any, presently payable by him to the company on account of calls or otherwise in relation to the shares of the company.
- 85. (i) Any dividend, interest or other monies payable in cash in respect of shares may be paid by cheque or warrant sent through the post directed to the registered address of the holder or, in the case of joint holders, to the registered address of that one of the joint holders who is first named on the register of members, or to such person and to such address as the holder or joint holders may in writing direct.
 - (ii) Every such cheque or warrant shall be made payable to the order of the person to whom it is sent.
- 86. Any one of two or more joint holders of a share may give effective receipts for any dividends, bonuses or other monies payable in respect of such share.
- 87. Notice of any dividend that may have been declared shall be given to the persons entitled to share therein in the manner mentioned in the Act.
- 88. No dividend shall bear interest against the company.

ACCOUNTS

- 89. (i) The Board shall from time to time determine whether and to what extent and at what times and places and under what conditions or regulations, the accounts and books of the company, or any of them, shall be open to the inspection of members not being directors.
 - (ii) No member (not being a director) shall have any right of inspecting any account or book or document of the company except as conferred by law or authorised by the Board or by the company in general meeting.

WINDING UP

- 90. Subject to the provisions of Chapter XX of the Act and rules made thereunder—
 - (i)If the company shall be wound up, the liquidator may, with the sanction of a special resolution of the company and any other sanction required by the Act, divide amongst the members, in specie or kind, the whole or any part of the assets of the company, whether they shall consist of property of the same kind or not.
 - (ii)For the purpose aforesaid, the liquidator may set such value as he deems fair upon any property to be divided as aforesaid and may determine how such division shall be carried out as between the members or different classes of members.
 - (iii)The liquidator may, with the like sanction, vest the whole or any part of such assets in trustees upon such trusts for the benefit of the contributories if he considers necessary, but so that no member shall be compelled to accept any shares or other securities whereon there is any liability.

INDEMNITY

91. Every officer of the company shall be indemnified out of the assets of the company against any liability incurred by him in defending any proceedings, whether civil or criminal, in which judgment is given in his favour or in which he is acquitted or in which relief is granted to him by the court or the Tribunal.

SECTION IX -OTHER INFORMATION

MATERIAL CONTRACTS AND DOCUMENTS FOR INSPECTION

The following contracts and documents (not being contracts entered into in the ordinary course of business carried on by our Company or entered into more than two years before the date of this Draft Prospectus) which are or may be deemed material have been entered or/are to be entered into by our Company. These contracts which are or may be deemed material shall be attached to the copy of this Draft Prospectus to be delivered to the Registrar of Companies, Telangana for registration and also the documents for inspection referred to hereunder, may be inspected at the Registered Office of our Company from 10:00 am to 5:00 pm on Working Days from the date of the filing of this Draft Prospectus with the RoC until the Issue Closing Date.

Material Contracts

- 1. Issue Agreement dated June 28, 2024 between the Company and the Lead Manager;
- 2. Registrar Agreement dated June 26, 2024 between the Company and the Registrar to the Issue;
- 3. Debenture Trusteeship Agreement dated June 14, 2024, between the Company and Vistra ITCL (India) Limited, the Debenture Trustee;
- 4. Public Issue Account and Sponsor Bank Agreement dated [●], executed by our Company, the Registrar, the Public Issue Account Bank(s), Sponsor Bank and Lead Manager;
- 5. Syndicate Agreement [•], between the Company and the Syndicate Member;
- 6. Tripartite Agreement dated April 25, 2018 between CDSL, the Company and the Registrar to the Issue; and
- 7. Tripartite Agreement dated August 24, 2018 between NSDL, the Company and the Registrar to the Issue.
- 8. Agreed form of Debenture Trust Deed to be executed between Company and debenture trustee under Regulation 18 of the NCS Regulations.

Material Documents

- 1. Original certificate of incorporation of Company dated April 28, 1997, issued by Registrar of Companies, Telangana;
- 2. Revised certificate of incorporation of the Company dated February 29, 2016, issued by Registrar of Companies, Telangana pursuant to change of name;
- 3. Memorandum and Articles of Association of the Company, as amended to date;
- 4. The certificate of registration No. B-09.00006 dated March 15, 2016 issued by RBI under Section 45IA of the RBI Act;
- 5. Credit rating letter dated April 8, 2024 from India Ratings & Research Private Limited, granting credit rating to the NCDs, for the proposed non-convertible debenture issue;
- 6. Credit rating letter dated June 11, 2024 from Acuite Ratings & Research Private Limited, granting credit rating to the NCDs, for the proposed non-convertible debenture issue;
- 7. Copy of the Board Resolution dated April 1, 2024, approving the Issue;
- 8. Resolution passed by the shareholders of the Company at the Extra Ordinary General Meeting held on January 05, 2022 approving the overall borrowing limit of Company;

- 9. Copy of the Debenture Committee resolution dated June 28, 2024 approving this Draft Prospectus;
- 10. Copy of the Debenture Committee resolution dated [●] approving the Prospectus;
- 11. Share Purchase Agreement dated March 9, 2013 entered into amongst Varalakshmi Kanapala, Satyanarayana Konapala, Konapala Rajasekhar, Balla Ramalingeswara Rao, Uppu Nagaratnam, K V L Narayana, Vatti Satyavathi, Vatti Arjuna Rao and Sri Lakshmi K, Biji Shibu, Jijo M Varghese, Simi Gijo, Princy Josekutty, Ann Jose, Bindu Peeyus, Chinnamma Kuriakose, John J Pullan and Aleyamma Varghese, and our Company;
- 12. Consents of the Directors, Chief Executive Officer, Chief Financial Officer, Lead Manager, Debenture Trustee, Credit Rating Agencies for the Issue, Company Secretary and Compliance Officer, Legal Counsel to the Issue, CRISIL Limited, Bankers to the Company, Public Issue Account Bank, Refund Bank, Sponsor Bank and the Registrar to the Issue, to include their names in this Draft Prospectus;
- 13. The consent of our Statutory Auditors, namely M/s. RB Jain and Associates, Chartered Accountants dated June 28, 2024, for inclusion of their names as the Statutory Auditors and experts in respect of the: (i) Our audit report dated May 23,2022, May 26,2023 and May 14, 2024 on the audited financial statement of the Company for the financial years March 31, 2022, March 31, 2023 and March 31,2024 respectively included in this Draft Prospectus. The consent of the Statutory Auditors has not been withdrawn as on the date of this Draft Prospectus;
- 14. Industry report titled "Industry report on gold loans, personal loans, MSME loans, and microfinance loans" released in Mumbai in January 2024, prepared and issued by CRISIL Limited;
- 15. Copy of Statutory Auditor's certificate on statement of possible tax benefits dated June 28, 2024;
- 16. Annual Reports of the Company for last three Financial Years;
- 17. Audited Financial Statements of the Company for the year ending March 31, 2024, March 31, 2023 and March 31, 2022;
- 18. Due Diligence certificate dated June 28, 2024, from Debenture Trustee to the Issue;
- 19. Due Diligence certificate dated [●], filed with SEBI by the Lead Manager; and
- 20. In-principle listing approval letter dated [●], issued by BSE, for the Issue.

Any of the contracts or documents mentioned in this Draft Prospectus may be amended or modified at any time if so required in the interest of our Company or if required by the other parties, without reference to the applicants, subject to compliance of the provisions contained in the provisions of the Companies Act, 2013 and other relevant statutes.

I, the Director of the Company, hereby certify and declare that all relevant provisions of the Companies Act and the rules prescribed thereunder, the guidelines issued by the Government of India and/or the regulations/guidelines/circulars issued by the Reserve Bank of India and the Securities and Exchange Board of India, established under Section 3 of the Securities and Exchange Board of India Act, 1992, as applicable, including the Securities and Exchange Board of India (Issue and Listing of Non-Convertible Securities) Regulations, 2021, have been complied with and no statement made in this Draft Prospectus is contrary to the provisions of the Companies Act, 2013, the Securities Contracts (Regulations) Act, 1956, the Securities and Exchange Board of India Act, 1992 or rules made there under, regulations or guidelines or circulars issued, as the case may be. I confirm that the compliance with the Securities and Exchange Board of India Act, 1992 or rules made there under does not imply that payment of dividend or interest or repayment of debt securities, is guaranteed by the Central Government.

I further certify that all the disclosures and statements made in this Draft Prospectus are true and correct and do not omit disclosure of any material fact which may make the statements made therein, in light of circumstances under which they were made, misleading and that this Draft Prospectus does not contain any misstatements. Furthermore, all the monies received under the offer shall be used only for the purposes and objects indicated in this Draft Prospectus.

Signed by the Director of our Company

Sd/-			
T.P. Sreeni	vasan		
Chairman a	and Non-H	Executive	Director

Date: June 28, 2024

I, the Director of the Company, hereby certify and declare that all relevant provisions of the Companies Act and the rules prescribed thereunder, the guidelines issued by the Government of India and/or the regulations/guidelines/circulars issued by the Reserve Bank of India and the Securities and Exchange Board of India, established under Section 3 of the Securities and Exchange Board of India Act, 1992, as applicable, including the Securities and Exchange Board of India (Issue and Listing of Non-Convertible Securities) Regulations, 2021, have been complied with and no statement made in this Draft Prospectus is contrary to the provisions of the Companies Act, 2013, the Securities Contracts (Regulations) Act, 1956, the Securities and Exchange Board of India Act, 1992 or rules made there under, regulations or guidelines or circulars issued, as the case may be. I confirm that the compliance with the Securities and Exchange Board of India Act, 1992 or rules made there under does not imply that payment of dividend or interest or repayment of debt securities, is guaranteed by the Central Government.

I further certify that all the disclosures and statements made in this Draft Prospectus are true and correct and do not omit disclosure of any material fact which may make the statements made therein, in light of circumstances under which they were made, misleading and that this Draft Prospectus does not contain any misstatements. Furthermore, all the monies received under the offer shall be used only for the purposes and objects indicated in this Draft Prospectus.

Signed by the Director of our Company

Sd/-

Shibu Theckumpurath Varghese Whole-Time Director

Date: June 28, 2024

I, the Director of the Company, hereby certify and declare that all relevant provisions of the Companies Act and the rules prescribed thereunder, the guidelines issued by the Government of India and/or the regulations/guidelines/circulars issued by the Reserve Bank of India and the Securities and Exchange Board of India, established under Section 3 of the Securities and Exchange Board of India Act, 1992, as applicable, including the Securities and Exchange Board of India (Issue and Listing of Non-Convertible Securities) Regulations, 2021, have been complied with and no statement made in this Draft Prospectus is contrary to the provisions of the Companies Act, 2013, the Securities Contracts (Regulations) Act, 1956, the Securities and Exchange Board of India Act, 1992 or rules made there under, regulations or guidelines or circulars issued, as the case may be. I confirm that the compliance with the Securities and Exchange Board of India Act, 1992 or rules made there under does not imply that payment of dividend or interest or repayment of debt securities, is guaranteed by the Central Government.

I further certify that all the disclosures and statements made in this Draft Prospectus are true and correct and do not omit disclosure of any material fact which may make the statements made therein, in light of circumstances under which they were made, misleading and that this Draft Prospectus does not contain any misstatements. Furthermore, all the monies received under the offer shall be used only for the purposes and objects indicated in this Draft Prospectus.

Signed by the Director of our Company

Sd/-		
Biji Shibu		
Non-Executiv	e Director (No	n-Independent)

Date: June 28, 2024

I, the Director of the Company, hereby certify and declare that all relevant provisions of the Companies Act and the rules prescribed thereunder, the guidelines issued by the Government of India and/or the regulations/guidelines/circulars issued by the Reserve Bank of India and the Securities and Exchange Board of India, established under Section 3 of the Securities and Exchange Board of India Act, 1992, as applicable, including the Securities and Exchange Board of India (Issue and Listing of Non-Convertible Securities) Regulations, 2021, have been complied with and no statement made in this Draft Prospectus is contrary to the provisions of the Companies Act, 2013, the Securities Contracts (Regulations) Act, 1956, the Securities and Exchange Board of India Act, 1992 or rules made there under, regulations or guidelines or circulars issued, as the case may be. I confirm that the compliance with the Securities and Exchange Board of India Act, 1992 or rules made there under does not imply that payment of dividend or interest or repayment of debt securities, is guaranteed by the Central Government.

I further certify that all the disclosures and statements made in this Draft Prospectus are true and correct and do not omit disclosure of any material fact which may make the statements made therein, in light of circumstances under which they were made, misleading and that this Draft Prospectus does not contain any misstatements. Furthermore, all the monies received under the offer shall be used only for the purposes and objects indicated in this Draft Prospectus.

Signed by the Director of our Company

Sd/-	
K.M. Kuriakose	

Additional Director (Independent)

Date: June 28, 2024 **Place:** Ernakulam

I, the Director of the Company, hereby certify and declare that all relevant provisions of the Companies Act and the rules prescribed thereunder, the guidelines issued by the Government of India and/or the regulations/guidelines/circulars issued by the Reserve Bank of India and the Securities and Exchange Board of India, established under Section 3 of the Securities and Exchange Board of India Act, 1992, as applicable, including the Securities and Exchange Board of India (Issue and Listing of Non-Convertible Securities) Regulations, 2021, have been complied with and no statement made in this Draft Prospectus is contrary to the provisions of the Companies Act, 2013, the Securities Contracts (Regulations) Act, 1956, the Securities and Exchange Board of India Act, 1992 or rules made there under, regulations or guidelines or circulars issued, as the case may be. I confirm that the compliance with the Securities and Exchange Board of India Act, 1992 or rules made there under does not imply that payment of dividend or interest or repayment of debt securities, is guaranteed by the Central Government.

I further certify that all the disclosures and statements made in this Draft Prospectus are true and correct and do not omit disclosure of any material fact which may make the statements made therein, in light of circumstances under which they were made, misleading and that this Draft Prospectus does not contain any misstatements. Furthermore, all the monies received under the offer shall be used only for the purposes and objects indicated in this Draft Prospectus.

Signed by the Director of our Company

Sd/-

Joseph Paul Menacherry Additional Director (Independent)

Date: June 28, 2024

I, the Director of the Company, hereby certify and declare that all relevant provisions of the Companies Act and the rules prescribed thereunder, the guidelines issued by the Government of India and/or the regulations/guidelines/circulars issued by the Reserve Bank of India and the Securities and Exchange Board of India, established under Section 3 of the Securities and Exchange Board of India Act, 1992, as applicable, including the Securities and Exchange Board of India (Issue and Listing of Non-Convertible Securities) Regulations, 2021, have been complied with and no statement made in this Draft Prospectus is contrary to the provisions of the Companies Act, 2013, the Securities Contracts (Regulations) Act, 1956, the Securities and Exchange Board of India Act, 1992 or rules made there under, regulations or guidelines or circulars issued, as the case may be. I confirm that the compliance with the Securities and Exchange Board of India Act, 1992 or rules made there under does not imply that payment of dividend or interest or repayment of debt securities, is guaranteed by the Central Government.

I further certify that all the disclosures and statements made in this Draft Prospectus are true and correct and do not omit disclosure of any material fact which may make the statements made therein, in light of circumstances under which they were made, misleading and that this Draft Prospectus does not contain any misstatements. Furthermore, all the monies received under the offer shall be used only for the purposes and objects indicated in this Draft Prospectus.

Signed by the Director of our Company

Sd/-	
Abraham Thariyan	
Additional Director (Independen	ıt)

Date: June 28, 2024

Place: Michigan, USA

ANNEXURE I - DAY COUNT CONVENTION

Interest on the NCDs shall be computed on an actual/actual basis for the broken period, if any. For Options I, III, IV, VI and VIII the interest shall be calculated from the first day till the last date of every month on an actual/actual basis during the tenor of such NCDs. Consequently, interest shall be computed on a 365 day a year basis on the principal outstanding on the NCDs. However, if period from the Deemed Date of Allotment/anniversary date of Allotment till one day prior to the next anniversary/redemption date includes February 29, interest shall be computed on 366 days a-year basis, on the principal outstanding on the NCDs.

For Options V, VII and IX interest shall be paid on an annual basis and the relevant interest will be paid on each anniversary of the Deemed Date of Allotment on the face value of the NCDs. The last interest payment under Options V, VII and IX shall be made at the time of redemption of the NCDs.

For Options II and X interest shall be computed on a 365 day a year basis on the principal outstanding on the NCDs which have tenors on cumulative basis.

Illustration of cash-flows: To demonstrate the day count convention, please see the following table below, which describes the cash-flow in terms of interest payment and payment of Redemption Amount per NCD for all categories of NCD Holders.

INVESTORS SHOULD NOTE THAT THIS EXAMPLE IS SOLELY FOR ILLUSTRATIVE PURPOSES AND IS NOT SPECIFIC TO THE ISSUE

Company	KLM Axiva Finvest Limited		
Face Value	₹1,000		
Day and Date of Allotment (tentative)		[•]	
Options	[•]	[•]	[•]
Tenure	[•]	[•]	[•]
Coupon (%) for NCD Holders in Category I, II and III	[•]	[•]	[•]
Frequency of the Interest Payment with specified dates starting from date of allotment	[•]	[•]	[•]
Day Count Convention	[•]		

Option [•]

Company	KLM Axiva Finvest Limited
Face Value	₹1,000
Day and date of Allotment (tentative)	[•]
Day and date of Redemption (tentative)	[•]
Tenure	[•]
Coupon (%) for NCD Holders in Category I, II and III	[•]
Frequency of the Interest Payment with specified dates starting	[•]
from date of allotment	
Day Count Convention	[•]

Cash flow	Day and Date of interest/redemption payment (2)	No. of days in Coupon/maturity period	Amount (in ₹)
1st coupon	[•]	[•]	[•]
2 nd coupon	[•]	[•]	[•]
3 rd coupon	[•]	[•]	[•]
4 th coupon	[•]	[•]	[•]
5 th coupon	[•]	[•]	[•]
6 th coupon	[•]	[•]	[•]

Cash flow	Day and Dat	te of No. of days	in Amount
	interest/redemption	Coupon/maturity po	eriod (in ₹)
	payment ⁽²⁾		
7 th coupon	[•]	[•]	[•]
8 th coupon	[•]	[•]	[•]
9th coupon	[•]	[•]	[•]
10 th coupon	[•]	[•]	[•]
11th coupon	[•]	[•]	[•]
12 th coupon	[•]	[•]	[•]
13th coupon	[•]	[•]	[•]
Principal	[•]	-	[•]
Maturity value			

Option [●]

Company	KLM Axiva Finvest Limited
Face Value	₹1,000
Day and date of Allotment (tentative)	[•]
Day and date of Redemption (tentative)	[•]
Tenure	[•]
Coupon (%) for NCD Holders in Category I, II and III	[•]
Frequency of the Interest Payment with specified dates starting	[•]
from date of allotment	
Day Count Convention	[•]

Cash flow	Date of interest/redemption	No. of days in	Amount
	payment ⁽²⁾	Coupon/maturity	(in ₹)
		period	
1 st coupon	[•]	[•]	[•]
2 nd coupon	[•]	[•]	[•]
3 rd coupon	[•]	[•]	[•]
Principal	[•]	-	[•]
Maturity value			

Option [●]

Company	KLM Axiva Finvest Limited
Face Value	₹1,000
Day and Date of Allotment (tentative)	[•]
Day and date of Redemption (tentative)	[•]
Tenure	[•]
Redemption Amount (₹/NCD) for NCD Holders in Category I, II	₹[●]
and III	
1 1	[•]
from date of allotment	
Day Count Convention	[•]

Cash flow	Date interest/redemption payment (2)	of	No. Coupo	of n/maturi	days ity period	in	Amount (in ₹)
Principal/Maturity value	[•]		[•]				[•]

NOTES:

- 1. Effect of public holidays has been ignored as these are difficult to ascertain for future period except January 26, April 1, May 1, August 15, October 2, day have been taken into consideration.
- 2. As per SEBI Master Circular, in order to ensure uniformity for payment of interest/redemption on debt securities, the interest/redemption payment shall be made only on a Working Day. Therefore, if the interest payment date falls on a non-Working Day, the coupon payment shall be on the next Working Day. However, the future coupon payment dates would be as per the schedule originally stipulated. In other words, the subsequent coupon schedule not be disturbed merely because the payment date in respect of one particular coupon payment has been postponed earlier because of it having fallen on a holiday. However, if the redemption date of the debt securities falls on non-Working Day, the redemption proceeds shall be paid on the previous Working Day.
- 3. Deemed Date of Allotment has been assumed to be $[\bullet]$.
- 4. The last coupon payment will be paid along with maturity amount at the redemption date.

ANNEXURE II – CREDIT RATING LETTER, RATING RATIONALE AND PRESS RELEASE

Please turnover for the rationale





Press Release

June 11, 2024

KLM AXIVA FINVEST LIMITED Rating Assigned and Reaffirmed

Product	Quantum (Rs. Cr)	Long Term Rating	Short Term Rating
Bank Loan Ratings	100.00	ACUITE BBB Stable Assigned	-
Bank Loan Ratings	100.00	ACUITE BBB Stable Reaffirmed	-
Non Convertible Debentures (NCD)	150.00	ACUITE BBB Stable Assigned	-
Total Outstanding	350.00	-	-

Rating Rationale

Acuité has reaffirmed the long-term rating of 'ACUITE BBB' (read as ACUITE triple B) on the Rs.100.00 Cr. Bank Loan facility of KLM Axiva Finvest Limited (KLM). The outlook is 'Stable'.

Acuité has assigned the long-term rating of 'ACUITE BBB' (read as ACUITE triple B) on the Rs.100.00 Cr. Bank Loan facility of KLM Axiva Finvest Limited (KLM). The outlook is 'Stable'.

Acuité has assigned the long-term rating of 'ACUITE BBB' (read as ACUITE triple B) on the Rs.150.00 Cr. Non Convertible Debentures of KLM Axiva Finvest Limited (KLM). The outlook is 'Stable'.

Rationale for Rating

The rating reaffirmation continues to factors in the growth in the scale of operations in the recent years, adequate capitalization level and moderate; albeit improving earning profile. The AUM of the company grew by 17 percent in FY2024 to Rs 1,705 Cr. from Rs 1,460 Cr. in FY2023. The growth in AUM was owing to the uptick in disbursements. KLM disbursed loans amounting to Rs 3,393 Cr. in FY2024 as against Rs 2,624 Cr. in FY2023. KLM's capital adequacy ratio stands adequate at 23.66 percent with Tier 1 capital of 15.61 percent which is well above the regulatory minimum. KLM's profitability improved as reflected in its ROAA of 1.25 percent in FY2024 as against 1.15 percent in FY2023. KLM reported PAT of Rs 23.03 Cr. in FY2024 as against Rs 18.33 Cr. in FY2023. However, as the company is in expansion phase its operating expense to earning assets moderated to 7.66 percent in FY2024 as against 7.45 percent in FY2023. The operational costs are expected to rationalise in the coming years once the operational efficiency from the new branches is attained.

These strengths are partially offset by the company's geographical and funding profile concentration. The company's operations are highly concentrated in the states of Kerala (54 percent) and Karnataka (23 percent) as on Dec 2023. KLM's resource profile is concentrated towards the NCDs (public issued and privately placed) and sub-debt forming ~90 percent of the total borrowings as on FY2024. though the share of bank loans have been increasing it remains modest.

Going forward company's ability to continue increasing its scale of operations while maintaining its asset quality and improving its profitability metrics and mobilizing low cost funds will be key monitorable

About the company

Hyderabad based KLM Axiva Finvest Limited was incorporated in 1997 as Needs Finvest Limited and in 2014, the current management took over and renamed it to KLM Axiva Finvest Limited . The company is led and promoted by the whole-time Director Mr Shibu Theckumpurath Varghese. As on December 31, 2023, 42.27% of the shareholding is held by promoters, directors and their relatives and the balance is held by other investors.

The company is engaged in lending business and offers gold loan, mortgage loan, vehicle loans, micro finance loans, etc. The company also provides foreign exchange services, money transfer and insurance broking services. The company has its branches in Andhra Pradesh, Tamil Nadu, Kerala, Hyderabad, Karnataka & Maharashtra.

Unsupported Rating

Not Applicable

Analytical Approach

Acuité has adopted a standalone approach to analyse the business and financial profile of KLM Axiva Finvest Limited

Key Rating Drivers

Strength

Promoter support and experienced management team;

The company is headed by Mr. Shibu Varghese (whole time director) who has more than 30 years of experience in the Financial Services and is supported by seasoned professionals for the daily operations. The current promoters took over the company in 2014 and have been running the company for a decade now with the support of management having an extensive experience of over a decade in the industry. The company benefits from the rich experience of the promoters in the home state which remained significant for the overall capital raising capability of the company. Acuite believes that company will continue to benefit from the extensive experience of the promoters and management team along with Independent Director.

Healthy growth in AUM and improving asset Quality;

KLM's AUM grew by 17 percent year on year to Rs. 1,705 Cr. as on March 31, 2024 as against Rs. 1,460 Cr. as on March 31, 2023 (Rs. 1073 Cr. as on March 31, 2022). The growth in AUM was owing to the uptick in disbursements, growth in number of branches and much focused business drives conducted by the company. KLM's Loan against gold contributes 65 percent to the total POS as on December 31, 2023, as the company now focuses to grow its gold loan book has aided in the improvement of its asset quality. The company's asset quality is marked by on time portfolio of 94.45 percent as on Dec 2023 as against 92.82 percent as on March 2023. KLM's asset quality improved from 1.84 percent GNPA and 0.82 percent NNPA in FY23 to 1.6 percent GNPA and 0.67 percent in FY24. (FY22: GNPA: 4 percent; NNPA: 2.70 percent). The prudent underwriting policies adopted by the management and improving collection efficiency has enabled the company to improve its asset quality.

Acuité believes that going forward the ability of the company to maintain comfortable asset quality and growth momentum in AUM will be key rating sensitivity.

Moderate; albeit improving earning profile;

The growth in scale of operation in FY2023 is reflected in the interest income which grew to Rs 305.62 Cr. in FY2024 from Rs 275.40 Cr. in FY2023. However, as the company is in expansion phase its operating expense to earning assets moderated to 7.66 percent in FY2024 as against 7.45 percent in FY2023. The operational costs are expected to rationalise in the coming years once the operational efficiency from the new branches is attained. The company has reported a PAT of Rs 23.03 Cr. with ROAA of 1.25 percent during FY2024 as against PAT of Rs 18.33 Cr. and ROAA of 1.15 percent during FY2023.

Acuité believes that KLM will be able to sustain its financial performance and any impact on profitability metrics due to higher provisioning requirements would remain key monitorable

Weakness

Leveraged capital structure;

KLM is engaged in loans against gold and SME loans secured and unsecured for a period of 12 - 24 months. The company's networth stood at Rs. 271.92 Cr. and total debt stood at Rs. 1,606 Cr. as on March 24. The company's AUM stood at Rs. 1,705 Cr. as on March 24 as compared to Rs. 1,460 Cr. as on March 31,2023 . KLM's gearing stood at 5.91 times as on March 24 (5.43 times as on March 31, 2023). The total debt of Rs 1606 Cr. includes subordinated liabilities amounting to Rs 771.60 Cr. as on March 2024. To support the growth momentum KLM would require further debt and considering the already leveraged capital structure the promoters may be required to infuse additional equity to support any future business growth.

Going forward, Acuité believes that the company's ability to manage its gearing levels will be a key monitorable and infusion of capital would be required for containing gearing levels and to support business growth.

Geographical and Funding profile concentration;

KLM started its operations in the state of Kerala and gradually expanded to the states of Karnataka and Tamil Nadu and has recently expanded to other states like Hyderabad, Andhra Pradesh and Maharashtra thereby reducing the concentration in the state of Kerala. However, major concentration is in the state of Kerala with exposure of 54% as on Dec, 2023. KLM's resource profile is concentrated towards the NCDs (public issued and privately placed) and sub-debt forming 90 percent of the total borrowings as on Mar'24; though the share of bank loans have been increasing it remains modest.

Acuite believes that geographical concentration coupled with improved earning profile will continue to weigh on the company's credit profile.

Rating Sensitivity

- Movement in capital structure and timely infusion of capital
- Movement in Cost of borrowing and maintenance of adequate liquidity
- Movement in AUM and its impact on asset quality
- Movement in profitability metrics.
- Movement in asset quality
- Changes in Regulatory environment

Liquidity Position

Adequate

KLM's overall liquidity profile remains adequate with no negative cumulative mismatches in near to medium term as per ALM dated December 31, 2023. ALM is comfortable mainly on account of shorter tenor of loans provided by KLM with access to longer tenure borrowings. As on March 31, 2024, the company had cash and bank balance of about Rs 68.08 Cr.

Outlook: Stable

Acuité believes that KLM will maintain 'Stable' outlook over the near to medium term supported by the sustainable growth in its profitability along with timely infusion of capital. The outlook may be revised to 'Positive' in case of significant and sustainable growth in its AUM while maintaining profitability, asset quality and capitalization indicators. The outlook may be revised to 'Negative' if the company faces challenges in raising fresh equity or long-term debt funding commensurate with its near-term business requirements and higher than expected deterioration in asset quality and profitability

Other Factors affecting Rating

None

Key Financials - Standalone / Originator

Particulars	Unit	FY24 (Actual)	FY23 (Actual)
Total Assets	Rs. Cr.	1955.59	1715.12
Total Income*	Rs. Cr.	161.16	134.31
PAT	Rs. Cr.	23.03	18.33
Networth	Rs. Cr.	271.97	254.57
Return on Average Assets (RoAA)	(%)	1.25	1.15
Return on Net Worth (RoNW)	(%)	8.86	9.21
Total Debt/Tangible Net Worth (Gearing)	Times	5.91	5.43
Gross NPA	(%)	1.60	1.84
Net NPA	(%)	0.67	0.82

^{*}Total income equals to Total Income net off interest expense

Status of non-cooperation with previous CRA (if applicable):

Not Applicable

Any other information

None

Applicable Criteria

- Application Of Financial Ratios And Adjustments: https://www.acuite.in/view-rating-criteria-53.htm
- Default Recognition: https://www.acuite.in/view-rating-criteria-52.htm
- Explicit Credit Enhancements: https://www.acuite.in/view-rating-criteria-49.htm
- $\bullet \ Non-Banking \ Financing \ Entities: \underline{https://www.acuite.in/view-rating-criteria-44.htm}$

Note on complexity levels of the rated instrument

In order to inform the investors about complexity of instruments, Acuité has categorized such instruments in three levels: Simple, Complex and Highly Complex. Acuite's categorisation of the instruments across the three categories is based on factors like variability of the returns to the investors, uncertainty in cash flow patterns, number of counterparties and general understanding of the instrument by the market. It has to be understood that complexity is different from credit risk and even an instrument categorized as 'Simple' can carry high levels of risk. For more details, please refer Rating Criteria "Complexity Level Of Financial Instruments" on www.acuite.in

Rating History

Date	Name of Instruments/Facilities	Term	Amount (Rs. Cr)	Rating/Outlook	
	Cash Credit	Long Term	25.00	ACUITE BBB Stable (Assigned)	
	Proposed Long Term Bank Facility	Long Term	11.07	ACUITE BBB Stable (Assigned)	
	Term Loan	Long Term	25.00	ACUITE BBB Stable (Assigned)	
	Term Loan	Long Term	38.93	ACUITE BBB Stable (Assigned)	

Annexure - Details of instruments rated

Lender's Name	ISIN	Facilities	Date Of Issuance	Coupon Rate	Maturity Date	Quantum (Rs. Cr.)	Complexity Level	Rating
State Bank of India	Not avl. / Not appl.	Cash Credit	Not avl. / Not appl.	Not avl. / Not appl.	Not avl. / Not appl.	25.00	Simple	ACUITE BBB Stable Reaffirmed
Dhanlaxmi Bank Ltd	Not avl. / Not appl.	Cash Credit	Not avl. / Not appl.	Not avl. / Not appl.	Not avl. / Not appl.	9.00	Simple	ACUITE BBB Stable Reaffirmed
Not Applicable	Not avl. / Not appl.	Proposed Long Term Bank Facility	Not avl. / Not appl.	Not avl. / Not appl.	Not avl. / Not appl.	2.36	Simple	ACUITE BBB Stable Reaffirmed
Not Applicable	Not avl. / Not appl.	Proposed Long Term Loan	Not avl. / Not appl.	Not avl. / Not appl.	Not avl. / Not appl.	100.00	Simple	ACUITE BBB Stable Assigned
Not Applicable	Not avl. / Not appl.	Proposed Non Convertible Debentures	Not avl. / Not appl.	Not avl. / Not appl.	Not avl. / Not appl.	150.00	Simple	ACUITE BBB Stable Assigned
South Indian Bank	Not avl. / Not appl.	Secured Overdraft	Not avl. / Not appl.	Not avl. / Not appl.	Not avl. / Not appl.	10.00	Simple	ACUITE BBB Stable Reaffirmed
State Bank of India	Not avl. / Not appl.	Term Loan	30 Apr 2022	Not avl. / Not appl.	30 Nov 2026	32.12	Simple	ACUITE BBB Stable Reaffirmed
State Bank of India	Not avl. / Not appl.	Term Loan	25 Jul 2023	Not avl. / Not appl.	25 Jun 2026	21.52	Simple	ACUITE BBB Stable Reaffirmed

Contacts

Mohit Jain Senior Vice President - Rating Operations

Akancha Singh Analyst - Rating Operations Contact details exclusively for investors and lenders

Mob: +91 8591310146

Associate Vice President - Rating Operations

About Acuité Ratings & Research

Acuité is a full-service Credit Rating Agency registered with the Securities & Exchange Board of India (SEBI). The company received RBI Accreditation as an External Credit Assessment Institution (ECAI) for Bank Loan Ratings under BASEL-II norms in the year 2012. Acuité has assigned ratings to various securities, debt instruments and bank facilities of entities spread across the country and across a wide cross section of industries. It has its Registered and Head Office in Kanjurmarg, Mumbai.

Disclaimer: An Acuité rating does not constitute an audit of the rated entity and should not be treated as a recommendation or opinion that is intended to substitute for a financial adviser's or investor's independent assessment of whether to buy, sell or hold any security. Ratings assigned by Acuité are based on the data and information provided by the issuer and obtained from other reliable sources. Although reasonable care has been taken to ensure that the data and information is true, Acuité, in particular, makes no representation or warranty, expressed or implied with respect to the adequacy, accuracy or completeness of the information relied upon. Acuité is not responsible for any errors or omissions and especially states that it has no financial liability whatsoever for any direct, indirect or consequential loss of any kind, arising from the use of its ratings. Ratings assigned by Acuité are subject to a process of surveillance which may lead to a revision in ratings as and when the circumstances so warrant. Please visit our website (www.acuite.in) for the latest information on any instrument rated by Acuité. Please visit https://www.acuite.in/faqs.htm to refer FAQs on Credit Rating.

© Acuité Ratings & Research Limited. All Rights Reserved.

www.acuite.in



Rating Letter - Intimation of Rating Action

Letter Issued on : June 11, 2024 Letter Expires on : April 04, 2025 Annual Fee valid till : April 04, 2025

KLM AXIVA FINVEST LIMITED

KLM Grand Estate, Bypass Road, Edapally, Kochi 682024 KERALA

Kind Attn.: Mr. Mr. Thanish Dalee, Cfo (Tel. No.9746402277)

Sir / Madam,

Sub.: Rating(s) Assigned - Debt Instruments of KLM AXIVA FINVEST LIMITED

Please note that the current rating(s) and outlook, instrument details, and latest rating action for the aforementioned instrument are as under:

	Long Term Instruments	Short Term Instruments
Total Rated Quantum (Rs. Cr.)	150.00	0.00
Quantum of Enhancement (Rs. Cr.)	0.00	0.00
Rating(s)	ACUITE BBB	Not Applicable
Outlook	Stable	Not Applicable
Most recent Rating Action(s)	Assigned	Not Applicable
Date of most recent Rating Action(s)	June 11, 2024	Not Applicable
Rating Watch	Not Applicable	Not Applicable

5W]h reserves the right to revise the rating(s), along with the outlook, at any time, on the basis of new information, or other circumstances which 5W]h believes may have an impact on the rating(s). Such revisions, if any, would be appropriately disseminated by 5W]h as required under prevailing SEBI quidelines and 5W |h B policies.

This letter will expire on **April 04**, **2025** or on the day when 5W Jh takes the next rating action, whichever is earlier. It may be noted that the rating(s) is subject to change anytime even before the expiry date of this letter. Hence lenders / investors are advised to visit https://www.acuite.in/ OR scan the QR code given above to confirm the current outstanding rating(s).

5W] f will re-issue this rating letter on April 05, 2025 subject to receipt of surveillance fee as applicable. If the rating(s) is reviewed before April 04, 2025, 5W] f will issue a new rating letter.

Please note that under extant SEBI regulations and as per the terms of the rating agreement, once a rating is accepted and outstanding, the issuer is required to promptly furnish the INo Default StatementĐon the first working day of every month.

Sd/-Chief Rating Officer

This is a system generated document. No signature is required.

5bbYlifYg.5"8YhU]`g`cZh\Y`F UhYX`±bghfia Ybh

Scan this QR Code to verify authenticity of this rating







Annexure A. Details of the rated instrument					
Instruments	Scale	Amt. (Rs. Cr)	Rating Assigned (Outlook) Rating Action		
Proposed Non Convertible Debentures	Long-term	150.00	ACUITE BBB (Stable) Assigned		
Total Quantum Rated		150.00	-		

DISCLAIMER

An 5W Jb rating does not constitute an audit of the rated entity and should not be treated as a recommendation or opinion that is intended to substitute for a financial adviser's or investor's independent assessment of whether to buy, sell or hold any security. 5W Jb ratings are based on the data and information provided by the issuer and obtained from other reliable sources. Although reasonable care has been taken to ensure that the data and information is true, 5W Jb', in particular, makes no representation or k UffUbmžYl dfYggYX cf Ja d JYX k Jh fYgdYWfitc th Y UXYei UMMŽUWV fUMmcf Wa d YHYbYgg cZhh Y JbZcfa Ufjcb fY JYX i dcb" 5W Jb is not responsible for any errors or omissions and especially states that has no financial liability whatsoever for any direct, indirect or consequential loss of any kind arising from the use of its ratings.5W Jb ratings are subject to a process of surveillance which may lead to a revision in ratings as and when the circumstances so warrant. Please visit our website (www.acuite.in) for the latest information on any instrument rated by 5W Jb f, 5W Jb B rating scale and its definitions.

on any instrument rated by 5W/fr, 5W/fr B rating scale and its definitions.

Any inadvertent omission or error in the rating letter which is discovered or brought to the notice of Acuite shall be rectified as soon as reasonably practicable not later than 48 hours of such discovery or notice. Such error or omission shall not render Acuite liable to any person for any kind of loss or damage including, but not limited to, any special, incidental, indirect or consequential damages caused by errors or omissions, provided such omission or error is rectified as soon as possible after discovery/notice.



Login

India Ratings Assigns KLM Axiva Finvest's Additional NCDs 'IND BBB-'/Stable; Affirms Others

Jul 21, 2023 | Non Banking Financial Company (NBFC)

India Ratings and Research (Ind-Ra) has taken the following rating actions on KLM Axiva Finvest Limited's (KLM Axiva) instruments:

Instrument Type	Date of Issuance	Coupon Rate	Maturity Date	Size of Issue (million)	Rating/Outlook	Rating Action
Non- convertible debentures (NCDs)#	-	1	1	INR1,500	IND BBB-/Stable	Assigned
NCDs*	-	ı	ı	INR4,500	IND BBB-/Stable	Affirmed
Bank loans	-	-	-	INR1,500	IND BBB-/Stable	Affirmed

[#] Yet to be issued

Key Rating Drivers

Building Presence in Gold Financing: KLM Axiva's assets under management (AUM) grew 36% yoy in FY23 to INR14.6 billion. The gold loan portfolio AUM grew around 49% yoy to INR9.3 billion in FY23. Subsequently the proportion of the gold loan portfolio in the overall loan book to around 64% in FY23 (FY22: 58%), which is in alignment with the company's objective of growing the gold loan portfolio. The focus on growing the gold loan portfolio has improved the portfolio quality with gross NPA of 1.8% as of March 2023 (FY22: 4%) and gold loan gross NPA standing at 0.11% (0.5%).

The share of loans against property (LAP), which had constituted around 33% of the overall portfolio in FY22, dropped to 26% in March 2023, since the company has stopped actively targeting the LAP loan category. The top 50 LAP loans make up 53% of the overall LAP portfolio. The microfinance (MFI) loan category has remained at 8%-9% of the overall share, as targeted by the company.

The company stays concentrated in Kerala (around 53% of portfolio as of March 2023). It had 694 branches in total as of 31 March 2023, of which 294 branches were added in FY23 across Tamil Nadu, Andhra Pradesh, Telangana and Maharashtra. The aggressive branch expansion has resulted in AUM per branch falling to INR20 million in FY23 (FY21: INR30 million).

^{*}Details in annexures

Liquidity Indicator – Adequate: KLM's funding profile continues to rely on secured and unsecured NCDs which constitute around 58% of the total borrowings and have a tenure ranging from 12 to 80 months, while the sub-debts which make up about 36% of the total funding have a tenure of over 60 months. This has helped support the liquidity profile with close to 64% of the gold loan portfolio with a tenure of under 12 months and 10% of the MFI book with an average tenure between 12-24 months. The company maintains three months of debt repayments and operating expense in liquidity as its operating policy, which was in the form of cash and cash equivalent including unutilised bank lines of INR882 million at end-May 2023. The structural liquidity statement as of March 2023 does not have any negative cumulative mismatch and the cumulative surplus mismatch to total assets came to 44% in up to one-year bucket.

Capital Buffers Improved post Equity Infusion: KLM Axiva received an equity infusion to the tune of INR820 million in 3QFY23, because of which the Tier 1 improved to 16.6% in March 2023 (March 2022: 13.7%). The capital infusion also reduced the leverage to 5.5x in FY23 (FY22: 8.2x) with tangible net worth (net off intangibles and deferred tax assets) increasing to INR2.4 billion (INR1.5 billion). The company plans to maintain Tier 1 at 14%-15% on a steady state basis which is adequately above the regulatory requirement of 12%. The company does not plan on further equity infusion.

Steady Profitability: KLM Axiva continued with its expansion strategy in FY23 which increased its operating expenses to loan assets to 8.7% in FY23 (FY22: 6.9%). The company now plans to slow down on the branch expansion; it may add only 25 branches in Maharashtra by end-FY24. The focus would be on increasing the profitability per branch as the company expects the operating leverage to come in from existing branches. The net interest margins (net interest income on average loan assets) increased to 10.49% in FY23 (1HFY23: 10.7%; FY22: 8.26%) along with an increase in the portfolio yields to 21.8% (19.7%) on account of the increase in share of gold loans which is a higher yielding product than LAP. The cost of borrowings (interest expended on average total borrowings) increased to 10.82% in FY23 (FY22: 10.69%). The credit cost reduced to 0.04% in FY23 (FY22: 0.06%). The company recorded profits of INR183 million in FY23 (FY22: INR116 million; FY21: INR71 million) with return on assets of 1.15% (1.02%; 1.03%) and return on equity of 9.11% (9.52%; 9.46%).

Asset Quality Supported by Increasing Gold Loan Book: With the loan book being majorly made up of gold loans, the overall asset quality has improved. The gold loan NPA declined to 0.11% in FY23 (FY22: 0.5%; FY21: 0.9%). The delinquencies have remained under check because of the inherent strength of gold loans i.e. easy liquidation of collateral and low loss given default. However, the portfolio is exposed to market risk from volatility in gold prices. Lending is done at loan to value (LTV) of 75% and the tenor of the product is up to 12 months. KLM Axiva sends out reminders to borrowers for bringing down LTV by paying interest or pledging additional collateral in case LTV exceeds 90%. During the auctions done in FY23, the company could recover the principal amount but took a haircut on the interest accrued portion. A sharp decline in gold prices meanwhile could have a detrimental impact on the portfolio. The non-gold loan portfolio has also improved, wherein the LAP book which is proportionally going down in the overall portfolio mix had NPA of 5% in FY23 (FY22: 8%; FY21: 13.7%) and the MFI book which makes up around 10% of the overall AUM had NPA of 9% (12.1%; 6.4%). The overall gross NPA stood at 1.8% and net NPA at 0.8% as on 31 March 2023. The stage 1 assets stood at 3.4% and stage 2 assets at 1.9% as on 31 March 2023.

Concentrated Funding Profile: KLM Axiva has been able to raise funds through privately and publicly placed NCDs and sub-debt from local high net-worth individuals and retail investors in Kerala. NCDs and subordinated debt continue to make up around 95% of the overall funding mix. Bank loans make up just 5% of the loan book, although the company has increased limits from existing banks in FY23. The company has raised capital through the issuance of two NCDs in FY23 with issue size of INR1.8 billion and INR1.3 billion with average interest rates of 8.75%-10.5% and a tenure of 12 months to 33 months. The company would continue to rely on the issuance of NCDs and subordinated debt for funding the loan book growth.

The promoter's reputation and network in the local geography plays a key role in mobilising funds. Thus, there is an element of key-man risk involved in the business model. KLM relies on its ability to successfully raise NCDs in the home

state; any challenge on this front will impact its growth plans and liquidity position. Diversification of funding remains a key monitorable.

Rating Sensitivities

Positive: Profitable growth in the franchisee with geographical diversification, diversification of funding avenues – increasing funding from banks on a sustained basis, an improvement in the operational efficiency, along with an improvement of the capital buffers and strengthening of its systems and processes, could lead to a positive rating action.

Negative: Future developments that could, individually or collectively, lead to a negative rating action include:

- the tier I ratio reducing below 13% on a sustained basis due to the promoter's inability to infuse capital as per the defined timelines or inordinate growth in the loan book despite capital infusion,
- a sharp change in product mix with an increase in the LAP portfolio that is not backed by adequate capital as per Ind-Ra's assessment,
- a sharp rise in the delinquency levels, which could impact capital buffers and restrict funding, and any adverse regulatory development that could have a negative impact on the company's business.

ESG Issues

ESG Factors Minimally Relevant to Rating: Unless otherwise disclosed in this section, the ESG issues are credit neutral or have only a minimal credit impact on KLM Axiva, due to either their nature or the way in which they are being managed by the entity. For more information on Ind-Ra's ESG Relevance Disclosures, please click here. For answers to frequently asked questions regarding ESG Relevance Disclosures and their impact on ratings, please click here.

Company Profile

Incorporated in 1997 as a public limited company under the Companies Act, 1956, KLM Axiva is a non-banking financial company registered with the Reserve Bank of India. It provides gold loans, LAP, and MFI loans. As on 31 March 2023, the total outstanding portfolio stood at INR14.6 billion. The company has 694 branches across various districts in Kerala, Tamil Nadu, Karnataka, Telangana and Maharashtra.

FINANCIAL SUMMARY

Particulars (INR million)	FY23	FY22			
Total tangible assets	17,142	14,682			
Total tangible net worth	2,495	1,529			
Net profit	183	116			
Return on average assets (%)	1.15	1.02			
Tier I capital ratio (%)	16.7	13.7			
Source: KLM Axiva, Ind-Ra's adjustments					

Solicitation Disclosures

Additional information is available at www.indiaratings.co.in. The ratings above were solicited by, or on behalf of, the issuer, and therefore, India Ratings has been compensated for the provision of the ratings.

Ratings are not a recommendation or suggestion, directly or indirectly, to you or any other person, to buy, sell, make or hold any investment, loan or security or to undertake any investment strategy with respect to any investment, loan or security or any issuer.

Rating History

Instrument Type	Current Rating/Outlook			Н	istorical Rating/Outlo	ok
	Rating Type	Rated Limits (million)	Rating	17 January 2023	23 August 2022	31 May 2022
NCDs	Long-term	INR6,000	IND BBB-/Stable	IND BBB-/Stable	IND BBB-/Stable	-
Bank loans	Long-term	INR1,500	IND BBB-/Stable	IND BBB-/Stable	IND BBB-/Stable	IND BBB-/Stable

Annexure

NCDs

ISIN	Date of Issuance	Coupon Rate	Maturity Date	Size of Issue (in million)	Rating /Outlook
INE01I507604	18 October 2022	8.75% 21 November 2023		INR147	IND BBB-/Stable
INE011507687	18 October 2022	NA	17 February 2024	INR264	IND BBB-/Stable
INE01I507695	18 October 2022	9.10%	17 April 2024	INR161	IND BBB-/Stable
INE01I507612	18 October 2022	9.25%	17 October 2024	INR234	IND BBB-/Stable
INE01I507620	18 October 2022	9.50%	17 October 2024	INR155	IND BBB-/Stable
INE01I507638	18 October 2022	9.50%	17 October 2025	INR182	IND BBB-/Stable
INE01I507646	18 October 2022	9.75%	17 October 2025	INR67	IND BBB-/Stable
INE01I507653	18 October 2022	10.50%	16 October 2027	INR492	IND BBB-/Stable
INE01I507661	18 October 2022	10.75%	16 October 2027	INR86	IND BBB-/Stable
INE01I507679	18 October 2022	NA	17 August 2029	INR91	IND BBB-/Stable
INE01I507711	10 March 2023	8.75%	12 April 2024	INR135.8	IND BBB-/Stable
INE01I507745	10 March 2023	NA	9 July 2024	INR338.5	IND BBB-/Stable
INE01I507760	10 March 2023	9.10%	9 September 2024	INR116.1	IND BBB-/Stable
INE01I507778	10 March 2023	9.25%	7 March 2025	INR95.74	IND BBB-/Stable
INE01I507786	10 March 2023	9.50%	7 March 2025	INR122.6	IND BBB-/Stable
INE01I507794	10 March 2023	9.50%	9 March 2026	INR111.9	IND BBB-/Stable
INE01I507729	10 March 2023	9.75%	9 March 2026	INR35.59	IND BBB-/Stable
INE01I507737	10 March 2023	10.50%	9 March 2028	INR290.6	IND BBB-/Stable
INE01I507703	10 March 2023	10.75%	9 March 2028	INR50.37	IND BBB-/Stable
INE01I507752	10 March 2023	NA	9 January 2030	INR63.85	IND BBB-/Stable
		Total utilised		INR3,240.05	
		Unutilised		INR2,759.95	IND BBB-/Stable
		Total		INR6,000	

Bank wise Facilities Details

Click here to see the details

Complexity Level of Instruments

Instrument Type	Complexity Indicator
NCDs	Low
Bank loans	Low

For details on complexity levels, please visit https://www.indiaratings.co.in/complexity-indicators.

Contact

Primary Analyst

Shivangi Manjarekar

Analyst

India Ratings and Research Pvt Ltd

Unit# 614 - 616, 6th Floor, B Wing, Mittal Tower, M G Road, Bengaluru - 560 001

For queries, please contact: infogrp@indiaratings.co.in

Secondary Analyst

Pankaj Naik

Director

+91 22 40001723

Chairperson

Karan Gupta

Director

+91 22 40001744

Media Relation

Ameya Bodkhe

Marketing Manager

+91 22 40356121

APPLICABLE CRITERIA

Financial Institutions Rating Criteria

Non-Bank Finance Companies Criteria

Evaluating Corporate Governance

The Rating Process

DISCLAIMER

All credit ratings assigned by india ratings are subject to certain limitations and disclaimers. Please read these limitations and disclaimers by following this link: https://www.indiaratings.co.in/rating-definitions. In addition, rating definitions and the terms of use of such ratings are available on the agency's public website www.indiaratings.co.in/rating-definitions. In addition, rating definitions and the terms of use of such ratings are available from this site at all times. India ratings' code of conduct, confidentiality, conflicts of interest, affiliate firewall, compliance, and other relevant policies and procedures are also available from the code of conduct section of this site.





Mr. Thanish Dalee Chief Financial Officer KLM Axiva Finvest Limited 4th floor, Door No.1871A24 VM Plaza, Kakkanad Road Palarivattom Cochin - 682025

July 21, 2023

Dear Sir/Madam,

Re: Rating Letter of KLM Axiva Finvest Limited

India Ratings and Research (Ind-Ra) has taken the following rating actions on KLM Axiva Finvest Limited's (KLM Axiva) instruments:

Instrument Type	Date of Issuance	Coupon Rate	Maturity Date	Size of Issue (million)	Rating/Outlook	Rating Action
Non- convertible debentures (NCDs)#	-	-	-	INR1,500	IND BBB-/Stable	Assigned
NCDs*	-	-	-	INR4,500	IND BBB-/Stable	Affirmed
Bank loans	-	-	-	INR1,500	IND BBB-/Stable	Affirmed

[#] Yet to be issued

In issuing and maintaining its ratings, India Ratings relies on factual information it receives from issuers and underwriters and from other sources India Ratings believes to be credible. India Ratings conducts a reasonable investigation of the factual information relied upon by it in accordance with its ratings methodology, and obtains reasonable verification of that information from independent sources, to the extent such sources are available for a given security.

The manner of India Ratings factual investigation and the scope of the third-party verification it obtains will vary depending on the nature of the rated security and its issuer, the requirements and practices in India where the rated security is offered and sold, the availability and nature of relevant public information, access to the management of the issuer and its advisers, the availability of pre-existing third-party verifications such as audit reports, agreed-upon procedures letters, appraisals, actuarial reports, engineering reports, legal opinions and other reports provided by third parties, the availability of independent and competent third-party verification sources with respect to the particular security or in the particular jurisdiction of the issuer, and a variety of other factors.

Users of India Ratings ratings should understand that neither an enhanced factual investigation nor any third-party verification can ensure that all



^{*}Details in annexure





of the information India Ratings relies on in connection with a rating will be accurate and complete. Ultimately, the issuer and its advisers are responsible for the accuracy of the information they provide to India Ratings and to the market in offering documents and other reports. In issuing its ratings India Ratings must rely on the work of experts, including independent auditors with respect to financial statements and attorneys with respect to legal and tax matters. Further, ratings are inherently forward-looking and embody assumptions and predictions about future events that by their nature cannot be verified as facts. As a result, despite any verification of current facts, ratings can be affected by future events or conditions that were not anticipated at the time a rating was issued or affirmed.

India Ratings seeks to continuously improve its ratings criteria and methodologies, and periodically updates the descriptions on its website of its criteria and methodologies for securities of a given type. The criteria and methodology used to determine a rating action are those in effect at the time the rating action is taken, which for public ratings is the date of the related rating action commentary. Each rating action commentary provides information about the criteria and methodology used to arrive at the stated rating, which may differ from the general criteria and methodology for the applicable security type posted on the website at a given time. For this reason, you should always consult the applicable rating action commentary for the most accurate information on the basis of any given public rating.

Ratings are based on established criteria and methodologies that India Ratings is continuously evaluating and updating. Therefore, ratings are the collective work product of India Ratings and no individual, or group of individuals, is solely responsible for a rating. All India Ratings reports have shared authorship. Individuals identified in an India Ratings report were involved in, but are not solely responsible for, the opinions stated therein. The individuals are named for contact purposes only.

Ratings are not a recommendation or suggestion, directly or indirectly, to you or any other person, to buy, sell, make or hold any investment, loan or security or to undertake any investment strategy with respect to any investment, loan or security or any issuer. Ratings do not comment on the adequacy of market price, the suitability of any investment, loan or security for a particular investor (including without limitation, any accounting and/or regulatory treatment), or the tax-exempt nature or taxability of payments made in respect of any investment, loan or security. India Ratings is not your advisor, nor is India Ratings providing to you or any other party any financial advice, or any legal, auditing, accounting, appraisal, valuation or actuarial services. A rating should not be viewed as a replacement for such advice or services. Investors may find India Ratings ratings to be important information, and India Ratings notes that you are responsible for communicating the contents of this letter, and any changes with respect to the rating, to investors.

It will be important that you promptly provide us with all information that may be material to the ratings so that our ratings continue to be appropriate. Ratings may be raised, lowered, withdrawn, or placed on Rating Watch due to changes in, additions to, accuracy of or the inadequacy of information or for any other reason India Ratings deems sufficient.

Nothing in this letter is intended to or should be construed as creating a fiduciary relationship between India Ratings and you or between India Ratings and any user of the ratings.

In this letter, "India Ratings" means India Ratings & Research Pvt. Ltd. and any successor in interest.

We are pleased to have had the opportunity to be of service to you. If we can be of further assistance, please email us at infogrp@indiaratings.co.in

Sincerely,

India Ratings

Karan Gupta Director

Rakesh Valecha Senior Director

untest

KLMAxivaFinvestLimited 21-July-2023





Annexure: Facilities Breakup

Instrument Description	Banks Name	Ratings	Outstanding/Rated Amount(INR million)
Bank Loan	State Bank of India	IND BBB-/Stable	873.00
Bank Loan	South Indian Bank	IND BBB-/Stable	100.00
Bank Loan	Dhanlaxmi Bank	IND BBB-/Stable	45.00
Bank Loan	NA	IND BBB-/Stable	482.00



KLMAxivaFinvestLimited 21-July-2023





Mr. Thanish Dalee Chief Financial Officer KLM Axiva Finvest Limited 4th floor, Door No.1871A24 VM Plaza, Kakkanad Road Palarivattom Cochin - 682025

April 08, 2024

Dear Sir/Madam,

Re: Rating Letter for non-convertible debenture (NCD) programme of KLM Axiva Finvest Limited

India Ratings and Research (Ind-Ra) is pleased to communicate the following rating:

-INR 5589 million of Non Convertible Debentures; IND BBB-/Stable

In issuing and maintaining its ratings, India Ratings relies on factual information it receives from issuers and underwriters and from other sources India Ratings believes to be credible. India Ratings conducts a reasonable investigation of the factual information relied upon by it in accordance with its ratings methodology, and obtains reasonable verification of that information from independent sources, to the extent such sources are available for a given security.

The manner of India Ratings' factual investigation and the scope of the third-party verification it obtains will vary depending on the nature of the rated security and its issuer, the requirements and practices in India where the rated security is offered and sold, the availability and nature of relevant public information, access to the management of the issuer and its advisers, the availability of pre-existing third-party verifications such as audit reports, agreed-upon procedures letters, appraisals, actuarial reports, engineering reports, legal opinions and other reports provided by third parties, the availability of independent and competent third-party verification sources with respect to the particular security or in the particular jurisdiction of the issuer, and a variety of other factors

Users of India Ratings' ratings should understand that neither an enhanced factual investigation nor any third-party verification can ensure that all of the information India Ratings relies on in connection with a rating will be accurate and complete. Ultimately, the issuer and its advisers are responsible for the accuracy of the information they provide to India Ratings and to the market in offering documents and other reports. In issuing its ratings India Ratings must rely on the work of experts, including independent auditors with respect to financial statements and attorneys with respect to legal and tax matters. Further, ratings are inherently forward-looking and embody assumptions and predictions about future events that by their nature cannot be verified as facts. As a result, despite any verification of current facts, ratings can be affected by future events or conditions that were not anticipated at the time a rating was issued or affirmed.

India Ratings seeks to continuously improve its ratings criteria and methodologies, and periodically updates the descriptions on its website of its criteria and methodologies for securities of a given type. The criteria and methodology used to determine a rating action are those in effect at the time the rating action is taken, which for public ratings is the date of the related rating action commentary. Each rating action commentary provides information about the criteria and methodology used to arrive at the stated rating, which may differ from the general criteria and methodology for the applicable security type posted on the website at a given time. For this reason, you should always consult the applicable rating action commentary for the most accurate information on the basis of any given public rating.

Ratings are based on established criteria and methodologies that India Ratings is continuously evaluating and updating. Therefore, ratings are the collective work product of India Ratings and no individual, or group of individuals, is solely responsible for a rating. All India Ratings reports have shared authorship. Individuals identified in an India Ratings report were involved in, but are not solely responsible for, the opinions stated therein. The individuals are named for contact purposes only.







Ratings are not a recommendation or suggestion, directly or indirectly, to you or any other person, to buy, sell, make or hold any investment, loan or security or to undertake any investment strategy with respect to any investment, loan or security or any issuer. Ratings do not comment on the adequacy of market price, the suitability of any investment, loan or security for a particular investor (including without limitation, any accounting and/or regulatory treatment), or the tax-exempt nature or taxability of payments made in respect of any investment, loan or security. India Ratings is not your advisor, nor is India Ratings providing to you or any other party any financial advice, or any legal, auditing, accounting, appraisal, valuation or actuarial services. A rating should not be viewed as a replacement for such advice or services. Investors may find India Ratings ratings to be important information, and India Ratings notes that you are responsible for communicating the contents of this letter, and any changes with respect to the rating, to investors.

It will be important that you promptly provide us with all information that may be material to the ratings so that our ratings continue to be appropriate. Ratings may be raised, lowered, withdrawn, or placed on Rating Watch due to changes in, additions to, accuracy of or the inadequacy of information or for any other reason India Ratings deems sufficient.

Nothing in this letter is intended to or should be construed as creating a fiduciary relationship between India Ratings and you or between India Ratings and any user of the ratings.

In this letter, "India Ratings" means India Ratings & Research Pvt. Ltd. and any successor in interest.

We are pleased to have had the opportunity to be of service to you. If we can be of further assistance, please email us at infogrp@indiaratings.co.in

Sincerely,

India Ratings

Karan Gupta Director

Annexure: ISIN

Instrument	ISIN	Date of Issuance	Coupon Rate	Maturity Date	Ratings	Outstanding/Rated Amount(INR million)
NCD	INE01I507604	18/10/2022	9%	21/11/2023	WD	147
NCD	INE01I507687	18/10/2022	NA	17/02/2024	WD	264
NCD	INE01I507695	18/10/2022	9%	17/04/2024	IND BBB-/Stable	161
NCD	INE01I507612	18/10/2022	9%	17/10/2024	IND BBB-/Stable	234
NCD	INE01I507620	18/10/2022	10%	17/10/2024	IND BBB-/Stable	155
NCD	INE01I507638	18/10/2022	10%	17/10/2025	IND BBB-/Stable	182
NCD	INE01I507646	18/10/2022	10%	17/10/2025	IND BBB-/Stable	67
NCD	INE01I507653	18/10/2022	11%	16/10/2027	IND BBB-/Stable	492
NCD	INE01I507661	18/10/2022	11%	16/10/2027	IND BBB-/Stable	86
NCD	INE01I507679	18/10/2022	NA	17/08/2029	IND BBB-/Stable	91
NCD	INE01I507711	10/03/2023	9%	12/04/2024	IND BBB-/Stable	135.8
NCD	INE01I507745	10/03/2023	NA	09/07/2024	IND BBB-/Stable	338.5
NCD	INE01I507760	10/03/2023	9%	09/09/2024	IND BBB-/Stable	116.1





FitchGroup

NCD	INE01I507778	10/03/2023	9%	07/03/2025	IND BBB-/Stable	95.74
NCD	INE01I507786	10/03/2023	10%	07/03/2025	IND BBB-/Stable	122.6
NCD	INE01I507794	10/03/2023	10%	09/03/2026	IND BBB-/Stable	111.9
NCD	INE01I507729	10/03/2023	10%	09/03/2026	IND BBB-/Stable	35.59
NCD	INE01I507737	10/03/2023	11%	09/03/2028	IND BBB-/Stable	290.6
NCD	INE01I507703	10/03/2023	11%	09/03/2028	IND BBB-/Stable	50.37
NCD	INE01I507752	10/03/2023	NA	09/01/2030	IND BBB-/Stable	63.85
NCD	INE01I507893	12/09/2023	9%	15/10/2024	IND BBB-/Stable	111.919
NCD	INE01I507828	12/09/2023	NA	01/10/2025	IND BBB-/Stable	192.455
NCD	INE01I507836	12/09/2023	9%	12/03/2025	IND BBB-/Stable	35.606
NCD	INE01I507844	12/09/2023	10%	11/09/2025	IND BBB-/Stable	68.985
NCD	INE01I507851	12/09/2023	10%	11/09/2025	IND BBB-/Stable	64.651
NCD	INE01I507869	12/09/2023	10%	11/09/2026	IND BBB-/Stable	92.015
NCD	INE01I507877	12/09/2023	10%	11/09/2026	IND BBB-/Stable	54.012
NCD	INE01I507885	12/09/2023	11%	12/09/2028	IND BBB-/Stable	165.561
NCD	INE01I507802	12/09/2023	11%	12/09/2028	IND BBB-/Stable	38.173
NCD	INE01I507810	12/09/2023	NA	15/07/2030	IND BBB-/Stable	44.461
NCDs (Unutilised)					IND BBB-/Stable	1892.112



KLMAxivaFinvestLimited 08-April-2024

ANNEXURE III – CONSENT OF THE DEBENTURE TRUSTEE

APPENDED OVERLEAF



Ref No.: CL/MUM/2023/DEB/224 Date: 14th June 2024

To,
The Board of Directors,
KLM Axiva Finvest Limited,
KLM Grand Estate, Bypass Road, Edapally,
Ernakulam - 682024 Kerala, India

Dear Sir/ Madam,

Sub:

Consent in relation to the proposed public offering of secured redeemable non-convertible debentures of face value of ₹ 1,000 each ("NCDs"), at par, aggregating up to ₹ 7,500 lakhs, with an option to retain over-subscription up to ₹ 7,500 lakhs aggregating up to ₹ 15,000 lakhs ("Issue") by KLM Axiva Finvest Limited ("Company" or "Issuer")

We, the undersigned, hereby consent to act as the Debenture Trustee to the Issue and to our name being inserted as the Debenture Trustee to the Issue in the Draft Prospectus to be filed with BSE Limited ("Stock Exchange") and to be forwarded to Securities and Exchange Board of India ("SEBI") and the Prospectus to be filed with the Registrar of Companies, Telangana at Hyderabad ("RoC"), Stock Exchange and to be forwarded to SEBI in respect of the Issue and also in all related advertisements and communications sent pursuant to the Issue. The following details with respect to us may be disclosed:

Logo	
	VISTRI
Name	Vistra ITCL (India) Limited
Address	The IL&FS Financial Centre, Plot C - 22, G Block, Bandra Kurla Complex, Bandra (East), Mumbai - 400051
Tel	022 – 2659 3333
E-mail	itclcomplianceofficer@vistra.com
Investor Grievance e-	itclcomplianceofficer@vistra.com
mail	
Website	www.vistraitcl.com
Contact Person	Mr. Jatin Chonani - Compliance Officer
SEBI Registration	IND000000578
Number	

We confirm that we are registered with the SEBI and that such registration is valid as on the date of this letter. We enclose a copy of our registration certificate enclosed herein as **Annexure A** and a declaration regarding our registration with SEBI as **Annexure B**.

We also confirm that we have not been prohibited by SEBI to act as an intermediary in capital market issues. We confirm that we have not been prohibited to act as a debenture trustee by the SEBI.

We hereby authorise you to deliver this letter of consent to the RoC, pursuant to the provisions of Section 26 of the Companies Act, 2013 and other applicable laws or any other regulatory/statutory authorities as required by law. We also agree to keep strictly confidential, until such time as the proposed transaction is publicly announced by the Company in the form of a press release, (i) the nature and scope of this transaction; and (ii) our knowledge of the

Registered office: The IL&FS Financial Centre Plot No. C-22, G Block, 6th Floor Bandra Kurla Complex, Bandra (East) Mumbai 400051, India Corporate Office: The Qube, 6th floor, 602 A wing Hasan pada road, Mittal Industrial estate Moroi, Andheri (East) Mumbai 400059

+91 22 6930 0000 Email: mumbai@vistra.com www.vistracom Cor



Vistra ITCL (India) Limited IN): U66020MH1995PLC095507

VISTRI

proposed transaction of the Company.

We confirm that we will immediately inform the Company and the Lead Manager of any change to the above information until the date when the proposed public issue of NCDs commence trading on the Stock Exchange. In the absence of any such communication from us, the above information should be taken as updated information until the NCDs commence trading.

This letter may be relied upon by you, the Lead Manager and the legal counsel to the Issue in respect of the Issue.

Sincerely, For Vistra ITCL (India) Limited

Authorised Signatory Name: Sanjay Dodti

Designation: Senior Manager

प्ररूप ख FORM-B

DEBENTURE TRUSTEE

भारतीय प्रतिभूति और विनिमय बोर्ड

SECURITIES AND EXCHANGE BOARD OF INDIA

(डिबेंचर न्यासी) विनियम, 1993

(DEBENTURE TRUSTEE) REGULATIONS, 1993

922000

🍃 (विनियम 8)

(Regulation 8)

रजिस्ट्रीकरण प्रमाणपत्र

CERTIFICATE OF REGISTRATION

- 1) बोर्ड, भारतीय प्रतिभूति और विनिमय बोर्ड अधिनियम, <mark>1992 के अधीन डिबेंचर न्यासी के लिए बनाए</mark> गए नियमों और विनियमों के साथ पठित उस अधिनियम की धारा-12 की उपधारा (1) द्वारा प्रदत्त शक्तियों का प्रयोग करते हुए,
- 1) In exercise of the powers conferred by sub-section (1) of section 12 of the Securities and Exchange Board of India

 Act, 1992, read with the rules and regulations made thereunder for the debenture trustee the Board hereby grants a

 certificate of registration to

VISTRA ITCL INDIA LIMITED
IL&FS FINANCIAL CENTRE, PLOT NO. 22
G BLOCK, BANDRA KURLA COMPLEX, BANDRA EAST
MUMBAI – 400051, MAHARASHTRA

को नियमों में, शर्तों के अधीन रहते हुए और विनियमों के अनुसार डिबेंचर न्यासी के रूप में रजिस्ट्रीकरण का प्रमाणपत्र इसके द्वारा प्रदान करता है। as a debenture trustee subject to the conditions in the rules and in accordance with the regulations.

2) डिबेंचर न्यासी के लिए रजिस्ट्रीकरण कूट

IND00000578

2) Registration Code for the debenture trustee is

This certificate of registration shall be valid till it is suspended or cancelled by the Board.

3) जब तक नवीकृत न किया जाए, रजिस्ट्रीकरण का प्रमाणपत्र

से

तक विधिमान्य है।

3) Unless renewed, the certificate of registration is valid from

to

ار المنظم

स्थान Place :

नारीख Date

Mumbai

April 15, 2024

Bi

भारतीय प्रतिभात और विजिल्ल बोर्ड

Securities and Exchange Soars of India

RACHNA ANAND

प्राधिकृत हस्ताक्षरकर्ता Authorised Signatory

Jai Nauariai



Annexure B

Date: 14th June 2024

To,
The Board of Directors,
KLM Axiva Finvest Limited,
KLM Grand Estate, Bypass Road,
Edapally, Ernakulam - 682024 Kerala, India

Dear Sir/ Madam,

Sub:

Consent in relation to the proposed public offering of secured redeemable non-convertible debentures of face value of ₹ 1,000 each ("NCDs"), at par, aggregating up to ₹ 7,500 lakhs, with an option to retain over-subscription up to ₹ 7,500 lakhs aggregating up to ₹ 15,000 lakhs ("Issue") by KLM Axiva Finvest Limited ("Company" or "Issuer")

We hereby confirm that as on date the following details in relation to our registration with SEBI as a Debenture Trustee is true and correct.

Sr. No	o. Particulars	Details
1.	Registration Number	IND000000578
2.	Date of registration/ Renewal of registration	15th April 2024
3.	Date of expiry of registration	Not Applicable
4.	If applied for renewal, date of application	Not Applicable
5.	Any communication from SEBI prohibiting the entity from acting as an intermediary	Not Applicable
6.	Any enquiry/ investigation being conducted by SEBI	Not Applicable

We hereby enclose a copy of our SEBI registration certificate.

We shall immediately intimate the Company of any changes, additions or deletions in respect of the matters covered in this certificate till the date when the securities of the Issuer, offered, issued and allotted pursuant to the Issue, are traded on the relevant stock exchange. In the absence of any such communication from us, the above information should be taken as updated information until the NCDs commence trading.

Sincerely,

For Vistra ITCL (India) Limited

Authorised Signatory Name: Sanjay Dodti

Designation: Senior Manager

Tilement A Continuity of the C